

## 03.04

## UNIVERSITY OF ARKANSAS RAFORBACES





## MOST NCAA FINAL FOUR

APPEARANCES

1.	North Carolina	15
2.	UCLA	14
3.	Duke	13
	Kentucky	13
5.	Kansas	12
6.	Ohio St.	9
7	Indiana	g

8.	Louisville	7
9.	ARKANSAS	6
	Cincinnati	6
	Michigan	6
12.	Houston	5
	Michigan St.	5
	Ohio St.	5

## 1994


## NCARITONAL CHARLONS



#### MOST NCAA

## TOURNAMENT RIDS

1.	Kentucky	45
2.	UCLA	38
3.	North Carolina	35
4.	Indiana	32
	Kansas	32
6.	Louisville	30
7.	Syracuse	28
8.	ARKANSAS	27
	Duke	27
	St. John's	27
11.	Temple	25
	Villanova	25





He played in 30 games in 1994 (3.4 ppg) and averaged 7.2 points and 4.2 rebounds as a senior in '97. He has been playing professionally in Poland, averaging 8.4 points and 8.3 rebounds last year for Spojinia Stargard.

"Winning the national championship was probably the best feeling I've ever had. I love those guys like they are my brothers. I wish I could relive those days right now, but I know I'm doing my thing and they're doing their thing."

He started the championship game in '94 (2.8 ppg) and guarded Grant Hill. He went into management at Wal-Mart, Inc., that year and is the manager of a Wal-Mart in Minneapolis.

"It meant a lot then and it means a lot now. It took a lot of hard work and dedication, and people understanding their role. I can really relate to that now working in retail management." Engskov lettered from 1994-96. A vice president in the private client division, he has worked at Merrill Lynch since.

"Most people still remember the championship and still want to talk about it. It doesn't seem like it's been 10 years." McDaniel was solid in 1994 (8.1 ppg, 2.8 rpg) and in '95 (11.5 ppg, 3.1 rpg). He has played professionally in Hungary, playing for Kecskemeti Univer KSU in 2003 (17.2 ppg, 3.8 rpg).

"It was very special for me, my teammates and the people in the state of Arkansas. It will always be special because it was the first one. Hopefully they will be able to do it again soon."

## WHERE ARE THEY NOW?



Merritt lettered from 1993-96. He is with the Little Rock School District as the safe and drug-free schools coordinator where he is responsible for violence and drug prevention education and training for students and staff at more than 40 schools.

"I still run into people who recognize my name. It's great to be able to say I was a part of that team. It's not often you can say you were a part of history." A center, he created mismatches with his outside shot in 1994 (8.0 ppg, 5.0 rpg) and '95 (7.3 ppg, 4.7 rpg). He has played professionally since, helping Atlantic City win the 1999 USBL championship. He has spent the last two years in Spain, playing for Etosa Murcia in 2002 (11.3 ppg, 7.3 rpg) and for Union Baloncesto La Palma in '03 (13.1 ppg, 5.6 rpg).

"We had a great team with good chemistry. We had great fans and a lot of people supported us. It meant a lot to play for Arkansas and represent the state." Thurman hit "the shot" against Duke and earned honorable mention All-America honors in 1994 (15.9 ppg, 4.5 rpg) and '95 (15.4 ppg, 3.9 rpg). He has played professionally since, spending time in Italy and Greece, among others. He is in his fourth year in Lebanon after recently signing with Champville.

"To be on that team was an honor. Winning the national championship was a life-long dream. It's something I'll never forget." Williamson earned All-America honors in 1994 (20.4 ppg, 7.7 rpg) and '95 (19.7 ppg, 7.5 rpg), and was named the Most Outstanding Player of the '94 Final Four. The 13th pick in the first round of the NBA Draft by Sacramento following his junior season, he has been with the Detroit Pistons since 2001. He won the NBA's Sixth Man of the Year award in 2002 (13.6 ppg, 4.1 rpg).

"Coming from the state of Arkansas as a home-state boy, and to grow up and win a national championship with your home school is a great feeling. It meant a lot and I'm glad we were able to bring a championship to the state of Arkansas."

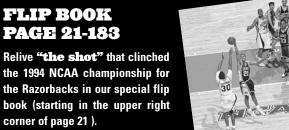


## TABLE OF





2003-04 Schedule	4
THIS IS ARKANSAS BASKETBALL  Coach Stan Heath National Attention Great Tradition Razorback Game Day Razorbacks in the Community Northwest Arkansas	
UNIVERSITY OF ARKANSAS University of Arkansas Home of Champions Academic Support/Student Services "Before War, Qatar a Positive Experience for Sorenson"	



corner of page 21 ).	
STAFF	
Head Coach Stan Heath	
Assistant Rob Flaska	2
Assistant Oronde Taliaferro	
Assistant Ronny Thompson	2
Director of Basketball Operations Darren Sorenson	2
Trainer Dave England, Strength and Conditioning Coach Kelly Lambert	
Office Manager Terry Mercer, Office Assistant Amanda Creamer,	
Student Staff, Team Physicians	3
"Personal Setbacks Can't Keep Tatum Down"	
	<u> </u>

Assistant Ronny Thompson	28
Director of Basketball Operations Darren Sorenson	29
Trainer Dave England, Strength and Conditioning Coach Kelly Lambert	
Office Manager Terry Mercer, Office Assistant Amanda Creamer,	
Student Staff, Team Physicians	
"Personal Setbacks Can't Keep Tatum Down"	32
THE RAZORBACKS	.33-44
Jamar Blackmon	34
Kendrick Davis	
Eric Ferguson	
Michael Jones	
Jonathon Modica	
Wen Mukubu	

Rashard Sullivan Charles Tatum Ronnie Brewer, Preston Cranford, Olu Famutimi Vincent Hunter, Billy Pharis	41-42
2004 SEASON OUTLOOK Radio/TV Chart Rosters Season Preview, Notes "England Has Seen Progress in 20 Years as Trainer"	46 47 48-51
UA ADMINISTRATION Athletic Administration	
RAZORBACK BASKETBALL  Bud Walton Arena Bud Walton Arena Records Other UA Facilities UA History, The Final Four, 1994 National Championship, Memorable Games All-Time Postseason Results Postseason Records All-Time NCAA Tournament Box Scores, UA's Sweet 16 Teams All-Time Final Poll Rankings NBA Razorbacks All-Americans All-Conference, Other Honors All-Time Lettermen  2004 OPPONENTS.	64-66 67 68 69-79 80 81 82-93 94-95 96 97
	03-112

SOUTHEASTERN CONFERENCE	103-112
Alabama, Auburn, Florida	104
Georgia, Grambling, Illinois	105
Jacksonville, Kentucky, LSU	106
La. Tech, Mississippi, Mississippi St	
Nicholls St., North Texas, Oklahoma St	108
Oral Roberts, S. Carolina, Southeast Mo. St	109
Tennessee, Tulsa, Vanderbilt	110
Western Carolina	111
Southeastern Conference	
2003 IN REVIEW	113-130
2003 Recap Notes	114
2003 Results	115
Individual Statistics	116
2003 Results	115

Individual Points-Rebounds-Assists .....









Journal of the Standings, Honors	
SEC Individual Statistics	
SEC Team Statistics	
RECORDS	131-174
1,000-Point Scorers	
Scoring	
Three-Point Shooting	137
Field Goals	
Free Throws	
Rebounds	
Steals	
Assists	
Blocked Shots	
Team Records	14/-151
Team Statistical Comparisons	
100-Point Games	
Miscellaneous Records	
All-Time Series Results	
Year-by-Year Records, Coaching Records	164-165
Season-by-Season Results	166-174
MEDIA INFORMATION	175-183
Madia Policias	176-177

Superlatives, Departing Player Statistics .....

Southeastern Conference Standings Honors

Media Policies	176-177
Athletic Department Directory	178
Arkansas Basketball Quick Facts	179
Arkansas Razorback Sports Network	180
Primary Media Outlets	181
Northwest Arkansas Directory	182
Fayetteville, Ark., Information	183

#### ON THE INTERNET

**Hogwired.com** is the official web site of the University of Arkansas men's athletics department (UA has separate men and women's departments). Hogwired.com features

press releases, schedules, results, statistics, coach and student-athlete biographies and facility information on all eight men's sports. The site also provides links to radio broadcasts of Razorback football, basketball and baseball via Yahoo! Broadcast.



#### EDITORIAL

#### **UA Sports Information**

Robby Edwards **EDITOR** 

Amanda Creamer, Noelle Floyd, Mary Lynn Gibson, Bob Grant, Chad Stanley, Kevin Trainor, Stephanie Wetzel

#### **ASSISTANT EDITORS**

Meredith Adams, Adam Fite, Jordan Owens **RESEARCH** 

#### **Other Contributors**

Fayetteville Chamber of Commerce, Media Relations Offices of UA's 2004 Opponents, Southeastern Conference Media Relations, UA University Relations

#### **Design & Production Management**

DOXA Total Design Strategy, Fayetteville, Ark.


#### **Printing**

EBSCO Media, Birmingham, Ala.

#### **Photography**

Walt Beasley; John Biever, *Sports Illustrated;* David Coyle; Detroit Pistons; Allen Einstein, NBAE, Getty Images; Tom Ewart; *Hawgs Illustrated;* Wesley Hitt; Los Angeles Lakers; Zac Lehr, *The Morning News*; Phoenix Suns; James "Bone Crusher" Smith; Kent Smith, NBAE, Getty Images; *Sports Illustrated;* Gary Yandell

**NOTE** All names, nicknames, logos and other indicia referring to the University of Arkansas are trademarks owned and protected by the university. Any unauthorized use of the university's trademark is prohibited.




#### ON THE COVER

**Top:** The Razorbacks and a raucus Bud Walton Arena crowd celebrate last year's win over No. 20 Mississippi State.

**Bottom:** 2004 marks the 10-year anniversary of UA's move into Bud Walton Arena and of the Razorbacks winning the 1994 NCAA championship.

The 2002-03 Arkansas basketball media guide was judged second-best in District VI last year. District VI includes all schools in Arkansas, Texas, Oklahoma, New Mexico, Louisiana and Mississippi.





4

## 2003-04 ARKANSAS

## RAZORBACKS ●♪ ‡ · □· p · D · D · p · PP · □· |

DAY,	DA	Y ¥ 3
------	----	-------

Saturday, Nov. 8 Friday, Nov. 14 Friday, Nov. 21 Tuesday, Nov. 25 Saturday, Nov. 29 Wednesday, Dec. 3 Saturday, Dec. 6 Tuesday, Dec. 9 Wednesday, Dec. 17 Saturday, Dec. 20 Monday, Dec. 22 Tuesday, Dec. 30 Saturday, Jan. 3 Tuesday, Jan. 6 Saturday, Jan. 10 Wednesday, Jan. 14 Saturday, Jan. 17 Wednesday, Jan. 21 Saturday, Jan. 24 Saturday, Jan. 31 Wednesday, Feb. 4 Saturday, Feb. 7 Wednesday, Feb. 11 Saturday, Feb. 14 Wednesday, Feb. 18 Saturday, Feb. 21

Saturday, Feb. 28

Wednesday, March 3

Thu-Sat, March 11-14

Saturday, March 6

2003-04 RAZORBACK SCHEDULE

#### **OPPONENT**

Sports Tours (Exh.) EA Sports (Exh.) **Nicholls State** Grambling St. #Jacksonville University **Oral Roberts** %Illinois Southeast Missouri St. Louisiana Tech Oklahoma St. Western Carolina Tulsa **North Texas** \*LSU \*Mississippi St. \*Alabama \*Ole Miss \*Auburn \*Vanderbilt \*Georgia \*Auburn \*LSU \*Tennessee \*Mississippi St. \*Kentucky \*South Carolina \*Florida

\*Alabama

\*Ole Miss

**SEC Tournament** 

#### SITE **Fayetteville Fayetteville**

**Fayetteville** ARSN 7:05 p.m. **Fayetteville** 7:05 p.m. N. Little Rock Fox SN 1:05 p.m. **Fayetteville ARSN** 7:05 p.m. Chicago, III. ARSN 11:05 a.m. **Fayetteville ARSN** 7:05 p.m. **Fayetteville ARSN** 7:05 p.m. **Fayetteville** ARSN 4:05 p.m. **Fayetteville** 7:05 p.m. Tulsa, Okla. **ARSN** 7:05 p.m. **Fayetteville ARSN** 12:30 p.m. **Fayetteville ESPN** 8:05 p.m. Starkville, Miss. 2 p.m. Tuscaloosa, Ala. 7 p.m. **Fayetteville** 2:05 p.m. Auburn, Ala. 7 p.m. **Fayetteville** JP 2:05 p.m. Athens, Ga. Fox SN 4 p.m. 7:05 p.m. **Fayetteville** JP Baton Rouge, La. JP (split) Noon Knoxville, Tenn. JP (split) 7 p.m. SEC-TV **Fayetteville** 7:05 p.m. Lexington, Ky. JP 7 p.m. **Fayetteville** 2:05 p.m. **Fayetteville** JP (split) 3:05 p.m. **Fayetteville** JP (split) 7:05 p.m. Oxford, Miss. 2 p.m.

JP/CBS

**TBA** 


TIME

2:05 p.m.

7:05 p.m.







Arkansas returns its top three scorers from last year, including Jonathon Modica (top), Kendrick Davis (middle) and Eric Ferguson (bottom)

Atlanta, Ga.


<b>NCAA</b> 1st	and 2nd Rounds,	Regionals and	Final Four
March 18/20	1st and 2nd Round Regional	Buffalo, N.Y.	HSBC Arena
	1st and 2nd Round Regional	Raleigh, N.C.	RBC Center
	1st and 2nd Round Regional	Denver, Colo.	Pepsi Center
	1st and 2nd Round Regional	Seattle, Wash.	Key Arena
March 19/21	1st and 2nd Round Regional	Kansas City, Mo.	Kemper Arena
	1st and 2nd Round Regional	Orlando, Fla.	T.D. Waterhouse Center
	1st and 2nd Round Regional	Columbus, Ohio	Nationwide Arena
	1st and 2nd Round Regional	Milwaukee, Wisc.	Bradley Center
March 25/27	East Regional	East Rutherford, N.J.	Continental Airlines Arena
	West Regional	Phoenix, Ariz.	America West Arena
March 26/28	South Regional	Atlanta, Ga.	Georgia Dome
	Midwest Regional	St. Louis, Mo.	Edward Jones Dome
April 3/5	NCAA Final Four	San Antonio, Texas	Alamodome

Fayetteville games in bold game played at the **United Center** game played at Alltel Arena

\* - Southeastern Conference games Fox SN - Fox Sports Net Southwest in Arkansas JP - Jefferson-Pilot Sports

(split) - One of two JP games televised in that time slot

Flash



#### 1 NCAA titles

(2000, Michigan State)

3

#### Coach of the Year Awards

(National Rookie Coach of the Year – CBSsportsline.com and CollegeInsider.com, and Mid-American Conference Coach of the Year)

4

#### Final Four appearances


(2001, 2000, 1999, Michigan State; 1993 Wayne State)

6

#### NCAA Elite Eight appearances

(2002, Kent State; 2001, 2000, 1999, Michigan State; 1994, 1993, Wayne State)

BY THE NUMBERS



7
NCAA Sweet 16 appearances

(2002, Kent State; 2001, 2000, 1999, 1998, Michigan State; 1994, 1993, Wayne State)

8

#### **NCAA Tournament appearances**

(2002, Kent State; 2001, 2000, 1999, 1998, Michigan State; 1994, 1993, 1992, Wayne State)

12

#### **W**inning seasons

(2002, Kent State; 2001, 2000, 1999, 1998, 1997, Michigan State; 1996, 1995, Bowling Green; 1994, 1993, 1992, Wayne State; 1990, Albion College)



## 



475

games played while ranked in the nation's top 25 polls

66

televised games over the last three years

35

**NBA** Draft selections

**27** 

NCAA Tournament bids ranks eighth in the nation

**15** 

appearances in the final Associated Press rankings

**13** 

appearances in the final ESPN/USA Today coaches' poll

6

appearances in the Final Four ranks ninth in the nation



## ARKANSAS GREAT TRADITION

Since 1958, the Razorbacks are 436-124 at home, a .779 winning percentage

Since 1977, Arkansas has recorded 21 20-win seasons

Since 1977, Arkansas has earned 22 NCAA Tournament bids

Since 1978, UA has been to the Final Four four times, to the Elite Eight six times and to the Sweet 16 10 times

Since Dec. 4, 1976, every ticket for each regularseason on-campus home games has been sold



## BAZOBBACE CANAL DAY

Entering the 2004 season, Arkansas has sold out 334 consecutive regular-season, on-campus home games


Since Bud Walton Arena opened in 1994, more than 2.9 million fans have attended games for an all-time average attendance of more than 17,900 per game. The Razorbacks have ranked in the top 15 in national attendance every year.

Since 1958, the Razorbacks are 436-124 at home, a winning percentage of .779. Since moving into Bud Walton Arena, UA is 132-30 at home (.815).

With a capacity of 19,200, Bud Walton Arena is the fifth-largest on-campus arena in the nation.


UA has had 66 games televised over the last three years with 39 of those, 13 each season, at home.






## RAZORBACES IN TEE

## 






#### MILEAGE TO FAYETTEVILLE:

Dallas, Texas	325
Fort Smith	63
Kansas City, Mo.	213
Little Rock	192
Memphis, Tenn.	320
Springfield, Mo.	115
St. Louis, Mo.	365
Tulsa, Okla.	117



## NOBIE VEST AREANSAS



#### THE

## UNIVERSITY OF ARKANSAS

The University of Arkansas was established at Fayetteville in 1871 and opened its doors to students on Jan. 22, 1872.

There were few facilities and practically no money for the beginning of that first academic year more than a century ago, but the new institution had one advantage which has been of increasing importance throughout the years. It was established under provisions of the Morrill Act as both the State University and the Land-Grant College of Arkansas, which gave it an academic heritage from the universities of the past and at the same time bestowed upon it the educational responsibilities in "agriculture and the mechanic arts."

The location of Fayetteville for the university was determined as the result of an election held in counties, cities and incorporated towns. The purpose was to generate voting bonds or subscriptions to support the establishment of the university, with the largest bid coming from the County of Washington and the City of Fayetteville for a combined total of \$130,000. To this amount and the Congressional land grant of 150,000 acres, the state added an appropriation of \$50,000 for the benefit of the institution. The 160-acre homestead of William McIlroy was selected as the site at a purchase price of \$12,000. The McIlroy home was converted into classrooms, and a new two-story frame building was constructed with one classroom on each floor.

#### THE CAMPUS AND ITS ENVIRONMENT

The university is located in Fayetteville, a city of nearly 60,000 residents. Fayetteville is at the southern tip of a metroplex that runs northward for 25 miles along I-540 through Washington and Benton counties in Northwest Arkansas and ends in Bella Vista, an upscale retirement community near the state's northern border.

The Northwest Arkansas metroplex, from Fayetteville northward, also includes Springdale (home of Tyson Foods, the world's largest meat producer), Lowell (home of J.B. Hunt Trucking), Rogers and Bentonville (home of Wal-Mart Stores Inc., the world's largest corporation).

The Fayetteville-Springdale-Rogers metropolitan area is ranked by the U.S. Census Bureau as being the sixth fastest-growing metro area in the nation. From 1990 to 2000, the metropolitan area grew 47.5 percent, from 210,908 to 311,121. In 2002, Northwest Arkansas was ranked 23rd among the top 269 metro areas considered as the "Best Places for Business and Career," according to *Forbes* magazine and the Santa Monica-based Milken Institute. The rankings were based on job growth and salary growth, plus high-tech growth.

Situated on the Ozark Mountain Plateau, Northwest Arkansas offers friendly people, beautiful scenery, a moderate climate, excellent school districts and a robust economy in which the unemployment rate runs well below national averages.

In 2002, *Business Week* magazine ranked Fayetteville as one of the "Dazzling Dozen" small cities in the United States, on the basis of low unemployment and the ability to create jobs during the past year. In 2001, Fayetteville was one of only 23 locales and the only Arkansas location to be included in the book *The Most Beautiful Villages and Towns of the South* (New York: Thames and Hudson). In 2000, The Searchers, a St. Louis-based data research company, ranked Fayetteville as one of the



The original building of Arkansas' campus, Old Main, completed in 1876, symbolizes a connection to the past and the focus on the future, which presently come together at UA. Old Main was actually a copy of a building on the University of Illinois campus. The building at Illinois was eventually destroyed. Legend has it the only difference between the two buildings is the UA's north tower, which is higher than the south tower, which was symbolism for the Civil War since the lead engineer was a northern veteran.



**UNIVERSITY OF ARKANSAS** 

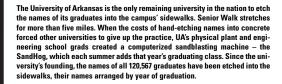
11






12







Head coach Stan Heath with his first University of Arkansas graduates, Dionisio Gomez (left) and Alonzo Lane.

#### THE \$300 MILLION GIFT AND ITS USES

n April 2002, the University of Arkansas announced the largest gift in the history of American public higher education — a \$300 million commitment from the Walton Family Charitable Support Foundation of Bentonville, Ark., to establish and endow an undergraduate honors college and endow the graduate school. The funds from this commitment are being transferred to the University during the 2002-03 academic year, to be used in ways that enable the University to serve as an engine of economic development and cultural and social progress for the state of Arkansas.

The \$200 million for the Honors College is being apportioned thus:

#### For student support, \$113 million as follows:

- \$75 million in endowment to support annually 300 Honors College Fellows, who qualify with an ACT score of 32 or higher.
- \$24 million in endowment to support annually 300 Honors College Academy Fellows, who qualify with an ACT score of 28 or higher.

- \$10 million in endowment to support undergraduate research.
- \$4 million in endowment to support international study experiences.

#### For faculty support, \$58 million as follows:

- \$30 million to establish 20 endowed chairs.
- \$15 million to create a matching fund for endowed faculty positions.
- \$10 million to establish 20 endowed distinguished professorships.
- \$3 million for an endowed chair for the Honors College dean.

#### For library and technology support, \$29 million as follows:

- \$24 million for the library, including \$5 million for immediate acquisitions and \$19 million for an acquisitions endowment.
- \$5 million for a technology upgrade fund.

#### The \$100 million for the Graduate School is being apportioned thus:

#### For graduate students, \$64 million as follows:

- \$24 million in endowment to establish 60 distinguished doctoral fellowships, each with a stipend of \$30,000 per year.
- \$40 million for a graduate fellowship endowment fund, to increase stipends for approximately 500 talented graduate students each year.

#### For faculty, \$24 million

■ \$24 million will endow eight new graduate faculty endowed research chairs, each funded with a principal of \$3 million. These will be used to recruit new faculty who have been elected to various national academies or equivalent organizations.

#### For library and research support, \$12 million

- \$8 million to endow a graduate student research fund.
- \$4 million for a library endowment to support graduate education.



The Arkansas Union serves as the community center of the university. It provides services, conveniences and amenities to the campus community. It houses meeting, reception and banquet rooms, lounges, game rooms, a ballroom, a theatre, a video theatre, an art gallery and a food court. It also includes the University Bookstore, a U.S. Post Office, a hair salon, the Quick Copy Center, the Razorback Shop, a computer store and a travel agency.

157 best places to retire in the United States.

The campus comprises 130 buildings on 345 acres. It rests upon a former hilltop farm that overlooks the Ozark Mountains to the south; at the time of the university's founding, the site was described as "second to none in the state of Arkansas."

#### **TEACHING AND LEARNING**

As research universities go, the University of Arkansas, with 16,449 students, falls toward the smaller, more intimate end of the spectrum. The faculty-student ratio is 16 to 1. More than 70 percent of all undergraduate class sections have 29 or fewer students.

Despite the intimate instructional environment, the university has more academic programs than many larger universities: 208 academic degree programs at the baccalaureate, master's and doctoral levels.

#### **STUDENTS**

The University of Arkansas is working to increase the size and quality of its student body and is seeing success on both counts.

Total enrollment has increased 11.5 percent since 1997-98, when it was 14,740, to 16,449 in 2003-04.

Quality of the undergraduate student body has increased even more dramatically. In 1997, the average ACT score of the freshman class was 23.5. By 2002, it had risen to 25.0 (the national average is 21.0 on a scale of 1 to 36). Further, the average high school grade point average of the freshman class increased from 3.40 in 1997 to 3.55 in 2002. The proportion of entering students from the top 10 percent of their high school class has increased from 28 percent in 1997 to 35 percent in 2002.

#### **CAMPUS LIFE**

The university offers a vibrant campus life for its mainly full-time, residential undergraduate student population. University residence halls accommodate approximately 3,200 students, and the rest live in and about the city of Fayetteville.

Students have 230 registered student organizations at their disposal, including special interest organizations, religious organizations, international and cultural organizations, honorary and professional service organizations, student government and more. Greek life is robust as well: In 2001-02, 14 percent of male and 19 percent of female undergraduates belonged to the 15 fraternities and 12 sororities on campus.



The Bob and Marilyn Bogle Academic Center provides Arkansas' student-athletes with a computer lal study areas, tutor rooms, Internet access, student life and career development resources, and a multipurpose classroom.

Each semester overflows with faculty and student musical performances, theatre productions, art exhibits, concerts, poetry readings and visiting speakers — both on campus and at the adjacent Walton Arts Center. In fall 2002, for example, the University Speakers series brought together for the first time the former prime minister of Pakistan, Benizir Bhutto, and the former prime minister of Israel, Erud Barak, for a discussion on the United States and world affairs. The Arkansas Union Society stirs lively student debate on topical issues several times a semester.

#### **UA'S COLLEGES AND SCHOOLS**

#### DALE BUMPERS COLLEGE OF AGRICULTURAL, FOOD AND LIFE SCIENCES

Enrollment in the fall of 2001 was 995 undergraduate students and 297 graduate students as the college offered degree programs allowing for concentration of studies in disciplines related to the production, processing and marketing of food and fiber; environment and natural resources; and human resources. Most of the college's faculty are also research scientists in the statewide UA Division of Agriculture. They bring to the classroom a wealth of experience and knowledge of current issues. Students have opportunities to work with their professors as research assistants.

#### **SCHOOL OF ARCHITECTURE**

The University of Arkansas School of Architecture has the only accredited architecture and landscape architecture programs in Arkansas.

Whether students choose a bachelor of architecture, bachelor of landscape architecture, or bachelor of science in architectural or environmental studies, they will gain professional experience in unique programs like the Rome Study Center or the University of Arkansas Community Design Center (UACDC).

Recently, students have designed and constructed homes for low-income families, created a peace garden from the interpretation of different cultures, developed long-term habitation modules for NASA to use on Mars, designed and constructed a pavilion for an elementary school and provided low-cost planning to communities throughout Arkansas.

#### J. WILLIAM FULBRIGHT COLLEGE OF ARTS & SCIENCES

The Fulbright College of Arts and Sciences, named after former University President and United States Senator J. William Fulbright, offers premier programs in the liberal arts. Consisting of 19 academic departments, the college offers degrees in the arts, humanities, sciences and social sciences.



14

Graduates enjoy rewarding careers as U.S. district judges, diplomats, corporate leaders, broadcasters, scholars, psychologists, scientists and performing artists.

Mission: Fulbright College takes its mission from the Fulbright legacy: to cultivate the free and inquiring mind, and promote an international perspective through a strong grounding in the liberal arts.

Innovative Programs: The College's Programs in Creative Writing and Translation are ranked among the best in the country. Outside evaluators consistently give high marks to the English and history departments. Research programs in chemistry and physics are nationally competitive, and the college is building equally strong programs in the other sciences. Students enrolled in the interdisciplinary doctoral program in environmental dynamics receive training in geographic information systems at the innovative Center for Advanced Spatial Technologies.

#### SAM M. WALTON COLLEGE OF BUSINESS

The Walton College was founded in 1926 in response to a growing demand for commercial education. Initially, designated as a "School," the college consisted of four professors, and offered thirty-six courses in business administration, economics and sociology. Academic programs have undergone continuous expansion (see list of majors on page 15).

The Walton College now has one of the most advanced computing instructional and research centers in the country with a state of the art multi-media lab, four computer labs for undergraduate students and a separate computer lab for graduate students.

In 1997, the Walton College and the Department of Accounting were reaccredited by the AACSB — The International Association for Management Education. With the opening of the Donald W. Reynolds Center for Enterprise Development in 1998, the Walton College added state of art facilities for students and faculty. Students now have the advantage of classrooms and facilities in a building which the AACSB accrediting team designated as prototypical for collegiate schools of business.

#### **COLLEGE OF EDUCATION AND HEALTH PROFESSIONS**

The teacher education program at the University of Arkansas is accredited by the State Board of Education. Students who complete any of the programs as outlined are eligible to receive licenses to teach at the grade level or in the fields for which they have made preparation upon application and presentation of acceptable scores on the PRAXIS I (formerly the National Teacher Examination).

The teacher education program is accredited by the National Council for Accreditation of Teacher Education for the preparation of pre-kindergarten and elementary school teachers, secondary school teachers and school services personnel including administrators and school counselors, with approval through the doctoral degree.

#### **COLLEGE OF ENGINEERING**

The University of Arkansas College of Engineering is a comprehensive college of engineering that adds personal, social and economic value through four programmatic areas (Undergraduate Education, Graduate Education and Research, Continuing Education and Technology Transfer, and Technology-based Business Incubation and Job Creation) focused in six areas of emphasis (Biological, Chemical and Food Processing; Database and Telecommunications; Electronics Manufacturing; Environmental and Ecosystems Analysis; Materials and Manufacturing; Transportation, Logistics and Infrastructure).

The college contributes to Arkansas' economic development and seeks to improve the state's per capita income and economic competitiveness. The College of Engineering works to incubate and enhance technology-based businesses, and assists in job maintenance and new job creation.

#### THE GRADUATE SCHOOL

Graduate education plays a major role at the university. The faculty of the Graduate School confer degrees in 34 doctoral programs and 85 master's programs.

The Graduate School is benefiting from a new \$100 million endowment, part of the historic \$300 million gift from the Walton Family Charitable Support Foundation announced in April 2002. The gift will support endowed fellowships for graduate students, an endowed research fund for graduate students, funds for library support to the Graduate School, and eight new endowed faculty research chairs.

#### THE HONORS COLLEGE

In 2002, the University of Arkansas Honors College was established, courtesy of the \$300 million gift from the Walton Family Charitable Support Foundation. Of that sum, \$200 million is being used to endow Honors College Fellowships and

#### DON'T JUST TAKE OUR WORD FOR IT!

The *Princeton Review* raised the academic rating of UA to 80 from 78 and from two stars to three in the 2003 edition of "The Best 345 Colleges." Among other things, the results of a student survey showed the following:

- Everyone loves the Razorbacks
- Ethnic diversity on campus
- Great food on campus
- Campus easy to get around
- Lab facilities are great
- Almost everyone plays intramural sports

The university is No. 6 on the list of "America's Most Fashionable Colleges," according to the industry's No. 1 trade magazine, *Women's Wear Daily*.

UA is included in *The Unofficial (Biased) Insider's Guide* to the 320 Most Interesting Colleges, which based its choices on student surveys that identified the "best values," "hidden treasures," "hot

schools" and "other top-choice lists." It also listed UA under the category "Changed for the Better," praising the university for its low cost and the range of activities in Fayetteville.

UA is No. 23 on *Outside* magazine's list of the "Best College Towns" in the country. Requirements to be on the list are to "turn out smart graduates with top-notch academic credentials, a healthy environmental ethos and an A+ sense of adventure." It went on to say "pretty much any outdoor activity that doesn't require snow can be found within a 20-mile radius of the university."

For the third year in a row in 2003, UA set an all-time record for enrollment. Arkansas went from 15,795 in 2001 to 16,035 in 2002 and now 16,449 in 2003.

When fully operational, the Honors College will enroll more than 2,000 highachieving students. In fall 2000, the inaugural freshman class numbered more than 400. Honors College freshman live in the newly renovated Honors Residence Hall, the Pomfret Center. Honors College study lounges have been created on the fourth floor of the Administration Building, where the Honors College Dean's Office is located.

The UA Honors College serves all undergraduate majors. Honors students enjoy small classes, priority registration, special housing, increased interaction with faculty and enhanced opportunities for hands-on research.


#### THE SCHOOL OF LAW

The learning experience at the UA School of Law involves the fostering of a sense of community among students, faculty and staff. Comfortable study areas, easy access to resources, and friendly interaction between members of the law school community in and outside the classroom are essential to providing a positive and effective learning environment. Being a small school allows the interaction with students on a more personal level, thus creating that sense of community.

The Leflar Law Center facility includes Waterman Hall, which also houses the Young Law Library, includes courtroom space, classrooms and seminar rooms, student lounges, space for student organizations, and offices for faculty and staff, and the Law Programs Center, which houses the legal clinic, the National Center for Agricultural Law Research and Information, and the Arkansas Law Review.



Special collections in the David W. Mullins Library include papers from former U.S. Senator J. William Fulbright, former chief of staff and special assistant to the President Thomas "Mack" McLarty, retired U.S. Senators David Pryor and Dale Bumpers, architect Edward Durell, civil rights activist Daisy Bates and composer William Grant Still.



#### ACADEMIC ORGANIZATION

Academically, the University of Arkansas consists of nine major units, each headed by a dean who reports to the provost and vice chancellor for academic affairs:

#### DALE BUMPERS COLLEGE OF AGRICULTURAL. **FOOD AND LIFE SCIENCES**

Agricultural and Extension Education Agricultural Economics and Agribusiness Animal Science

Biological and Agricultural Engineering

Crop, Soil and Environmental Science Entomology

Food Science

Horticulture

Plant Pathology

Poultry Science

School of Human Environmental Sciences

#### SCHOOL OF ARCHITECTURE

Architecture

Landscape Architecture

#### J. WILLIAM FULBRIGHT COLLEGE OF ARTS AND SCIENCES

Anthropology

Art

**Biological Sciences** 

Chemistry and Biochemistry

Computer Science and Computer Engineering

Drama English

Foreign Languages Geosciences

History

Journalism (Walter J. Lemke Department)

Mathematical Science

Music Philosophy

Physics

Political Science

Psychology

School of Social Work

Sociology and Criminal Justice

#### SAM M. WALTON COLLEGE OF BUSINESS

Accounting **Economics** 

Finance

Information Systems

Management

Marketing and Transportation Graduate School of Business

#### **COLLEGE OF EDUCATION AND** HEALTH PROFESSIONS

Curriculum and Instruction Educational Leadership,

Counseling and Foundations

Health Science, Kinesiology,

Recreation and Dance

Rehabilitation, Human Resources and **Communication Disorders** 

Eleanor Mann School of Nursing

#### COLLEGE OF ENGINEERING

Biological and Agricultural Engineering

Chemical Engineering

Civil Engineering

Computer Science and Computer Engineering

Electrical Engineering

Industrial Engineering

Mechanical Engineering

#### THE HONORS COLLEGE

All academic majors (students are enrolled concurrently in the "home" college or school of their academic major)

#### SCHOOL OF LAW

J.D. degree program LL.M. degree program

#### GRADUATE SCHOOL

85 master's degree programs 34 doctoral degree programs







16





Outdoors, Arkansas, led by All-Americans Daniel Lincoln and Alistair Cragg, captured its 10th NCAA outdoor national championship. Indoors, UA won its 17th NCAA crown. In cross country, Arkansas won its 12th straight SEC title and its 29th consecutive conference championship before finishing sixth at the NCAA meet where Cragg came in second.

■ Seventeen indoor NCAA titles since 1984; 22 conference titles since 1979

- Ten outdoor NCAA titles since 1985; 19 conference titles since 1982
- Eleven cross country NCAA titles since 1984; 29 conference titles since 1984
- Twenty-two Olympians, 555 All-America selections, 89 NCAA individual event championships

#### **BASEBALL**

In Dave Van Horn's first year as head coach, the Razorbacks (35-22) were ranked most of the season and advanced to the NCAA Tournament for the sixth time in nine years. Arkansas won SEC series at No. 6 South Carolina and at No.



Note: UA has separate men and women's departments. Only men's sports are included in this publication.

n four of the 12 years the Hogs have been members of the SEC, they have won four league championships. In the eight other years, Arkansas has won at least two, including three overall titles and one Western Division championship in 2002-03. No other SEC school has won so many league championships in men's athletics during the past 12 years.

During UA's time in the SEC, the Hogs have produced 26 national championship teams. The other SEC schools combined have won 21 NCAA crowns in men's sports, meaning Arkansas has won five more national titles than the rest of the league combined. LSU is the closest to matching UA's national title total, but the Razorbacks have a 26-6 lead over the Tigers.

Overall, Arkansas has won 40 men's national championships in its athletic history, all but one since 1984. LSU is next with 15, followed by Tennessee with eight, and Alabama, Kentucky, Florida and Georgia with seven each.

Here's the breakdown on Arkansas' national titles: 17 in indoor track, 11 in cross country, 10 in outdoor track, one in football and one in basketball.

In 12 years, Arkansas has won 37 SEC championships, including 12 in cross country, 11 in indoor track, 10 in outdoor track, two in basketball, and one each in baseball and golf. The Hogs have also won three Western Division titles in football and four in basketball.

#### **FOOTBALL**

Arkansas (9-5) won its last six regular-season games to capture the SEC Western Division title, played in the SEC Championship Game for the second time and advanced to a bowl game, the Music City Bowl, for the fifth straight year.

UA led the SEC in rushing (218.9 yards per game) with tailback Fred Talley recording the eighth 1,000-yard rushing season in school history (1,119 yards). Offensive tackle Shawn Andrews became the first sophomore in school history to earn first-team All-America honors, making teams compiled by the Football Writers Association of America, the American Football Coaches Association and The Sporting News, among others.

- Five bowl games in five years
- Best overall record in the SEC West over the last five years
- Three New Year's Day bowl games in the last five years
- Twenty bowl games in the last 28 years and 32 overall
- 1964 national champion

BASKETBALL

**TENNIS** 

UA had big wins over No. 22 Alabama and No. 20 Mississippi State, but playing the second-toughest schedule in the nation proved daunting for an all-freshman backcourt. Freshmen guard/forward Jonathon Modica led the team in scoring (11.5 ppg) and earned all-freshman honors from the SEC and CollegeInsider.com.

■ Twenty-six NCAA Tournament appearances

■ Six Final Four appearances - 1994 national champion, 1995 runner-up

- Fifteen national postseason tournament appearances in 17 years
- Home attendance annually ranks in the top 10 nationally

ranked No. 39 in the nation and No. 2 in the region.

- Seven NCAA Tournament appear-
- NCAA regional finals in four of last five appearances
- Eight No. 1-ranked players since
- Five ITA national champions


5 Auburn, and won a game in the NCAA Tournament at the Austin, Texas, regional. First baseman Haas Pratt (.429) and second baseman Scott Bridges (.556) earned NCAA all-region honors. Outfielder Ryan Fox (.288, 19 HR, 49 RBI) earned first-team All-SEC honors.

- Four College World Series and 15 NCAA Tournament appearances
- Twelve 40-win seasons since 1979
- Baum Stadium rated the top college facility in the country by Baseball America in 1996

#### **GOLF**

In his second year as head coach, former Razorback Mike Ketcham was named South Central Regional Coach of the Year by the Golf Coaches Association of America and guided Arkansas to the NCAA Tournament for the first time since 1999. UA finished seventh at the NCAA Central Region tournament and 27th at the NCAA Championships. Junior Andrew Dahl tied for 10th and earned secondteam All-America honors.

- Finished in the top 11 at the NCAA Tournament six times in 16 years
- Finished in the top 20 at the NCAA Tournament eight times
- Twenty-six tournament titles in the last 16 years





- ances in 10 years
- 1980 and 29 All-America selections



Jonathon Modica led the Razorbacks in scoring (11.5 ppg) last year as a true freshman

## ARKANSAS RAZORBACK

## STUDENT-ATHLETE

### SUPPORT SERVICES

#### SUPPORT SERVICES MISSION STATEMENT

The primary focus of the Razorback Support Program is to provide the studentathlete with the opportunity to develop the skills necessary to be a success in college and in life. This is accomplished through competent academic counseling, life skills training and preparation to enter the job market upon graduation.

#### **Academic Support**

The University of Arkansas Academic Support Center serves as the liaison between the athletic department and all faculty, staff and university personnel regarding academic concerns and procedures.

The Academic Support Center is committed to providing the Razorback studentathletes with the tools and resources they need to succeed in the competitive academic environment at the University of Arkansas, ultimately leading to graduation.

Support services include a mentoring program, monitored study hall, tutorial services, a computer laboratory and referrals to other campus support services.

#### **UA's Academic Game Plan for Graduation**

Student-athletes are expected to meet specific academic criteria in order to maintain their eligibility. This can be easily achieved by following the Academic Game Plan set out by the Academic Support Center.

The support center staff has designed programs and set specific goals to help student-athletes achieve academic success. One such goal is each student-athlete enroll and successfully complete 30 hours of coursework each academic year. By maintaining this course load, they will not only be on track to graduate in four years, but will easily meet eligibility requirements set by the NCAA.

#### **Study Hall and Tutors**


Study Hall is a quiet setting for uninterrupted study and is required for all scholarship student-athletes until a 2.5 GPA or better is achieved. The use of tutors is highly encouraged, if not required for some student-athletes.

#### **Honors and Awards**

- SEC Academic Honor Roll (3.0 GPA or above for two consecutive semesters)
- Lon Farrell Award (3.0 GPA for one or both semesters during academic year)
- Hard-Working Hog (30 hours of coursework in one academic year)

#### **Class Attendance**

- Student-athletes are expected to attend all classes unless previously excused
- The Academic Support Staff regularly checks attendance
- If traveling with a team, student-athletes notify instructors early each semester regarding assignments and/or test(s)




UA head coach Stan Heath with Alonzo Lane (left) and Dionisio Gomez on Graduation Day last spring.



17





## 2002-03 LON FARRELL ACADEMIC HONOR ROLL

(3.0 GPA or higher in the last fall or spring semester, or both)

Baseball

Charley Boyce Clint Brannon Robby Daniel Ben Duval John Findley Ryan Fox Jarrett Gardner **Boyd Goodner** Clay Goodwin Brett Hagedorn Scott Hode Justin Kindle Kirk McConnell Josh Merryman Justin Pomeroy Jon Richmond **Brady Toops** Andrew Wishy

Basketball

Jamar Blackmon Eric Ferguson Brandon Hudspeth Billy Pharis Larry Satchell

Football Nathan Ball

Chris Balseiro Mark Bokermann Pierre Brown **David Carlton** Shane Collins Tom Crowder Scott Davenport Josh Dennis Arrion Dixon Dan Doughty Ben Gehring Jason Grimes Rvan Gullett Elliott Harris Dionis Harvey Scott Hilburn Judson Holloway Daniel Holtz Jeb Huckeba Lucas Jackson Glen Jasper James Johnson Jayson Johnson Matt Jones Rhett Lashlee **Garrett Lewis** Dowell Loggains Michael Malone

**Donald Meador** 

Josh Melton Chuck Nalley James Norrid Justin O'Guinn Wesley O'Neal Gene Perry

Wesley U'Neal Gene Perry Mark Pierce Jerry Reith Darren Rogers Kyle Roper Justin Slaughter Ryan Sorahan Mark Stavely J. Strain James Toussaint Tony Ugoh Nathan Warren

Golf

Drew Higginbothom Nick Beach David James

Austin Williams

George Wilson

Tennis

Hunter Benson John Ewbank Blaine Kennedy Eduardo Pacheco Nathan Price

Track

Phillip Aagaard Said Ahmed Luis Bordes Eric Brown P.J. Brown **Brad Dittoe** James Duke Chad Grundy Matt Gunn Silverus Kimeli Josh Landreth Daniel Lincoln Chris Mulvaney Cory Oldham Chason Pompey William Prettyman Joshua Roberts William Rogers Jason Sandfort Robbie Stevens Patrick Thomas Ashton Thurman Jaanus Uudmae David Wittenmyer

#### 2002-03 Graduates

#### Basketball

Dionisio Gomez, information systems Alonzo Lane, communications

#### Baseball

Brad Bohannon, marketing
Mark Burnett,
English/philosophy
Cliff Crouse, finance/real estate
Aaron Graves, industrial
technology education
Brett Hagedorn, accounting
Justin Leraris, mechanical
engineering
Wes McCrotty, kinesiology
Jon Murphy, marketing
Nick Pitts, finance
Mitch Tisher, marketing
Luke Weatherford, kinesiology
Scott Woods, financial
management/investments

#### Football

Chris Akin, general business
Nathan Ball, small business
management/marketing
management
Jimmy Beasley, marketing
management
Zack Blake, administrative
management
Mark Bokermann, MBA in
business administration

Bam Bryant, human resource

management



Alonzo Lane

Richie Butler, marketing management Chris Clinton, kinesiology/K-12 Tom Crowder, AFLS/agribusiness management Adam Daily, finance Scott Davenport, kinesiology/ K-12 Sparky Hamilton, business education Robby Hampton, master's in communication disorders Judson Holloway, health science/ community health Hubert Loudermilk, criminal justice Chris McGaughey, business

education
Michael Malone, marketing
management/transportation
Josh Melton, master's in
sport management
Chuck Nalley, industrial
engineering
Wesley O'Neal, sociology/
criminal justice

Marcellus Poydras, graphic

design

Jerry Reith, industrial engineering with math minor Justin Scott, transportation and logistics Richard Smith, kinesiology/ K-12 Scott Summers, communications Mark Stavely, marketing management

James Toussaint, sociology

La'Zerius White, journalism

George Wilson, administrative

management **Golf**Andrew Higginbothom,

finance and insurance

#### Tennis

Oskar Johansson, marketing management Magnus Kullenberg, financial management

#### Track

Andrew Beasley, computer science
Chad Grundy, general business
Josh Landreth, horticulture
Josh Roberts, marketing
Godfrey Siamusiye,
management
Patrick Thomas, mathematics
with minor in TLOG
Ryan Travis, communications
Ramon Washington, computer
engineering

## 2002 HARD WORKIN' HOGS AWARD

(30 or more hours earned during the 2001-02 academic year)

#### Baseball

Clint Brannon Brett Hagedorn Tigger Lyles Jeff Maland Kirk McConnell Nick Pitts Jon Richmond Andrew Wishy

#### Basketball

Jamar Blackmon Michael Jones Charles Tatum Larry Satchell

#### Football

Nathan Ball Jimmy Beasley Zack Blake Jermaine Brooks Pierre Brown Bam Bryant Steadman Campbell **David Carlton** Ahmad Carroll Caleb Ceaser Kyle Chastain Scott Davenport Prince Davis Josh Dennis Kyle Dickerson Arrion Dixon Jimarr Gallon Ben Gehring Sparky Hamilton Steven Harris Judson Holloway **Daniel Holtz** Raymond House Jeb Huckeba Eddie Jackson

Tarvaris Jackson James Johnson Jayson Johnson Matt Jones **Garrett Lewis Donald Meador** Caleb Miller Clarke Moore Chuck Nalley Brennan O'Ďonohoe Justin O'Guinn Jerry Reith Lerinezo Robinson Darren Rogers Justin Scott Justin Slaughter Richard Smith Ryan Sorahan Mark Stavely Fred Talley Chris Vincent Gavin Walls Adam Wheeler George Wilson Michael Young

Tennis Nathan Price

#### Track

Luis Bordes
P.J. Brown
James Duke
James Hatch
Silverus Kimeli
Josh Landreth
Daniel Lincoln
Chason Pompey
Jonathan Reeves
Maurice Robinson
Ramon Washington





Eric Ferguson (left) and Jamar Blackmon each made UA's Lon Farrell Academic Honor Roll last year.

A COMP

18

INIVERSITY OF ARKANSAS // ACADEMICS

#### The Razorback Program for Student-Athlete Success

The Office of Student Support Services of the University of Arkansas Athletic Department was established to assist student-athletes in their efforts toward attaining specific academic and life goals as well as graduation.

Recognizing the difficulty of being both a student and an athlete, the office seeks to help students develop appropriate skills, which will allow them to maximize their individual potential while participating in intercollegiate athletics.

The University of Arkansas is a participant in the NCAA CHAMPS/Life Skills Program. This program addresses the needs of student-athletes in five primary areas: Academics, Personal Development, Career Development, Community Service and Athletic Excellence.

#### Student Life

The University of Arkansas is as concerned about the personal and social development of our student-athletes as it is their academics and athletics.


The Office of Student Life focuses on the personal development and community service components of the NCAA CHAMPS/Life Skills program. Training is provided in a wide variety of areas such as financial planning, drug and alcohol education, time management, study skills and developing community service activities.

#### **Career Development**

The purpose of the Career Development Program is to assist student-athletes in making a smooth transition into the world of work. This process begins in the freshman year with a one-hour course in which career options are explored.

Workshops are also held to provide student-athletes training in resume writing, interviewing skills and etiquette. Individual assistance with locating summer internships and job placement helps give the student-athlete a head start in his or her career.

Participation in athletics enables individuals to develop the personal qualities that are in high demand in the business world today.



Located on the East side of expanded Donald W. Reynolds Razorback Stadium, the Bob and Marilyn Bogle Academic Center provides both male and female student-athletes with a state-of-the-art academic support facility second to none. Approximately 15,000 square feet, the center includes a computer lab with 36 stations, formal and informal study areas, 14 individual tutor rooms with computers, Internet access, student life and career development resources, and a multi-purpose classroom. The center is open from 8 a.m. until 10 p.m. and provides Razorback student-athletes with academic counseling, tutorial services, academic skill development, life skills training and career development opportunities

#### 2002-03 SEC ACADEMIC HONOR.

#### Baseball Charley Boyce Clint Brannon Scott Bridges Cody Clark Michael Conner Jeff Fletcher Jarrett Gardner Clay Goodwin Aaron Graves Brett Hagedorn Gary Hogan Justin Leraris Tigger Lyles Kirk McConnell

Josh Merryman

Justin Pomeroy

Jason Reynolds

Jon Richmond

Luke Weatherford

**Brady Toops** 

Andrew Wishy

Scott Woods

D'Andre Berry Zack Blake Mark Bokermann Tony Bua Steadman Campbell **David Carlton** Tom Crowder Josh Dennis Rvan Gullett Robby Hampton Daniel Holtz Garrett Lewis Raymond House Jeb Huckeba James Johnson Matt Jones Josh Melton Caleb Miller Clarke Moore Chuck Nalley Jerry Reith

Football

Nathan Ball

Ryan Sorahan Mark Stavely J. Strain Drew Higginbothom

**Daniel Robinson Tennis** Tiago Azevedo Nathan Price

**Track** Luis Bordes Fernando Cabada Silverus Kimeli Josh Landreth Daniel Lincoln Chason Pompey Jonathan Reeves Jason Sandfort Patrick Thomas Ramon Washington

#### Arkansas' All-Time SEC Academic **Honor Roll Selections:**

Richard Smith

1994: John Engskov Dwight Stewart Scotty Thurman 1995: Scotty Thurman

1999: Lance Keeling Dionisio Gomez

#### GLEN ROSE SCHOLARSHIP

**G**len Rose was the only coach to ever serve two tenures at Arkansas. In fact, he did just about everything possible as a Razorback. He was the Hogs' first All-American basketball player (1928) and was All-Southwest Conference three times. He was an All-SWC end in football in 1927.

He spent nearly the rest of his life coaching at Arkansas. He became head basketball coach in 1933 and led the Razorbacks to a nine-year record of 157-47 (.766). He coached the football team for a year during World War II and also worked as an administrator in the athletic department before leaving for 10 years.

Rose returned to Fayetteville in 1952 and spent 14 more seasons as head basketball coach. During his second stint, the Hogs were 171-154. His overall mark was 325-201.

A member of the Razorback Hall of Honor, Rose passed away Sept. 3, 1994. In his honor, Arkansas presents the Glen Rose Award to the Razorback basketball player who attains the highest academic achievement during each school year.

"We want to honor the memory of Glen Rose by saluting one of our athletes," said Athletic Director Frank Broyles. "He gave his life to Razorback athletics and it is only appropriate we name this academic achievement award after him."

1995	Davor Rimac
1996	John Enskov
1997	Lance Keeling
1998	Lance Keeling
1999	Jason Gilbert
2000	Dionisio Gomez
2001	Dionisio Gomez
2002	Dionisio Gomez



Dionisio Gomez



#### Before War, Qatar a Positive Experience for Sorenson

arch is the month of madness for college basketball fans in America, but this past March, it was madness of a different sort in the Middle East.

General Tommy Franks called the shots for "Operation Iraqi Freedom" from Central Command in Doha, Qatar, a place Arkansas' Darren Sorenson knows well.

He called jump shots there just over three years ago, from April through November of 2000, as head coach of Qatar's 18-and-under junior national team, and as an assistant coach of the 21-and-under national team and the pro team.

Qatar borders Saudi Arabia and the Persian Gulf. Except for the capital city of Doha, it's mostly a barren desert covered with loose sand and gravel. No bigger than the state of Connecticut, Ca-tar or Cutter, whichever you prefer, has limited natural fresh water, and dust and sandstorms are common. It's 95 degrees by 7 a.m. and temperatures routinely reach 120, but Sorenson jumped at the chance to go.

Actually, while talking to Ed Andrist, his college coach at Mount Senario College in Ladysmith, Wis., where he played from 1991-95, he deprived someone else of the opportunity.

"I was working at Georgia State, and Ed had been hired and he called me to talk about it," UA's director of basketball operations says. "He was going to ask another guy to go and, just joking, I said, 'Oh, you didn't want me to go with you.' He said he didn't think I would want to go since I was working full-time at Georgia State. I took an eight-month leave of

"I had talked to two other former players before I talked to Darren," Andrist, who is now the head coach at the University of Wisconsin-Stout, says. "The first two guys were a little hesitant and Darren said 'Hey, I'll go.'

The pluses were obvious. Sorenson's goals were and are to be a Division I coach. He broke in as an administrative assistant at UCLA in 1999 and was the director of basketball operations at Georgia State where Lefty Driesel's team went 29-5 and reached the second round of the NCAA Tournament in 2000. Per NCAA rules, those positions are prohibited from on-the-floor coaching.

Sorenson was responsible for all aspects of the 18-and-under team. As the assistant on the other teams, he was responsible for the offense, individual workouts, all conditioning and working with the post players.

"I was able to spend all day coaching basketball," Sorenson, who helped Andrist and Mount Senario win the 1994 National Small College Athletic Association national championship, says. "I didn't have to worry about kids going to class or getting ready for camps. Personally, it was great to get back on the floor. I'm always up for something new. It was a job coaching basketball, which is what I wanted to do, and I was getting paid."

During the preseason, each team lifted weights for an hour in the morning, had individual workouts for an hour in the middle of the day and practiced two hours in the afternoon and evening. During the season, they practiced every afternoon and had occasional meetings during the day.

Other than being far from home, the drawbacks weren't too bad.

"No matter where you go in the world, some people understand English," he says. "Those guys had played basketball for a while and had played for American coaches. Each pro team can have one American player and then you can have three African players, as long as they're under 18 years of age. There are six or seven club teams in Qatar. They go to Africa and bring these kids over that are 15, 16 and 17 years old, so they have all these good players. All the African players speak English, Arabic and French. They're all really bright kids."

The African and American players may have understood, but that didn't help with the other players on the 14-man roster. Andrist and Sorenson used their manager, Rashed Al Takrooni, who served as the team's interpreter, to get their point across to the players.

Sorenson could have used Takrooni with the 18-and-under team. The manager was bitter over not being named head coach, and he undermined Sorenson's authority by telling players what he wanted them to do instead of what Sorenson had instructed.

"There was this kid in the stands watching us practice who could speak English," Sorenson says. "One day he told me the manager was telling the players the wrong things. I wondered why we were struggling so much. I ended up firing the guy so they switched him to this fifth and sixth-grade team."

When it came to actually playing, their teams were very good, mostly due to the African players. The 21-and-under team won the Asian League for Young Men championship and the pro team won the Gulf Coast Countries title. The 21-and-under team



As a coach in Qatar in 2000, Darren Sorenson's 21-andunder national team won the Asian League for Young Men championship and his pro team won the Gulf Coast

beat favored China and the pro team upset Saudi Arabia.

Sorenson still has contact with several people in the area, including the pro team's best player, Yaseen Mamoud, who once told him: "A basketball is a small ball, but it can take you around the world.'

"They call him the 'Michael Jordan of Asia," Sorenson says. "He's really good. He's 6-7 and was the dunk champion. He played in the Asian all-star game with Yao Ming. He would have been drafted by the NBA, but he came over and played in the NBA developmental league one year and didn't like it, so he went back home."

Soccer is king in Qatar, where only 25 percent of the population of 800,000 is made up of Qataris. The rest are Pakistanis, Indians, other Arabs and Iranians, but they did get into hoops, maybe a little too much.

"We played the under-21 championship at our place," Sorenson says. "Our fans played these drums all the time, like bongos. There would be a timeout and they would get going really good and we couldn't hear. It was actually

There was also plenty of media coverage, but in a land where English is the second language to Arabic, Sorenson can only assume it was positive.

"We had press conferences and reporters traveled to the games," he says. "I have a bunch of newspapers from over there with my picture in them, but I don't know what they say."

Sorenson, who joined Stan Heath's Arkansas staff in 2002 following a year as the director of basketball operations at Jacksonville (Ala.) State, never felt he was in any danger, but he knew there was always that chance.

"As an American, you stand out over there," he says. "If somebody wanted to make a statement, you're a target. They took care of me, but you just never know."

Sorenson had one brush with death while overseas, but it had nothing to do with the bombed out buildings he saw in Beirut, Lebanon, where his team played in a tournament with barbed wire wrapped around the building and troops with rifles were positioned at the top of the gym.

Instead, it was a trip he didn't take to meet his team.

"My team was in Egypt for a tournament and I was excited about going to Cairo and seeing everything there is to see there," he says. "I was going to fly to Egypt at a later time and meet my team, but they decided I should stay with the national team. The plane I would have been on left Bahrain and crashed. Everybody died.'

Gulf Air flight No. 72 crashed into the Persian Gulf on Aug. 23, 2000, off the coast of Manama, Bahrain, killing all 135 passengers and eight crew members.

The most danger Sorenson was in may have been after winning the Asian League title. "After they win a championship over there, it's tradition that everybody form a circle and throw the coach up in the air," Andrist says. "After we won, they threw me, Darren and Rashed up in the air a good 10 times. They were pretty excited. You don't know when you come down if they're going to be there to catch you or not."

In a country where 95 percent of the people are Muslim and where Amir HAMAD bin Khalifa Al Thani ousted his own father in 1995 to become chief of state, Sorenson was told, just to be safe, to never speak about religion or politics.

"Sports almost separate politics," he says. "It's strange. It's almost like a different population. My trainer was from Iraq. He was a great guy. He would tell me 'My country is beautiful' and would tell me Iraqis like Americans. Iraq is a country that, if the right people are running it, has enough natural resources to get back to where it was economically."

Qatar bases its economy on oil, natural gas and fish, and is a member of the Organization of Petroleum Exporting Countries (OPEC) as well as the Arab League and the United Nations. Oil accounts for 90 percent of Qatar's exports and government income.

Sorenson says he and Andrist still get offers to go back as pro coaches.

"If you've ever been overseas for a while, you just want to be around people that speak your own language," he says. "When you get a long weekend, it's not like you can fly home and see your family. I wanted to be a Division I college coach. I probably should have done it, but I was just going in a different direction."


Now, so is that part of the world.

"When I see the news and updates on TV, I know how hot it is and what the humidity is like," Sorenson, who still has his Qatari drivers license, says. "When YOU watch it, you just see the pictures. I went to a place where people are scared to go and don't really know a lot about. I understand what it's like to be over there.

Even if just a little, we do, too.







COACHING STAF

HEAD COACH STAN HEATH 22

ASSISTANT ROB FLASKA 26

ASSISTANT ORONDE TALIAFERRO 27

**ASSISTANT RONNY THOMPSON 28** 

**DIRECTOR OF BASKETBALL OPERATIONS** DARREN SORENSON 29

TEAM SUPPORT STAFF 30

"PERSONAL SETBACKS CAN'T KEEP TATUM DOWN" 32




21

COACHING STAFF // HEAD COACH STAN HEATH

## O YEARS IN

# HEAD COACH START HEAD COACH HEAD COAC



hen Stan Heath became Arkansas' 10th head basketball coach on March 28, 2002, he accepted the job with a reputation as a great recruiter and a great coach.

His first Razorback squad finished 9-19, but his reputation has only been enhanced. When he took the job, the Hogs had no experienced guards, but he quickly recruited and signed a point guard and a shooting guard, and followed that up by landing a consensus top 10 recruiting class for this season.

The 9-19 record of 2003 isn't what Heath and staff had in mind, but Arkansas, which returned just a combined 25.1 points and 16.8 rebounds from the previous season, showed steady improvement with an all-freshman backcourt and playing against the second-toughest schedule in the nation.

The Razorbacks enthusiastically bought into Heath's system and the results were evident, especially on defense and in rebounding. Heath's

emphasis on defense resulted in UA holding opponents to 66.5 points a game, the lowest total since 1988 when the Razorbacks limited teams to 64.9 points.

The 2003 Hogs really made their mark on the boards. After ranking 12th in the Southeastern Conference in 2002 with a -8.7 rebounding margin, 10th with 8.0 offensive rebounds and 11th with 32.1 boards per game, Arkansas was the top rebounding team in the league last year with 38.0 per game. The Hogs were also first with 14.54 offensive rebounds a game and third with a +5.5 rebounding margin.

Heath came to Arkansas after a record-setting season as the head coach at Kent State University. In 2001, his first year as a head coach, he led the Golden Flashes to a 30-6 record and to the Elite Eight in the NCAA Tournament.

Before going to KSU, he was an assistant for five years under Tom Izzo at Michigan State. He helped the Spartans advance to the Final Four three

TO THE

22

L CHAMPION

straight years, win the 2000 national title, make another appearance in the Sweet 16 and go a combined 132-37.

On March 19, 2001, *Sports Illustrated* featured "five college coaches waiting in the wings." Heath was on that list, along with assistant Leonard Perry of Iowa State, Florida assistant John Pelphrey, head coach Jeff Ruland of Iona and Hofstra assistant Jay Wright.

A month later, he was the head coach at Kent State.

Under his guidance, the Golden Flashes won the Mid-American Conference regular-season and tournament titles, and came within a victory of reaching the Final Four before falling to Indiana in the South Region finals.

Along the way, Kent set school and MAC records for wins (30), breaking the record of 29 set by Ball State in 1989; became the first MAC team to reach the Elite Eight since Ohio University in 1964; recorded a league-record 21-game winning streak, including a 17-1 mark in conference play; beat three ranked teams in the NCAA Tournament, including No. 20 Oklahoma State, 69-61, No. 8 Alabama, 71-58, and No. 9 Pittsburgh, 78-73 in overtime, before losing to Indiana, 81-69; went 12-0 at home with an average attendance of 4,928, Kent's best since 1970; led the MAC in scoring defense (64.0 ppg), scoring margin (+11.9 ppg), field goal percentage defense (.418), rebounding margin (+5.0 rpg) and assist-to-turnover ratio (1.24) while also ranking second in three-point field goal percentage defense (.326) and turnover margin (+2.78); and suffered its five regular season losses by a total of 15 points.

### All-Time Best Career Starts for Head Coaches (by wins)

Rank	Name	Record	Pct.
1.	Bill Guthridge, North Carolina (1998)	34-4	.895
2.	Bill Hodges, Indiana St. (1979)	33-1	.970
3.	Stan Heath, Kent St. (2002)	30-6	.833
4.	John Warren, Oregon (1945)	30-13	.698
5.	Phil Johnson, Weber St. (1969)	27-3	.900



The Heath family (front, L to R): Joshua and Jordan. (Back, L to R): Ramona and Stan.

#### Stan Heath Quick Facts

Born: Dec. 17, 1964 (38)

Family: wife Ramona (Webb); boys Jordan (11) and Joshua (eight)

#### **Head Coaching Record:**

39-25 (.609), two years; 9-19 (.321) at Arkansas, one year 21-13 (.618) in conference games, two years, 4-12 (.333) against the SEC at Arkansas, one year

#### **Coaching Honors:**

MAC Coach of the Year (2002)

CBSsportsline.com and CollegeInsider.com national Rookie Coach of the Year (2002)

Named Head Coach at Arkansas: March 28, 2002

Years of Collegiate Coaching Experience: 15

#### Education:

Wayne State (Detroit) University – master's in sports administration (1993) Eastern Michigan (Ypsilanti) University – bachelor's in social science (1988) Catholic Central High (Detroit, 1983)

#### **Coaching History:**

2003-Present - Arkansas - head coach

2002 - Kent State (Ohio) University - head coach

1997-01 - Michigan State (East Lansing) University - assistant

1995-96 - Bowling Green State (Ohio) University - assistant

1994 - Wayne State (Detroit, Mich.) University - associate head coach

1992-93 - Wayne State (Detroit, Mich.) University - assistant

1990-91 - Albion (Mich.) College, assistant and junior varsity head coach

1989 - Hillsdale (Mich.) College - assistant

1988 - Lincoln High (Ypsilanti, Mich.) - assistant, head freshman coach

Player History: 1984-87 Eastern Michigan, three-year letterman


#### Season Records and Postseason Experience as a Collegiate Coach:

Experience as a Col at Arkansas	legiate Coach: 2003 (9-19)							
at Kent State	2002 (30-6, Elite Eight, South Region final, MAC records for wins, conference mark [17-1] and consecutive wins [21])							
at Michigan St.	2001 (28-5, Final Four, Big Ten regular-season champion, 44-game home winning streak)							
	2000 (32-7, NCAA champion, Big Ten regular-season and tournament champion)							
	1999 (33-5, Final Four, Big Ten regular-season and tournament champion, school-record 33 wins)							
	1998 (22-8, Sweet 16, Big Ten regular-season champion)							
	1997 (17-12, second round of NIT)							
at Bowling Green	1996 (14-13)							
	1995 (16-11)							
at Wayne St.	1994 (25-5, won Great Lakes Intercollegiate Athletic Conference title, regional finals, school-record 25 wins)							
	1993 (22-10, won Great Lakes Intercollegiate Athletic Conference title, Final Four)							
	1992 (23-8, second round of NCAA Division II playoffs)							
at Albion	1991 (12-13)							
	1990 (13-11)							
at Hillsdale	1989 (11-18)							



#### STAN HEATH VERSUS ALL OPPONENTS

	At Kent St.	At Arkansas	Total	Last Meeting (W or L)
Akron	2-0		2-0	2001 (W)
Alabama	1-0	1-1	2-1	2002 (W)
Auburn		0-2	0-2	2002 (L)
Ball St.	1-0		1-0	2001 (W)
Bowling Green	3-0		3-0	2001 (W)
Buffalo	1-1		1-1	2001 (W)
Cal-Irvine	1-0		1-0	2001 (W)
Centenary		1-0	1-0	2002 (W)
Central Michigan	1-0		1-0	2001 (W)
Chattanooga	1-0		1-0	2001 (W)
Cleveland St.	1-0		1-0	2001 (W)
Eastern Michigan	1-0		1-0	2001 (W)
Florida		0-1	0-1	2002 (L)
Georgia		0-1	0-1	2002 (L)
Hofstra	0-1		0-1	2001 (L)
Illinois		0-1	0-1	2002 (L)
Illinois St.	1-0		1-0	2001 (W)
Indiana	0-1		0-1	2001 (L)
Jackson St.		1-0	1-0	2002 (W)
Kentucky	0-1	0-1	0-2	2002 (L)
La. Tech		1-0	1-0	2002 (W)
LSU		1-2	1-2	2002 (L)
Marshall	3-0		3-0	2001 (W)
Memphis		0-1	0-1	2002 (L)
Mercyhurst College	1-0		1-0	2001 (W)
Miami (Ohio)	2-0		2-0	2001 (W)
Mississippi St.		1-1	1-1	2002 (W)
Northern Illinois	1-0		1-0	2001 (W)
Ohio	2-0		2-0	2001 (W)
Oklahoma St.	1-0	0-1	1-1	2002 (L)
Ole Miss (Mississipp		0-2	0-2	2002 (L)
Oral Roberts		0-1	0-1	2002 (L)
Pittsburgh	1-0		1-0	2001 (W)
Robert Morris	1-0		1-0	2001 (W)
Sam Houston St.		1-0	1-0	2001 (W)
South Carolina		0-1	0-1	2002 (V)
Southwest Texas St.		1-0	1-0	2002 (L) 2002 (W)
St. Bonaventure	1-0		1-0	2002 (W) 2001 (W)
Tennessee		 0-1		2001 (W) 2002 (L)
			0-1	2002 (L) 2001 (W)
Toledo Troy St.	2-0		2-0	2001 (W) 2002 (L)
•		0-1	0-1	` '
Tulsa		0-1	0-1	2002 (L)
Vanderbilt		1-0	1-0	2002 (W)
Western Michigan	1-0		1-0	2001 (W)
Xavier	0-1		0-1	2001 (L)
Youngstown St.	0-1		0-1	2001 (L)



#### What Michigan State Head Coach Tom Izzo Says About Stan Heath

"Arkansas has made a great selection in making Stan Heath its next head coach. In his five years at Michigan State, he was a part of four straight Big Ten championships, three straight Final Fours and a national championship, so he has a blueprint and an understanding of what it takes to be successful. He took over a Kent State program that had high expectations, yet he found a way to exceed the expectations by winning championships and advancing to the NCAA Tournament Elite Eight.

"Stan has a great basketball mind and relates very well with kids. He's a people person, while also being well organized with an understanding of what he needs to do to accomplish his goals. I've watched him grow this year and I know he is ready to take over a tradition-rich Arkansas basketball program."



Individually, Heath's 30 wins ties for the third-most by a first-year head coach in NCAA Division I history with John Warren of Oregon (1945). Only Bill Guthridge of North Carolina (34 in 1998) and Bill Hodges of Indiana State (33 in 1979) won more. The Detroit native was also voted the MAC Coach of the Year and named the national Rookie Coach of the Year by both CBSSportsline.com and CollegeInsider.com.


Before going to Kent, the three-year letterman from Eastern Michigan helped Izzo and the Spartans post records of 17-12 in 1997, 22-8 in 1998, 33-5 in 1999, 32-7 in 2000 and 28-5 in 2001. In addition to the three trips to the Final Four, MSU also reached the Sweet 16 in 1998 and the second round of the NIT in 1997.

Heath, who earned his bachelor's in social science from Eastern Michigan in 1988 and his master's in sports administration from Wayne State (Detroit, Mich.) University in 1993, began his collegiate career at Hillsdale (Mich.) College in 1989 as an assistant. After one season, he moved to Albion (Mich.) College where he was an assistant and the junior varsity head coach for two years. He worked at Wayne State in Detroit the following three years, including serving as associate head coach in 1994 when WSU set a school record for victories (25-5), helping the Tartars win two Great Lakes Intercollegiate Athletic Conference titles with a trip to the Division II Final Four in 1993.

After two seasons as an assistant at Bowling Green State University, he joined Izzo at Michigan State. He began his coaching career on the prep level, working as assistant varsity and head freshman coach at Lincoln High in Ypsilanti, Mich.

An all-state performer at Catholic Central High in Detroit, he lettered in 1985, '86 and '87 at Eastern Michigan.

He is married to the former Ramona Webb and they have two sons, Jordan (11) and Joshua (eight).



#### STAN HEATH'S RECORD

(as a head coach)

At Arkansas: 9-19 (2002) At Kent St.: 30-6 (2001)

Home Games: 20-8, 8-8 at Arkansas Away Games: 11-12, 1-9 at Arkansas

Neutral Site Games: 9-5, 0-2 at Arkansas In Season Openers: 2-0, 1-0 at Arkansas

In Home Openers: 2-0, 1-0 at Arkansas

In Road Openers (away or neutral): 0-2, 0-1 at Arkansas

In Conference Openers: 1-1, 0-1 at Arkansas

In Conference Home Openers: 1-1, 0-1 at Arkansas In Conference Road Openers: 1-1, 0-1 at Arkansas

Against Ranked Teams: 5-8, 2-7 at Arkansas

Against Ranked Teams at Home: 2-3, all at Arkansas

Against Ranked Teams on the Road: 0-3, all at Arkansas

Against Ranked Teams at Neutral Sites: 3-2, 0-1 at Arkansas

When Leading at the Half: 32-3, 6-2 at Arkansas

When Shooting 50% or Better from the Field: 30-4, 1-0 at Arkansas

When Shooting Better than Opponent from the Field: 35-3, 9-2 at Arkansas

When Outrebounding Opponent: 28-14, 7-11 at Arkansas

When Getting 10 or More Offensive Rebounds: 34-22, 8-17 at Arkansas

When Committing Same or Fewer Turnovers than Opponent: 27-6, 2-2

at Arkansas

When Scoring Less than 70 Points: 6-24, 2-19 at Arkansas

When Scoring 70-79 Points: 21-1, 5-0 at Arkansas

When Scoring 80 Points or More: 12-0, 2-0 at Arkansas

When Holding Opponents to Less than 70 Points: 34-10, 8-7 at

Arkansas

When a Player Scores 30 or More Points: 2-0, both at KSU

When a Player Scores 20 or More Points: 22-6, 2-3 at Arkansas

When a Player Records a Double-Double (points-rebounds): 13-4, 2-2 at Arkansas

In Games Decided by Five Points or Less: 8-6, 1-3 at Arkansas

In Overtime Games: 2-0, both at KSU

Conference Games: 21-13, 4-12 at Arkansas

Conference Tournaments: 3-1, 0-1 at Arkansas

NCAA Tournaments: 3-1, 0-0 at Arkansas







coaches in college basketball.

## ROB FLASKA

n his second season as an assistant at Arkansas, Rob Flaska brings a wealth of experience to the Razorback staff. His experience includes eight years as a highly successful college head coach at two schools and 10 years as a Division I assistant coach, most recently at TCU from 1999 to 2002.

Flaska, who serves as UA's recruiting coordinator, has been listed by *Hoop Scoop* magazine as one of the top assistant

At TCU, he worked under Billy Tubbs, helping lead the Horned Frogs to four of the 10 winning seasons in the school's history with records of 21-11 in 1999, 18-14 in 2000, 20-10 in 2001 and 16-14 in 2002. TCU finished first or second in the nation in team scoring average each of his four seasons in Forth Worth.

Flaska helped put together recruiting classes at TCU which were ranked four straight years as the best in the Western Athletic Conference (WAC) by all major recruiting rating services and magazines, including *Basketball Times, Basketball News, Street and Smith's, The Sporting News* and *Dick Vitale's*. The 1998 class was voted as high as 12th-best, the '99 class 13th-best and the '01 class 34th-best in the nation.

As a head coach, Flaska led programs for three seasons (1996-98) at Florida Community College in Jacksonville, Fla. (FCCJ) to a record of 64-31. He was also the head coach at Mott Community College in Flint, Mich., for five seasons (1986-91), posting a record of 121-44. At FCCJ, his team earned top 20 national rankings and reached the Region XII finals in 1997. At Mott, his teams won the Michigan Eastern Conference Championships in '89, '90 and '91, the state title in 1990, and a Region XII championship with a national finalist finish in 1991. He was voted conference coach of the year in '89, '90 and '91, state coach of the year in 1990 and Region XII coach of the year in 1991.

Flaska, who earned a master's in business administration (MBA) from Michigan Tech University in 1984, has had more than 50 players earn scholarships to four-year schools. At FCCJ, he signed the school's all-time leading scorer and only player ever to be named to the NJCCA All-America team. At Mott, 16 of his last 17 players graduated.

He also served as an assistant coach at Trinity Valley Community College (1992-95) for Hall of Fame Coach Leon Spencer, where he recruited five first-team All-Americans. Prior to Trinity, he served as an assistant coach and assistant athletic director at Texas-Pan American (1991-92), where he recruited Grey Guy, the 1993 NCAA Division I scoring champion.

Flaska prepped at Glen Lake High School in Maple City, Mich., under Hall of Fame Coach Don Miller and led his team to the 1997 state championship while earning all-state honors. He played at Michigan Tech, leading the team to its first four winning records in school history and setting school records for assists and steals along the way.

He began his coaching career as an assistant coach at Indiana State University (1982-84) and as an assistant at the University of Detroit (1984-86).

Flaska is married to Joni Montgomery of Fort Worth and has a son, Charlie (14).



The Flaska family: Joni and Rob.

#### THE FLASKA FILE

#### Joined the staff

April 5, 2002

#### **Arkansas Duties**

Recruiting coordinator, coaches wing players, serves as staff compliance liaison

#### **Coaching Experience**

2003-Present Arkansas, Assistant

1999-02 Texas Christian University, Assistant

1996-98 Florida Community College (Jacksonville, Fla.), Head Coach
 1993-95 Trinity Valley Community College (Athens, Texas), Assistant

1991-92 Texas-Pan American, Assistant

1987-91 Mott Community College (Flint, Mich.), Head Coach

1985-86 Detroit Mercy, Assistant1983-84 Indiana State, Assistant

#### **Playing Experience**

1979-82 Michigan Tech (Houghton, Mich.) University

1976-78 Maple City (Mich.) High School

#### Postseason Experience (Coaching)

1999	Texas Christian University, National Invitation Tournament (3rd round
1998	Florida CC, NJCAA Region XIII Tournament
1997	Florida CC, NJCAA Region XIII finalist

1996 Florida CC, NJCAA Region XIII Tournament

1995 Trinity Valley CC, NJCAA national consolation champion, NJCAA Region VIII champion, Texas/New Mexico, Texas Eastern

Conference champion

1994 Trinity Valley CC, NJCAA Region XIII Tournament1991 Mott CC, NJCAA national finalist, Region XII champion,

Michigan CC Final Four, conference champion

1990 Mott CC, NJCAA Region XII runner-up, MCC Final Four, state

champion, conference champion

1989 Mott CC, NJCAA Region XII runner-up, MCC Final Four,

conference champion

1988 Mott CC, NJCAA Region XII Tournament

#### **Playing/Coaching Honors**

2001 Texas Christian University, recruiting class ranked 34th in nation by

Hoop Scoop magazine

1999 Texas Christian University, recruiting class ranked 13th in nation by Hoop Scoop and All-Star scouting service, and best in the Western Athletic Conference by Basketball News, Basketball Times, Street &

Smith's, The Sporting News and Dick Vitale's

1998 Florida CC, NJCAA Top 20 ranking, recruited FCC's first All-American and all-time leading scorer

1997 Florida CC, NJCAA Top 20 ranking

1995 Trinity Valley CC, NJCAA preseason No. 1 by Basketball Times,

recruited three first-team All-Americans

1992 Texas-Pan American, recruited 1993 NCAA Division I scoring champion

Mott CC, NJCAA Region XII, MCC, conference coach of the year,

top 20 ranking

1990 Mott CC, MCC, conference coach of the year, NJCAA top 20 ranking

1989 Mott CC, conference coach of the year, NJCAA top 20 ranking

1982 Michigan Tech, team captain, set school season and career

records for steals and assists

1980 Michigan Tech, Northern Intercollegiate Conference champion

#### Persona

1991

**Education:** Indiana State University – MBA (1984); Michigan Tech University – B.S. in business administration (1982); Glen Lake (Maple City, Mich.) High School (1978)

Date of Birth: March 23, 1960
Family: wife Joni; son Charlie (1-26-89)









#### **ASSISTANT COACH**

#### **ORONDE TALIAFERRO**

former player for Stan Heath, Oronde Taliaferro is beginning his third season as an assistant under his former head coach, including his second at Arkansas.

After playing for Heath at Wayne State University in Detroit, Taliaferro, following a very successful prep coaching

stint, also in Detroit, was a part of Heath's staff at Kent State and the great run the Golden Flashes had in the 2002 NCAA Tournament.

Taliaferro helped guide the Golden Flashes to a 30-6 record, a berth in the Elite Eight and within one win of the Final Four, and the Mid-American Conference regular-season and tournament championships as Kent led the MAC in scoring defense (64.0 ppg), scoring margin (+11.9 ppg), field goal percentage defense (.418), rebounding margin (+5.0) and assist-to-turnover ratio (1.24) while also ranking second in three-point field goal percentage defense (.326) and turnover margin (+2.78).

Taliaferro followed Heath to Arkansas after the 2002 season at Kent State.

He went to KSU after five years as the boys varsity head coach at Detroit Central High School where his teams posted a combined record of 101-25. During the 1998 season, he guided Central to a 23-4 record and the Class A state championship in earning *Detroit News & Free Press* "Dream Team" Coach of the Year honors.

A two-time Public School League Coach of the Year, he also coached Central to the state semifinals in his first season (1997) while the 2001 squad went 20-4 for his second 20-win season in five years.

As a player, he led Wayne State to three Great Lakes Intercollegiate Conference titles, three NCAA Division II Sweet 16 appearances and a combined record of 71-20. He helped the Tarters reach the Final Four in 1993 and set a school record for victories in 1994 (25-5).

Heath originally recruited Taliaferro to Albion (Mich.) College, where he was an assistant in 1990 and 1991. Taliaferro played at Albion as a freshman before transferring to Wayne State.

Taliaferro prepped at Detroit Mumford High School where he was an honorable mention all-city selection as a senior after helping his team reach the city playoffs for the first time in 24 years. His coach at Mumford was the late Jim Boyce, the former Eastern Michigan University coach who recruited Heath to EMU in the mid-1980s.

Taliaferro and his wife, Kim, are the parents of three daughters, Errin, Kaela and Lynsey.



The Taliaferro family (front, L to R): Lynsey, Kim and Kaela. (Back, L to R): Errin and Oronde.

#### THE TALIAFERRO FILE

#### Joined the staff

April 5, 2002

#### **Arkansas Duties**

Coaches guards, recruiting, monitors the strength and conditioning program, assists with player development

#### **Coaching Experience**

2003-Present Arkansas, Assistant2002 Kent State, Assistant

1997-01 Detroit Central High School, Head Coach

1996 Detroit Mumford High School, Assistant, Junior Varsity Head Coach

#### **Playing Experience**

1992-94 Wayne State 1991 Albion College

1987-90 Detroit Mumford High School

#### Postseason Experience (Coaching)

2002 Kent State, NCAA Tournament (Elite Eight), Mid-American Conference regular-season and tournament champion

2001 Detroit Central High School, state, district, regional and Southeast

Division champion

1998 Detroit Central High School, state champion

#### **Coaching Honors**

Detroit Central High School, Southeast Division Coach of the Year
 Detroit Central High School, Detroit Public School League Coach of the Year, *Detroit News and Free Press* Michigan High School Coach

of the Year

1997 Detroit Central High School, Detroit Public School League

Southeast Division Coach of the Year

#### Personal

Education: Wayne State University - B.A. in psychology (1994); Detroit

Mumford High School (1990) **Date of Birth:** Jan. 11, 1972

Family: wife Kim; daughters Errin (10-22-94), Kaela (4-20-99)

and Lynsey (5-24-01)







## ASSISTANT COACH RONNY THOMPSON

nny Thompson is in his first season as an assistant coach after joining head coach Stan Heath's staff on June 20.

Thompson, the son of Hall of Famer and former Georgetown head coach John Thompson, moved to Arkansas after five years as an assistant at GU.

In addition to his collegiate coaching experience with the Hoyas, Thompson has also worked with former head coach Larry Brown and General Manager Billy King as scouting coordinator for the Philadelphia 76ers from 1996-98.

Thompson, who played for his father from 1989-92, earned his bachelor's degree in sociology in 1992 and went to work on Wall Street at Prudential Securities.


He went into coaching the following year as an assistant to Jerry Green at the University of Oregon. From 1994-96, he was an assistant at Loyola (Maryland) before going to the NBA.

Thompson joined his father's staff the next season and continued coaching with the Hoyas through the 2003 season. The 2001 squad reached the Sweet 16 of the NCAA Tournament. Last year's team reached the finals of the NIT while the 2000 club reached the second round of the NIT.

While at Georgetown, his duties included coordinating recruiting, preparing scouting reports and player development, in addition to on-floor coaching.

As a player at Georgetown, Thompson was a member of teams that went a combined 94-35, reached the Elite Eight once and the Sweet 16 twice. He saw action in 112 of 136 contests over his career.

Thompson and his wife, Erica, have a son, Dylan, one.



The Thompson family: Ronny, Dylan and Erica

#### THE THOMPSON FILE

#### Joined the staff

June 20, 2003

#### **Arkansas Duties**

Coaches post players, recruiting, monitors academic progress of student-athletes, player development

#### **Coaching Experience**

2003-Present Arkansas, Assistant

1999-03 Georgetown University, Assistant

1996-98 Scouting Coordinator, Philadelphia 76ers (NBA)

1994-96 Loyola (Md.), Assistant1993-94 Oregon, Assistant

#### **Playing Experience**

1989-92 Georgetown University1985-88 Flint Hill High School

#### **Postseason Experience (Coaching)**

2003 Georgetown, National Invitation Tournament (finals)2001 Georgetown, NCAA Tournament (Sweet 16)

2000 Georgetown, NIT (second round)

#### Personal

Education: Georgetown University - bachelor's in sociology (1992); Flint Hill

(Oakton, Va.) High School (1988) **Date of Birth:** April 7, 1969

Family: wife, Erica; son Dylan (7-10-01)









#### **DIRECTOR OF BASKETBALL OPERATIONS ARREN SORENSON**

nother staff member with head coaching experience, Darren Sorenson is entering his second year as UA's director of basketball

His experience includes stints working with Lefty Driesel, Steve Lavin and Mike LaPlante, in addition to serving

as head coach of a junior national team.

Sorenson joined Stan Heath's staff after working the 2002 season as the director of basketball operations at Jacksonville (Ala.) State University, where he earned his master's in general studies.

He was the director of basketball operations in 2000 at Georgia State University under Driesel where his responsibilities included travel budget, equipment budget, coordinating team travel, recruiting organization, databases for recruiting, alumni and boosters, video exchange and team scouting.

In 1999, he was the administrative assistant at UCLA under Lavin where he was part of a staff that recruited the top class in the nation. He also had responsibility for the recruiting database, creation of recruiting mailouts, video scouting, and personal and business correspondence for the head coach.

After beginning his career as the head coach at Weyerhaeuser High School, Sorenson was the head assistant coach at Mount Senario College in Ladysmith, Wis., from 1997-98. He earned his bachelor's in business administration from Mount Senario in 1995.

He also served as the head coach of the Qatar Junior National Team and as an assistant on the national team in 2001. The national team went undefeated and won the country's first championship in the Gulf Coast Countries Tournament.

Sorenson has also served as the director of the basketball camp at Jacksonville State, the director for post play at Georgia State's camp, an instructor/coach in camps at UCLA, Michigan and Mount Senario, and the co-director of Jamie Angeli's Camp of Champs.



Darren Sorenson

#### THE SORENSON FILE

#### Joined the staff

May 17, 2002

#### **Arkansas Duties**

Video coordinator, camp director, equipment

#### **Coaching Experience**

2003-Present Arkansas, Director of Basketball Operations 2002 Jacksonville (Ala.) State University, Assistant, Director of Basketball Operations 2001 Qatar Junior National Team, Head Coach

2000 Georgia State University, Director of Basketball Operations

1999 UCLA, Administrative Assistant

1997-98 Mount Senario (Ladysmith, Wis.) College, Head Assistant Coach

1996 Weyerhaeuser (Wis.) High School, Head Coach

#### **Playing Experience**

Mount Senario College, basketball 1991-95 1991-95 Mount Senario College, baseball

#### Postseason Experience (Coaching)

Qatar Junior National Team, Gulf Coast Countries Tournament 2001 champion, Young Men's Under 21 Championship 2000 Georgia State, NCAA Tournament (second round), Trans America Athletic Conference regular-season and tournament champion 1999 UCLA, NCAA Tournament (first round) Mount Senario College, NSCAA national championship

#### **Playing/Coaching Honors**

2001 Qatar National Team, first ever GCC championship 2000 Georgia State, school-record 29-5 record 1999 UCLA, nation's No.1-rated recruiting class 1995 Mount Senario College basketball, 1994 National Small College Athletic Association national champion, four-year starter, ended career as school's all-time leader in games played with 163, rebounds with 930 and sixth with 1,292 points scored. 1995 Mount Senario College baseball, all-conference pitcher

1997

Education: Jacksonville State University - M.A. in general studies (2002); Mount Senario (Ladysmith, Wis.) College - B.A. in business administration (1995); LaSalle (St. Ignace, Mich.) High School (1990)

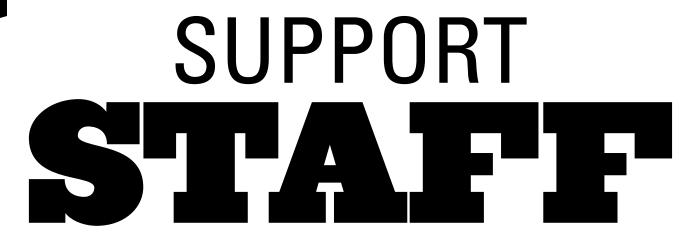
Date of Birth: July 13, 1972





**COACHING STAFF //** SUPPORT STAFF

### OYEARS





#### DAVE ENGLAND HEAD BASKETBALL TRAINER

n his 20th year as a member of the Arkansas training staff, Dave England is in his 15th season as the head trainer for basketball and baseball.

England also worked at Arkansas as a student and graduate assistant trainer. He returned to Fayetteville following a stint in the St. Louis Cardinals baseball organization.

He handles all training duties for Razorback basketball and baseball, and was honored in 2000 as the Arkansas Athletic Trainers' Association Trainer of the Year.

A 1980 graduate of Arkansas with a bachelor's of science degree in education, England worked the 1976 Cotton Bowl and 1978 Orange Bowl football games as a student trainer. He was a graduate assistant for Dean Weber in 1980-81 and went with the Hogs to the 1980 Hall of Fame Bowl. He also worked with baseball during those days and went to the 1979 College World Series where the Razorbacks finished second.

He then accepted an offer to work with the Cardinals. After spending some time in the lower levels of the organization, he worked his way up to the position of head trainer for the Cardinals' Double-A team in Little Rock. He returned to Arkansas in the fall of 1984 as assistant trainer and was elevated to head trainer in 1989.

In working with Razorback basketball, England has been to 15 NCAA Tournaments and two NITs. He's made three trips to the Final Four and worked with the 1994 NCAA champions and the 1995 national runners-up. He returned to the College World Series with the baseball Hogs in 1985 and 1987 while the 2002 club advanced to a Super Regional. While working with football he has been to the Liberty and Cotton bowls twice, and the Orange, Holiday and Hall of Fame bowls.

England was inducted into the AATA Hall of Fame in 1999.

He and his wife, Linda, have two daughters, Jennifer, 20 and a student at UA, and Alyson, 11.



### KELLY LAMBERT STRENGTH AND CONDITIONING COACH FOR BASKETBALL

elly Lambert is in his first season supervising the strength and conditioning of the Razorback basketball program after becoming a full-time staff member earlier this year.

Lambert has been with the program three years — first as a volunteer strength and conditioning coach

with basketball and football in 2000, and then as a graduate assistant from 2001 until the fall of 2003.

His responsibilities include assisting with the design of the strength and conditioning program, including speed, plyometrics, flexibility, strength and nutrition, and the implementation for basketball, football, golf and tennis. The Hampton, Ark., native is in charge of the basketball program's daily workouts and updates.

A 1999 graduate of Central Arkansas with a bachelor's in kinesiology with an emphasis in athletic training, he earned his master's in sport management from UA during the summer of 2003. A member of the Collegiate Strength and Conditioning Coaches Association, he is the first person in his family to earn a master's degree.

Lambert, who has also helped the Razorback football team reach the Cotton Bowl in 2001, the Las Vegas Bowl in 2001 and the Music City Bowl in 2002, graduated from Hampton High School in 1994.





#### TERRY MERCER OFFICE MANAGER

major component of the University of Arkansas basketball program, Terry Mercer is in her 26th year as the office manager for Razorback basketball. Her friendly demeanor welcomes visitors to the basketball offices at Bud Walton Arena.

Mercer is in her second season working for head coach Stan

Heath. She worked with Nolan Richardson for 17 years after working the previous seven years for Eddie Sutton.

She handles all correspondence and helps with the administrative details of the Stan Heath Razorback Basketball Camp. Her behind-the-scenes contributions include coordinating Heath's hectic schedule.

Mercer has enjoyed the success of the Razorback program, making four trips to the Final Four and 20 NCAA Tournament excursions.

A native of Saratoga, N.C., where she graduated from high school in 1972, she worked for Southern Piping Company in Wilson, N.C., for six years before her husband, Elton, was transferred to Fayetteville.

She and Elton have a daughter, Heather, 24, a son, Jacob, 18, and a granddaughter. Heather is married to Dennis Starr, and they are the parents of Caitlyn, one.



## AMANDA CREAMER OFFICE ASSISTANT

manda Creamer is in her third year as a full-time employee in the Razorback basketball office.

She earned two degrees from the University of Arkansas. Creamer earned a bachelor's in journalism in May of 2000 and while working in the basketball office, she completed

requirements for her master's in journalism last summer.

The Harrison, Ark., native is very familiar with the Razorback program. As a student, she worked home basketball games as a member of the men's sports information office and also worked home Lady'Back games as a member of the stat crew.

Creamer assists Terry Mercer in running the office, including assisting coaches with mailouts, as well as assisting with the Stan Heath Basketball Camp.



JASON STANLEY
ADMINISTRATIVE SUPPORT

#### **TEAM PHYSICIANS**



2003-04 team physicians (left to right): Nurse Lyn Edington, Dr. Steve Whitelaw, Dr. Mark Bonner, Dr. Duke Harris, Dr. David Clay, nurse practitioner Carol Meadows, Dr. Eric Walker, Dr. Bryan Abernathy, Dr. Jason Pleimann, Dr. Al Gordon, Dr. Bryan Benafield, Dr. Tom Coker and Dr. Mark Cameron.

#### **MANAGERS & TRAINERS**



**2003-04 Razorback managers (Front, L to R):** Matt Jenkins, Richard Edstrom, Dane Dahlke, Justin Johnson. **(Back, L to R):** Sam Dawson, Lance Tucker, Ryan Litzinger, head coach Stan Heath, Alex Hausladen, Jacob Porter, John McIntire.







#### Personal Setbacks Can't Keep Tatum Down

or a guy who smiles so much, Charles Tatum knows a lot about pain.

Physically and mentally, he's been through more than most. The fifth-year senior at the University of Arkansas should have completed his career last year, but he's still a point guard after missing the 2003 season to rehab what trainer Dave England calls "the worst knee injury I've seen."

He's also dealt with the loss of two family members, the team's struggles on the court and the coaching transition from Nolan Richardson to Stan Heath. Through it all, Tatum has been the resident team comedian, keeping teammates loose and laughing.

"I think you should be happy that you're as blessed as you are," he says. "I don't take my college education or anything for granted because there are a lot worse things that could be hap-

He didn't feel that way midway through the 12-month rehabilitation process of his right knee. Following the 2002 season, in April, he tore three ligaments and one cartilage after coming

to a jump-stop in a pickup game.
"He had a complete dislocation of the knee and his kneecap slipped off to the side," Dr. John Park, one of UA's team physicians and Tatum's surgeon, says. "You usually see something like that only in car accidents. His chances of coming back and playing college sports were extremely rare.

Park rebuilt two of Tatum's ligaments with the Achilles tendon Charles Tatum has undergone 12 months of rehab to play as from a cadaver and his anterior cruciate ligament from Tatum's a senior for the Razorbacks. hamstring. The ligaments were so tight he couldn't bend his leg.

We started rehabbing in June and by October I had seen little improvement," Tatum says of loosening the adhesions to regain his range of motion. "I couldn't be optimistic about something I couldn't see. Dave kept telling me it was getting better. He said 'Look, Chuck, look,' and I'm looking, but I'm not seeing any improvement. It was really discouraging to sit there and try so hard, and sweat and cry and see an inch-worth of improvement.

He never thought it would come to that. Basketball was the most important thing in his life, until his freshmen year when he lost his first cousin, Ben Foster Jr., in January and then his grandfather, Dan Johnson, in February. Foster grew up in the same house with Tatum and his five sisters in Midland, Texas, and Johnson was also the pastor at his church.

"It was tough because those people were really, really close to me," he says. "My cousin was my best friend in the world. He was like the brother I never had. My Grandfather always lived five houses down and had really been the only father figure I had known. He was everything to me. I lost some really, really important people." Suddenly, "Chuck" changed his outlook on life. His priorities changed from basketball,

God and family to God, family, school and basketball.

"I love the game and I've been playing for a long time, but I started playing because it's fun," he says. "I try to keep in perspective that this is a game. It's sad that it takes something that tragic, but I had to put my priorities back in order. I think that's why I'm like I am. That's why I don't take things that don't have to be taken seriously as serious as others because you can always be in a worse situation.'

Prior to the knee injury, the worst thing that had happened to the communications major on the court was a rolled ankle, so he felt confident about a quick recovery.

When it happened, there really wasn't any pain," Tatum says. "I hobbled in and Dave called Dr. Park. I went in for an MRI the next day. Dave called me down and said 'Chuck, you've torn three ligaments. You're going to have surgery and we're going to rehab. It's going to be a 12-month process.'

Tatum had to ice the knee for more than a week to get the swelling down for the operation. The surgery lasted seven hours, and then he realized what was in for.

'They put me to sleep at about 11 in the morning," he said. "When I woke up, it was dark, and I'm getting out of an ambulance (after being transferred from the surgical center to the hospital). That's when it hit me. The pain just shot through my body and that's when I realized it was going to be a problem.

He was supposed to be in the hospital overnight, but the pain kept him there for five days. "His injury is the worst I've seen," England, who has been at Arkansas 20 years, says. "I saw one in football that was about as bad, but as far as basketball is concerned, his is the worst knee injury I've seen. A lot of guys wouldn't make it back. It's been a trying period for Charles. It was such a devastating injury and he had never really had an injury before. His knee was completely dislocated and torn up.

"It looked like a grenade had gone off in there," Dr. Al Gordon, another one of UA's team physicians, says. "Right after the injury, I gave him a 10 to 15 percent chance of coming back." He was released on a Sunday and began his rehab on Tuesday. It was no problem wak-

ing up for those sessions because he couldn't sleep. "I would always wake up early," he says. "I watched 'Scooby Doo' at 5, 'Saved By The Bell' at 5:30, 'The Cosby Show' at 6 and 'A Different World' at 6:30. I would go back to sleep, wake up and then try to do something. I would leave for two hours for rehab and go back. I was alone for the rest of the day.

He was alone because going to class was practically impossible. Initially in a wheel chair, he was on two crutches for two months and one crutch for another month. His professors gave him incompletes and he completed his courses from the spring semester by November. Meanwhile, his rehab escalated.

You would never think lifting your leg would be so hard," he says. "I used to sweat and grind my teeth, just trying to lift my leg up off the training table. It just wouldn't move. Around this time is when he doubted he would make it back.

There was a long period there where I don't think he thought, in his heart, he would be able to come back and play," England says.

Michael Jordan ended up being an inspiration — not to play, but to walk.



'In June and July, I was still on one crutch," he says. "One day I got up and the new Jordans (shoes) had come out, and I wanted a pair. I was driving at this point. I could bend my leg enough to get my foot on the pedals. I decided I was going to try to walk without the crutches.'

He drove to the mall, parked as close to the door as possible and walked inside. It took nearly 15 minutes to make what would normally be less than a five-minute walk, and he was dripping with sweat by the time he made it, but he did make it. Then it was time to go back to his car.

"I paid for my shoes and stood there leaning against the counter just thinking about the walk back," he says

By November, he had lost about 25 pounds because he quit eating. His right leg was significantly smaller than his left, even with a portion of his rehab devoted to maintaining muscle mass. Then Heath called him in for a meeting.

'We had a lot of talks about him being involved in practice and about him being a guy that communicates with his teammates and expressing his thoughts on what they needed to do," Heath says.

"Coach Heath told me I was a team leader," he says. "I'm all about the team, so I did what I could do to help."

He was doing what he could to support his teammates, but he still wasn't progressing. Then he talked to his sister, Dana. She told him God was on his side and he couldn't lose. Tatum got motivated.

That's when I got serious about the rehab," he says. "I closed my eyes, gritted my teeth and cried. Dave would say 'Yes, it's

going to hurt, but I'm not going to kill you.' I nicknamed him the 'Dungeon Master.' Some days I would walk in and I could see his eyes glowing red and he would ask me if I was ready. I started coming in early and running stairs and jumping rope, and doing other things on my own that I needed to do that I hadn't been doing."

By January, he was back on the floor. He wasn't close to being 100 percent, and may never be, but he participated in limited drills and ran the scout team offense. He was there for his teammates and they were there for him.

"It takes endless encouragement, but honest encouragement," Park says. "Dave had some great ideas as far as getting him on the floor to do his exercises, wearing his practice jersey and participating in some team drills. It fed him and still made him a part of what was going on."

"Once he started seeing some progress and getting back on the court and participating in practice, even though he was only about 80 percent, that really helped," England says. Tatum got more involved as a team leader. From the bench, he saw games from a

different perspective and relayed what he saw to the players.

"Things are different when you look at them from a coaches' perspective," he says. "When you're on the court, you're playing. If you have a shot, there may be a guy in the corner that has a better shot. A coach may say 'You should have made the extra pass instead of shooting.' I can see somebody thinking I have a good shot, but somebody else has a better shot. If it's a better shot, it's better for the team. It's not about individual statistics. I learned a lot sitting there observing the players on the court, the coaches, and the reactions between the two. I can understand what the coaches were trying to tell them seeing it from the coaches' perspective on the bench, and I could relay it to them as a player.'

Arkansas finished 14-15 in 2002 and Richardson's contract was not renewed. UA was 9-19 in 2003, a far cry from the program Tatum signed with in 2000. The Razorbacks have been to the Final Four four times since 1978, and made 22 appearances in the NCAA Tournament and recorded 21 20-win seasons since 1977.

What got me was how we were losing," Tatum says. "We had a bunch of freshmen that needed guidance and we had a bunch of older guys that needed guidance, so it was like the blind leading the blind. Nobody stepped up and took the bull by the horns to lead the team, and that really bothered me. All those guys wanted to win, but nobody wanted to step on anybody's toes.

Tatum could have made a difference. A veteran with 84 games played, he would have been the only returning guard on a club with five other seniors. Instead, UA played the second-toughest schedule in the nation with an all-freshman backcourt.

"If I had played last year, I think we would have done better and I wouldn't have had a knee injury," he says. "I also think everything happens for a reason. God has a plan and he wanted it to work out this way, so I'm not going to question it. Of course I want my old knee back,

but I can't have it so I'm just going to go along with it and play hard with the knee I have." He got his first test over Labor Day weekend when the Razorbacks played four exhibition games in Cancun, Mexico.

In those games, two against a club pro team and two against a university squad, he averaged 8.8 points and 2.8 assists, helping Arkansas win three times. He shot 54.5 percent from the field (12-22), including 55 percent on three-pointers (11-20).

"Charles is a special human being," Heath says. "I think a lot of us know all the difficulties of the state of the state

ties he's gone through, but he always has a smile on his face. For someone who has overcome so much adversity and still has a positive outlook on life, that says a lot about who he is."


And who is Charles Tatum?

"He's a breath of fresh air," Heath says. "He's fun to be around. In some ways, he's the entertainment for the players. He does a lot of things to get the guys together. Some of those things are small and little, but they go a long way in building chemistry on the team. To do those things after all he's been through — he's special.

"Charles Tatum is the most happy-go-lucky guy you'll ever meet," Tatum says. "I should be more serious about things, but I like to joke about them."

That brings a smile to everyone's face.





JAMAR BLACKMON 34

**KENDRICK DAVIS 35** 

**ERIC FERGUSON 36** 

MICHAEL JONES 37

JONATHON MODICA 38

WEN MUKUBU 39

RASHARD SULLIVAN 40

CHARLES TATUM 41

NEWCOMERS 43



33



#### **#43 JAMAR BLACKMON**

Guard - 6-3 - 195 > Senior - 1L > Little Rock, Ark. > (Mississippi Valley St.)

#### 2003-04 Preview:

Jamar Blackmon earned playing time last year as a backup to Eric Ferguson at point guard and will figure into that rotation again this season. He walked on after transferring to UA from Mississippi Valley State, but earned a scholarship last year.

He played in three games during UA's fall trip to Cancun, Mexico, against a club pro team and a local university, and averaged 6.0 points and 3.3 rebounds while shooting 53.8 percent from the field (7-13) and four of four at the line.

#### As a Junior in 2002-03:

Blackmon played a total of 18 minutes in the first 18 games of the season, but saw action in nine of the last 10 games, playing 26 quality minutes. He averaged 0.7 points, but made four of five free throws and had four assists and just three turnovers.

In his last nine appearances, he had three assists and two steals with only one turnover. He played eight minutes in the season-opener against Jackson State (11/22) and scored a career-high five points. He played three minutes against No. 2 Kentucky (2/19) and made his only shot for two points. Blackmon had two points, a rebound and one steal in five minutes at LSU (2/22).

#### As a Sophomore in 2001-02:

He played a total of five minutes in four games, going one for five from the field for two points and blocking one shot. He averaged 0.5 points a game.

He played two minutes against Elon (12/29) and was one of three shooting for two points with the blocked shot.

#### In 2000-01:

He sat out as a transfer from Mississippi Valley State University.

#### At MVSU:

As a freshman at MVSU in 1999-00, Blackmon averaged 2.1 points and 1.4 rebounds in 8.1 minutes of playing time per game.

#### In High School:

As a senior at Little Rock's McClellan High, he averaged 23.0 points, 6.0 rebounds, 5.0 assists and 2.0 steals, leading his club to the Class 5A state semifinals. He earned all-state and all-metro honors for Coach Tom McKinney. Blackmon also graduated in the top 10 percent of his class.

#### Personal:

Majoring in computer engineering, he is the son of John and Artie Blackmon.

#### Stan Heath on Jamar Blackmon:

"He's worked extremely hard and is one of our more competitive kids at practice every day. Jamar is a player that will fight and earn some time. He is definitely one of our better defenders. He's improved his shooting as well as his ball-handling."



JAMAR (Overall		KMON	'S CAR	EER S	TATIST TOTAL			3-PT						RFR	DUNDS										
•	GP	GS	Min	A			Det	3FG	ECA	Det	ET	ETA	Det	Off		Tot	A	DE	EΩ		TΩ	DIL	CHI	Dto	A
Season	ur	นอ	IVIIII	Avg	FG	FGA	Pct	эгu	FGA	Pct	FT	FTA	Pct	UII	Def	101	Avg	PF	F0	Α	TO	Blk	StI	Pts	Avg
2001-02	4	0	5	1.2	1	5	.200	0	1	.000	0	0	.000	0	0	0	0.0	1	0	0	0	1	0	2	0.5
2002-03	13	0	44	3.4	2	6	.333	1	3	.333	4	5	.800	4	1	5	0.4	6	0	4	3	0	2	9	0.7
Totals	17	ň	49	2.9	2	11	.273	4	1	.250	À	5	.800	1	4	5	0.3	7	ñ	1	3	1	2	11	0.6
iviais	17	U	43	2.5	J		.210		4	.230	-	J	.000	-	•	J	0.0	,	U	4	J		_	• • • • • • • • • • • • • • • • • • • •	0.0
(SEC On	ly)				TOTA	L		3-PT						REB	DUNDS										
(SEC On Season	l <b>y)</b> GP	GS	Min	Avq	TOTAI	L FGA	Pct	3-PT 3FG	FGA	Pct	FT	FTA	Pct	REB(	OUNDS Def	Tot	Avq	PF	F0	A	TO	Blk	Sti	Pts	Avq
Season		<b>GS</b> 0	Min 2						FGA 0		<b>FT</b> 0	<b>FTA</b> 0					-	<b>PF</b> 0	<b>F0</b>	<b>A</b> 0	<b>TO</b>	Blk 0	StI 0	Pts 0	
Season 2001-02		<b>GS</b> 0	2	1.0			.000		<b>FGA</b> 0	.000	<b>FT</b> 0 2	<b>FTA</b> 0	.000				0.0	<b>PF</b> 0	<b>F0</b> 0	<b>A</b> 0	<b>TO</b> 0	<b>Bik</b> 0	<b>StI</b> 0	<b>Pts</b> 0	0.0
Season 2001-02 2002-03		<b>GS</b> 0 0	2 25	1.0 2.8			.000 .333		<b>FGA</b> 0 0		<b>FT</b> 0 2	<b>FTA</b> 0 3	.000 .667	<b>Off</b> 0 3		<b>Tot</b> 0 3	0.0 0.3	<b>PF</b> 0 4	<b>F0</b> 0	<b>A</b> 0 3	<b>TO</b> 0	<b>Bik</b> 0 0	<b>StI</b> 0 2	<b>Pts</b> 0 4	0.0 0.4
Season 2001-02		<b>GS</b> 0 0	2	1.0			.000		<b>FGA</b> 0 0 0	.000	FT 0 2 <b>2</b>	FTA 0 3 <b>3</b>	.000	<b>Off</b> 0			0.0	<b>PF</b> 0 4 <b>4</b>	<b>FO</b> 0 0	<b>A</b> 0 3 <b>3</b>	<b>TO</b> 0 1 <b>1</b>	<b>Bik</b> 0 0 0	<b>Sti</b> 0 2 <b>2</b>	Pts 0 4 4	0.0

JAMAR BLACKMON (	GAME-	BY-G	AME								2002-03										
Opponent	MP	EG	3FG	ET	DEB	٨	τn	RI	C+	Dte	Opponent	MP	EG	3FG	ET	DEB	٨	т∩	RI	C+	Dte
Maine	DNP	ıu	JI U	• • •	IILD	^	10	וט	υı	1 13	Jackson St.	8		1-2		1	0	2	0	0	5
Wake Forest	DNP										at Oral Roberts	DNP	1-2	1-2	2-2	'	U	۷	U	U	J
Oral Roberts	DNP										Tulsa	DNP									
at Tulsa	DNP										Trov St.	DNP									
Oklahoma	DNP										Illinois	DNP									
Southwest Texas St.	1	<b>∩</b> -1	0-1	0-0	0	0	0	0	0	0	La. Tech	DNP									
at Illinois	DNP	0 1	0 1	0 0	U	U	U	U	U	U	Sam Houston St.	DNP									
UNC-Greensboro	DNP										Southwest Texas St.	DNP									
UT-Chattanooga	DNP										Centenary	3	0-0	0-0	0-0	1	0	0	0	0	0
Oklahoma St.	DNP										at Oklahoma St.	4	0-0			Ó	0	0	0	0	0
Elon	2	1-3	0-0	0-0	0	0	0	1	0	2	Memphis	DNP	0 0	0 0	0 0	U	U	U	U	U	U
at Memphis	DNP		0 0	0 0	·	٠	٠	•	٠	-	*at Alabama	DNP									
*at Auburn	DNP										*Auburn	DNP									
*Mississippi St.	1	0-0	0-0	0-0	0	0	0	0	0	0	*Georgia	DNP									
*at LSU	DNP				·	Ŭ	Ŭ	ŭ	ŭ	ŭ	*LSU	3	0-0	0-0	0-0	0	1	0	0	0	0
*South Carolina	DNP										*at Ole Miss	DNP				Ŭ		ŭ	Ŭ	Ŭ	ŭ
*Ole Miss	DNP										*at Florida	DNP									
*at Georgia	DNP										*Alahama	DNP									
*Florida	DNP										*at Mississippi St.	3	0-0	0-0	0-0	0	0	0	0	1	0
*at Alabama	DNP										*Tennessee	1	0-0	0-0	0-0	Ō	1	Ō	Ō	Ó	Ō
*Auburn	DNP										*at South Carolina	1	0-0	0-0	0-0	0	0	0	0	0	0
*at Ole Miss	DNP										*Kentucky	3	1-1	0-0	0-0	0	0	0	0	0	2
*at Tennessee	DNP										*at LSU	5	0-0	0-0	2-3	1	0	0	0	1	2
*LSU	DNP										*at Vanderbilt	7	0-1	0-0	0-0	1	1	0	0	0	0
*Alabama	DNP										*Mississippi St.	1	0-1	0-0	0-0	1	0	0	0	0	0
*at Kentucky	DNP										*at Auburn	1	0-0	0-0	0-0	0	0	1	0	0	0
*at Mississippi St.	DNP										*Ole Miss	DNP									
*Vanderbilt	1	0-1	0-0	0-0	0	0	0	0	0	0	#LSU	4	0-1	0-1	0-0	0	1	0	0	0	0
#Tennessee	DNP										Totals	44	2-6	1-3	4-5	5	4	3	0	2	9
Totals	5	1-5	0-1	0-0	0	0	0	1	0	2											
											+ - games started										

Southeastern Conference games

- SEC Tournament games

! - NCAA Tournament games

- + games started
- \* Southeastern Conference games
- # SEC Tournament games
- NCAA Tournament games

UT VU

CAREER HIGHS
Points: 5, Jackson St. (11/22/02)
FG Attempts: 3, Elon (12/29/01)
FG Made: 1, Elon (12/29/01), Jackson St.

(11/22/02), Kentucky (2/19/03) 3 Pt FGA: 2, Jackson St. (11/22/02) 3 Pt FGM: 1, Jackson St. (11/22/02) FT Attempts: 3, at LSU (2/22/03)

FT Made: 2, Jackson St. (11/22/02), at LSU (2/22/03)

Off. Rebounds: 1, Centenary (12/28/02), at LSU (2/22/03), at Vanderbilt

ar LSU (2/22/03), ar Vanderbilt (2/26/03), Miss. St. (3/1/03) Def. Rebounds: 1, Jackson St. (11/22/02) Total Rebounds: 1, Jackson St. (11/22/02), Centenary (12/28/02), ar LSU (2/22/03), at Vanderbilt (2/26) Assists: 1, LSU (1/22/03), Tennessee (2/12/03), at Vanderbilt (2/26), LSU

(SEC, 3/13)

Steals: 1, at Miss. St. (2/8/03), at LSU (2/22/03)

Blocks: 1, Elon (12/29/01) Minutes: 8, Jackson St. (11/22/02)

#### JAMAR BLACKMON VS. THE SEC

Opp.	GP-GS	FG-FGA	PCT	3FG-FGA	PCT	FT-FTA	PCT	REB	AVG	Α	T0	BLK	ST	PTS	AVG
Ala.	DNP														
AU	1-0	0-0		0-0		0-0		0	0.0	0	1	0	0	0	0.0
UF	DNP														
UGA	DNP														
UK	1-0	1-1	1.000	0-0		0-0		0	0.0	0	0	0	0	2	2.0
LSU	3-0	0-1	.000	0-1	.000	2-3	.667	1	0.3	2	0	0	1	2	0.7
UM	DNP														
MSU	3-0	0-1	.000	0-0	_	0-0	_	1	0.3	0	0	0	1	0	0.0
USC	1-0	0-0		0-0		0-0		0	0.0	0	0	0	0	0	0.0
UT	1-0	0-0		0-0		0-0		0	0.0	1	0	0	0	0	0.0
VU	1-0	0-1	.000	0-0		0-0		1	1.0	0	1	0	0	0	0.0
Totals	s 11-0	1-4	.250	0-1	.000	2-3	.667	3	0.3	3	2	0	2	4	0.4
Inclu	des SEC	Tournam	ent ga	mes											

#### 2003 SEASON HIGHS

Points: 5, Jackson St. (11/22)
FG Attempts: 2, Jackson St. (11/22)
FG Made: 1, Jackson St. (11/22), Kentucky
(2/19)

3 Pt FGA: 2, Jackson St. (11/22) 3 Pt FGM: 1, Jackson St. (11/22) FT Attempts: 3, at LSU (2/22)

FT Made: 2, Jackson St. (11/22), at LSU (2/22)

Off. Rebounds: 1, Centenary (12/28), at LSU (2/22), at Vanderbilt (2/26), Miss.

St. (3/1)

Def. Rebounds: 1, Jackson St. (11/22)

Total Rebounds: 1, Jackson St. (11/22),

Centenary (12/28), at LSU (2/22), at

Vanderbilt (2/26), at LSO (2/22), at Vanderbilt (2/26) Assists: 1, LSU 1/22), Tennessee (2/12), at Vanderbilt (2/26), LSU (SEC, 3/13)


Steals: 1, at Miss. St. (2/8), at LSU (2/22)

Minutes: 8, Jackson St. (11/22)









# **#12 KENDRICK DA**

Guard - 6-4 - 181 > Sophomore - 1L > Houston, Texas > (Clements HS)

#### 2003-04 Preview:

A candidate for a starting spot at shooting guard, Kendrick Davis can also play point guard. A good shooter, he is counted on for scoring. He improved his strength during the summer.

In four games against a club pro team and local university on UA's fall trip to Cancun, Mexico, he averaged 10.3 points while shooting 51.6 percent from the field (16-31). He led the team with 21 points in the 108-56 victory over La Salle.

#### As a Freshman in 2002-03:

UA's third-leading scorer (10.3 ppg), his biggest shot was the driving layup with 25 seconds left that gave the Razorbacks the 53-51 win over No. 20 Mississippi State. His three with two minutes left got UA within three.

Davis averaged 2.0 rebounds and 1.4 assists per game while shooting 37.9 percent from the field, 33.9 from three-point and a team-best 79.1 percent (53-67) from the line.

He led the team in scoring eight times, was in double figures 18 times, had a pair of 20point games and led the team in assists five times.

Over the last six games of the year, he averaged a team-best 12.8 points while making 16 of 37 threes (.432).

He began his career with a 13-point effort in the season-opener against Jackson State (11/22) and followed with a 23-point effort at Oral Roberts (11/26). He was the top scorer in each game, becoming the first UA newcomer to score game highs in his first two games since junior Jesse Pate in 1996.

He had 16 points on six of 10 shooting, including three of six threes, against Louisiana Tech (12/10), joining Jonathon Modica (19), Eric Ferguson (16) and Rashard Sullivan (10) in double figures. That game marked the first time four UA freshmen scored in double-digits in the same game since Philip McKellar, Mario Credit, Ron Huery and Cannon Whitby pulled it off in a 93-76 loss to SMU on March 1, 1987.

He scored 14 points and added four rebounds, three assists and two steals against No. 20 Illinois (12/7). Against Southwest Texas (12/21), he led the team with 22 points, including hitting four of nine three-pointers.

He made three of five three-pointers and had a team-high 13 points at No. 4 Alabama (1/8). Davis scored 15 points, all in the second half, and had four rebounds against No. 20 Georgia (1/18). He missed the first half of the LSU game (1/22) for disciplinary reasons and played just

58 minutes over the next five games. He came off the bench in the game against LSU (2/22) and led the team with 16 points on six of 12shooting. Coming off the bench again, he scored a team-high 16 points against Ole Miss (3/8), and added three rebounds, two assists and two steals.

#### In High School:

Davis was all-state, all-city, all-district and the District 20-5A MVP after averaging 30.0 points, 5.4 assists and 4.6 rebounds as a senior at Clements High in Sugar Land, Texas.

Davis, who led Clements to the district championship and a 22-11 finish, made a school-record 128 three-pointers in 285 attempts (45 percent) and also shot 76 percent at the line for Coach Ralph Farley. The left-hander had games of 46, 45 and 41 points as a senior.

He ended his career as Clements' all-time leader in points scored (1,563) and threepoint goals made (241).

As a junior, he averaged 19.5 points and 3.6 assists on a 25-10 club. He averaged 6.6 points and 5.0 assists as a sophomore on a 26-9 team, and 7.0 points and 4.0 assists as a freshman on a 25-8 squad.



#### Personal:

Born Jan. 5, 1984, he is the son of Kent and Katrina Davis, and has one sister, Kendra. He is majoring in business. Davis goes by the nickname "KD."


#### Stan Heath on Kendrick Davis:

"Kendrick grew up as the season went on last year. He's a player that can score in different ways. He's very streaky. He's toned his body and worked on getting more consistent as a shooter. He's a guy that is very capable of putting up some points for us.

KENDRI	CK DA	VIS' C	AREER	STAT	ISTICS	•																			
(Overall)	)				TOTAL			3-PT						REB(	OUNDS										
Season	GP	GS	Min	Avg	FG	FGA	Pct	3FG	FGA	Pct	FT	FTA	Pct	Off	Def	Tot	Avg	PF	F0	Α	TO	Blk	Stl	Pts	Avg
2002-03	28	11	603	21.5	97	256	.379	42	124	.339	53	67	.791	11	46	57	2.0	46	1	40	46	0	10	289	10.3
Totals	28	11	603	21.5	97	256	.379	42	124	.339	53	67	.791	11	46	57	2.0	46	1	40	46	0	10	289	10.3
(SEC On	ly)				TOTAL			3-PT						REB(	OUNDS										
(SEC On Season	ly) GP	GS	Min	Avg	TOTAL FG	FGA	Pct	3-PT 3FG	FGA	Pct	FT	FTA	Pct	REB(	OUNDS Def	Tot	Avg	PF	F0	A	TO	Blk	StI	Pts	Avg
1		<b>GS</b> 2	<b>Min</b> 273	<b>Avg</b> 17.1			<b>Pct</b> .395		<b>FGA</b> 67	<b>Pct</b> .343	<b>FT</b> 21	<b>FTA</b> 26	Pct .808				<b>Avg</b> 1.6	<b>PF</b> 26	<b>F0</b> 1	<b>A</b> 16	<b>TO</b> 23	Blk 0	<b>StI</b> 3	<b>Pts</b> 142	<b>Avg</b> 8.9

Opponent	MP	FG	3FG	FT	REB	Α	T0	BI	St	Pts
+Jackson St.	24	3-13	0-4	7-10	4	3	2	0	0	13
+at Oral Roberts	33	9-19	3-7	2-2	4	4	1	0	2	23
+Tulsa	33	2-13	1-6	0-1	0	0	3	0	1	5
Troy St.	21	3-7	2-5	2-2	4	1	1	0	1	10
Illinois	37	4-11	1-5	5-6	4	3	2	0	2	14
+La. Tech	30	6-10	3-6	1-2	2	2	3	0	0	16
+Sam Houston St.	33	3-12	0-3	7-8	3	3	3	0	0	13
+Southwest Texas St.	36	7-16	4-9	4-5	4	1	2	0	0	22
-Centenary	30	4-5	1-1	2-3	2	3	2	0	0	11
at Oklahoma St.	21	0-7	0-3	2-2	1	2	2	0	0	2
Vlemphis	11	2-7	1-3	0-0	0	1	0	0	1	5
at Alabama	18	3-7	3-5	4-6	0	0	1	0	0	13
*Auburn	28	5-11	1-4	0-0	3	1	2	0	0	-11
*Georgia	21	5-12	1-6	4-5	4	1	4	0	0	15
LSU	10	1-2	0-1	0-0	2	1	1	0	0	2
at Ole Miss	13	1-7	0-2	2-2	2	0	1	0	1	2
at Florida	12	1-4	1-1	0-0	2	0	3	0	0	3
*Alabama	6	2-3	1-2	0-0	1	0	1	0	1	5
at Mississippi St.	14	0-6	0-4	2-2	0	1	0	0	0	2
Tennessee	13	3-7	1-5	2-2	2	0	1	0	0	9
at South Carolina	19	2-4	1-2	0-0	0	1	0	0	0	5
*Kentucky	12	4-6	1-3	0-0	1	2	2	0	0	9
*at LSU	21	6-12	3-7	1-2	3	0	2	0	0	16
*at Vanderbilt	21	3-9	3-6	2-2	2	2	0	0	0	-11
*Mississippi St.	15	3-7	2-4	1-1	0	3	1	0	0	9
at Auburn	22	4-13	2-7	2-2	1	2	1	0	0	12
*Ole Miss	28	6-14	3-8	1-2	3	2	3	0	1	16
⊧#LSU	21	5-12	3-5	0-0	3	1	2	0	0	13
Totals	603	97-256	42-124	53-67	57	40	46	0	10	289

- games started Southeastern Conference games
- # SEC Tournament games ! NCAA Tournament games



#### KENDRICK DAVIS VS. THE SEC

Opp.	ui -uo	I u-I un		JI U-I UA	101	1 1-1 17		IILD	AVU	_	10	DLK	01	1 10	Avu	
Ala.	2-0	5-10	.500	4-7	.571	4-6	.667	1	0.5	0	2	0	1	18	9.0	
AU	2-1	9-24	.375	3-11	.273	2-2	1.000	4	2.0	3	3	0	0	23	11.5	
UF	1-0	1-4	.250	1-1	1.000	0-0		2	2.0	0	3	0	0	3	3.0	
UGA	1-1	5-12	.417	2-6	.333	5-8	.625	1	1.0	4	1	0	0	17	17.0	
UK	1-0	4-6	.667	1-3	.333	0-0		1	1.0	2	2	0	0	9	9.0	
LSU	3-1	12-26	.462	6-13	.462	1-2	.500	8	2.7	2	5	0	0	31	10.3	
UM	2-0	7-21	.333	3-10	.300	3-4	.750	5	2.5	2	4	0	2	20	10.0	
MSU	2-0	3-13	.231	2-8	.250	3-3	1.000	0	0.0	4	1	0	0	11	5.5	
USC	1-0	2-4	.500	1-2	.500	0-0		0	0.0	1	0	0	0	5	5.0	
UT	1-0	3-7	.429	1-5	.200	2-2	1.000	2	2.0	0	1	0	0	9	9.0	
VU	1-0	3-9	.333	3-6	.500	2-2	1.000	2	2.0	2	0	0	0	11	11.0	
Totals	17-3	54-136	.397	27-72	.375	22-29	.759	26	1.5	20	22	0	3	157	9.2	
Includ	ies SEC	Tournam	ent ga	ımes												

#### SEASON AND CAREER HIGHS

Points: 23, at ORU (11/26) FG Attempts: 19, at ORU (11/26) FG Made: 9, at ORU (11/26)
3 Pt FGA: 9, Southwest Texas (12/21)
3 Pt FGM: 4, Jackson St. (11/22), Southwest Texas (12/21)
FT Attempts: 10, Jackson St. (11/22)

FT Made: 7, Jackson St. (11/22), SHSU (12/18)
Off. Rebounds: 2, at ORU (11/26), Ole Miss (3/8)
Def. Rebounds: 4, Troy St. (12/3)

Total Rebounds: 4, Jackson St. (11/22), at ORU (11/26), Troy St. (12/3), Illinois (12/7).

Southwest Texas (12/21) **Assists:** 4, at ORU (11/26), Georgia (1/18) **Steals:** 2, at ORU (11/26), Illinois (12/7)

Blocks: 0

Minutes: 37, Illinois (12/7)





36





# l1 ERIC FERGUSON

Point Guard - 6-1 - 204 > Sophomore - 1L > Long Island, N.Y. > (Milford [Conn.] Academy)



UA's starting point guard last year, Eric Ferguson should start again this year. Last year, with a lack of ball-handlers on the team, he played more than 200 minutes more than anyone else. This year, he should get more rest with the return of senior Charles Tatum and a more experienced Jamar Blackmon.

During UA's fall trip to Cancun, Mexico, to play a club pro team and a local university, he averaged 7.0 points, 3.3 rebounds and 3.3 steals in four games while shooting 50 percent from the field (12-24). More importantly, he had 13 assists and just two turnovers.



As the team's only true point guard, he was the starter from the beginning. Due to a lack of depth, he logged a team-high 932 minutes, almost 34 a game, which was more than 200 minutes more than the next closest player (Dioniso Gomez - 714).

Ferguson also led the team in assists (3.3), steals (1.9) and three-point buckets (46) while averaging 10.9 points and 3.1 rebounds. His assist total (91) would have led the team in two of the previous three years while his 46 threes would have topped the club in three of the last five seasons

He shot 35.1 percent from the floor (104-296), 30.7 percent on threes (46-150) and 60 percent at the line (51-85). Ferguson led the team in scoring a team-high nine times and was in double figures 17 times, and led the team in assists 19 times.

In non-conference play, he led UA with 12.4 points a game. In UA's 16 home games, he led the team in scoring with 12.1 points a game, shot 37.8 percent from the floor, and had 59 assists with 59 turnovers. In six January games, he averaged a team-best 10.8 points. In eight February games, he had 24 assists and 19 turnovers while scoring 10.5 points a game.

After scoring nine points in the opener against Jackson State, he reached double figures in the next eight games with a team-high 14 points against No. 22 Tulsa (11/30) and a team-high 15 against Troy State (12/3). He had 11 points, four rebounds, two assists and two steals against No. 20 Illinois (12/7), but he also had nine turnovers.

Against Louisiana Tech (12/10), he had 16 points, four rebounds, five assists and three steals, joining Jonathon Modica (19), Kendrick Davis (16) and Rashard Sullivan (10) in double figures. That game marked the first time four UA freshmen scored in double-digits in the same game since Philip McKellar, Mario Credit, Ron Huery and Cannon Whitby pulled it off in a 93-76 loss to SMU on March 1, 1987.

In the win over LSU (1/22), he hit six of 10 shots, including three of five three-pointers, and had 19 points, three rebounds, two assists and three steals in 35 minutes.

At No. 23 Mississippi State (2/8), he scored a team-high 13 points, all in the first six minutes of the second half, and had two rebounds, two assists and four steals with just one turnover.

Ferguson had a huge game at South Carolina (2/15), hitting eight of 14 shots, including four three-pointers, and finished with 20 points, six assists, three rebounds and three steals with just two turnovers. Against No. 2 Kentucky (2/19), he scored a team-high 13 points and had two assists and two steals with only two turnovers.

In the win at Vanderbilt (2/26), he had 14 points, five assists and eight rebounds, and made seven of eight free throws in the final 1:20. In the win over No. 20 Mississippi State (3/1), he led the team with 15 points, 13 in the second half, and added five rebounds and two assists.



Ferguson prepped at Hempstead (N.Y.) High School but played at Milford (Conn.) Academy in 2001. As a senior in 2000 at Hempstead, he averaged 22.5 points, 9.0 rebounds, 5.5 assists and 5.0 steals a game for Coach Ted Adems.

At Milford, a prep school, he averaged 16.0 points, 7.0 assists and 6.0 rebounds per contest for Coach Bob Regen.

Ferguson signed with Villanova following his high school career and later enrolled at Milford.



Born Jan. 13, 1982, he is the son of Margaret Ferguson. Nicknamed "E-Star," he is majoring in arts and sciences. Ferguson signed with Arkansas after also considering Villanova, DePaul, Oklahoma, Iowa State, North Carolina State, Providence, East Carolina and Iona.

#### Stan Heath on Eric Ferguson:

"Eric could be our catalyst. He gained a lot of experience last year after being thrown right to the fire, but it will make this year easier because he knows what to expect. With a year under his belt, he realized what he needed to do with conditioning and strength in order to be one of the good guards in this league. I really believe his goal is to be one of the better point guards in this league and as he improves his turnover ratio along with his perimeter shooting, that will help him get put in that category."

ERIC FE (Overall) Season		ON'S C	CAREE!	R STAT	TISTIC: TOTAL FG	<b>S</b> FGA	Pct	3-PT 3FG	FGA	Pct	FT	FTA	Pct	REB(	DUNDS Def	S Tot	Avq	PF	FO	Δ	TO	Blk	Sti	Pts	Ava
2002-03 <b>Totals</b>	28 <b>28</b>	26 <b>26</b>	932 <b>932</b>	33.3 <b>33.3</b>	104 <b>104</b>	296 <b>296</b>	.351 . <b>351</b>	46 <b>46</b>	150 <b>150</b>	.307 . <b>307</b>	51 <b>51</b>	85 <b>85</b>	.600 . <b>600</b>	13 <b>13</b>	73 <b>73</b>	86 <b>86</b>	3.1 <b>3.1</b>	70 <b>70</b>	3 <b>3</b>	91 <b>91</b>	109 <b>109</b>	2 <b>2</b>	52 <b>52</b>	305 <b>305</b>	10.9 <b>10.9</b>
(SEC On	lv)				TOTAL			3-PT						REB	DUNDS	3									
Season	ĞP	GS	Min	Avg	FG	FGA	Pct	3FG	FGA	Pct	FT	FTA	Pct	Off	Def	Tot	Avg	PF	F0	Α	TO	Blk	StI	Pts	Avg
2002-03	16	14	560	35.0	57	162	.352	27	85	.318	28	48	.583	8	39	47	2.9	32	2	48	56	1	28	169	10.6
Totals	16	14	560	35.0	57	162	.352	27	85	.318	28	48	.583	8	39	47	2.9	32	2	48	56	1	28	169	10.6

Opponent	MP	FG	3FG	FT	REB	Α	TO	BI	St	PI
+Jackson St.	22	3-7	1-4	2-3	6	4	3	0	4	ġ
at Oral Roberts	31	4-16	1-4	2-3	4	1	4	0	2	1
-Tulsa	30	4-13	3-7	3-4	1	2	1	0	0	1
Trov St.	38	6-13	3-7	0-2	4	6	6	1	0	1
Illinois	30	4-12	3-6	0-0	4	2	9	ò	2	1
-La. Tech	33	5-15	3-8	3-5	4	5	2	0	3	1
-Sam Houston St.	33	4-9	1-4	2-4	4	5	4	0	4	1
Southwest Texas St.	34	3-15	1-9	7-8	5	7	6	0	2	1
Centenary	29	5-10	2-6	1-2	2	5	5	0	3	1
at Oklahoma St.	33	3-9	0-5	2-3	4	1	6	0	0	
-Memphis	36	6-12	1-3	1-3	1	2	2	0	4	1
*at Alabama	28	1-6	0-3	0-0	3	2	3	0	0	2
Auburn	34	2-9	0-5	0-0	3	4	7	0	3	2
Georgia	36	5-12	2-6	5-8	1	4	1	0	0	1
*I SU	35	6-10	3-5	4-6	3	2	7	0	3	1
*at Ole Miss	37	2-5	1-2	4-5	6	3	11	0	1	ģ
*at Florida	35	3-10	1-6	0-0	3	3	1	0	1	7
*Alabama	34	2-7	2-5	3-4	2	1	5	0	i	ģ
*at Mississippi St.	33	5-14	3-8	0-0	2	2	1	0	4	1
*Tennessee	33	1-9	0-3	1-2	3	3	1	0	0	3
*at South Carolina	37	8-14	4-9	0-1	3	6	2	0	3	2
*Kentucky	35	5-11	2-6	1-4	1	2	2	1	2	1
r Kontdoky ⊦*at I SU	37	2-11	1-5	0-0	ò	2	3	ò	3	
*at Vanderbilt	36	3-10	1-3	7-9	8	5	4	0	2	1
*Mississippi St.	39	6-12	3-7	0-2	5	2	4	0	0	1
*at Auburn	36	4-14	2-7	1-2	3	2	1	0	3	1
*Ole Miss	35	2-8	2-5	2-3	1	5	3	0	2	
+LSU	23	0-3	0-2	0-0	ò	3	5	0	0	(
Totals		104-296		51-85	86	91	109	2	52	30

Southeastern Conference games SEC Tournament games



ERIC	FERG	USON V	S. T	HE SEC												
Opp.	GP-GS	FG-FGA	PCT	3FG-FGA	PCT	FT-FTA	PCT	REB	AVG	Α	T0	BLK	ST	PTS	AVG	
Ala.	2-2	3-13	.231	2-8	.250	3-4	.750	5	2.5	3	8	0	1	11	5.5	
AU	2-1	6-23	.261	2-12	.167	1-4	.250	6	3.0	6	8	0	6	15	7.5	
UF	1-1	3-10	.300	1-6	.167	0-0	.000	3	3.0	3	1	0	1	7	7.0	
UGA	1-0	5-12	.417	2-6	.333	5-8	.625	1	1.0	4	1	0	0	17	17.0	
UK	1-1	5-11	.455	2-6	.333	1-4	.250	1	1.0	2	2	1	2	13	13.0	
LSU	3-3	8-24	.333	4-12	.333	4-6	.667	3	1.0	7	15	0	6	24	8.0	
UM	2-2	4-13	.308	3-7	.429	6-8	.750	7	3.5	8	14	0	3	17	8.5	
MSU	2-2	11-26	.423	6-15	.400	0-2	.000	7	3.5	4	5	0	4	28	14.0	
USC	1-1	8-14	.571	4-9	.444	0-1	.000	3	3.0	6	2	0	3	20	20.0	
UT	1-1	1-9	.111	0-3	.000	1-2	.500	3	3.0	3	1	0	0	3	3.0	
VU	1-1	3-10	.300	1-3	.333	7-9	.778	8	8.0	5	4	0	2	14	14.0	
Totals	17-14	57-165	.345	27-87	.310	28-48	.583	47	2.8	51	61	1	28	169	9.9	

#### SEASON AND CAREER HIGHS

Includes SEC Tournament games

Points: 20, at South Carolina (2/15) FG Attempts: 16, at ORU (11/26) FG Made: 8, at South Carolina (2/15)

3 Pt FGA: 9, Southwest Texas (12/21), at South Carolina (2/15) 3 Pt FGM: 4, at South Carolina (2/15)

FT Attempts: 9, at Vanderbilt (2/26)

FT Made: 7, Southwest Texas (12/21), at Vanderbilt (2/26)
Off. Rebounds: 2, SHSU (12/18), LSU (1/22)
Def. Rebounds: 7, at Vanderbilt (2/26)

Total Rebounds: 8, at Vanderbilt (2/26)

Assists: 7, Southwest Texas (12/21)
Steals: 4, Jackson St. (11/22), SHSU (12/18), Memphis (1/2), at Miss. St. (2/8)

Blocks: 1, Troy St. (12/3), Kentucky (2/19)

Minutes: 39. Miss. St. (3/1)





# MICHAEL J

Forward - 6-9 - 215 > Junior - 2L > HS - Little Rock, Ark. > (Parkview HS)

#### 2003-04 Preview:

A good outside shooter, Michael Jones will be counted on for offense again in 2004. A natural wing player, he may have to play power forward to give UA more depth on the front line.

Jones averaged 3.3 points and 2.3 rebounds in four games during UA's fall trip to Cancun, Mexico, to play a club pro team and a local university.

#### As a Sophomore in 2002-03:

Jones was fifth on the team with 5.3 points and eighth with 2.5 rebounds a game. He was fourth on the club with 29 three-pointers and

third with a .349 three-point percentage (29-83).

In three November games, he shot 50 percent from the floor (10-20) and from three-point (5-10), and 71.4 percent from the line (5-7) while averaging 10.0 points and 4.3 rebounds. In six January games, he averaged 8.8 points and 4.4 rebounds while making 12 of 30 threes (.400).

He scored 12 points in the season-opener against JSU (11/22). At Oral Roberts (11/26), he hit five of seven shots for 14 points and added six rebounds. Jones made a career-high seven shots in 10 attempts, including four of six three-pointers, and matched his career high with 18 points against Memphis (1/2).

Jones started against LSU (1/22) and hit six of 10 shots, including four of seven three-pointers, for 16 points. He also had seven rebounds and one blocked shot in a career-high 37 minutes. Jones had eight points in the win over No. 22 Alabama (2/5). At No. 23 Mississippi State (2/8), he had 11 points and five rebounds in just 19 minutes.

#### As a Freshman in 2001-02:

Jones was the only regular to not start a game, but he saw action in 25 contests. He averaged 4.6 points and 1.6 rebounds while shooting 48.3 percent from the field and 77.8 percent at the line. He made 33.3 percent of his three-point attempts.

In seven games against ranked teams, he shot 50 percent (20-40) and averaged 7.7 points and 2.9 rebounds

In the loss at No. 7 Alabama (1/30), he recorded his first double-double with career highs of 18

points and 10 rebounds. In that game, he also set highs for shots made (six) and taken (13), free throws made (five) and taken (seven), defensive rebounds (nine) and minutes played (29).

In the 94-91 loss at No. 5 Illinois (12/8), he had nine points on four of seven shooting and a team-high five rebounds in 22 minutes. In the overtime win over No. 4 Florida (1/26), he scored 15 points on five of nine shooting and added three rebounds.

He shot 50 percent or better in 13 of his 25 games.

#### 2000-01:

He redshirted.

#### In High School:

As a senior at Parkview High School, he averaged 14.3 points, 6.8 rebounds and 2.8 blocked shots a game. He closed his Parkview career with a 29-point, 16-rebound game. He averaged 10.0 points and 8.0 rebounds as a junior. Jones was also a member of Parkview's Honor Society.

Jones averaged 20.0 points and 8.0 rebounds for the AAU Arkansas Wings.



#### Personal:

Majoring in communication, he is the son of Jerry and Rhonda Jones. He has two brothers and one sister. He was born May 25, 1982.

#### Stan Heath on Michael Jones:

"Mike is one of our better skilled forwards. He's a good shooter with range and a 6-9 frame. He's worked and tried to improve an inside game to go with his outside shooting touch. If he becomes a threat in that area, he could be a tough matchup for opponents."

MICHAE (Overall		IES' C	AREER	STATI	STICS TOTAL			3-PT						REB	DUNDS										
Season	GP	GS	Min	Avg	FG	FGA	Pct	3FG	FGA	Pct	FT	FTA	Pct	Off	Def	Tot	Avg	PF	F0	Α	TO	Blk	Stl	Pts	Avg
2001-02	25	0	221	8.8	42	87	.483	10	30	.333	21	27	.778	10	31	41	1.6	31	2	8	18	3	1	115	4.6
2002-03	27	4	444	16.4	49	139	.353	29	83	.349	16	23	.696	15	52	67	2.5	33	0	10	34	8	4	143	5.3
Totals	52	4	665	12.8	91	226	.403	39	113	.345	37	50	.740	25	83	108	2.1	64	2	18	52	11	5	258	5.0
(SEC On	ly)				TOTAL			3-PT						REB	DUNDS										
(SEC On Season	ly) GP	GS	Min	Avg	TOTAL FG	FGA	Pct	3-PT 3FG	FGA	Pct	FT	FTA	Pct	REB Off	OUNDS Def	Tot	Avg	PF	FO	A	то	Blk	StI	Pts	Avg
Season 2001-02		<b>GS</b> 0	112	8.6		<b>FGA</b> 50	.440		<b>FGA</b> 15	Pct .333	<b>FT</b> 12	<b>FTA</b> 15	.800			<b>Tot</b> 20	<b>Avg</b> 1.5	<b>PF</b> 14	<b>F0</b>	<b>A</b> 2	<b>TO</b> 10	Blk 1	StI 1	<b>Pts</b> 61	<b>Avg</b> 4.7
Season	GP	<b>GS</b> 0 3			FG	FGA					<b>FT</b> 12 8					Tot		<b>PF</b> 14 20	<b>F0</b> 1 0	<b>A</b> 2 6	<b>TO</b> 10 17	<b>Bik</b> 1 2	<b>StI</b> 1 2		

2001-02 Opponent	MP	FG	3FG	FT	REB	Δ	TΠ	RI	St	Pts	2002-03 Opponent	MP	FG	3FG	FT	RFR	Δ	TO	RI	St.	Pte
Maine	8	2-5	0-0	0-0	2	0	0	0	0	4	Jackson St.	20	3-7	1-2	5-6	5	0	4	1		12
Wake Forest	1	0-1	0-1	0-0	0	0	0	0	0	0	at Oral Roberts	28	5-7	4-6	0-1	6	1	4	i		14
Oral Roberts	4	0-1	0-0	0-0	2	0	1	0	0	0	Tulsa	23	2-6	0-2	0-0	2	i	i	ò	Ö	4
it Tulsa	1	0-0	0-0	0-0	0	0	Ö	0	0	0	+Trov St.	18	1-5	1-4	2-2	1	ò	2	2	1	5
Oklahoma	5	2-4	1-3	0-0	1	0	0	0	0	5	Illinois	15	1-3	1-1	0-0	Ö	1	1	0	'n	3
Southwest Texas St	14	2-3	0-0	3-5	2	2	2	0	0	7	La. Tech	7	0-2	0-2	0-0	0	0	0	0	0	0
t Illinois	22	4-7	1-4	0-0	5	1	1	0	0	9	Sam Houston St.	18	1-6	1-4	0-0	4	0	1	1	n	3
INC-Greensboro	18	4-5	0-0	4-4	3	1	i	2	0	12	Southwest Texas St.		0-3	0-3	1-2	2	1	ò	ò	Õ	1
T-Chattanooga	13	2-4	0-2	1-2	4	0	1	0	0	5	Centenary	11	0-2	0-1	0-0	0	0	1	0	0	0
klahoma St.	9	1-2	1-2	0-0	0	1	2	0	0	3	at Oklahoma St.	11	0-3	0-1	0-1	3	0	2	1	0	0
lon	7	2-4	1-2	1-1	1	Ö	0	0	0	6	Memphis	25	7-10	4-6	0-0	3	Õ	ī	Ö		18
t Memphis	7	1-1	1-1	0-0	1	1	0	0	0	3	*at Alabama	29	0-5	0-2	3-4	8	1	0	1	0	3
at Auburn	3	0-1	0-0	0-0	1	0	1	0	0	0	*Auburn	16	1-7	1-5	0-0	1	0	1	0	0	3
Mississippi St.	5	2-4	0-1	0-0	2	2	0	Ō	0	4	*Georgia	13	1-5	0-2	0-1	2	Ō	1	Ō	Ō	2
at LSU	3	0-2	0-0	0-0	0	0	0	0	0	0	+*LSU	37	6-10	4-7	0-0	7	0	2	1	0	16
South Carolina	4	0-0	0-0	2-2	0	0	0	0	0	2	+*at Ole Miss	29	4-11	3-8	0-0	4	0	3	0	0	11
Ole Miss	2	0-0	0-0	0-0	0	0	1	0	0	0	+*at Florida	19	3-8	1-5	0-0	4	2	1	0	0	7
at Georgia	3	2-4	0-1	0-0	0	0	0	0	0	4	*Alabama	16	2-5	1-2	3-4	0	0	3	0	1	8
Florida	21	5-9	1-3	4-4	3	0	1	0	1	15	*at Mississippi St.	19	4-11	3-8	0-0	5	0	1	0	0	11
at Alabama	29	6-13	1-3	5-7	10	0	2	0	0	18	*Tennessee	17	1-4	1-1	2-2	0	0	2	0	0	5
Auburn	18	3-6	1-2	0-0	0	0	2	1	0	7	*at South Carolina	17	3-7	1-3	0-0	2	2	0	0	0	7
at Ole Miss	DNP										*Kentucky	13	1-3	0-2	0-0	0	0	0	0	0	2
at Tennessee	15	3-7	2-3	0-0	3	0	2	0	0	8	*at LSU	3	0-0	0-0	0-0	0	0	1	0	0	0
LSU	5	0-1	0-0	0-0	0	0	0	0	0	0	*at Vanderbilt	8	1-2	0-1	0-0	2	1	1	0	1	2
Alabama	DNP										*Mississippi St.	6	0-1	0-0	0-0	1	0	1	0	0	0
at Kentucky	1	0-1	0-1	1-2	0	0	0	0	0	1	*at Auburn	DNP									
at Mississippi St.	DNP										*Ole Miss	1	0-0	0-0	0-0	0	0	0	0	0	0
Vanderbilt	3	1-2	0-1	0-0	1	0	1	0	0	2	#LSU	17	2-6	2-5	0-0	5	0	0	0	0	6
Tennessee	DNP										Totals	444	49-139	29-83	16-23	67	10	34	8	4	143
otals	221	12-87	10-30	21-27	//11	8	18	3	1	115											

- games started
- Southeastern Conference games
- # SEC Tournament games
  ! NCAA Tournament games

- Southeastern Conference games
- SEC Tournament games
- ! NCAA Tournament games

MICI	HAEL J	ONES V	S. T	HE SEC											
Opp.	GP-GS	FG-FGA	PCT	3FG-FGA	PCT	FT-FTA	PCT	REB	AVG	Α	T0	BLK	ST	PTS	AVG
Ala.	3-0	8-23	.348	2-7	.286	11-15	.733	18	6.0	1	5	1	1	29	9.7
AU	3-0	4-14	.286	2-7	.286	0-0	_	2	0.7	0	4	1	0	10	3.3
UF	2-1	8-17	.471	2-8	.250	4-4	1.000	7	3.5	2	2	0	1	22	11.0
UGA	2-0	3-9	.333	0-3	.000	0-1	.000	0	0.0	0	1	0	0	6	3.0
UK	2-0	1-4	.250	0-3	.000	1-2	.500	0	0.0	0	0	0	0	3	1.5
LSU	5-1	8-19	.421	6-12	.500	0-0	_	12	2.4	0	3	1	0	22	4.4
UM	3-1	4-11	.364	3-8	.375	0-0	_	4	2.0	0	4	0	0	11	3.7
MSU	3-0	6-16	.375	3-9	.333	0-0	_	8	2.7	2	2	0	0	15	5.0
USC	2-0	3-7	.429	1-3	.333	2-2	1.000	2	1.0	2	0	0	0	9	4.5
UT	2-0	4-11	.364	3-4	.750	2-2	1.000	3	1.5	0	4	0	0	13	6.5
VU	2-0	2-4	.500	0-2	.000	0-0	.000	2	1.5	1	2	0	1	4	2.0
Totals	s 29-3	51-135	.378	22-66	.333	20-26	.769	58	2.0	8	27	3	3	144	5.0
Inclu	des SEC	Tournam	ent ga	ames											

#### CAREER HIGHS

Points: 18, Alabama (1/30/02), Memphis (1/2/03)

FG Attempts: 13, Alabama (1/30/02) FG Made: 7, Memphis (1/2) 3 Pt FGA: 8, at Miss. St. (2/8/03) 3 Pt FGM: 4, at ORU (11/26/02),

Memphis (1/2/03), LSU (1/22/03) FT Attempts: 7, Alabama (1/30/02) FT Made: 5, Alabama (1/30/02), Jackson St. (11/22/02) Off. Rebounds: 3. at Miss. St. (2/8/03)

Def. Rebounds: 9, Alabama (1/30/02) Total Rebounds: 10, Alabama (1/30/02) Assists: 2, Southwest Texas (12/4/01), Miss. St. (1/8/02), at Florida (2/1/03), at South Carolina (2/15/03) Steals: 1, Florida (1/26/02), at ORU

(11/26/02), Alabama (2/5/03), at Vanderbilt (2/26)

Blocks: 2, UNC-Greensboro (12/10/01),

Troy St. (12/3/02) Minutes: 37. LSU (1/22/03)

#### 2003 SEASON HIGHS

2003 SEASON HIGHS
Points: 16, LSU (1/22)
FG Attempts: 11, ar Miss. St. (2/8)
FG Made: 7, Memphis (1/2)
3 Pt FGA: 8, at Miss. St. (2/8)
3 Pt FGM: 4, at ORU (1/26), Memphis (1/2), LSU (1/22)

FT Attempts: 6, Jackson St. (11/22) FT Made: 5, Jackson St. (11/22)
Off. Rebounds: 3, at Miss. St. (2/8)
Def. Rebounds: 7, LSU (1/22) Total Rebounds: 8, at Alabama (1/8) Assists: 2, at Florida (2/1), at South Carolina (2/15)

Steals: 1, at ORU (11/26), Troy St. (12/3), Alabama (2/5), at Vanderbilt (2/26) **Blocks:** 2, Troy St. (12/3) **Minutes:** 37, LSU (1/22)









38



# **#24 JONATHON MODI**

Guard/Forward - 6-4 - 200 > Sophomore - 1L > Smackover, Ark. > (Smackover HS)

#### 2003-04 Preview:

Jonathon Modica had a great summer, working on his shooting range and ball-handling, and was a finalist for the USA Basketball 19-and-under national team. He is counted on for scoring and rebounding again this year.

Modica led the team in scoring during its fall trip to Cancun, Mexico, averaging 14.0 points and 4.0 rebounds in four games against a club pro team and a local university.

#### As a Freshman in 2002-03:

He led the team in scoring (11.5 ppg) and three-point percentage (.360, 31-86), was second in

rebounding (4.5 rpg), shooting (.464, 117-252) and with 29 steals, and led the team with 58 free throws made while shooting 65.9 percent at the line (58-88).

In SEC play, he led the team with 11.1 points a game. In 11 non-conference games, he scored 11.5 points while shooting a team-best 58.8 percent from the field (50-85). In UA's wins, he scored 14.0 points and made 46 of 85 shots (.541), including 14 of 29 threes (.483). In UA's losses, he was the only player to average in double figures with 10.4 points a game. He averaged 12.8 points in nine games against ranked opponents and 11.5 in 17 games against NCAA Tournament teams, both team highs.

Modica led the team in scoring seven times, was in double figures 15 times and led the club in assists twice. He had 11 points and a game-high 13 rebounds in the opener against Jackson State (11/22), becoming the first Razorback in 20 years to begin his UA career with a double-double. Joe Kleine had 15 points and 10 rebounds in the 74-57 win over Southeast Missouri State on Nov. 27, 1982.

He scored 19 points on seven of 11 shooting, and added three rebounds against Louisiana Tech (12/10). He joined Kendrick Davis (16), Eric Ferguson (16) and Rashard Sullivan (10) in double figures. That game marked the first time four UA freshmen scored in double-digits in the same game since Philip McKellar, Mario Credit, Ron Huery and Cannon Whitby pulled it off in a 93-76 loss to SMU on March 1, 1987

Modica scored 19 points in a second straight game by hitting eight of 12 shots against Sam Houston State (12/18).

At No. 4 Alabama (1/8), he had 10 points, four rebounds and three steals. Modica scored eight points and had five rebounds against No. 20 Georgia (1/18). He missed the first half of the LSU game (1/22) for disciplinary reasons, but had eight points and two rebounds in the second half. He made five of eight shots and scored a team-high 13 points, 11 in the second half, at Ole Miss (1/25).

In a game featuring the top five scoring freshmen in the SEC at No. 4 Florida (2/1), Modica stole the show with a game-high 26 points on seven of 12 shooting. He also had five rebounds and two steals.

In his next outing, the win over No. 22 Alabama (2/5), he had another 26-point outing on eight of 19 shooting, including four of six on threes. He was also six of seven at the line, and added five rebounds, two assists and two steals. He became the first Arkansas freshman to record back-to-back 25-point games since former All-American Todd Day turned the trick in 1989.

Against Tennessee (2/12), he made seven of 12 shots and finished with 17 points, four rebounds, two steals and one assist. At South Carolina (2/15), he was six of 10 from the floor, including two of two on three-pointers, and had 17 points and five rebounds.

He broke out of a season-ending shooting slump in the SEC Tournament against LSU (3/13) and scored a game-high 18 points on six of 12 shooting. He also had four rebounds and a steal in 22 minutes.

#### In High School:

A three-time all-state selection and Union County player of the year, and a four-time all-conference pick, Modica was named KATV-TV's Mr. Basketball as a senior and he was ranked the No. 1 player in the state.

As a senior, he averaged 33.2 points, 13.2 rebounds and 3.1 steals for Coach Mike Poff in leading Class 2A Smackover to a 20-7 finish. As a junior, he averaged 32.3 points, 9.3 rebounds and 3.2 steals on a 21-8 club

In his first game at UA's Bud Walton Arena, he scored a game-high 17 points in 18 minutes to lead the East to an 88-79 win over the West in the state all-star game During the spring, Modica had 28 points and eight rebounds in helping his team to a 149-120 victory in

the Kentucky Derby Festival Classic, a national all-star game at Freedom Hall in Louisville, Ky.

He scored 20 points and had 10 rebounds in leading the Arkansas Hawks to the AAU state title in 2001. Modica also played for the South at the 2001 USA Basketball Men's Youth Developmental Festival.

He played football until his senior season and then devoted all of his attention to basketball. As a junior, he completed 126 of 246 passes for 1,573 yards and 13 touchdowns, ran 85 times for 424 yards and six scores, and caught three passes for 61 yards and three TDs.

Born Sept. 26, 1984, he is the son of Amanda Stephens. Majoring in business, his nickname is "Pookie." He signed with Arkansas over Tennessee, Kentucky and Florida, among others.

#### Stan Heath on Jonathon Modica:

"Jonathon came on like gangbusters last year and emerged as one of our top players at the end of the season and no one expected that. That's a credit to him and how hard he's worked, and his will to improve as a basketball player. He still has some things to do to take his game up another notch and he worked hard to do those things during the summer. I'm really excited about this season for Jonathon because he's focused and very determined to lift our program as well as himself.

JONATH (Overall		ODICA	'S CAR	EER S	TATIS <sup>*</sup> Total			3-PT						REB	OUNDS	;									
Season	GP	GS	Min	Avg	FG	FGA	Pct	3FG	FGA	Pct	FT	FTA	Pct	Off	Def	Tot	Avg	PF	F0	Α	TO	Blk	Stl	Pts	Avg
2002-03	28	19	688	24.6	117	252	.464	31	86	.360	58	88	.659	56	69	125	4.5	73	3	17	53	2	29	323	11.5
Totals	28	19	688	24.6	117	252	.464	31	86	.360	58	88	.659	56	69	125	4.5	73	3	17	53	2	29	323	11.5
(SEC On	ly)				TOTAL			3-PT						REB	DUNDS	;									
Season	GP	GS	Min	Avg	FG	FGA	Pct	3FG	FGA	Pct	FT	FTA	Pct	Off	Def	Tot	Avg	PF	F0	Α	TO	Blk	Stl	Pts	Avg
2002-03	16	12	414	25.9	61	155	.394	20	57	.351	36	52	.692	31	40	71	4.4	43	2	8	33	1	17	178	11.1
Totals	16	12	414	25.9	61	155	.394	20	57	.351	36	52	.692	31	40	71	4.4	43	2	8	33	1	17	178	11.1

Opponent	MP	FG	3FG	FT	REB	Α	T0	BI	St	P
Jackson St.	18	4-9	1-2	2-4	13	0	4	0	3	1
at Oral Roberts	19	2-6	0-1	0-1	2	0	0	0	2	4
Tulsa	15	5-6	1-2	1-2	6	0	1	0	1	1
Troy St.	24	3-6	0-2	4-9	6	1	1	0	0	1
⊦Illinois	22	4-5	1-2	2-2	6	0	1	0	0	1
+La. Tech	26	7-11	2-4	3-6	3	0	0	0	0	- 1
Sam Houston St.	24	8-12	1-3	2-2	3	4	2	0	1	- 1
Southwest Texas St.	- 11	4-5	0-1	0-0	0	0	2	0	0	- 8
-Centenary	28	7-11	1-2	0-0	4	1	3	0	1	- 1
+at Oklahoma St.	32	3-7	1-3	2-2	2	2	4	0	2	9
-Memphis	33	3-7	0-2	3-4	5	1	2	1	1	
+*at Alabama	25	4-7	1-3	1-2	4	0	4	0	3	1
*Auburn	19	3-7	0-2	0-1	4	0	4	0	0	- (
'Georgia	22	3-10	1-4	1-3	5	0	0	0	0	- 8
*LSU	16	1-2	1-2	5-6	2	0	2	0	1	- 8
+*at Ole Miss	30	5-8	0-2	3-4	3	3	3	1	2	- 1
+*at Florida	34	7-12	5-6	7-9	5	0	2	0	2	2
+*Alabama	37	8-19	4-6	6-7	5	2	3	0	2	2
*at Mississippi St.	30	1-11	0-4	2-2	4	0	0	0	0	4
+*Tennessee	33	7-12	1-4	2-3	4	1	2	0	2	1
+*at South Carolina	28	6-10	2-2	3-4	5	0	3	0	2	1
+*Kentucky	28	3-13	1-4	3-5	5	0	2	0	0	1
+*at LSU	21	4-15	0-3	0-0	6	0	0	0	0	
+*at Vanderbilt	19	4-9	2-4	2-2	6	0	2	0	1	1
+*Mississippi St.	27	3-7	2-5	0-2	7	2	1	0	0	
+*at Auburn	24	1-7	0-2	0-0	2	0	3	0	2	
*Ole Miss	21	1-6	0-4	1-2	4	0	2	0	0	
#LSU	22	6-12	3-5	3-4	4	0	0	0	1	1
Totals	688	117-252	31-86	58-88	125	17	53	2	29	3

- games started Southeastern Conference games SFC Tournament games
- # SEC TOUTHAMON gc...
  ! NCAA Tournament games

	The same of
MADRIACKS 24	
44	

JONATHON MODICA VS. THE SEC

Opp.	GP-GS	FG-FGA	PCT	3FG-FGA	PCT	FT-FTA	PCT	REB	AVG	Α	T0	BLK	ST	PTS	AVG
Ala.	2-2	12-26	.462	5-9	.556	7-9	.778	9	4.5	2	7	0	5	36	18.0
AU	2-1	4-14	.286	0-4	.000	0-1	.000	6	3.0	0	7	0	2	8	4.0
UF	1-1	7-12	.583	5-6	.833	7-9	.778	5	5.0	0	2	0	2	26	26.0
UGA	1-0	3-10	.300	1-4	.250	1-3	.333	5	5.0	0	0	0	0	8	8.0
UK	1-1	3-13	.231	1-4	.250	3-5	.600	5	5.0	0	2	0	0	10	10.0
LSU	3-1	11-29	.379	4-10	.400	8-10	.800	12	4.0	0	2	0	2	34	11.3
UM	2-1	6-14	.429	0-6	.000	4-6	.667	7	3.5	3	5	1	2	16	8.0
MSU	2-2	4-18	.222	2-9	.222	2-4	.500	11	5.5	2	1	0	0	12	6.0
USC	1-1	6-10	.600	2-2	1.000	3-4	.750	5	5.0	0	3	0	2	17	17.0
UT	1-1	7-12	.583	1-4	.250	2-3	.667	4	4.0	1	2	0	2	17	17.0
VU	1-1	4-9	.444	2-4	.500	2-2	1.000	6	6.0	0	2	0	1	12	12.0
Totals	17-12	67-167	.401	23-62	.371	39-56	.696	75	4.4	8	33	1	18	196	11.5
Inclu	des SEC	Tournam	ent ga	mes											


#### SEASON AND CAREER HIGHS

Points: 26, at Florida (2/1), Alabama (2/5) FG Attempts: 19, Alabama (2/5) FG Made: 8, SHSU (12/18), Alabama (2/5) 3 Pt FGA: 6, at Florida (2/1), Alabama (2/5) 3 Pt FGM: 5, at Florida (2/1)

FT Attempts: 9, Troy St. (12/3), at Florida (2/1)
FT Made: 7, at Florida (2/1)
Off. Rebounds: 6, at LSU (2/22)
Def. Rebounds: 8, Jackson St. (11/22) Total Rebounds: 13, Jackson St. (11/22)

Assists: 4, SHSU (1/2/18)
Steals: 3, Jackson St. (11/22), at Alabama (1/8)
Blocks: 1, Memphis (1/2), at Ole Miss (1/25)

Minutes: 37, Alabama (2/5)



# WEN MUK

Guard/Forward - 6-6 - 205 > Sophomore - 1L > Miami, Fla. > (Miami Beach HS)

#### 2003-04 Preview:

One of the most athletic players on the team, Wen Mukubu came on at the end of last season and had a good summer. His added weight and strength should get him quality time on the front line from the beginning this year.

Mukubu traveled with the team to Cancun, Mexico, for its four games against a club pro team and a local university earlier this fall, but was unable to play or take part in any of the two weeks of practices due to a pulled quad muscle. He is expected to be fully recovered for the start of practice.

#### As a Freshman in 2002-03:

He averaged 2.3 points and 2.0 rebounds for the season while shooting 32.7 percent from the floor (18-55), but those numbers are somewhat misleading. Over the last 12 games, he played two minutes or less five times. In the other seven games, he played anywhere from seven to 23 minutes for an average of less than 16 minutes a game, and averaged 4.7 points and 4.1 rebounds while making 11 of 37 shots (.297) and nine of 18 free throws (.500).

Against No. 20 Georgia (1/18), he had eight points, five rebounds and two steals in 19 minutes. He started in the win over LSU (1/22) and had a game-high eight rebounds along with three points and an assist in just 13 minutes.

He did not dress for the game at No. 23 Mississippi State (2/8) for disciplinary reasons. He started against No. 2 Kentucky (2/19) and tied for the team lead with six rebounds. At Auburn (3/6), he had a season-high nine points in 11 minutes and made five of six free throws. Against LSU in the SEC Tournament (3/13), he had six points, four rebounds and a team-high four assists with one steal in 23 minutes.

#### In High School:

He averaged 19.0 points, 13.0 rebounds and 3.0 assists per game as a senior, helping Coach Rodriguez Diego's club go 20-7. As a junior, he played in only eight games before missing the rest of the season with an injury, but averaged 22.8 points and 11.0 rebounds for a club that finished 17-10. His sophomore team was 18-11, and he averaged 13.0 points, 9.0 rebounds and 2.0 assists an outing.

He also played football and competed in track. He set the state high jump record of 7-1 as a junior. A defensive end in football, he was recruited to play football by Florida, Florida State, Miami (Fla.), Arkansas and North Carolina, among others.

He played AAU basketball with teammate Rashard Sullivan for Coast to Coast.



#### Personal:

His full name is Wen Bos Mukubu. Born Aug. 3, 1983, he is the son of Max Mukubu and Suzy Tuluka. Born in Zaire, Africa, he is majoring in arts and sciences. He has spoken English for only a few years.

#### Stan Heath on Wen Mukubu:

"Wen is another player who improved a lot as the season went on. He didn't play a lot early on but played more as the season went on. He's added 15 pounds since last year and that increased strength will help him be able to play multiple positions whether its small forward or possibly even power forward. He's become one of our best defensive players.

WEN MU	IKUBL	J'S CA	REER S	STATIS	TICS																				
(Overall	)				TOTAL	-		3-PT						REB	OUNDS	;									
Season	GP	GS	Min	Avg	FG	FGA	Pct	3FG	FGA	Pct	FT	FTA	Pct	Off	Def	Tot	Avg	PF	F0	Α	TO	Blk	StI	Pts	Avg
2002-03	21	4	170	8.1	18	55	.327	2	16	.125	10	24	.417	15	26	41	2.0	17	0	10	17	1	11	48	2.3
Totals	21	4	170	8.1	18	55	.327	2	16	.125	10	24	.417	15	26	41	2.0	17	0	10	17	1	11	48	2.3
(SEC On	ly)				TOTAL	_		3-PT						REB	OUNDS	;									
Season	ĞP	GS	Min	Avg	FG	FGA	Pct	3FG	FGA	Pct	FT	FTA	Pct	Off	Def	Tot	Avg	PF	F0	Α	TO	Blk	StI	Pts	Avg
2002-03	13	4	107	8.2	9	31	.290	2	12	.167	10	19	.526	10	18	28	2.2	13	0	5	12	1	7	30	2.3
Totals	13	4	107	8.2	9	31	.290	2	12	.167	10	19	.526	10	18	28	2.2	13	0	5	12	1	7	30	2.3

Tulsa Troy St. Illinois La. Tech Sam Houston St. Southwest Texas St. Centenary at Oklahoma St. Memphis *at Oklahoma St. Memphis *at Alabama +*Auburn +*Georgia +*I-SU *at Ole Miss *at Florida *at Nemana *at Nem	11 DNP DNP 1 DNP 4 1 3 16 4 9 4 19 13	2-5 0-0 1-3 0-0 1-2 2-5 0-0 1-3 0-0 2-9 1-5	0-1 0-0 0-1 0-0 0-0 0-1 0-0 0-0 0-0 2-5	0-3 0-0 0-1 0-0 0-0 0-0 1-2 0-0 2-5	4 0 2 0 1 1 1 1 0 5	0 0 0 0 0 0 1 0	1 0 0 0 1 1 3 0	0 0 0 0 0 0 0 0 0 0	0 0 1 0 1 1 0 0 0	200224003300
Tulsa   1 Troy St.   1 Illinois   1 La. Tech   5 Sam Houston St. Southwest Texas St. Centenary at Oklahoma St. Memphis 'at Alabama + 'Auburn + 'Georgia + 'LSU 'at Ole Miss 'at Florida   1 'at Mississippi St.   'Tennessee	DNP 1 DNP DNP 4 1 3 16 4 9 4 19 13	1-3 0-0 1-2 2-5 0-0 1-3 0-0 2-9	0-1 0-0 0-0 0-1 0-0 0-0 0-0 2-5	0-1 0-0 0-0 0-0 0-0 1-2 0-0	2 0 1 1 1 1 1 0	0 0 0 0 0 1	0 0 0 1 1 3	0 0 0 0 0 0 0	1 0 1 1 0 0	2 4 0 3
Troy St. Illinois I.a. Tech I.a. Tec	1 DNP DNP 4 1 3 16 4 9 4 19 13	1-3 0-0 1-2 2-5 0-0 1-3 0-0 2-9	0-1 0-0 0-0 0-1 0-0 0-0 0-0 2-5	0-1 0-0 0-0 0-0 0-0 1-2 0-0	2 0 1 1 1 1 1 0	0 0 0 0 0 1	0 0 0 1 1 3	0 0 0 0 0 0 0	1 0 1 1 0 0	2 4 0 3
Illinois La. Tech Sam Houston St. Southwest Texas St. Centenary at Oklahoma St. Memphis 'rat Alabama + 'Auburn + 'Georgia + 'LSU at Piofida   'Alabama   'Alabama   'Al Mississippi St.   Tennessee	DNP DNP 4 1 3 16 4 9 4 19 13 1	1-3 0-0 1-2 2-5 0-0 1-3 0-0 2-9	0-1 0-0 0-0 0-1 0-0 0-0 0-0 2-5	0-1 0-0 0-0 0-0 0-0 1-2 0-0	2 0 1 1 1 1 1 0	0 0 0 0 0 1	0 0 0 1 1 3	0 0 0 0 0 0 0	1 0 1 1 0 0	2 4 0 3
a. Tech Sam Houston St. Southwest Texas St. Jentenary t Oklahoma St. Jentenary t Oklahoma St. Jentenary t Alabama - "Auburn - "Georgia - "LSU at Ole Miss at Florida 'Alabama at Mississippi St. Tennessee	DNP 4 1 3 16 4 9 4 19 13	0-0 1-2 2-5 0-0 1-3 0-0 2-9	0-0 0-0 0-1 0-0 0-0 0-0 2-5	0-0 0-0 0-0 0-0 1-2 0-0	0 1 1 1 1 0	0 0 0 0 0 1	0 0 1 1 3	0 0 0 0 0 0	0 1 1 0 0	4 0 3
Sam Houston St. Southwest Texas St. Zentenary at Oklahoma St. Memphis at Alabama -*Auburn -*Georgia -*LSU at Ole Miss at Florida - Alabama - Tennessee	4 1 3 16 4 9 4 19 13	0-0 1-2 2-5 0-0 1-3 0-0 2-9	0-0 0-0 0-1 0-0 0-0 0-0 2-5	0-0 0-0 0-0 0-0 1-2 0-0	0 1 1 1 1 0	0 0 0 0 0 1	0 0 1 1 3	0 0 0 0 0 0	0 1 1 0 0	(3
Southwest Texas St. Zentenary to Oklahoma St. Wemphis 'tat Alabama '*Auburn '*Georgia '*ILSU 'tat Ole Miss 'tat Florida 'Alabama 'tat Mississipi St. 'I Tennessee	1 3 16 4 9 4 19 13 1	0-0 1-2 2-5 0-0 1-3 0-0 2-9	0-0 0-0 0-1 0-0 0-0 0-0 2-5	0-0 0-0 0-0 0-0 1-2 0-0	0 1 1 1 1 0	0 0 0 0 0 1	0 0 1 1 3	0 0 0 0 0 0	0 1 1 0 0	4 0 3
Centenary It Okahoma St. Memphis at Alabama -*Auburn -*Georgia -*LSU at Ole Miss at Florida Alabama It Alabama It Alabama It Alabama It Mississippi St. I Tennessee	3 16 4 9 4 19 13	1-2 2-5 0-0 1-3 0-0 2-9	0-0 0-1 0-0 0-0 0-0 2-5	0-0 0-0 0-0 1-2 0-0	1 1 1 1 0	0 0 0 1 0	0 1 1 3	0 0 0	1 1 0 0	3
tt Oklahóma St. //emphis // at Alabama /*Auburn /*Georgia /*LSU // at Ole Miss // at Florida // Alabama // Alabama // Alabama // Tennessee	16 4 9 4 19 13 1	2-5 0-0 1-3 0-0 2-9	0-1 0-0 0-0 0-0 2-5	0-0 0-0 1-2 0-0	1 1 1 0	0 0 1 0	1 1 3	0 0 0	1 0 0	3
Memphis "at Alabama +*Auburn +*Georgia +*LSU "at Ole Miss "at Florida   "Alabama   "at Mississippi St.   "Tennessee	4 9 4 19 13	0-0 1-3 0-0 2-9	0-0 0-0 0-0 2-5	0-0 1-2 0-0	1 1 0	0 1 0	1	0	0	3
*at Alabama **Auburn **Georgia **LSU *at Ole Miss *at Florida   *Alabama   *at Mississippi St.   *Tennessee	9 4 19 13 1	1-3 0-0 2-9	0-0 0-0 2-5	1-2 0-0	1	1	3	0	Ō	3
**Auburn **Georgia **LSU at Ole Miss 'at Florida   'Alabama   'at Mississippi St.   'Tennessee	4 19 13 1	0-0 2-9	0-0 2-5	0-0	0	0				(
.*Georgia *LSU at Ole Miss at Florida I Alabama I at Mississippi St. I	19 13 1	2-9	2-5				0	0	0	
at Ole Miss at Florida I Alabama I at Mississippi St. I Tennessee	13			2-5						
at Ole Miss at Florida I Alabama I at Mississippi St. I Tennessee	1	1-5				1	2	0	2	8
*at Florida I *Alabama I *at Mississippi St. I *Tennessee			0-1	1-2	8	1	0	0	0	3
Alabama I at Mississippi St. I Tennessee		0-0	0-0	0-0	0	0	0	0	0	(
at Mississippi St. I Tennessee	DNP									
*Tennessee	DNP									
		(Disciplir								
at South Carolina	1	0-0	0-0	0-0	0	0	0	0	0	(
	16	1-3	0-0	1-1	3	0	1	1	1	
⊦*Kentucky	22	0-4	0-3	0-2	6	1	3	0	1	(
at LSU	7	2-3	0-1	0-1	2	1	2	0	2	4
*at Vanderbilt	2	0-0	0-0	0-0	1	0	0	0	0	(
*Mississippi St.	1	0-0	0-0	0-0	0	0	0	0	0	(
*at Auburn	11	2-4	0-2	5-6	1	0	1	0	1	ç
*Ole Miss	1	0-0	0-0	0-0	0	0	0	0	0	(
#LSU Totais	23 <b>170</b>	3-9 <b>18-55</b>	0-1 <b>2-16</b>	0-1 <b>10-24</b>	4 41	4 10	1 17	0 1	1	4

- games started Southeastern Conference games
- # SEC Tournament games ! NCAA Tournament games



VEN	I MUKL	JBU VS.	THE	SEC										
lnn	GP-GS	FG-FGA	PCT	3FG-FGA	PCT	FT-FTA	PCT	RFR	AVG	A TO	RI K	ST PT	2 Δ	VG

Ala.	1-0	1-3	.333	0-0		1-2	.500	1	1.0	1	3	0	0	3	3.0
AU	2-1	2-4	.500	0-2	.000	5-6	.833	1	0.5	0	1	0	1	9	4.5
UF	DNP														
UGA	1-1	2-9	.222	2-5	.400	2-5	.400	5	5.0	1	2	0	2	8	8.0
UK	1-1	0-4	.000	0-3	.000	0-2	.000	6	6.0	1	3	0	1	0	0.0
LSU	3-1	6-17	.353	0-3	.000	1-4	.250	14	4.7	6	3	0	3	13	4.3
UM	2-0	0-0		0-0		0-0		0	0.0	0	0	0	0	0	0.0
MSU	1-0	0-0		0-0		0-0		1	1.0	0	0	0	0	0	0.0
USC	1-0	1-3	.333	0-0		1-1	1.000	3	3.0	0	1	1	1	3	3.0
UT	1-0	0-0		0-0		0-0		0	0.0	0	0	0	0	0	0.0
VU	1-0	0-0		0-0		0-0		1	1.0	0	0	0	0	0	0.0
Totals	14-4	12-40	.300	2-13	.154	10-20	.500	32	2.3	9	13	1	8	36	2.6
Includ	les SEC	Tournam	ent ga	mes											

#### SEASON AND CAREER HIGHS

SEASUN AND CAREER HIGHS
Points: 9, at Auburn (3/6)
FG Attempts: 9, Georgia (1/18), LSU (SEC, 3/13)
FG Made: 3, LSU (SEC, 3/13)
3 Pt FGA: 5, Georgia (1/18)
3 Pt FGM: 2, Georgia (1/18)
TAttometer
TAttometer
TATTOMETER
TOTA FT Attempts: 6, at Auburn (3/6) FT Made: 5, at Auburn (3/6) Off. Rebounds: 3, Georgia (1/18), LSU (1/22) Def. Rebounds: 5, LSU (1/22)

Total Rebounds: 8, LSU (1/22)

Assists: 4, LSU (SEC, 3/13)
Steals: 2, Georgia (1/18), at LSU 92/22)
Blocks: 1, at South Carolina (2/15) Minutes: 23, LSU (SEC, 3/13)







# ARD SULLI

Forward - 6-8 - 235 > Sophomore - 1L > Ft. Lauderdale, Fla. > (St. Thomas Aquinas HS)

#### 2003-04 Preview:

Rashard Sullivan has added weight and strength since last year and is counted on to provide rebounding and defense on the front line.

Sullivan averaged 6.0 points, 4.0 rebounds and 3.0 steals in four games against a club pro team and a local university during UA's fall trip to Cancun, Mexico.

#### As a Freshman in 2002-03:

He averaged 2.4 points and 3.2 rebounds a game while shooting 40 percent from the floor

(28-70) and 35.3 percent at the line (12-34). Over the last six games of the year, when he averaged 20 minutes a game and played 120 of his 374 total minutes, he averaged a teambest 6.8 rebounds and hit 12 of 26 shots (.462) to score 4.0 points a game.

In UA's wins, he made 55.2 percent of his shots (16-29), and averaged 3.9 points and 3.3 rebounds. In seven December games, he made 14 of 21 shots (.667) and averaged 4.4 points.

Against Louisiana Tech (12/10), he had 10 points on five of six shooting in his first start, and added two rebounds, an assist, a blocked shot and a steal. He joined Jonathon Modica (19), Kendrick Davis (16) and Eric Ferguson (16) in double figures. That game marked the first time four UA freshmen scored in double-digits in the same game since Philip McKellar, Mario Credit, Ron Huery and Cannon Whitby pulled it off in a 93-76 loss to SMU on

He hit three of five shots, and had seven points, four rebounds, two assists, one block and one steal against Sam Houston State (12/18). He had a team-high nine rebounds along with four points in the win at Vanderbilt (2/26).

At Auburn (3/6), he had eight points and a season-high 10 rebounds, including a personal-best five offensive boards, and played a season-high 33 minutes.

#### In High School:

Sullivan was his team's MVP after averaging 15.0 points, 12.0 rebounds and 5.0 blocked shots a game in helping Coach Steve Strand's club go 27-6. Street & Smith's listed Sullivan as a high honorable mention All-American.

As a junior, he averaged 13.0 points, 11.0 rebounds and 2.0 blocks on an 18-9 club. As a sophomore, he helped St. Thomas Aquinas go 22-7 with averages of 10.0 points, 8.0 rebounds and 2.0 blocks.

He also participated in track and was his team's MVP.

He played AAU basketball with teammate Wen Mukubu for Coast to Coast.



#### Personal:

Born July 2, 1984, he is the son of Anthony Sullivan and Hyacinth Madden. He was born in Queens, N.Y., and has six brothers and sisters. Sullivan is majoring in arts and sciences.

#### Stan Heath on Rashard Sullivan:

"Rashard is a great rebounder and defender. In those areas, he's very productive. Offensively, he's worked to improve his game around the basket. With his experience last year, he understands what it takes to play at this level. If he improves his offense, he will be a major help to our front line."

RASHAR	D SU	LLIVAN	N'S CAI	REER S	STATIS	TICS																			
(Overall)	)				TOTAL	-		3-PT						REB	OUNDS	;									
Season	GP	GS	Min	Avg	FG	FGA	Pct	3FG	FGA	Pct	FT	FTA	Pct	Off	Def	Tot	Avg	PF	F0	Α	TO	Blk	StI	Pts	Avg
2002-03	28	10	374	13.4	28	70	.400	0	0	.000	12	34	.353	32	57	89	3.2	51	3	11	33	14	13	68	2.4
Totals	28	10	374	13.4	28	70	.400	0	0	.000	12	34	.353	32	57	89	3.2	51	3	11	33	14	13	68	2.4
(SEC On	ly)				TOTAL			3-PT						REB	OUNDS	;									
Season	GP	GS	Min	Avg	FG	FGA	Pct	3FG	FGA	Pct	FT	FTA	Pct	Off	Def	Tot	Avg	PF	F0	Α	TO	Blk	StI	Pts	Avg
2002-03	16	4	192	12.0	11	33	.333	0	0	.000	8	15	.533	17	32	49	3.1	20	0	3	13	7	5	30	1.9
Totals	16	4	192	12.0	11	33	.333	0	0	.000	8	15	.533	17	32	49	3.1	20	0	3	13	7	5	30	1.9

Opponent	MP	FG	3FG	FT	REB	Α	TO	BI	St	Pt
Jackson St.	14	0-3	0-0	1-8	4	0	3	1	2	- 1
at Oral Roberts	13	0-3	0-0	0-0	5	1	0	1	0	0
Tulsa	5	0-1	0-0	0-0	3	0	0	0	0	0
Troy St.	6	0-1	0-0	0-2	0	0	0	0	0	0
Illinois	22	1-1	0-0	0-0	4	0	3	0	0	2
+La. Tech	30	5-6	0-0	0-0	2	1	3	1	1	10
+Sam Houston St.	17	3-5	0-0	1-3	4	2	2	1	1	7
+Southwest Texas St.	18	1-2	0-0	1-2	4	1	3	0	1	3
+Centenary	19	3-4	0-0	0-0	5	3	2	3	0	6
+at Oklahoma St.	15	1-2	0-0	1-2	2	0	2	0	0	3
Memphis	5	0-0	0-0	0-0	0	0	1	0	1	0
*at Alabama	5	0-1	0-0	0-0	1	0	1	0	0	0
*Auburn	11	0-1	0-0	0-0	2	1	2	0	0	0
*Georgia	20	0-3	0-0	2-2	6	0	3	1	0	2
*LSU	10	1-3	0-0	0-0	0	0	1	0	0	2
*at Ole Miss	8	1-3	0-0	2-3	1	0	0	1	0	4
*at Florida	2	0-0	0-0	1-2	0	0	0	0	0	- 1
*Alabama	3	0-0	0-0	0-0	0	0	0	0	0	0
*at Mississippi St.	20	0-5	0-0	3-4	2	2	0	0	1	3
*Tennessee	5	0-0	0-0	0-2	1	0	0	0	0	0
*at South Carolina	1	0-0	0-0	0-0	0	0	0	0	0	0
*Kentucky	5	0-0	0-0	0-0	2	0	1	0	1	0
*at LSU	13	2-4	0-0	0-0	8	0	1	2	1	4
*at Vanderbilt	23	2-5	0-0	0-0	9	0	1	0	0	4
*Mississippi St.	11	1-1	0-0	0-0	2	0	2	0	0	2
*at Auburn	33	4-6	0-0	0-2	10	0	1	1	0	8
*Ole Miss	22	0-1	0-0	0-0	5	0	0	2	2	0
#LSU	18	3-9	0-0	0-2	7	0	1	0	2	6
Totals	374	28-70	0-0	12-34	89	11	33	14	13	68

- games started Southeastern Conference games SEC Tournament games



#### **RASHARD SULLIVAN VS. THE SEC**

Opp.	GP-GS	FG-FGA	PCT	3FG-FGA	PCT	FT-FTA	PCT	REB	AVG	Α	T0	BLK	ST	PTS	AVG
Ala.	2-0	0-1	.000	0-0		0-0		1	0.5	0	1	0	0	0	0.0
AU	2-1	4-7	.571	0-0		0-2	.000	12	6.0	1	3	1	0	8	4.0
UF	1-0	0-0		0-0		1-2	.500	0	0.0	0	0	0	0	1	1.0
UGA	1-0	0-3	.000	0-0		2-2	1.000	6	6.0	0	3	1	0	2	2.0
UK	1-0	0-0		0-0		0-0		2	2.0	0	1	0	1	0	0.0
LSU	3-2	6-16	.375	0-0		0-2	.000	15	5.0	0	3	2	3	12	4.0
UM	2-0	1-4	.250	0-0		2-3	.667	6	3.0	0	0	3	2	4	2.0
MSU	2-1	1-6	.167	0-0		3-4	.750	4	2.0	2	2	0	1	5	2.5
USC	1-0	0-0		0-0		0-0		0	0.0	0	0	0	0	0	0.0
UT	1-0	0-0		0-0		0-2	.000	1	1.0	0	0	0	0	0	0.0
VU	1-1	2-5	.400	0-0		0-0		9	9.0	0	1	0	0	4	4.0
Totals	s 17-5	14-42	.333	0-0		8-17	.471	56	3.3	3	14	7	7	36	2.1
Includ	Includes SEC Tournament games														

#### SEASON AND CAREER HIGHS

Points: 10, La. Tech (12/10) FG Attempts: 9, LSU (SEC, 3/13) FG Made: 5, La. Tech (12/10)

FT Attempts: 8, Jackson St. (11/22)

FT Made: 3, at Miss. St. (2/8)
Off. Rebounds: 5, at Auburn (3/6)
Def. Rebounds: 7, at Vanderbilt (2/26) Total Rebounds: 10, at Auburn (3/6)

Assists: 3, Centenary (12/28)
Steals: 2, Jackson St. (11/22), Ole Miss (3/8), LSU (SEC, 3/13)
Blocks: 3, Centenary (12/28)

Minutes: 33, at Auburn (3/6)











# **#3 CHARLES TATUM**

Guard - 5-10 - 195 > Senior - 3L > Midland, Texas > (Midland HS)

#### 2003-04 Preview:

After missing the entire 2003 season, Charles Tatum will provide a big boost in the backcourt. He gives the Razorbacks an experienced backup and may challenge for the starting role. He would have been UA's only returning experienced guard last season, but his injury forced the team to rotate true freshmen Eric Ferguson and Kendrick Davis at the spot, and Jamar Blackmon eventually worked into the rotation to earn his first letter.

In Tatum's first action in two years, he averaged 8.8 points and 2.8 assists while shooting

54.5 percent from the field (12-22), including 55 percent on threes (11-20), during UA's fall trip to Cancun, Mexico, to play four games against a club pro team and a local university.

#### 2002-03:

He redshirted while rehabbing a knee injury from the off-season. Following the 2002 season, in April, he tore three ligaments and one cartilage in his right knee while playing in a pickup game. Midway through the season, he was able to practice on a limited basis.

#### As a Junior in 2001-02:

He saw action in 28 games with five starts, and averaged 3.4 points while shooting 31 percent from the floor (32-104). Of his 32 field goals, 19 were three-pointers (19-72, .264). He also shot 76.5 percent at the line (13-17). He averaged 3.8 points and shot 35.1 percent against the SEC.

Tatum started the Feb. 20 home game against No. 5 Alabama and scored a career-high 20 points on six of 11 shooting, including four of eight three-pointers. He also had three steals while playing a career-high 33 minutes. He matched his career highs for field goals made and attempted, three-point attempts and free throws made (four), while setting a new personal best with four treys.

In the overtime victory over No. 4 Florida (1/26), he started and contributed eight points and a career-high tying four steals.

#### As a Sophomore in 2000-01:

He averaged 5.7 points, appearing in 26 contests with two starts. In SEC play, he averaged 5.2 points.

For the year, he shot 39 percent from the field, including 31 percent from three-point range, but against the SEC, he shot 34.7 percent from three-point range and 37 percent overall. In seven games against ranked teams, he averaged 4.9 points and hit 47.6 percent of his

three-pointers (10-21).

Tatum was voted the team's Defensive Player of the Year and shared the free-throw award

Tatum was voted the team's Defensive Player of the Year and shared the free-throw award with Jannero Pargo after making 20 of 21 attempts (.952).

He scored a season-high 18 points on six of 11 shooting in 19 minutes in the win over Grambling (12/31). He also had 12 points in 14 minutes in the win over Jackson State (11/22), 14 points and four steals in 16 minutes in the win over Louisiana-Monroe (11/22), and 13 points in 14 minutes in the win over North Texas (12/5).

In conference play, he scored 11 points in only eight minutes in the 87-58 win over No. 12 Alabama (1/20). Tatum also led the team with 10 points and a career-high matching four rebounds in the loss at Auburn (2/14).

He missed the Memphis game (12/2) with a strained muscle in his arm, the Ole Miss game (1/10) with a stomach virus and the Mississippi State game (2/3) with a sprained right shoulder.

#### As a Freshman in 1999-00:

He played in 30 games with a start against Providence (12/23) and averaged 3.4 points a game. He hit 19 of 24 free throws, including 14 of his last 15, for a team-best .792 percentage. He hit four of five shots for a season-high 13 points in 18 minutes in the win over Jackson State

He hit four of five shots for a season-high 13 points in 18 minutes in the win over Jackson State (12/4), but his best game may have been his three of five shooting effort, all three-pointers, for nine points in six minutes in the loss to Miami (Fla.) in the first round of the NCAA Tournament.

Tatum also had 10 points against Texas-Arlington (11/22), Santa Clara (11/28) and Mercer (12/18). He also had eight points and two rebounds against No. 22 Wake Forest.

He lost two family members during the season, first his cousin, Ben Foster Jr., who



grew up in the same house with Tatum, in January, and then his grandfather, Dan Johnson, in February.

#### In High School:

He averaged 20.0 points, 4.0 assists and 4.0 steals as a senior, helping Midland High School win the district title. He connected on 42 percent of his three-point shots and 85 percent of his free throws.

His sophomore, junior and senior teams were a combined 101-8, and he averaged 20.0 points, 4.0 rebounds and 6.0 assists on his junior team, which finished 37-1 and won the Texas 5A state title. His sophomore team was 30-4 and he was voted conference Newcomer of the Year. His career scoring high was 41 points.

#### Personal:

Taum is majoring in communication. The son of Danelle Tatum, he has five sisters and was born June  $14,\,1980.$ 

#### **Stan Heath on Charles Tatum:**

"Charles brings four years worth of experience to our team, having sitting out last year, but he learned what we're trying to do as a program. The experience he will bring on the court will help as a calming influence. He's a very good three-point shooter and can extend defenses against us. He's also an effective player at pestering ball-handlers and forcing turnovers. He's gone through a tremendous amount of rehab and has been committed to getting himself healthy. We're thankful to have Charles back with us and in a Razorback uniform."

CHARLE	S TAT	'UM'S	CAREE	R STA	TISTIC	s																			
(Overall	)				TOTAL	_		3-PT						REB	OUNDS	;									
Season	GP	GS	Min	Avq	FG	FGA	Pct	3FG	FGA	Pct	FT	FTA	Pct	Off	Def	Tot	Avg	PF	F0	Α	TO	Blk	StI	Pts	Avq
1999-00	30	1	224	7.5	31	96	.323	20	72	.278	19	24	.792	7	11	18	0.6	28	0	14	26	0	13	101	3.4
2000-01	26	2	270	10.4	49	125	.392	30	96	.312	20	21	.952	5	15	20	0.8	39	0	9	21	0	21	148	5.7
2001-02	28	5	267	9.5	32	104	.308	19	72	.264	13	17	.765	3	7	10	0.4	30	0	16	27	0	15	96	3.4
Totals	84	8	761	9.1	112	325	.345	69	240	.288	52	62	.839	15	33	48	0.6	97	Ó	39	74	O	49	345	4.1
(SEC On	ly)				TOTAL	_		3-PT						REB	OUNDS	;									
Season	ĞP	GS	Min	Avq	FG	FGA	Pct	3FG	FGA	Pct	FT	FTA	Pct	Off	Def	Tot	Avg	PF	F0	Α	TO	Blk	StI	Pts	Avq
1999-00	12	0	54	4.5	4	22	.182	3	20	.150	6	7	.857	1	3	4	0.3	5	0	4	6	0	3	17	1.4
2000-01	13	0	125	9.6	22	59	.373	17	49	.347	7	7	1.000	4	9	13	1.0	18	0	3	10	0	8	68	5.2
2001-02	15	4	148	9.9	20	57	.351	13	42	.310	4	7	.571	0	5	5	0.3	16	0	8	20	0	11	57	3.8
Totals	40	4	327	8.2	46	138	.333	33	111	.297	17	21	.810	5	17	22	0.6	39	0	15	36	0	22	142	3.6

A CONT

3FG 2-5 2-5 0-1 1-3 2-3 0-2 0-1 2-7 2-6 1-5 1-3 0-1 0-0 0-5 0-1

0-3 0-0 0-2 4-5 0-0 0-0

0-0 2-5 0-0

0-1 0-0

0-1 1-1 1-3 0-2 0-0 0-0 3-5

20-72

0-0

0-0 0 0-0 0 1-1 0 0-0 0 0-0 0 0-0 0 0-0 0 19-24 18

TO BI St

2 1 0 0 0 1 0 0 0

0

0

0

0

THE RAZORBACKS // CHARLES TATUM

# CHARLES TATUM GAME-BY-GAME 2002-03 Redshirted

2001-02										
Opponent	MP	FG	3FG	FT	REB	Α	TO	BI	St	Pts
Maine	14	1-7	1-3	0-1	0	1	0	0	1	3
+Wake Forest	14	2-6	0-3	3-3	0	1	1	0	0	7
Oral Roberts	2	0-0	0-0	0-0	0	0	0	0	0	0
at Tulsa	13	0-2	0-1	4-4	2	1	0	0	0	4
Oklahoma	5	1-2	0-1	0-0	0	0	2	0	0	2
Southwest Texas St.	12	2-6	2-5	0-0	0	2	1	0	0	6
at Illinois	9	1-2	0-1	0-0	0	1	1	0	0	2
UNC-Greensboro	4	0-3	0-3	0-0	0	0	0	0	0	0
UT-Chattanooga	12	3-8	2-6	2-2	1	0	1	0	1	10
Oklahoma St.	5	0-1	0-1	0-0	2	1	0	0	0	0
Elon	- 11	2-5	1-3	0-0	0	0	0	0	1	5
at Memphis	8	0-2	0-2	0-0	0	0	0	0	0	0
*at Auburn	13	3-5	2-4	0-0	1	1	0	0	0	8
*Mississippi St.	6	0-2	0-2	0-0	0	2	1	0	0	0
*at LSU	9	1-3	1-3	0-0	0	0	0	0	0	3
*South Carolina	2	0-0	0-0	0-2	0	0	0	0	0	0
*Ole Miss	- 11	3-7	2-5	0-0	2	0	2	0	0	8
*at Georgia	5	0-1	0-1	0-0	0	1	0	0	0	0
+*Florida	19	3-9	2-6	0-1	1	1	3	0	4	8
+*at Alabama	6	0-3	0-2	0-0	0	0	3	0	0	0
*Auburn	DNP									
*at Ole Miss	3	0-0	0-0	0-0	0	0	2	0	1	0
*at Tennessee	6	0-1	0-1	0-0	0	2	1	0	0	0
*LSU	3	1-1	1-1	0-0	0	0	0	0	0	3
+*Alabama	33	6-11	4-8	4-4	1	1	2	0	3	20
+*at Kentucky	22	3-10	1-5	0-0	0	0	2	0	1	7
*at Mississippi St.	2	0-1	0-1	0-0	0	0	1	0	0	0
*Vanderbilt	8	0-3	0-3	0-0	0	0	3	0	0	0
#Tennessee	10	0-3	0-1	0-0	0	1	1	0	1	0
Totals	267	32-104	19-72	13-17	10	16	27	0	15	96

- + games started
  \* Southeastern Conference games
- # SEC Tournament games ! NCAA Tournament games

2000-01										
Opponent	MP	FG	3FG	FT	REB	Α	T0	BI	St	Pts
Tenn. St.	7	0-1	0-0	2-2	0	1	0	0	0	2
So. Miss.	4	0-1	0-1	0-0	0	0	-1	0	0	0
Jackson St.	14	5-9	2-6	0-1	0	0	0	0	1	12
LaMonroe	16	5-8	1-4	3-3	1	2	1	0	4	14
Centenary	10	3-8	2-7	0-0	0	0	1	0	1	8
Memphis DNP (strain		rm muscle	e)							
North Texas	14	4-9	2-7	3-3	0	1	1	0	2	13
at Okla. St.	8	0-2	0-2	0-0	2	0	0	0	1	0
NW La. St.	9	0-3	0-2	0-0	0	1	0	0	1	0
at Oklahoma	DNP									
+Grambling St.	19	6-11	3-8	3-3	2	1	4	0	1	18
+Maryland-E.S.	19	1-4	0-2	2-2	2	0	3	0	2	4
*at Miss. St.	7	0-4	0-3	0-0	1	1	1	0	0	0
*Ole Miss DNP (st	omac	h virus)								
*at Vanderbilt	7	1-4	1-4	0-0	0	0	3	0	0	3
*Auburn	DNP									
*Alabama	8	4-6	3-5	0-0	2	0	1	0	0	-11
*at LSU	10	2-5	2-4	0-0	0	0	1	0	0	6
*at Ole Miss	10	2-5	1-3	2-2	1	0	0	0	0	7
*Miss. St. DNP (right										
*Tennessee	3	0-2	0-2	0-0	0	0	0	0	1	0
*at Florida	1	0-0	0-0	0-0	0	0	0	0	0	0
*at Auburn	20	3-8	2-7	2-2	4	0	1	0	1	10
*LSU	15	4-7	3-5	3-3	1	1	2	0	4	14
*at So. Carolina	11	0-4	0-4	0-0	2	1	0	0	0	0
*Kentucky	14	3-4	3-4	0-0	1	0	0	0	1	9
*at Alabama	10	2-7	1-5	0-0	1	0	1	0	1	5
*Georgia	9	1-3	1-3	0-0	0	0	0	0	0	3
#vs. LSU	5	0-3	0-3	0-0	0	0	0	0	0	0
#vs. Kentucky	13	3-5	3-4	0-0	0	0	0	0	0	9
!vs. Georgetown	7	0-2	0-1	0-0	0	0	0	0	0	0
Totals	270	49-125	30-96	20-21	20	9	21	0	21	148

- games started
- Southeastern Conference games SEC Tournament games
- # SEC Tournament games ! NCAA Tournament games

										1999-00		
MP	FG	3FG	FT	REB	Α	T0	BI	St	Pts	Opponent	MP	FG
7	0-1	0-0	2-2	0	1	0	0	0	2	UT-Arlington	25	3-8
4	0-1	0-1	0-0	0	0	-1	0	0	0	vs. Mercer	9	2-5
14	5-9	2-6	0-1	0	0	0	0	1	12	vs. Iowa St.	4	0-1
16	5-8	1-4	3-3	1	2	-1	0	4	14	vs. Santa Clara	11	3-7
10	3-8	2-7	0-0	0	0	-1	0	1	8	Jackson St.	18	4-5
ined a	rm muscle	e)								Oklahoma	4	0-2
14	4-9	2-7	3-3	0	1	-1	0	2	13	vs. UT-Pan Am	6	0-2
8	0-2	0-2	0-0	2	0	0	0	1	0	Mercer	24	4-9
9	0-3	0-2	0-0	0	1	0	0	1	0	Wake Forest	17	3-8
DNP										+at Providence	17	1-9
19	6-11	3-8	3-3	2	1	4	0	1	18	Alcorn St.	8	2-5
19	1-4	0-2	2-2	2	0	3	0	2	4	vs. Centenary	1	0-1
7	0-4	0-3	0-0	1	1	-1	0	0	0	at Memphis	4	0-0
stomac	h virus)									*Ole Miss	3	0-0
7	1-4	1-4	0-0	0	0	3	0	0	3	*South Carolina	6	0-5
DNP										*at Georgia	2	0-1
8	4-6	3-5	0-0	2	0	-1	0	0	11	*at Alabama	10	1-2
10	2-5	2-4	0-0	0	0	-1	0	0	6	*Miss. St.	DNP	
10	2-5	1-3	2-2	1	0	0	0	0	7	*at LSU	8	0-3
t shou	lder sprai	n)								*at Ole Miss	4	0-0
3	0-2	0-2	0-0	0	0	0	0	1	0	*at Auburn	5	0-3
- 1	0-0	0-0	0-0	0	0	0	0	0	0	*Alabama	DNP	
20	3-8	2-7	2-2	4	0	-1	0	1	10	*at Miss. St.	1	0-0
15	4-7	3-5	3-3	1	1	2	0	4	14	*Florida	8	2-5
11	0-4	0-4	0-0	2	1	0	0	0	0	*LSU	DNP	
14	3-4	3-4	0-0	1	0	0	0	1	9	*Vanderbilt	3	0-1
10	2-7	1-5	0-0	1	0	-1	0	1	5	*at Kentucky	DNP	
9	1-3	1-3	0-0	0	0	0	0	0	3	*at Tennessee	1	0-1
5	0-3	0-3	0-0	0	0	0	0	0	0	*Auburn	3	1-1
13	3-5	3-4	0-0	0	0	0	0	0	9	#vs. Georgia	7	1-3
7	0-2	0-1	0-0	0	0	0	0	0	0	#vs. Kentucky	6	1-4
270	49-125	30-96	20-21	20	9	21	0	21	148	#vs. LSU	2	0-0
										#vs. Auburn	1	0-0
										!vs. Miami (Fla.)	6	3-5
ference	games									Totals	224	31-96
james												
	7 4 14 16 10 0 inned au 14 8 9 19 7 stormac 7 DNP 8 10 10 10 10 10 15 11 14 10 9 5 13 7 270	7 0-1 4 0-1 14 5-9 16 5-8 10 3-8 110 3	7 0-1 0-1 0-0 14 0-1 0-1 14 5-9 2-6 16 5-8 1-4 10 3-8 2-7 10-1 14 4-9 0-2 0-2 9 0-3 0-2 DNP 19 6-11 3-8 19 1-4 0-3 15 0-1 0-2 0-1 10 2-5 1-3 15 10 2-5 1-3 15 10 0-2 0-1 10 0-2	7 0-1 0-0 2-2 4 0-1 0-1 0-0 14 5-9 2-6 0-1 16 5-8 1-4 3-3 10 3-8 2-7 0-0 ined arm muscle) 14 4-9 2-7 3-3 8 0-2 0-2 0-0 DNP 19 6-11 3-8 3-3 19 1-4 0-2 2-2 7 0-4 0-3 0-0 stomach virus) 7 1-4 1-4 0-0 DNP 8 4-6 3-5 0-0 10 2-5 1-3 2-2 ts thoulder sprain) 1 3 0-2 0-2 0-0 10 2-5 1-3 2-2 15 4-7 3-3 3-3 11 0-4 0-0 20 3-8 2-7 2-2 15 4-7 3-5 3-3 11 0-4 0-0 14 3-4 3-4 0-0 10 2-7 1-5 0-0 10 2-7 1-5 0-0 10 2-7 1-5 0-0 10 2-7 1-5 0-0 11 0-2 0-1 0-0 20 3-8 2-7 2-2 15 4-7 3-3 3-3 11 0-4 0-4 0-0 14 3-4 3-4 0-0 10 2-7 1-5 0-0 10 2-7 1-5 0-0 10 2-7 1-5 0-0 11 3-5 0-3 0-0 7 0-2 0-1 0-0 270 49-125 30-96 20-21	7 0-1 0-0 2-2 0 4 0-1 0-1 0-0 0 14 5-9 2-6 0-1 0 16 5-8 1-4 3-3 1 10 3-8 2-7 0-0 0 inined arm muscle) 14 4-9 2-7 3-3 0 8 0-2 0-2 0-0 2 9 0-3 0-2 0-0 0 DNP 19 6-11 3-8 3-3 2 19 1-4 0-2 2-2 2 19 1-4 0-2 2-2 2 19 1-4 0-2 2-2 2 19 1-4 0-0 0 10 2-5 1-3 2-2 1 15 40-4 0-3 0-0 1 10 2-5 2-4 0-0 0 10 2-5 1-3 2-2 1 15 thoulder sprain) 3 0-2 0-2 0-0 0 20 3-8 2-7 2-2 4 15 4-7 3-5 3-3 1 11 0-4 0-4 0-0 2 14 3-4 3-4 0-0 1 10 2-7 1-5 0-0 1 10 2-7 1-5 0-0 1 10 2-7 1-5 0-0 1 10 2-7 1-5 0-0 1 10 2-7 1-5 0-0 1 10 2-7 1-5 0-0 1 10 2-7 1-5 0-0 1 10 2-7 1-5 0-0 1 10 2-7 1-5 0-0 1 10 2-7 0-2 0-1 0-0 0 7 0-2 0-1 0-0 0 270 49-125 30-96 20-21 20	7 0-1 0-0 2-2 0 1 4 0-1 0-1 0-0 0 0 14 5-9 2-6 0-1 0 0 16 5-8 1-4 3-3 1 2 10 3-8 2-7 0-0 0 0 ined arm muscle) 14 4-9 2-7 3-3 0 1 8 0-2 0-2 0-0 2 0 9 0-3 0-2 0-0 0 1 DNP 19 6-11 3-8 3-3 2 1 19 1-4 0-2 2-2 2 0 7 0-4 0-3 0-0 1 1 stomach virus) 7 1-4 1-4 0-0 0 0 DNP 8 4-6 3-5 0-0 2 2 0 10 2-5 1-3 2-2 1 0 2-5 1-3 2-2 1 0 2-5 1-3 2-2 1 0 2-5 1-3 2-2 1 0 2-5 1-3 3-3 2-2 1 0 2-5 1-3 3-3 2-2 1 0 2-5 1-3 3-3 3-2 1 11 0-4 0-0 0 0 0 0 0 0 0 0 0 1 0-0 0 0 0 0 0 20 3-8 2-7 2-2 4 0 15 4-7 3-5 3-3 1 1 11 0-4 0-4 0-0 2 1 14 3-4 3-4 0-0 1 0 10 2-7 1-5 0-0 1 0 9 1-3 1-3 0-0 0 0 9 1-3 1-3 0-0 0 0 0 7 0-2 0-1 0-0 0 0 0 270 49-125 30-96 20-21 20 9	7 0-1 0-0 2-2 0 1 0 1 0 1 14 5-9 2-6 0-1 0 0 0 1 1 14 5-9 2-6 0-1 0 0 0 1 1 10 3-8 2-7 0-0 0 0 1 1 10 3-8 2-7 0-0 0 0 1 1 1 10 3-8 2-7 0-0 0 0 1 1 1 1 3 3-5 2-7 0-0 0 0 1 1 1 1 3 3-5 2-7 0-0 0 0 1 1 1 1 1 1 1 1 1 1 1 1 1 1 1 1	7 0-1 0-0 2-2 0 1 0 0 0 1 0 0 1 4 0-1 0-1 0-0 0 0 0 1 0 0 0 1 1 0 0 1 1 5-9 2-6 0-1 0 0 0 0 1 0 0 1 1 0 0 1 1 0 3 1 1 0 1 1 0 3 1 1 1 0 3 1 1 1 0 1 1 1 0 1 1 1 1	7 0-1 0-0 2-2 0 1 0 0 0 0 1 1 0 0 0 1 4 0-1 0-1 0-0 0 0 1 0 0 0 1 1 0 0 0 1 1 6 5-8 1-4 3-3 1 1 2 1 0 4 1 0 3-8 2-7 0-0 0 0 1 1 0 0 1 1 0 1 0 1 1 1 0 0 1 1 1 0 1 0 1 1 1 0 1 1 1 1 0 1 1 1 1 0 1 1 1 1 0 1 1 1 1 1 0 1 1 1 1 1 0 1 1 1 1 1 0 1 1 1 1 1 1 1 1 0 1	7 0-1 0-0 2-2 0 1 0 0 0 2 4 4 0-1 0-1 0-0 0 0 1 0 0 1 0 0 0 1 1 5-8 1-4 3-3 1 2 1 0 4 14 14 0-3 2 0-2 0 0 1 0 1 0 1 0 1 0 1 0 1 1 1 0 0 0 0	MP   F6   3F6   F7   REB   A   T0   BI   St   Pts   New Component	MP   FG   STG   FT   REB   A   TO   BI   ST   PIS   Opponent   MP

- + games started
  \* Southeastern Conference games
  # SEC Tournament games
  ! NCAA Tournament games



upp.	<b>GP-G</b> 8	Fu-FuA	PUI	3FG-FGA	PUI	FI-FIA	PUI	KEB	AVG	А	ΙU	RLK	91	119	AVG
Ala.	5-2	13-29	.448	8-21	.381	6-6	1.000	4	0.8	1	9	0	5	40	8.0
AU	5-0	7-17	.412	5-14	.357	2-2	1.000	5	1.0	1	2	0	1	21	4.2
UF	3-1	5-14	.357	4-11	.364	0-1	.000	2	0.7	1	4	0	4	14	4.7
UGA	4-0	2-8	.250	2-8	.250	1-1	1.000	0	0.0	1	1	0	1	7	1.8
UK	4-1	10-23	.435	7-15	.467	0-0	_	1	0.3	0	2	0	3	27	6.8
LSU	7-0	8-22	.364	7-19	.368	7-8	.875	2	0.33		30		4	30	4.3
UM	5-0	5-12	.417	3-8	.375	2-2	1.000	3	0.6	1	5	0	1	15	3.0
MSU	4-0	0-7	.000	0-6	.000	0-0	_	1	0.3	3	3	0	2	1	0.3
USC	3-0	0-9	.000	0-9	.000	0-2	.000	4	1.3	2	0	0	1	0	0.0
UT	4-0	0-7	.000	0-5	.000	0-0	_	0	0.0	3	2	0	3	0	0.0
VU	3-0	1-8	.125	1-8	.125	0-0	_	0	0.0	0	7	0	0	3	1.0
Totals	40-4	46-138	.333	33-111	.297	17-21	.810	22	0.6	15	36	0	22	142	3.6
Includ	ies SEC	Tournam	ent ga	mes											

#### 2001-02 SEASON HIGHS (medical redshirt in 2003 and did not play)


Points: 20, Alabama (2/20)
FG Attempts: 11, Alabama (2/20)
FG Made: 6, Alabama (2/20)
3 Pt FGA: 8, Alabama (2/20)
3 Pt FGM: 4, Alabama (2/20)

FT Attempts: 4, Tulsa (11/28), Alabama (2/20) FT Made: 4, Tulsa (11/28), Alabama (2/20) Off. Rebounds: 2, Oklahoma St. (12/22) Def. Rebounds: 2, Tulsa (11/28), Ole Miss (1/19)
Total Rebounds: 2, Tulsa (11/28), Ole Miss (1/19)
Assists: 2, Southwest Texas (12/4), Miss. St. (1/8), Tennessee (2/13)
Steals: 4, Florida (1/26)

Blocks: 0 Minutes: 33, Alabama (2/20)

CAREER HIGHS
Points: 20, Alabama (2/20/02)
FG Attempts: 11, Grambling (12/31/00), Alabama (2/20/02)
FG Mate: 6, Grambling (12/31/00), Alabama (2/20/02)
3 Pt FGA: 8, Grambling (12/31/00), Alabama (2/20/02)
3 Pt FGM: 4, Alabama (2/20)
FT Attempts: 5, vs. Santa Clara (11/28/99), at LSU (1/26/00)
FT Made: 4, at LSU (1/26/00), Alabama (2/20/02)
Off. Rebounds: 2, at Providence (12/23/99), Oklahoma St. (12/22/01)
Def. Rebounds: 2, Eight times; Last: Ole Miss (1/19)
Total Rebounds: 4, at Providence (12/23/99), LSU (2/17/01)
Assists: 2, Eight times; Last: Tennesse (2/13/02)

Assists: 2, Eight times; Last Tennesse (212/39); L30 (217/01) Steals: 4, La.-Monroe (11/25/00), LSU (2/17/01), Florida (1/26/02) Blocks: 0 Minutes: 33, Alabama (2/20)





# RAZORBACK NEWCOMERS



#### **#10 RONNIE BREWER**

Guard - 6-7 - 190

Freshman – HS – Fayetteville, Ark. (Fayetteville HS) (26.8 ppg, 7.5 rpg, 4.0 apg)

**2003-04 PREVIEW:** One of two high school All-Americans among this year's group of newcomers, Ronnie Brewer made the *Parade* All-America squad after a stand-out career at Fayetteville High School. He will see significant playing time as a true freshman at one of three positions or maybe all three – point guard, guard and wing.

In four games against a club pro team and a local university during UA's fall trip to Cancun, Mexico, he averaged 8.0 points, 3.0 rebounds and a team-best 4.5 assists per game.

**IN HIGH SCHOOL:** He earned *Parade* All-America honors after averaging 26.8 points, 7.5 rebounds and 4.0 assists a game for Coach Barry Gebhart at Fayetteville High School, leading the Bulldogs to a 24-5 finish and into the Class 5A semifinals for the second straight year. He was named the state's Gatorade Player of the Year, Mr. Basketball by the *Arkansas Democrat-Gazette* and was a finalist for McDonald's All-America honors. He also earned all-conference and all-state honors three times each.

As a junior, Brewer averaged 25.3 points, 7.5 rebounds and 3.2 assists per game. He averaged 15.0 points, 4.0 rebounds and 5.0 assists as a sophomore.

In the 5A West Conference, he scored 973 career points, breaking the previous record of 810 set by former UA All-American Corliss Williamson at Russellville High School.

He helped Fayetteville go 14-0 in conference play in each of his last two years. Brewer was rated the No. 18 player in the nation by ESPN and was in the top 65

Brewer was rated the No. 18 player in the nation by ESPN and was in the top 65 of every major list. He signed with Arkansas after also considering Oklahoma, Oklahoma State and Kansas, among others.

**PERSONAL:** Born March 20, 1985, in Portland, Ore., he is the son of Ron and Carolyn Brewer. His father teamed with Sidney Moncrief and Marvin Delph to form the famed "Triplets," who led the Razorbacks to the 1978 Final Four when Brewer earned All-America honors. Ron, who works in development at UA, was the seventh pick in the first round of the 1978 NBA Draft by Portland. Carolyn also played basketball at Arkansas.

Brewer has two brothers and two sisters, and is majoring in journalism. His father also wore No. 10 for the Razorbacks.

**Stan Heath on Ronnie Brewer:** "Ronnie could be one of the most versatile players to wear an Arkansas jersey. He has the ability to play multiple positions. He can score, he can handle the ball and he makes good decisions. We have high expectations of Ronnie and Ronnie has high expectations for himself."



# #22 PRESTON CRANFORD

Guard - 6-6 - 200

Freshman – HS – Heber Springs, Ark. (Heber Springs HS) (21.0 ppg, 8.3 rpg)

**2003-04 PREVIEW:** A big guard with good range, Preston Cranford may earn quality time this year just with his shooting ability.

During the team's fall trip to Cancun, Mexico, to face a club pro team and a local university in exhibition contests, Cranford averaged 4.0 points in three games, hitting four of 12 three-pointers.

**IN HIGH SCHOOL:** He averaged 21.0 points and 8.3 rebounds a game as a senior at Heber Springs High School for Coach Keith Cornett. He earned all-state, all-region and all-conference honors three times each, and made the state all-tournament team twice.

**PERSONAL:** Born Jan. 20, 1985, in Anderson, Ind., he is majoring in history. The son of Stuart and Paula Cranford, his father played basketball at Gulf Coast Bible College.

Stan Heath on Preston Cranford: "Preston is a walk-on, but he is a deadly shooter with range. He's a player that, once he gets accustomed to the talent level at Arkansas and in the SEC, could help us as a deep threat."



#### **#23 OLU FAMUTIMI**

Guard/Forward – 6-5 – 207 Freshman – HS – Flint, Mich. (Northwestern HS) (25.0 ppg, 14.0 rpg, 4.5 apg)

**2003-04 PREVIEW:** Like Ronnie Brewer, Olu Famutimi (O-lou Fam-oo-team-ee) also earned high school All-America honors, making teams selected by both McDonald's and *Parade*. A natural wing player, he will see significant playing time at that position for the Razorbacks, but he is also versatile enough to play small

forward and shooting guard.

His senior season was cut short by a right knee injury, but he recovered over the summer and practiced with the team in August in preparation for the trip to Cancun, Mexico, where the Hogs played four exhibition games against a club pro team and a local university over Labor Day weekend. He played in three games, averaging 4.8 points and 4.3 rebounds.

**IN HIGH SCHOOL:** As a senior, he earned McDonald's and *Parade* All-America honors after averaging 25.0 points, 14.0 rebounds, 4.5 assists and 3.0 steals per game. He also earned all-city, all-state and MVP honors for Coach David Bush.

As a junior, Famutimi, who grew up in Toronto, Ontario, averaged 23.0 points, 13.0 rebounds, 4.0 blocked shots, 3.0 assists and 2.0 steals a game.

According to ESPN, he is the sixth-best player in the nation. Rivals.com listed him as a five-star prospect and the No. 4 shooting guard in the country, and rated



him the No. 17 overall prospect in the nation. *Hoop Scoop* magazine listed him as the No. 7 senior prospect in the nation and the No. 3 participant at the adidas ABCD Camp. *Prep Stars Recruiter's Handbook* and *Van Coleman's FutureStars* rated him the No. 11 overall prospect in the country. While playing AAU ball for the Michigan Hurricanes, he was named to the adidas Big Time All-Tournament team.

In seven AAU tournaments prior to his senior season, he was named MVP three times and he tied Kobe Bryant's record with 40 points in the ABCD Adidas All-American Camp All-Star Game. At Rick Barrett's Annual Gym Rats Midnight Madness at Cherry Hill, N.J., in September 2002, he had 37 points, 12 rebounds and four assists.

**PERSONAL:** Born Feb. 21, 1984, he is the son of Yemi and Margret Famutimi. He was born in Toronto, Ontario, and has one sister. "O-boy" is majoring in business management.

Stan Heath on Olu Famutimi: "Olu comes with a big reputation. He has worked extremely hard to get himself healthy and ready for this season. We expect him to be at 100 percent. He's a very talented player who has a knack for scoring. He has a knack for making exciting plays and playing above the rim. He has a chance to be a really special player."



#### **#33 VINCENT HUNTER**

Forward/Center - 6-10 - 195 Freshman – HS –Little Rock, Ark. (J.A. Fair HS) (15.0 ppg, 12.0 rpg, 8.0 bpg)

**2003-04 PREVIEW:** The least heralded of the scholarship newcomers, Vincent Hunter could be the surprise of the bunch. He needs to gain weight and strength, but he is very active around the goal and will see significant playing time this year.

Hunter looked solid on the team's trip to Cancun, Mexico, earlier in the fall to play a club pro team and a local university. He averaged 9.5 points and a team-best 8.5 rebounds in four games while making 70 percent of his shots (14-20). He had two double-doubles with 13 points and 13 rebounds, and 13 and 10 in a pair of wins over La Salle.

**IN HIGH SCHOOL:** As a senior, he averaged 15.0 points, 12.0 rebounds and 8.0 blocked shots a game in leading J.A. Fair to the state finals. He was named MVP of the Class 4A state tournament.

As a junior, Hunter averaged 18.0 points, 12.0 rebounds, 5.7 blocked shots, 3.0 assists and 2.0 steals per game.

He earned all-state honors as a sophomore, junior and senior.

Hunter, who was rated the 103rd-best prospect in the nation by *Hoop Scoop* magazine, signed with Arkansas after also considering Oklahoma State, Cincinnati, Iowa, Mississippi State, Tennessee and Penn State.

**PERSONAL:** Born Oct. 22, 1984, in Little Rock, he is the son of Vincent and Shirley Hunter. He has one sister and is enrolled in the Fulbright College of Arts and Sciences. His nickname is "V-Mac."

Stan Heath on Vincent Hunter: "Vincent is an 'X' factor. He's long, very athletic and has great timing as a shot blocker, but he has a nice shooting touch for a big man on the perimeter. He added about 15 pounds over the summer, which will help him this year. He could be a valuable asset for us at the forward position and maybe give us a different dimension because he is a shot blocker."



#### **#14 BILLY PHARIS**

Forward/Center - 6-8 - 230 Senior – TR – Van Buren, Ark. (SMU) (Sat out in 2003)

**2003-04 PREVIEW:** Billy Pharis will play his only season for the Razorbacks in 2004. The transfer was able to practice with the club last year and will make major contributions this season. He can play center or forward, and has a nice outside shot. The SEC does not allow transfers with less than two years of eligibility remaining

to be placed on scholarship, so he is a walk-on.

During the team's fall trip to Cancun, Mexico, to play four games against a club pro team and a local university, he was the team's second-leading scorer (10.5 ppg) and rebounder (6.0 rpg) while shooting 50 percent from three-point range (5-10). He had a double-double of 14 points and 10 rebounds in the opening game against Belize Teane, the club pro squad.

**2002-03:** He sat out the 2003 season after transferring from SMU, but he practiced with the team.

**AT SMU (2001-02):** As a junior at SMU, Pharis averaged 1.3 points and 0.9 rebounds a game on a 15-14 club. He played in 24 games, all off the bench, and averaged 5.1 minutes per game. He made 11 of 29 shots (.379), including four of 14 three-pointers (.286).

He had season highs of seven points and four rebounds in a win at Rice on Feb. 16 when he also played a season-high 19 minutes. His three with 2:18 remaining put SMU in front for good. Pharis also hit two free throws with less than 30 seconds to play to seal a win against Nevada. He was also two of three from the floor and had two assists at Iowa.

**IN JUNIOR COLLEGE:** At Westark College in Fort Smith, Ark., he averaged 14.0 points and 7.0 rebounds as a sophomore in 2001 after averaging 12.0 points and 6.0 rebounds as a freshman. He signed with Texas Tech during the November signing period, but was later released from his letter of intent before going to SMU.


As a sophomore, he helped Westark go 30-4 and finish fifth in the nation.

**IN HIGH SCHOOL:** Pharis was a two-time all-state selection at Van Buren High School, including a first-teamer as a senior when he averaged 23.0 points and 7.0 rebounds per game on a 22-6 team in 1999. He was the Conference 5A West Player of the Year, made the state all-tournament teams as a junior and senior, and was the MVP of the state all-star game.

**PERSONAL:** Born April 21, 1981, he is the son of Bill and Karen Pharis, both UA graduates. He is majoring in political science and plans to attend law school following graduation. He maintained a 3.6 grade point average at Westark.

Stan Heath on Billy Pharis: "We expect Billy to help us immediately. He's not the best athlete, he's not the highest jumper on the team and he's not the fastest, but he has a knack for using his body and making shots around the basket. He has good hands and a good feel for the game. On top of that, at 6-8, he's a player who can step out and make shots from 20 feet. He could present teams some problems. We're really pleased with the effort he gave us in practice last year. If he carries that over into this season, he will be a very valuable player on our team."





RAZORBACK RADIO/TV CHART 46

2003-04 ROSTERS **47** 

SEASON PREVIEW/NOTES 48

"ENGLAND HAS SEEN PROGRESS IN 20 YEARS AS TRAINER" **52** 



# KANSA RADIO/TV CHART



No. 1 **M**ichael **Jones** Forward 6-9, 215, JR, 2L Little Rock, Ark. Parkview HS



No. 2 Wen Mukubu Guard/Forward 6-6, 205, SO, 1L Miami, Fla. Miami Beach HS



No. 3 **Charles Tatum** Guard 5-10, 195, SR, 3L Midland, Texas Midland HS



No. 10 **Ronnie Brewer** Guard 6-7, 190, FR, HS Fayetteville, Ark. Fayetteville HS



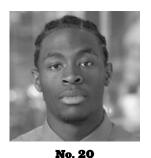
No. 11 **Eric Ferguson** Guard 6-1, 204, SO, 1L Long Island, N.Y. Milford (Conn.) Academy



No. 12 **Kendrick Davis** Guard 6-4, 181, SO, 1L Houston, Texas Clements HS



No. 14 **Billy Pharis** Forward/Center 6-8, 230, SR, TR Van Buren, Ark. Van Buren HS, SMU



**Rashard Sullivan** Forward 6-8, 235, SO, 1L Ft. Lauderdale, Fla. St. Thomas Aquinas HS



No. 22 **Preston Cranford** Guard/Forward 6-6, 200, FR, HS Heber Springs, Ark. Heber Springs HS



No. 23 Olu Famutimi Guard/Forward 6-5, 207, FR, HS Flint, Mich. Northwestern HS



No. 24 Jonathon Modica Guard/Forward 6-4, 200, SO, 1L Smackover, Ark. Smackover HS



No. 33 **Vincent Hunter** Forward/Center 6-10, 195, FR, HS Little Rock, Ark. J.A. Fair HS



No. 43 **Jamar Blackmon** Guard 6-3, 195, SR, 1L Little Rock, Ark. McClellan HS,

Miss. Valley St.



**Head Coach** Stan Heath Second Year



# 2003-04

# **ARKANSAS ROSTERS**

ALP	HABETICAL					
No.	Player	Pos.	Ht.	Wt.	Class-Exp.	Hometown
43	Jamar Blackmon	G	6-3	195	SR-1L	Little Rock, Ark. (Miss. Valley St./McClellan HS)
10	Ronnie Brewer	G	6-7	190	FR-HS	Fayetteville (Fayetteville HS), Ark.
22	Preston Cranford	G	6-6	200	FR-HS	Heber Springs (Heber Springs HS), Ark.
12	Kendrick Davis	G	6-4	181	SO-1L	Houston (Clements HS), Texas
23	Olu Famutimi	G/F	6-5	207	FR-HS	Flint (Northwestern HS), Mich.
11	Eric Ferguson	PG	6-1	204	SO-1L	Long Island, N.Y. (Milford [Conn.] Academy)
33	Vincent Hunter	F/C	6-10	195	FR-HS	Little Rock (J.A. Fair HS), Ark.
1	Michael Jones	F	6-9	215	JR-2L	Little Rock (Parkview), Ark.
24	Jonathon Modica	G/F	6-4	200	SO-1L	Smackover (Smackover HS), Ark.
2	Wen Mukubu	G/F	6-6	205	SO-1L	Miami (Miami Beach HS), Fla.
14	Billy Pharis	F/C	6-8	230	SR-TR	Van Buren, Ark. (SMU)
20	Rashard Sullivan	F	6-8	235	SO-1L	Ft. Lauderdale (St. Thomas Aquinas HS), Fla.
3	Charles Tatum	G	5-10	195	SR-3L	Midland (Midland HS), Texas

NUN	MERICAL					
No.	Player	Pos.	Ht.	Wt.	Class-Exp.	Hometown
1	Michael Jones	F	6-9	215	JR-2L	Little Rock (Parkview), Ark.
2	Wen Mukubu	G/F	6-6	205	SO-1L	Miami (Miami Beach HS), Fla.
3	Charles Tatum	G	5-10	195	SR-3L	Midland (Midland HS), Texas
10	Ronnie Brewer	G	6-7	190	FR-HS	Fayetteville (Fayetteville HS), Ark.
11	Eric Ferguson	PG	6-1	204	SO-1L	Long Island, N.Y. (Milford [Conn.] Academy)
12	Kendrick Davis	G	6-4	181	SO-1L	Houston (Clements HS), Texas
14	Billy Pharis	F/C	6-8	230	SR-TR	Van Buren, Ark. (SMU)
20	Rashard Sullivan	F	6-8	235	SO-1L	Ft. Lauderdale (St. Thomas Aquinas HS), Fla.
22	Preston Cranford	G	6-7	185	FR-HS	Heber Springs (Heber Springs HS), Ark.
23	Olu Famutimi	G/F	6-5	207	FR-HS	Flint (Northwestern HS), Mich.
24	Jonathon Modica	G/F	6-4	200	SO-1L	Smackover (Smackover HS), Ark.
33	Vincent Hunter	F/C	6-10	195	FR-HS	Little Rock (J.A. Fair HS), Ark.
43	Jamar Blackmon	G	6-3	195	SR-1L	Little Rock, Ark. (Miss. Valley St./McClellan HS)

Head Coach: Stan Heath

Assistant Coaches: Rob Flaska, Oronde Taliaferro, Ronny Thompson

**Director of Basketball Operations:** Darren Sorenson

Trainer: Dave England

#### **PRONUNCIATION GUIDE**

#### **Players**

Jamar Blackmon — Ja-mar Olu Famutimi — Oh-lou Fam-ou-team-ee Jonathon Modica — Mod-aa-ka Wen Mukubu — Win Ma-koo-boo Billy Pharis — Fair-us Rashard Sullivan — Raa-shard

#### Coaches

Oronde Taliaferro — O-ron-day Ta-la-fair-o



RAZORBACK OUTLOOK

# 2003-04

# SEASON OUTLOOK

#### **Exhibition Game Stats**

(UA played four games against a club pro team and a local university in Cancun, Mexico - Aug. 30-Sept. 1, 2003; here are the team's unofficial statistics)

Nama	G-GS	FG-FGA	FG Pct.	3-Pt. FG-FGA	3-Pt.	FT-FTA	FT Pct.	Ant	то	DIL	041	Reb.	Scoring
Name					Pct.			Ast.	-10	Bik	Sti	Avg.	Avg.
J. Modica	4-2	22-46	.478	2-13	.154	10-17	.588	7	1	0	3	4.0	14.0
B. Pharis	4-3	17-37	.459	5-10	.500	3-5	.600	5	4	0	3	6.0	10.5
K. Davis	4-2	16-31	.516	7-13	.538	2-2	1.000	8	4	0	3	1.0	10.3
V. Hunter	4-2	14-20	.700	0-2	.000	10-18	.556	3	2	5	3	8.5	9.5
C. Tatum	4-2	12-22	.545	11-20	.550	0-0	.000	11	2	0	7	1.3	8.8
R. Brewer	4-2	14-31	.452	1-6	.167	3-8	.375	18	6	1	8	3.0	8.0
E. Ferguson	4-2	12-24	.500	1-7	.143	3-3	1.000	13	2	0	13	1.5	7.0
J. Blackmon	3-0	7-13	.538	0-2	.000	4-4	1.000	3	2	0	1	3.3	6.0
R. Sullivan	4-2	10-23	.435	0-0	.000	4-14	.286	4	6	4	12	4.0	6.0
O. Famutimi	3-2	8-26	.308	2-9	.222	1-2	.500	2	0	2	2	4.3	4.8
P. Cranford	3-0	4-12	.333	4-12	.333	0-0	.000	2	0	0	0	1.3	4.0
M. Jones	4-1	4-16	.250	1-8	.125	4-4	1.000	5	4	0	3	2.3	3.3
Totals	4	140-301	.465	34-102	.333	44-77	.571	81	33	12	58	37.3	89.5

Results	Opponent	Score	High Scorer	High Rebounder
Aug. 30	Belize Teane	L 73-69	Pharis, 14	Pharis, 10
Aug. 31	La Salle	W 108-56	Davis, 21	Hunter, 13
Aug. 31	Belize Teane	W 80-51	Modica, 22	Famutimi, 7
Sept. 1	La Salle	W 101-61	Modica, 14	Hunter, 10



Jonathon Modica became the first Arkansas player since Joe Kleine in 1982 to begin his Razorback career with a double-double when he had 11 points and 13 rebounds in last year's opener against Jackson State.

#### **Highly-Decorated Newcomers Join Razorbacks, But Hogs Still Young**

A rkansas was 9-19 last year. Only two starters return. The roster includes three seniors, but two of those didn't play last year and the other one was a reserve.

There's only one other upperclassman, and he started just four games last year, yet there is more excitement and enthusiasm surrounding the program than there has been in several years.

The reason is head coach Stan Heath and what he was able to accomplish last year — both on the court and on the recruiting trail.

Last year, with an all-freshman backcourt, playing against a schedule rated second-toughest in the nation and returning just a combined 25.1 points and 16.8 rebounds from the previous season, the Razorbacks showed steady progress and knocked off a pair of ranked teams — No. 22 Alabama and No. 20 Mississippi State. Heath's emphasis on defense resulted in the Hogs holding opponents to 66.5 points a game, the lowest opponent average for UA since 1988.

The most dramatic progress was on the boards where Heath transformed a team that ranked 11th in the SEC in rebounding in 2002 (32.1) to first with 38.0 boards a game. Arkansas also led the league in offensive rebounding (14.54 per game) and was third with a +5.5 rebounding margin.

"As a whole, I do think we've taken a step up in our program," Heath says. "We learned a lot from last year. We learned the type of commitment we need to make to compete at this level in the SEC. I'm optimistic. I feel like with so many changes on some of the other teams in the league and with us adding players that can help us in

different areas, we certainly are in the mix with the teams that will be in the thick of the race."

Despite the reasons for optimism, the Razorbacks are still very young this year. Three seniors are on the roster, but one lettered for the first time last year after appearing in 13 games (Jamar Blackmon), one was a medical redshirt last season (Charles Tatum) and the other is a senior transfer who sat out in 2003 (Billy Pharis).

"We have a new team with a lot of new faces," Heath says. "We have five new freshmen (two walk-ons) plus two other guys that didn't play last year that I think will help us. It will be their first time in a game with me as



Stan Heath

their head coach and we have a lot of guys that played last year as freshmen. We gained some experience with the young guys that played last year, but with the influx of new players, we're still going to be trying to find our way this season."

The Razorbacks got an early start with the Labor Day weekend trip to Cancun, Mexico, for four games against a club pro team and a local university. As important, if not more so, was the two weeks of practice the Hogs received to prepare for the trip, in which Arkansas was 3-1 — splitting with the club pro team, Belize Teane, losing 73-69 and winning 80-51, and sweeping the university team, La Salle, 108-56 and 101-61.



"We had some learning curves thrown at us and we responded positively every time a situation happened," Heath said. "We learned from it and we grew. I feel much more comfortable with our team and that's the main thing. It wasn't about wins and losses. It was about us developing as a basketball team. The practices were really valuable for us and the games were very valuable, too. I don't know which one was more of a plus, but we needed both to happen. It made us much better."

#### The Returnees

Much of what was accomplished last year was by five freshmen. UA's top three scorers were freshmen – Jonathon Modica (11.5 ppg), Eric Ferguson (10.9 ppg) and Kendrick Davis (10.3 ppg). In fact, Modica, Ferguson, Davis, Wen Mukubu and Rashard Sullivan combined to score 1,033 of UA's 1,726 points a year ago — 59.8 percent. Based on the percentage of the team's total number of points scored last year, that freshman class was the most productive at UA since freshmen became eligible in the 1970s. They also grabbed 393 of the team's 1,063 rebounds — 37.4 percent.

"We have some returning players who were productive for us last year," Heath says. "Spearheading that list is Jonathon Modica. He was our leading scorer, one of our better shooters from the field, and he's a player that can be very explosive as a scorer.



**Rashard Sullivan** 

"Eric is the guy that has to make us go," Heath says. "He's like the engine on this team. He had some ups and downs as a freshman, but he was thrown into the fire in terms of playing as a freshman in the SEC and having to play extended minutes. He's worked hard at

improving his shooting from the perimeter as well as making good decisions in the half-court."

Modica led the team in scoring and earned all-freshman honors from the SEC and made a national 20-player team selected by CollegeInsider.com. Ferguson led the team in minutes played, assists, steals and three-point buckets. Davis was the team's top scorer (12.8 ppg) over the last six games of the year. Sullivan was the club's leading rebounder (6.8 rpg) over the last six games.

Mukubu had 22 of his 48 points and 18 of his 41 rebounds in his last eight appearances.

Headed by that group — Arkansas returns 43.4 points a game — 70.5 percent — and 17.3 rebounds a game from last year. Add to that sophomore class junior forward Michael Jones, the return of senior guard Charles Tatum and an experienced Jamar Blackmon at guard and there's plenty of reason for optimism.

Jones, a 6-9 forward with three-point range, averaged 5.3 points and 2.5 rebounds last year.

Tatum would have been UA's only experience guard last year, but he tore three ligaments in his right

knee playing in a pickup game in April of 2002 and missed the entire 2003 season while rehabbing.

Blackmon, a former walk-on, was pressed into service last year and became Ferguson's back-up at point guard, seeing time in 13 games.



Jamar Blackmon

#### The Newcomers:

When Heath took the Arkansas job on March 28, 2002, he and his staff quickly recruited and signed Ferguson and Davis to fill UA's backcourt needs and they responded with solid seasons.

With an entire year to recruit for this season, Heath put together a class headed by a pair of high school All-Americans — Ronnie Brewer and Olu Famutimi, marking the first time since 1996 UA's recruiting class has included two prep All-Americans.

Brewer, a 6-7 guard from Fayetteville, is the son of former UA All-American Ron Brewer, who as part of the famed "Triplets" with Sidney Moncrief and Marvin Delph, led the Razorbacks to the 1978 Final Four. Brewer was a *Parade* All-American and a finalist for McDonald's All-American honors after averaging 26.8 points, 7.5 rebounds and 4.0 assists per game as a senior. He was rated the 47th-best senior in the nation by *Hoop Scoop* magazine.

Famutimi, a 6-5 guard/forward from Flint, Mich., earned McDonald's All-American honors after averaging 25.0 points and 14.0 rebounds a game. He was ranked as the third-best player at the adidas ABCD Camp and the seventh-best senior by *Hoop Scoop*. He is coming off a knee injury that cut short his senior season, but he should be fully



Point guard Eric Ferguson had 36 assists and 31 turnovers over the last 12 games last year after recording 55 assists with 77 turnovers through the first 16 contests.

#### **NOTING THE HOGS**

FRESHMEN FIGURES: Head coach Stan Heath's first Arkansas team was short on experience and production heading into last season. The 2003 Razorbacks returned combined averages of just 25.1 points and 16.8 rebounds a game from the 2002 season. The 2004 Hogs return 43.4 points and 17.3 rebounds from 2003 — 70.5 percent of the team's scoring and 45.5 percent of the rebounding.

Heath has his top three scorers back from last year in sophomores Jonathon Modica (11.5 ppg, 4.5 rpg), Eric Ferguson (10.9 ppg, 3.1 rpg) and Kendrick Davis (10.3 ppg, 2.0 rpg).

In fact, Modica, Ferguson, Davis, Wen Mukubu and Rashard Sullivan combined to score 1,033 of UA's 1,726 points for the year — 59.8 percent. Based on percentage of the team's total, that freshman class is the most productive at UA since freshmen became eligible in the 1970s. That group also claimed 393 of the team's 1,063 rebounds — 37.4 percent.

#### MODICA FINALIST FOR USA NATIONAL

**TEAM:** Sophomore Jonathon Modica was a finalist for the USA Basketball 19-and-under national team during the summer. The 2003 SEC All-Freshmen Team selection was one of 52 players invited to the tryouts. He made the cut from 52 to 16. Several other players were brought in for the final cut to 12 and Modica, who was also named to a national all-freshmen team selected by CollegeInsider.com, failed to earn a spot on the final roster.


#### Streaks Entering the Season

- Arkansas has sold out 334 consecutive regular-season home games (tickets sold) in Fayetteville. The last non-sellout was Dec. 4, 1976, when the Hogs beat Southern Colorado, 91-43, in front of a crowd only 100 short of Barnhill Arena's then-capacity of 6,200.
- Arkansas has made at least one three-point bucket in 487 consecutive games. UA made at least one three in every game it played in the 1990s. The last time the Hogs failed to hit a three was in the 99-92 victory at Texas on Jan. 7, 1989.
- Arkansas has won eight straight season openers. The last loss was a 104-80 setback to No. 3 Massachusetts in 1995.
- The Razorbacks have won 27 straight home openers (Fayetteville). The last loss was a 102-100 setback to Western Kentucky in 1974.
- UA has ranked in the top 15 nationally in average attendance 10 consecutive years since moving into Bud Walton Arena in 1994.





50



Billy Pharis sat out last year but will spend a lot of time on the floor this season

#### **NOTING THE HOGS**

TATUM RETURNS: Senior guard Charles Tatum makes his return this year after missing 2003 as a medical redshirt. Tatum, a three-year letterman, would have been the team's top returning and most experienced guard last year. but he tore three ligaments in his right knee playing a pickup game in April of 2002 and missed the entire '03 season while recovering. He averaged 8.8 points and 2.8 assists in four games against a club pro team and a local university in Cancun, Mexico, over Labor Day weekend.

**CRASHING THE BOARDS:** One of the most noticeable areas of improvement for the Razorbacks last year was rebounding. Head coach Stan Heath emphasized rebounding and the Hogs responded by leading the SEC in rebounds per game (38.0) and offensive rebounds per game (14.54). UA was third with a +5.5 rebounding margin. By comparison, in 2002, Arkansas was 11th in the league with 32.1 rebounds per game, 10th with 8.0 offensive rebounds per game and 12th with a -8.7 rebounding margin.

recovered for the start of practice.

The other newcomers are forward Vincent Hunter, senior transfer forward Billy Pharis, and freshmen walk-ons Preston Cranford and Nathan Lang.

Hunter hasn't received as much attention as Brewer and Famutimi, but he could make an immediate impact as well. The 6-10 forward averaged 15.0 points, 12.0 rebounds and 8.0 blocked shots a game last year at J.A. Fair High School in Little Rock, and was named the MVP of the Class 4A state tournament. He was rated the 103rd-best senior in the nation by Hoop Scoop.

"I have high expectations for the freshmen," Heath says. "I expect them to step in and help us right away. Like most freshmen, they will have some ups and downs. They will have some periods of learning when things will not be as fluent for them, however, the reason they chose Arkansas was because they felt they had the opportunity to step right in and help us. I really feel like they will accept that challenge and run with it."

While much is expected of the freshmen class, which includes the 6-7 Cranford who can drain threes, the surprise of the year could be Pharis. Although technically a newcomer, he sat out last year after transferring from SMU and was able to practice with the team. At 6-8, 230 pounds, he plays inside, but has nice range outside.

#### **Perimeter Players**

"We have players that feel comfortable getting the ball up the court and attacking people before the defense gets set," Heath says. "We'll work hard at that, at generating more offense out of our transition game. We also will be a team that handles the ball better and makes good decisions. We have more players that have good ball skills."

Ferguson established himself as the starter at point guard with a solid freshman season, but Tatum could challenge for the starter's role. Ferguson played 932 minutes last year, more than 200 more than the next closest player. Blackmon gained valuable experience last year and will come off the bench again this year.

Among the newcomers, Brewer is the most likely to see minutes running the offense.

"I feel good about our depth when you look at Eric Ferguson, Charles Tatum and Jamar Blackmon,"

Heath says. "There are three guys that can play the point, plus Kendrick Davis and Ronnie Brewer have the ball skills to play in that position, too," Heath says.

Davis earned 11 starts at shooting guard last year and is the most experienced at the position. Modica, who played a wing position last year, may slide up to the shooting guard spot. Brewer and Famutimi are also candidates for time at this spot. Cranford may also press for playing time.

Modica led the team in scoring last year and was second in rebounding, and he's had a very good off-season. He is one of several players to watch at the wing spot.

Jones is a better fit on the wing, especially with his three-point shooting, and will see time here, but he may also play the power forward spot. Mukubu, who missed the practices and games in Cancun while recovering from a torn quadriceps muscle, played well at the end of the season last year and will earn minutes here and at power forward.

Famutimi is a natural wing player and could start.



Junior Michael Jones is a 34.5 percent career three-point shooter.

#### **UA Freshman Production**

(Since freshmen became eligible in 1973-74)

Season 2003 (Kendrick Davis 289 Sullivan 68/89)	<b>Points</b> 1,033 pts/57 reb; Eri	% of Team Total .598 c Ferguson 305/86; Jonathon Mo	393	o of Team Total .374 n Mukubu 48/41; Rashard
<b>1996</b> (Pat Bradley 335 pts/6	1,231 67 reb; Derek H	.480 ood 246/200; Kareem Reid 426/10	461 1; Ali Thompson 9	.351 2/57; Marlon Toms 132/36)
2000 (Carl Baker 148 pts/14 Charles Tatum 101/18	· ·	.435 Idins 98/41; Dionisio Gomez 47/68	600 ; Joe Johnson 368	.518 /132; Alonzo Lane 269/138;

1,159 .404 .347 (Shawn Davis 23 pts/24 reb; Todd Day 425/129; Darrell Hawkins 67/60; Lee Mayberry 414/102; Oliver Miller 230/112)



Arkansas' freshmen (L to R): Nathan Lang, Preston Cranford, Ronnie Brewer, head coach Stan Heath, Vincent Hunter and Olu Famutimi

"We can put a bigger backcourt out there or go with more quickness because we have more flexibility in that area," Heath says. "When you look at a guy like Olu Famutimi, who comes here with high credentials, he's a guy who can score in a lot of different ways. He can knock down shots and play above the rim, and he's got a great mid-range game in pulling up and elevating over defenders. That position (three), along with Jonathon Modica and Wen Mukubu, who can also play on the perimeter, gives us a lot of depth and flexibility with guys who can do different things. Mike Jones is a guy we can play as a four on the front line or on the perimeter on the wing. He's one of the better three-point shooters on our team."

#### **Interior Players**

Sullivan is UA's most experienced inside player. He will see considerable time at power forward and/or center. Pharis should make a big impact inside as well.

"Rashard Sullivan came on at the end of the year for us," Heath says. "He started some games and was very good rebounding. Billy Pharis is an 'X' factor for us. He's a player that practiced with us during the year last year and was very effective, but

he hasn't played in two years. He has the skill level to be a guy who can score around the basket for us and shoot from the perimeter."

Jones will factor into the power forward rotation as well, as well as Mukubu and freshman Vincent Hunter.

"Where we lack a little bit is the rebounding area and in defense in the post where guys like Larry Satchell, Alonzo Lane and Dionisio Gomez were very effective," Heath says. "We need a guy like Vincent Hunter to give us strong minutes of defensive play. He's a great shot-blocker and runs the court, but he needs to gain some strength.

"A guy that could help us on the front line that hasn't played there before is Wen Mukubu. He's

bulked up and is about 215 pounds right now. He may be a little undersized to be a power forward, but he's strong enough and athletic enough that he can help us on the front line.

"Mike Jones is another player who could be in that mix as well."



Wen Mukubu

### ADDITIONAL QUOTES FROM HEAD COACH STAN HEATH

## Entering second season as UA head coach:

"I know my players. I know a little more about their history, what they've done and their level of commitment. The recruits coming in are guys that me and my staff have personally been involved with. We already know them and have a strong relationship that will get even better over time. This is still a challenging year because there's so much newness with this team. We have a lot of players who have just one year of experience and then there's another group of guys who don't have any experience, and then there are a couple of guys (Charles Tatum and Billy Pharis) who didn't play this past year. We're still getting to know each other and getting a feel for where we are."

#### **Rebounding:**

"Rebounding is a concern, but I feel like we can be good at rebounding. We will work hard to make sure that is not an area of weakness for us. We lost some players off our front line that were very good rebounders, had a nose for the ball and were athletic enough to pursue it and get it. We're counting on Billy, Rashard, Vincent and Wen to stabilize the rebounding area. Where we may make up some ground in that area is with some bigger guards on the court with Ronnie, Olu and Jonathon on the wing."

#### The freshmen:

"The good thing is we have some other guys who can play, so we don't have to totally rely on the freshmen. We're going to push them to try and reach their potential this season. The more we get out of them, the better season we will have."

#### The schedule:

"This is a good schedule for our team. Last year, our schedule was ranked No. 2 in the country and was a bit overwhelming. There's not much difference in this year's schedule, but this team and this schedule fit really well because we have more spacing between games and we have several very challenging non-conference games that will help prepare us for the SEC."

#### The SEC:

"The SEC is very, very strong. There are quite a few players who were maybe the second or third-best player on their teams who will move up and step into different roles this year. There are so many talented players that have been recruited onto rosters the last few years and now they have an opportunity to make a name for themselves. I do feel that we've closed the gap in the differential of talent, which will give us an opportunity to fight and be in the thick of everything. It's going to be a very competitive race and we just want to fight for our piece of the pie."

#### Arkansas' Most Recent High School All-Americans

Season 2004	<b>Players</b> Ronnie Brewer Olu Famutimi	<b>All-America Team</b> <i>Parade</i> McDonald's, <i>Parade</i>
1999	Jason Gilbert	McDonald's
1997	Glendon Alexander	McDonald's
1996	Derek Hood	McDonald's, Parade
	Kareem Reid	McDonald's
1994	Darnell Robinson	McDonald's
	Lee Wilson	Parade
1993	Corliss Williamson	McDonald's



Razorback outlook // Administration feati

# BUD

## England Has Seen Progress in 20 Years as Trainer

This season marks the 10-year anniversary of two of the biggest events in the history of Arkansas basketball — the 1994 national championship and the opening of Bud Walton Arena. It is also an anniversary for Dave England, who was a part of those and many other key moments in the program's history. In fact, England, who is in his 20th year as the head trainer for the basketball Razorbacks, has worked with Eddie Sutton, Nolan Richardson and now Stan Heath. He's seen the move from the Southwest Conference to the Southeastern; the move from Barnhill Arena to Bud Walton Arena; and he's taken care of players from Joe Kleine to Joe Johnson, Lee Mayberry to Lee Wilson and U.S. Reed to Kareem Reid.

"This has been the type of job where I've never minded coming to work the next morning and that's one of the goals I think everybody has as far as picking a profession," he says. "It really hasn't been a chore because I do love it."

Who could blame him? He's seen the Razorbacks go to the NCAA Tournament 15 times, reach the Final Four three times and make it to the championship game in 1994 and 1995.

Not bad highlights for a kid from Clarksville who thought the University of Arkansas was out of his league and who got involved in athletic training only because he didn't want to play junior high football.

"I had a coach when I was in the seventh grade ask me if I wanted to be a manager and trainer, and I didn't know what that was," England says. "I decided I didn't want to play football, so I said, 'Sure, I'll do it.'

"One of the coaches there had been a college trainer," he said. "He taught me how o tape an ankle."

When Don Dailey, who coached Corliss Williamson at Russellville High School, approached him in 1968 with the idea of becoming a trainer and manager, England had no idea it was the beginning of his professional career, which includes taking care of the medical needs of the basketball and baseball teams.

"I enjoyed doing it and then as I got a little bit older, I found out people actually got paid for doing it and that it was a job," he says. "I decided early on that was what I wanted to do. I love working with the athletes and the team aspect. I like getting a guy back after he's been injured. When an athlete gets injured, he's probably at his lowest point. When you get somebody back and he scores his first points or gets his first hit in baseball, that's one of the most gratifying aspects of being a trainer."

England also coordinates team travel, scheduling practices, monitoring the 20-hour a week practice limit and other responsibilities. He also keeps track of the medical bills and collecting players' insurance for the men's athletic department.

"Dave is awesome," Heath, UA's second-year head coach, says. "He takes a weight off our shoulders because in addition to being our trainer, he handles other responsibilities like travel, meals at hotels and he also deals with some equipment issues. He's a jack-of-all-trades.

"He's a guy I can lean on and say 'How was this done five years ago, 10 years ago or 15 years ago," Heath says. "He's been around three different head coaches now, and he's been around coaches who have had a tremendous amount of success and experience. I pick his brain for a lot of different things and I'm really thankful he's a part of our staff because he's helped with so much in a short amount of time."

Again, not bad, especially considering he almost didn't attend Arkansas. Following six years as a student trainer at Clarksville High, he weighed scholarship offers from Central Arkansas and College of the Ozarks when Jim Johnson, his high school coach, drove him to Fayetteville to meet Dean Weber, UA's director of athletic training for the last 31 years.

"We had always considered (UA) as Mecca, as being unattainable, but Dean asked me to come here to work and I came up here in the fall of 1974 to work as a student trainer with football," he says. "Everything I learned about athletic training came from Dean. It was a great learning experience and I've been up here 27 of the last 30 years."

"He's extremely thorough and organized," Weber says. "He's always done a great job, particularly in rehab. For both of us, there are certain things we know how to do, logistically, because we've been here so long. I think continuity and longevity in support groups lends itself to stability, and young people may not know it, but they like stability."

England worked with just football his first two years before getting involved with baseball, which led to his three-year stint away from the university. As a football student trainer, he worked the 1976 Cotton Bowl, 1978 Orange Bowl and 1980 Hall of Fame Bowl, but he also went to the 1979 College World Series where Norm DeBriyn's Razorbacks finished second. He went to the College World Series with the Hogs again in 1985 and '87.

A first baseman growing up, although England says his baseball career was "nothing to speak of," his three years working with DeBriyn led to his first full-time position, a trainer in the St. Louis Cardinals baseball organization.

"The thing about working with the Cardinals, and I was 23 or 24 at the time, is I left here as a graduate assistant, but in the minor leagues, you're the only guy around," he says. "That's something that really enhanced my athletic training career — the fact that I had to make all the decisions. We had to communicate with the big club, but I was the only one there so I had to make the decisions and solve problems myself. That was great and I wouldn't give anything for those three years. Besides being fun, enjoying baseball and becoming a better athletic trainer, the stories are just unbelievable. Everybody knows the movie "Bull Durham." I lived "Bull Durham" for three years and I loved it."



Dave England is in his 20th year as Arkansas' basketball trainer

He had the chance to return to Arkansas in 1984 as the head basketball and baseball trainer, and jumped at the opportunity, even though he had never worked with basketball.

"When we had that full-time position open up, there was no question who I wanted to bring in," Weber says. "He was that impressive as a student. Dave can work any sport. Back when he was a student, we worked everything."

"Every sport has it's own uniqueness and nuances, and you learn to deal with it," England says. "With baseball you have more shoulder injuries. Basketball kind of runs the gamut, but you mainly have knee and ankle injuries. I worked 15 to 20 years in football, if you count student trainer years, and you see everything in football. Each athlete is a little different. You have to learn an athlete's personality and treat that, too. Some guys you can push really hard and some you have to pull back on. It's the same with coaching or anything else. That just comes with experience."

In basketball, England says the most common injuries are foot, ankle and knee. A knee injury is what a basketball player most wants to avoid, but since England has been in the business, recovery times are much quicker.

"The equipment has gotten better so a lot of injuries are being prevented," he says. "The biggest thing is the advancement in the medical field itself. When I first became a trainer, there wasn't arthoscopic surgery. The surgical techniques have advanced so much so that someone with an (anterior cruciate ligament) injury can come back. Lots of folks didn't come back

from those in the past because we didn't have those surgical techniques to repair things. Today, an athlete can have arthoscopic surgery and be back in a week or two weeks where in the past it was always a six- to eight-week injury, or longer."

In the past, surgery consisted of making an incision in the leg, which damaged tissue and required a longer recovery time. Arthoscopic surgery is a procedure that makes three or four puncture wounds, which do not damage the tissue. Many minor procedures, such as torn cartilage or cleaning out loose bodies, can be done through a scope, allowing athletes to return quicker.

That was no consolation to senior point guard Charles Tatum last year. In April of 2002, he tore three ligaments and one cartilage in his right knee playing in a pickup game and suffered what England calls the "worst knee injury" he's seen. Although he missed the entire 2003 season and endured a 12-month recovery period, Tatum is back this year and thankful England supervised his recovery.

"I would not have wanted to go through my rehab with anyone else," Tatum says. "He not only pushed me, hard, but he kept me motivated. I nicknamed him the 'Dungeon Master.' Some days I would walk in and I could see his eyes glowing red and he would ask me if I was ready. He kept me thinking I could accomplish it, even though in the back of his mind he knew I only had a 10 or 15 percent chance of coming back. He rehabbed me like I was going to be back in a short time. Without Dave's motivation and influence, there's no way I would be back."

While medical advances and improved equipment have impacted the game over the years, that's not the only change England has seen.

"In the last 20 years, basketball has become more of a year-round sport," the 2000 Arkansas Athletic Trainers' Association Trainer of the Year says. "Some of that is because the NCAA allows you to have individual workouts in the spring and fall, but basketball players are working out with weights a lot more than they used to and they're doing more conditioning. In the past, they would just play pickup games. I see them working in the off-season a lot harder — getting bigger, faster and stronger."

In the last 20 years, he's also seen many of the most memorable moments in school history. "Number one, of course, is winning the national championship," he says. "When you grow up watching that and hearing 'One Shining Moment,' you always want to be a part of that. Going back to the championship game the next year was one of the biggest feats because we had all the pressure on us and it really wasn't a fun year for the players. That was a huge accomplishment."


Other key memories and moments include the dedication of Bud Walton Arena on Dec. 2, 1994, when UA beat Missouri, 120-68; going to the Final Four in 1990, 1994 and '95; the Southwest Conference tournaments in Dallas "when there would be 14,000 Hog fans down there;" going to LSU "when they had Shaq (O'Neal) and beating them (101-90) when Todd (Day) dropped 43 on them;" going into Rupp Arena at Kentucky and winning "our first two times up there" (1992 and '94); and beating No. 6 Kentucky and No. 2 Auburn in the same week (in 1999) when "Walton Arena was just unbelievable."

All of those events occurred during the Richardson era, but England envisions some of those events repeating themselves.

"It's really good when you get in on the start of an era," he says. "When Nolan was here, we struggled the first year and then started getting better every year. We went to the NIT the second year and then started the string of nine straight NCAAs in a row. It was great working for Nolan. And now to start off again with a young, energetic coach like Stan, it's the same thing watching the program being built up. Eerily, it looks like the two eras are going to mirror one another because we struggled the first year with Stan but I really see us just getting better and taking off. There are a lot of similarities."

Sounds like he's ready to sign up for another 20 years.





**UNIVERSITY ADMINISTRATION 54** 

ATHLETIC DIRECTOR FRANK BROYLES 54

ATHLETIC ADMINISTRATION 55

THE RAZORBACK FOUNDATION 62







# **UA ADMINISTRATION AND STAFF**



# **DR. JOHN A. WHITE** Chancellor

**O**n July 1, 1997, Dr. John A. White became chancellor of the University of Arkansas, its 20th leader. Since that time, he has forged an ambitious agenda for the University of Arkansas to emerge as a nationally competitive, student-centered research university serving Arkansas and the world.

Perhaps the biggest step in reaching that goal occurred in April of 2002 when White, the President of the Southeastern Conference and a

member of the NCAA Division I Board of Directors and Executive Committee, announced a \$300 million gift from the Walton Family Foundation, the largest single gift to a U.S. public university in history. The gift is being used to establish and endow an undergraduate honors college and endow the graduate school.

Another goal is to increase the size and quality of the student body. Total enrollment has increased from 14,384 in 1997 to 16,449 in 2003. In terms of quality, the 1998 freshman class was one of the largest, and based on standardized test scores and high school grade point averages, was, at the time, the best in school history. Each class since has equaled or surpassed the 1998 class.

White has increased the number of students who receive Chancellor's Scholarships; and is continuing efforts to increase the diversity of the university's faculty, staff and student body; increase private gift support; and increase federal and state support.

Prior to joining the faculty of the University of Arkansas, White was dean of engineering at Georgia Institute of Technology, which he joined in 1975. From 1988 to 1991, he served in Washington, D.C., as assistant director for engineering and acting deputy director at the National Science Foundation.

White is a graduate of the University of Arkansas (BSIE), Virginia Tech (MSIE) and The Ohio State University (PhD). He received honorary doctorates from the Katholieke University of Leuven in Belgium and George Washington University.

In 2000, President Bill Clinton appointed Dr. White to a second six-year term on the National Science Board. Dr. White is a member of the National Academy of Engineering, president of the Malcolm Baldrige National Quality Award Foundation, past president of the National Consortium for Graduate Degrees for Minorities in Engineering and Science, Inc., past-chairman of the American Association of Engineering Societies, and past president of the Institute of Industrial Engineers. He is a member of the Board of Directors for Eastman Chemical Company, JB Hunt Transport Systems, Inc., Logility, Inc., Motorola, Inc., and Russell Corporation.

White is married to Mary Elizabeth Quarles White and they have a daughter, a son, three granddaughters and a grandson.



# **HOWARD W. BRILL**Faculty Athletic Representative

In his ninth year as the University of Arkansas' faculty representative for athletics is Howard W. Brill. A law professor at UA, Brill has been a member of the university's faculty since 1975.

As faculty representative, Brill plays an integral role in the athletic department's interaction with conference and NCAA rules and regulations. He is the school's liaison between the faculty and the athletic department, and assists the athletic department

in compliance matters. He is also the university's certifying official for student-athletes. He previously served as a member of the university's Faculty Athletics Committee from 1991-94 and was on a special committee to implement the SEC's Gender Equity Policy in the spring of 1994.

Brill is a 1965 graduate of Duke University and earned his law degree from the University of Florida in 1970. He received his master's of law degree in 1979 from the University of Illinois. A widely published author, Brill has written two books and

numerous law review articles, and has received numerous awards honoring his teaching skills. He is licensed to practice law in Arkansas, Florida and Illinois, and is a member of the Professional Ethics and Grievances Committee of the Arkansas Bar Association and the Arkansas Judicial Ethics Advisory Committee. He is the first Vincent Foster Professor of Legal Ethics and Professional Responsibility, and has served as a Special Justice of the Arkansas Supreme Court. He is a past member of the Governor's Code of Ethics Commission and the Arkansas Improvement District Commission of the General Assembly of Arkansas.

Active in community service, Brill has served as chairman of the City of Fayetteville's Civil Service Commission, has coached youth soccer and basketball, and is a Sunday School teacher. He and his wife Katherine have three children, Christian, Elizabeth and Andrew.



# FRANK BROYLES Athletic Director

For nearly five decades, University of Arkansas Athletic Director Frank Broyles has helped define the standard of excellence in intercollegiate athletics. Broyles is a legendary coach, nationally respected athletic administrator and tireless goodwill ambassador for his university and state whose influence continues to shape the Razorback program, as well as impact the vast collegiate athletic landscape. Now in his 47th year with UA and his 31st year

as athletic director, Broyles is as synonymous with the UA athletic program as the Hog on the side of the football helmet or even the very nickname, Razorbacks. In June 2003, Broyles was given a five-year contract extension providing him an opportunity to serve the UA for more than a half century. His intensely competitive spirit, boundless enthusiasm and love for Arkansas has inspired him to build an athletic program that is on the cutting edge in the ever-changing world of collegiate athletics.

There is little doubt Broyles has had a more positive impact on athletics in Arkansas than any other person in the history of the state. The *Arkansas Democrat-Gazette* confirmed his status when it named him the most influential figure in athletics in the state during the 20th Century. On July 1, 2003, he took over as the chairman of the UA's Campaign for the 21st Century. The ambitious campaign is seeking to raise \$900 million for the university. A recipient of nearly every award and accolade associated with college athletics, Broyles prefers to focus his attention on the future of the Razorback program rather than dwell on the impressive accomplishments of the past. It is that forward-thinking style that has allowed Broyles to excel in every aspect of leadership. Perhaps his greatest contribution to the Razorback program is his knack for hiring quality head coaches and surrounding them with the tools and facilities they need to compete at the highest level.

In order to have a successful program it is essential to assemble a solid staff. Broyles has a history of picking the right head coaches and administrators. UA football coach Houston Nutt has led the Razorback football team to five straight bowl games and has revived the passion of football fans across the state. John McDonnell is the most successful collegiate coach in history, with 38 national championships in cross country, indoor and outdoor track. Robert Cox is entering his 16th season as the coach of Arkansas' tradition-rich tennis program.

Although blessed with a stable of quality tenured coaches, Broyles has recently re-exhibited his ability to land some of the nation's top up and coming coaches in the last two years. Stan Heath was a rising star in the collegiate basketball coaching world after leading Kent State to an improbable run to the NCAA Tournament's Elite Eight. By the time the 2002 Final Four was underway the next weekend, Heath was donning an Arkansas sweater vest. Not long after legendary baseball coach Norm DeBriyn stepped down, Broyles hired Dave Van Horn. The former Razorback player and graduate assistant led Nebraska to back-to-back College World Series appearances before returning to Fayetteville. The UA golf program is once again on track after Broyles lured former UA golfer Mike Ketcham back to his alma mater.

The Arkansas AD knows facilities influence recruiting, which is the lifeblood of

any program. Broyles has made sure Arkansas has facilities second to none.

A past Division I chairman of the National Association of Collegiate Directors of Athletics (NACDA) and a member of that organization's executive committee, Broyles showed incredible vision when he steered the Razorbacks into the Southeastern Conference in August of 1990.

In its first 12 years in the nation's top league, Arkansas has won 26 national championships and 37 SEC titles. No other league school has won more than six national crowns in men's athletics during that span.

Years ago, Broyles saw a state with only one major athletic program and envisioned the potential of a budding Razorback program in Arkansas. Following a year as the head football coach at Missouri, he came to Arkansas in December of 1957 and united the state behind the Hogs as they became one of the dominant college football powers of the 1960s.

One of six initial inductees into the UA Sports Hall of Honor and a 1983 inductee into the College Football Hall of Fame, Broyles is a long-time member of the Arkansas State Sports Hall of Fame and was chosen by the Southwest Marketing Association as the 1988 Outstanding Marketer of the Year. He was recently honored by the Atlanta Council of the Boy Scouts of America (Bobby Jones Award), the Arkansas Rotarians (Paul Harris Fellowship), Arkansas High School Coaches Association (Distinguished Service Award) and Arkansas Governor Mike Huckabee in a joint venture with Little Rock's KARK-TV (Distinguished Citizen Award).

For his efforts as head coach, assistant coach and player, he has been named to the Orange Bowl, Gator Bowl and Cotton Bowl halls of fame.

Born Dec. 26, 1924, Broyles and his wife of 57 years, Barbara, have four sons, Jack, Hank, Dan and Tommy; and twin daughters, Betsy and Linda. They have 17 grandchildren: Lex, Ivan, Iris, Taylor, Madison, Molly, India, Jacob, Allison, Delaney, Jordan, Franklin, Carmen, Ramey, Whitney, Barbara and Thomas Michael Jr.



# **DERRICK GRAGG**Senior Associate Athletic Director

**D** errick Gragg was promoted to senior associate athletic director this year after serving his first three years as associate athletic director & director of compliance. Gragg oversees several internal and external functions, including the athletic marketing and sports information departments, Arkansas' spring sports programs, including track and field, baseball, golf and tennis, as well as the strength and conditioning program. He will also oversee the department's

compliance coordinator and spirit squads coordinator. In addition to his duties, Gragg serves on several university committees as the departmental representative.

During his career, Gragg has published several articles and editorials on intercollegiate athletics as well as a nationwide study on sports-related gambling. He will serve a third year on both the NCAA's Minority Opportunities & Interests Committee and the University of Arkansas Black Alumni Society Board of Directors.

A former collegiate wide receiver, Gragg lettered four years at Vanderbilt while earning his degree. He graduated with a bachelor's in human development in 1992 and was a member of the Southeastern Conference Academic Honor Roll during his senior year.

Gragg served from 1993-95 as an academic counselor at his alma mater before adding the title of director of student life in his final year at Vanderbilt. In his time with the Commodores, he coordinated student life and support programs as well as supervised the academic counseling programs for student-athletes.

In 1995, Gragg was named director of compliance & operations at the University of Missouri. During his two years in Columbia, he was the game event manager for Olympic sports programs and served on the Big 12 Compliance Coordinators Group during his last year as compliance coordinator at the university.

Named assistant athletic director for compliance at Michigan in 1997, Gragg spent three years overseeing the UM compliance department. While serving in Ann Arbor, Gragg earned his master's degree in sports administration from Wayne State University (WSU). He also served on the faculty at WSU, teaching intercollegiate sport administration and sports marketing classes. Gragg has finished coursework for a doctorate of education at UA and needs only to complete his dissertation to earn the degree.

He is a member of the North American Society for the Sociology of Sport

(NASSS), the National Association of Collegiate Directors of Athletics (NACDA) and the Black Coaches Association (BCA).

Gragg and his wife, Sanya, have a daughter, DeSha, nine, and two sons, Avery, six, and Phillip-Raymond, two.



# **BILL GRAY**Executive Associate Athletic Director

overseeing many facets of the athletic department is former Razorback standout Bill Gray, who is now in his 16th year as associate athletic director and his first as the executive associate AD. He supervises event management, football and basketball scheduling, and postseason football and basketball.

Gray, in his 20th year at Arkansas, joined the Razorbacks as recruiting coordinator in 1984. He

served in that capacity for four years before moving into full-time administration.

He is involved in capital improvement, scheduling and football and basketball game management. As recruiting coordinator, he helped build the Razorback Belle program. He was also instrumental in the creation of the Razorback Hall of Honor, now in its 14th year. He was chairman of the committee in charge of the details of Arkansas' football centennial celebration.

Gray lettered three years each in football and baseball at Arkansas while being a captain of the 1964 national championship team. He played quarterback and defensive back, and played in one Cotton Bowl and one Sugar Bowl during his career. His 68-yard toss to Jerry Lamb in the 1963 Sugar Bowl is still a school record for longest pass completion in a bowl game.

After his college career, he played professional baseball for a year in the Minnesota Twins organization, then served as a graduate assistant football coach under Frank Broyles at Arkansas for a year. He then spent four seasons as a defensive backfield coach for the Oklahoma Sooners.

He left coaching and was in the restaurant business for 12 years in Little Rock. He then served three years as business administrator for Baptist churches in Wichita, Kan., and Shreveport, La., before returning to Arkansas.

A 1966 graduate of Arkansas with a degree in business administration, Gray and his wife Peggy have four children, Ken, Mike, Kristi and Carrie, and three grand-children, John, Carley and Jacob.



# **TOM DORRE**Associate Athletic Director for Business Affairs

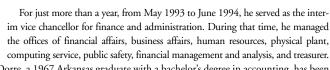
Tom Dorre is entering his second year as associate athletic director for business affairs, but he is in his 37th year at the University of Arkansas. Dorre joined the athletic department on Aug. 22, 2002.

In his current position, Dorre oversees business operations, including budgeting and accounting, ticketing, contracts, travel and purchasing.

Dorre spent the previous 15 years as the associate vice chancellor for finance. In that role over his last five years, he was responsible for UA's tax compliance office and managed the in-house software development team that created and implemented the university's business and administrative strategic information system. The system included applications for budgeting, general ledger, procurement, accounts payable, position control, departmental accounting, payroll, personnel and electronic approval that met Y2K requirements and eliminated redundant data entry and the use of paper forms.

From 1987-97, Dorre, who earned an MBA from the university in 1980, managed the budget and financial affairs offices, which included all general ledger accounting functions as well as grant and contract compliance, plant and property reporting and compliance, external financial reporting, external audit compliance, and IRS compliance and reporting.





Dorre, a 1967 Arkansas graduate with a bachelor's degree in accounting, has been at the university in various positions since he graduated.

He began his career as a controllers officer, a position he held from 1967-75. From 1975-81, he was UA's budget director. He worked as associate vice chancellor for administration from 1981 until becoming vice chancellor for finance in 1987.

Dorre is currently on UA's Survey Research Center Policy Board, and in the past has served on the athletic and financial advisory committees, the Student Fee Review Board and the Vice Chancellor for Finance and Administration Search Committee. He has also served two terms on the board of directors of the Economic Opportunity Agency of Washington County, Inc., among others.

Dorre and his wife Connie have one daughter, Kristy, and two grandchildren.



#### **JERRY PUFALL Associate Athletic Director for Facilities**

ollowing two years as an assistant athletic director, Jerry Pufall is now in his second year as associate AD for facilities. In his 10th year overall with the Razorbacks, he has served as an administrative assistant to baseball and director of special projects since joining the athletic department in the fall of 1994.

Pufall oversees the operation of Razorback facilities, including scheduling, upkeep, maintenance and long-range planning for Baum Stadium, Bud Walton

Arena, Donald W. Reynolds Razorback Stadium, Randal Tyson Track Center, Willard and Pat Walker Pavilion, Dills Indoor Tennis Center, John McDonnell Field and Razorback Cross Country Course.

In addition to his responsibility for facilities, Pufall supervises all technology related areas for the athletic department, including networking, game day operations, scoreboards, sound systems, video boards, laser systems and kiosk video displays in the Jerry Jones/Jim Lindsey and Tommy Boyer Hall of Champions museums.

Under his direction, the athletic department installed a full color laser system in Bud Walton Arena, the only permanent laser system installed in a collegiate basketball arena. The one-of-a-kind system is used for pre-game player introductions and halftime performances.

During the fall of 2000, the athletic department installed the largest LED video display in any sports venue in the world at Donald W. Reynolds Razorback Stadium. The project, spearheaded by Pufall, brings state of the art video entertainment, game action and instant replays to Razorback fans before, during and after games.

Prior to joining the Razorbacks, Pufall served 17 years as the baseball coach, computer science and math instructor at Spooner (Wis.) High School, except for one year when he was a graduate assistant at UA for Norm DeBriyn. That one year, 1987, the Razorbacks advanced to the College World Series.

The Ashland, Wis., native returned to Arkansas in 1994 as an administrative assistant to baseball, overseeing the construction of Baum Stadium at George Cole Field.

A four-sport letterman and an all-conference quarterback and pitcher at Ashland High School, he enjoyed a four-year career at Northland College.

He and his wife, Judy, have two daughters, Julie and Jodie.



#### PAUL KIRKPATRICK **Assistant Athletic Director for Student Life and Academic Support**

n his second stint at the University of Arkansas, Paul Kirkpatrick is in his 10th year as the director of student life and academic support. In his previous stint, he was an academic counselor and dorm manager for the athletic department for three years.

His duties include overseeing the Office of Student Life and Academic Support system as well as serving as a staff liaison with the academic community.

Kirkpatrick also spent a year as compliance coordinator and academic coordinator at the University of Nevada-Reno.

He first came to Arkansas in the fall of 1985 to attend graduate school. He served two and a half years as hall manager at Bud Walton Hall, the athletic dorm, and three years in Arkansas' academic-athletic support system.

Born June 30, 1954, at Texarkana, Ark., Kirkpatrick graduated from Magnolia High School in 1972. He was an all-district football player and also earned letters in basketball and track.

He earned a football scholarship at Southern Arkansas and graduated with a degree in political science in 1976. He then served as a captain in the Army for six years, spending the last five years as a helicopter pilot.

Kirkpatrick went into investment banking before deciding to enroll at Arkansas. He had done additional graduate work in human resources management at Pepperdine while in the Army.

He and his wife, Lisa, have a blended family of four children, Erin, Rachel, Amanda Arnold and Ryan Arnold. He is also the proud grandfather of Blake Andrew Wilson and Elijah Aron Helf.



#### **MATT SHANKLIN Assistant Athletic Director** for Marketing and Licensing

n the high profile world where name recognition is everything, selling the Razorbacks and making sure the public is aware of the Razorbacks is the job of Assistant Athletic Director for Marketing and Licensing Matt Shanklin.

In his 14th year after joining the Razorback staff from East Carolina University, Shanklin is in charge of all departmental promotions, corporate

sponsorships, signage sales and handles all advertising sales for Razorback game programs. He serves as game coordinator for football and basketball, and is game manager for all home baseball games. Shanklin also coordinates and sells the Houston Nutt and Stan Heath television shows.

He coordinates advertising on the athletic department web site, Hogwired.com. Shanklin oversaw a redesign of the site and the addition of Arkansas National Bank as the site's title sponsor in the last three years.

He also works closely with the football and basketball radio and television networks. Shanklin was instrumental in establishing the school's first baseball radio network in 1992, one of the nation's largest. He is responsible for overseeing all football pregame activities, including The Trough. Shanklin spearheaded the "Nuttin' But Fun" logo campaign for the 1999 and 2000 Razorback football seasons. He was also instrumental in developing the Hogpen, a tailgating area for fans at Baum Stadium.

In September 1998, Shanklin became the university's licensing coordinator. His duties include coordination of all apparel, promotional and novelty licensing. Since taking over licensing duties, revenues in that area have increased annually under his direction. In the summer of 2001, Shanklin oversaw the development and implementation of new Razorback logos. Since the launch of the new logos, licensing revenues have increased more than 40 percent.

In 2000, Shanklin secured an exclusive telecommunications sponsorship with SBC/Cingular Wireless that provides Donald W. Reynolds Razorback Stadium with the largest video board of any sports venue in the world. Shanklin also coordinates sales and programming of the videoboard and scoreboards in the stadium.

Shanklin was assistant marketing director at East Carolina University for a year before coming to Arkansas. He had served as an intern at Arkansas for five months before joining the ECU staff.

A 1984 graduate of South Mecklenburg (N.C.) High School in Charlotte, N.C., where he lettered in baseball and soccer, Shanklin earned his degree in communications from North Carolina-Wilmington in 1988.

A graduate of Ohio University's highly respected sports administration program, Shanklin earned a master's degree in that program in the fall of 1989.

An avid golfer, Shanklin married the former Missy Emmerson of Jacksonville, Texas, on March 22. She has a daughter, Jordan, eight, and is the director of Pagnozzi Charities, which benefits Razorback baseball and area youth sport scholarship programs.



# **KEVIN TRAINOR**Assistant Athletic Director for Sports Information

n his ninth year with the Razorbacks and his first as assistant athletic director for sports information is Kevin Trainor. Trainor, who is in his fourth year heading UA's sports information office, joined the Razorbacks in July of 1995 and served three years as assistant director before being promoted to associate in 1998 and to the sports information director's post in 2000.

As an assistant athletic director and SID, Trainor oversees the media and public relations effort for Arkansas' eight men's sports locally, regionally and nationally. He is also responsible for developing and implementing public relations strategies for the athletic department including the creation of the Razorback Image Enhancement Committee. The primary media contact for the Razorback football program, his responsibilities include coordinating media requests for head coach Houston Nutt, the UA assistant football coaching staff and football student-athletes.

Trainor coordinates the day-to-day operation of the sports information department as well as game-day management for football. He also oversees administrative matters, including the production of media guides, game programs and management of the department's web site, Hogwired.com.

In his role as associate SID, Trainor worked closely with football and served as the primary contact for the 2000 SEC Tournament champion Arkansas basketball squad. His duties also included editing the basketball game program and coordinating game-day media operations for football and basketball, including statistical crews in both sports. He also served as the color analyst on the Razorback Baseball Radio Network for five years.

In his previous three seasons, Trainor was the media relations point man for Arkansas' nationally ranked tennis and baseball programs. He also served as the department's coordinator for printing.

Before joining the Razorbacks full-time, Trainor served a year internship with the Southeastern Conference Media Relations Office where he assisted in coordinating publicity for 11 of the conference's 19 sports.

Trainor served a four-year stint as a student in the UA publicity office before graduating in 1994 with a bachelor's degree in broadcast journalism. While a student assistant with the Razorbacks, Trainor served as the swimming and diving contact for three years and was part of the media relations team which handled the 1994 national champion Arkansas basketball team at the Final Four in Charlotte. He also served as publicity coordinator for the 1992 National Baseball Congress World Series in Wichita, Kan.

His collegiate experience includes 25 conference championships and he served as the assistant media coordinator for the 1995 SEC Women's Basketball Tournament. He has worked on the event management staffs of 10 Cotton Bowl games and the 1995 USF&G Sugar Bowl.

He is a member of the College Sports Information Directors of America (CoSIDA), the Football Writers Association of America (FWAA) and the U.S. Basketball Writers Association of America (USBWAA).

Trainor also serves on the UA Journalism Alumni Association's Board of Directors.

Trainor and his wife, the former Ruth Whitehead, reside in Fayetteville and are the parents of Emma, two. The Fredonia, Kan., native is the brother of former Arkansas All-American placekicker Kendall Trainor.



# **TONI BARGER**Television Show Coordinator / Walton Arena Assistant Manager

Toni Barger is in her third year as a full-time staff member, but she worked a year and a half in the athletic department as a graduate assistant prior to becoming the assistant manager of Bud Walton Arena.

As assistant manager she serves as the primary on-site contact person for the arena and is responsible for scheduling all arena events and activities in coordination with the athletic department and outside users. Her guest relations responsibilities include responding to the needs of the 35 basketball suite holders, season ticket holders, campus and community usage requests and providing guided tours for local and regional groups.

In addition to her arena duties, the Jacksonville, Ark., native serves as the coordinator for "The Stan Heath Show" and "The Houston Nutt Show." As coordinator, she secures and maintains sponsorships, oversees the production of advertising, and plans and supervises hospitality events thoughout the seasons.

Barger earned her bachelor's in communication and political science from Arkansas in 2000.

Born, April 27, 1978, Barger, a former Razorback Belle, was an honor graduate of Jacksonville High School.



# BART BYRD Academic Coordinator

**B** art Byrd is beginning his first full year as an academic coordinator at Arkansas, but he is going into his second season working with the football team after joining the staff on Nov. 4, 2002.

In addition to football, he also works with the golf and tennis teams, assists in on-campus recruiting and works with members of the faculty.

He joined the UA staff after spending the previous four years as the Director of the Neill Morris

Learning Center for Student-Athletes at Baylor University. In 2000, he was recognized for his efforts as the recipient of the Big XII Bravo Award for Outstanding Faculty/Staff Member. Before going to Baylor, he was an assistant baseball and football coach at Waco High School for one year and the head baseball coach and ninth-grade football coach at Trinity High School the year before.

A 1992 graduate of Ouachita Baptist University, he was a four-year letterman in baseball. The Duncanville, Texas, native is married to Kelly and earned his master's in 1994 from Henderson State.



# **TIM CHENEY**Equipment Manager

The Razorbacks could not play a game without uniforms and pads, and Tim Cheney has made sure Arkansas' equipment was where it was supposed to be when it was supposed to be there for 13 years.

Entering his 14th year as equipment manager, he is in charge of handling all aspects of Arkansas' equipment, including distribution to athletes, repair and ordering as well as laundering. Long after the Hogs have left practice, Cheney and his staff are

making sure everything is clean for the following day's workout.

Cheney was around the Razorback program long before he became equipment manager. He worked four years as a student trainer for Dean Weber, working all four seasons with football as well as a year with baseball. He became an assistant in the equipment room before assuming his current position in 1990.

He has worked numerous bowl games at Arkansas, including four Cotton bowls, the Orange Bowl, the Florida Citrus Bowl, the Holiday Bowl, two Liberty bowls, the CarQuest Bowl, the Independence Bowl, the Music City Bowl and the Las Vegas Bowl.

Born May 26, 1966, Cheney was a student athletic trainer at Pine Bluff White Hall High School for three years before graduating in the spring of 1984. He and his wife, Tracey, have one daughter, Tye, eight, and one son, Tripp, four.







# ANDY COMMER Video Coordinator

n his seventh year with the Razorbacks is Andy Commer, who has 14 years of experience as video coordinator plus two years of experience in the NFL.

Commer came to Arkansas in May of 1997 after serving in the same capacity for two seasons at Ole Miss and for six seasons at Mississippi State.

A native of Pine Bluff, Commer earned his bachelor's degree in communication from Arkansas State in 1987. He received a master's degree in athletic administration

from Mississippi State in May of 1996.

Prior to his tenure at Mississippi State, Commer served two years as assistant video coordinator with the Atlanta Falcons of the NFL. He was a student filmer and student athletic trainer while earning his degree from Arkansas State.

Born July 16, 1964, Commer enjoys fishing and running. He and his wife, Amy, have two sons, Jacob, four, and Will, one.



# **DON DECKER**Head Strength and Conditioning Coach

**D** on Decker is in his 11th year as a member of the Razorback staff and his sixth year as head strength and conditioning coach. He served as assistant strength and conditioning coach five years before being elevated to his current position.

Football is his No. 1 responsibility, but Decker oversees strength and conditioning for all men's sports. He was in charge of the basketball weight program for eight years and still supervises the

hoops program. He has also been in charge of baseball.

During his tenure with the Razorbacks, Decker has been to the Final Four twice, including 1994 when the Hogs won the national championship. He also worked with the 1995 and 2002 football squads that won SEC Western Division titles. In his first year as head strength and conditioning coach, 1998, the Razorbacks won a share of the SEC Western Division title and played in the Florida Citrus Bowl on New Year's Day. The Razorback baseball team won the Southeastern Conference regular season crown in 1999. In his second year at the helm, Arkansas defeated Texas in the 2000 Southwestern Cotton Bowl Classic while the 2000 club played in the Las Vegas Bowl, the 2001 team played in the 2002 Cotton Bowl and last year's squad played in the Music City Bowl.

He came to Arkansas from Kent State where he was head strength coach for football during the 1991 and 1992 seasons. Before going to Kent he was a graduate assistant in the weight room at Arkansas. He worked with the 1989 football Razorbacks, who won the Southwest Conference crown and played in the Cotton Bowl. He earned a master's degree in exercise science from Arkansas in 1991 before leaving for Kent.

Decker was a high school football standout at Perry High School in Masillon, Ohio, where he graduated in 1984. He went to Evangel College where he was all-district, all-conference and an honorable mention All-American at quarterback. He received his degree in physical education from Evangel in 1988.

The 37-year-old Decker and his wife, Stacey, have been married 14 years.



# **ROBBY EDWARDS**Associate Sports Information Director

R obby Edwards is entering his fourth year with the Razorbacks as associate sports information director.

Edwards coordinates game and media operations for basketball, edits the basketball game program, assists with football, supervises football press box operations and tennis, and helps maintain the athletic department web site, Hogwired.com. He also supervises UA's student

staff, assists in the coordination of photography and serves on the Razorback Image Enhancement Committee.

Joining the staff just prior to the start of basketball practice in October of 2000, Edwards spent 10 years, five as an assistant and five as the SID, at Louisiana-Monroe, formerly Northeast Louisiana University.

As SID, Edwards handled all publicity for football and men's basketball while overseeing a 17-sport athletic department. His appointment to SID coincided with the school's elevation from I-AA football status to I-A in 1994.

Before moving to Fayetteville, he spent just under two years as the executive/financial communication coordinator at CenturyTel, Inc., a telecommunications company headquartered in Monroe, La. He wrote copy for and assisted in the production of the company's annual report and three employee publications, helped coordinate the release of earnings and quarterly reports, served on the acquisition and Y2K teams, and helped coordinate the shareholder's meeting.

Edwards worked the 1993 men's Final Four in New Orleans and supervised the stat crew at the Independence Bowl from 1992 to 1997. His media guides and game programs have earned awards from the College Sports Information Directors of America and the Louisiana Sports Writers Association. He is a member of CoSIDA, the Basketball Writers Association of America and the Football Writers Association of America.

The Pearl, Miss., native worked as a graduate assistant for two years in the SID office at ULM before spending a year as a sports writer at the Lake Charles (La.) American Press.

A 1986 graduate of Southern Mississippi with a bachelor's in journalism, he received his master's in communication from ULM in 1988.

Edwards is married to Apryl, a Springdale High School English teacher, and they have three girls, Aubrey, seven, Cara, six, and Josie, two.



# CANDY ERBE Career Development Coordinator

Candy Erbe is in her sixth year as career development coordinator. Her responsibilities include the career development program, which assists student-athletes in exploring career options, choosing a major, gathering information about professional opportunities within their selected major and securing summer internships.

She coordinates workshops on resume writing, interview skills and business etiquette. She also

assists student-athletes in their employment search after graduation. Erbe is responsible for the Razorback Career Connection program, which utilizes a network of former Razorbacks and other community members to provide information and employment opportunities to Razorback student-athletes.

Before joining the Athletic Department in October 1997, Erbe served as a cooperative education program coordinator in Career Services where she worked with the College of Business Administration. Prior to that, she was an instructor in the Department of Vocational Education in the College of Education at the University of Arkansas.

Erbe earned her bachelor's degree in university studies from the University of New Mexico. She earned a master's, specialist and doctoral degree in vocational education from the University of Arkansas.

Erbe has two grown sons. Chris and his wife, Karla, live in Fayetteville, as does her other son, Jonathan, and his wife, Jodi.



# **BOB GRANT**Assistant Sports Information Director

**B** ob Grant is entering his third year as assistant sports information director. He joined the staff on Sept. 5 of 2001.

The primary contact for UA's baseball program, Grant also assists in the publicity of the Razorback football program and serves as the printing coordinator for men's athletics. He is also

the editor of *Gameday*, Arkansas' official football game program, and assists in the operation of the department's official web site, Hogwired.com.

Grant moved to Arkansas after working as an intern at Auburn University for one year and working another year at Ole Miss. While at Auburn, he was editor of the *Auburn Football Illustrated* game program, which was voted "Best in the Nation" by the College Sports Information Directors of America in 2001. Grant served as the primary contact for softball, men's and women's tennis, and gymnastics.

In his year at Ole Miss, Grant was the primary contact for softball and soccer while also assisting in the day-to-day responsibilities with football.

Born Dec. 17, 1972, Grant earned his bachelor's in journalism from Auburn in 1998.



# TIMOTHY GUNTER Razorback Marching Band Director

Timothy Gunter is the director of athletic bands and assistant professor of music at Arkansas, where he is responsible for the day-to-day operations of the total band program. He serves as the director of the Razorback Marching Band and the Hogwild Basketball Pep Band, and is the conductor of the UA Symphonic Band. Gunter also teaches courses for music education majors, helps supervise student teachers, is the

faculty advisor for Tau Beta Sigma and leads the recruiting efforts for the band division of the Music Department.

A native of Hope, Ark., Gunter has 23 years of teaching experience at all levels of instrumental music, including seven years at Woodland Junior High School in Fayetteville. His last position was at Rutgers University in New Brunswick, N.J., where he served as the associate director of bands and director of athletic bands. He was director of the RU Scarlet Knights Marching Band and the basketball pep bands, conductor of the University Concert Band, associate conductor of the RU Wind Ensemble, instructor of the marching band techniques course and helped supervise student teachers.

Gunter earned both of his degrees from Arkansas, a BSE in music education in 1979 and a master's of music in conducting in 1993, while serving as a graduate assistant. He has served as a clinician and adjudicator throughout the south and northeast, including stops in Arkansas, Oklahoma, Missouri, Texas, Louisiana, Tennessee, South Carolina, New Jersey, Pennsylvania, Virginia, New York and Connecticut.

He is affiliated with several professional and honorary organizations, including Phi Beta Mu Bandmasters Fraternity, National Bandmasters Association, Arkansas Bandmasters Association, Arkansas School Band and Orchestra Association, Music Educators National Conference, College Band Directors National Association, Phi Mu Alpha Sinfonia, Kappa Kappa Psi, Tau Beta Sigma and Pi Kappa Lambda.

He is currently vice president of the state chapter of Phi Beta Mu and state chairperson of the National Band Association.



# RODGER HUNTER Student Life Coordinator

Rodger Hunter is in his third year at Arkansas after becoming UA's student life coordinator on Oct. 31, 2000.

Hunter serves as a liaison with the departments of financial aid and residence life in assisting studentathletes with applications, federal aid, scholarship money, housing and meal plan contracts, and dorm assignments, and he helps develop programs which assist in their personal development.

As an administrator of the CHAMPS/Life Skills program, he coordinates programs which will benefit student-athletes in several areas, including values clarification, understanding diversity, personal health, developing self-esteem, stress management, interpersonal communication, media relations, financial planning, sports agents, alcohol and drug education, gambling and social development. He also provides UA's

student-athletes with community service opportunities.

Hunter, who played football at Oklahoma State from 1977 to 1978 before transferring to Arkansas State and earning his bachelor's in broadcasting, came to Arkansas after working as an outreach coordinator at Freedom House, a drug and alcohol treatment center in Russellville, Ark., for four years. His duties included serving as a facility manager, detox specialist, and a residential and outpatient counselor.

He was named the 1998 Arkansas Counselor of the Year. He currently serves as the contact person for coaches and student-athletes for all judicial issues and assists with the recruitment of prospective student-athletes on recruiting weekends and when prospective recruits are on campus.

An all-state performer in football and basketball as a senior at North Little Rock Ole Main High School, he made the USFL's Memphis Showboats in 1983 but was released before the first game.

Hunter has four grown children. Justin, his youngest, is a member of the Razorback football team.



# **BRENT LALE**Assistant Strength and Conditioning Coach

n his fourth year as assistant strength and conditioning coach, Brent Lale teams with Don Decker to coordinate the Razorbacks' strength and conditioning program. He is familiar with the Razorback program after stints as a student assistant and a graduate assistant prior to his hiring as Decker's top assistant.

His primary responsibilities include heading up the program for the baseball team and assisting with the football strength and conditioning programs.

Lale returned to Arkansas after serving as the head strength and conditioning coach for a year at the University of Arkansas-Little Rock. At UALR, Lale oversaw weight and conditioning programs for 16 Division I sports. He also developed nutritional programs for the various squads.

A native of Fort Smith, Lale first served two years as a student trainer working primarily with football, and track and field under the guidance of Razorback head trainer Dean Weber. In his two-and-a-half years as a graduate assistant in the weight room, he worked closely with the Razorback basketball team, including the 1999 squad that advanced to the second round of the NCAA Tournament. In 2001, the basketball team returned to the NCAA Tournament. He has also been a part of football squads that played in the 1995 CarQuest Bowl, the 1999 Florida Citrus Bowl, the 2000 Las Vegas Bowl, the 2002 Cotton Bowl and the 2002 Music City Bowl.

Lale earned one degree from the University of Arkansas in exercise science in 1997 and is working on a master's in sports management. Lale is also certified as an Olympic lifting coach by the USA Weight Lifting Association and through the Collegiate Strength and Conditioning Coaches Association.

He has a daughter, Avory Adison, one.



# **ERIC LINSON**Assistant Trainer

Fric Linson is in his third year at Arkansas after joining the UA training staff on May 14, 2001. He works primarily with football, tennis and golf.

A 1998 graduate of Arkansas, he returned to Fayetteville after working three years as a trainer and public relations coordinator at the River Valley Sports Medicine clinic in Fort Smith, Ark. He worked with physicians and orthopedic surgeons at the River Valley Orthopaedic Center in the care of patients.

While working at the clinic, he also served as a trainer at Westark College in Fort Smith, working primarily with volleyball, men's and women's basketball, and baseball.

The 1991 graduate of Fort Smith Northside High School worked as a student trainer under UA head trainer Dean Weber while earning his bachelor's in zoology.



94

In 1994, he was the first student president of the Arkansas Athletic Trainers' Association. In 2002, he was honored by the National Athletic Trainers' Association for outstanding public relations efforts during 2001.

Linson got his start in athletic training at the Parker Orthopaedic, Spine and Sports Medicine clinic in Van Buren, working during the summers of 1990-92.



# **JUSTIN MALAND**Athletic Facilities Operations Manager

A native of Harrison, Ark., Justin Maland is in his third year as Arkansas' athletic facilities operations manager.

In his position, Maland assists with all areas of facility management, including planning, scheduling, record keeping and special events management for all athletic department activities. His duties also include managing the custodial and maintenance staffs, monitoring expenditures, planning preventive

maintenance services, establishing a system for economic utility management, documenting records necessary to maintain warranties on athletic facility systems and assisting in establishing operating budgets.

Maland was a catcher at Hendrix College where he earned his business economics degree with an emphasis in computer studies in 1999 before coming to Arkansas and serving two years with the Arkansas baseball program as a graduate administrative assistant. He went on to earn his master's degree in sports management in July of 2001.

Maland, 26, is married to the former Sarah Parnell of Booneville.



# **JEAN NAIL**Spirit Group Coordinator

n her 22nd year as spirit group coordinator for the Razorbacks is Jean Nail. She coordinates the selection and performance schedule of the Razorback cheerleaders, pom squad, RBI girls and mascots.

As coordinator of the spirit groups and the Razorback mascots, Nail paces her student spirit leaders through daily practices in preparation for Arkansas football, basketball and baseball events. The groups also appear at various university functions throughout

the year and are active in summer camp seminars and competitions. Under her direction, the Razorback spirit groups have won numerous competitive awards and will compete in both cheerleading and dance team national competitions this fall.

Nail is married to Mike Nail, the play-by-play "Voice of the Basketball Razorbacks" for the last 22 seasons and assistant news director and sports anchor for Arkansas' NBC in Fayetteville. Nail received her bachelor's in 1986 and master's in 1987 in education from Arkansas.

Jean and Mike have two daughters, Michelle (Mrs. Doug) Kehn and Elsa (Mrs. Scott) Salrin and are the proud grandparents of John Michael Kehn, eight, and Aubrey Ann Kehn, five, all of Dallas, Texas.



# **DONITA HUBBARD RITCHIE**Associate for Administration

**S** ince 1979, Donita Ritchie has served as Associate for Administration to Athletic Director Frank Broyles with the exception of a year-and-a-half absence during which she lived in Austin, Texas.

Ritchie is in charge of assisting the athletic director in the daily operation of the athletic department as well as serving in a public relations capacity. While in Austin, Ritchie was executive assistant to the senior partner and executive vice president of

one of the most prestigious commercial architectural firms in Texas.

In her role as associate for administration, Ritchie plays a key role in the department's communications with the leaders of athletics and business communities throughout the state and nation. Additionally, under Ritchie's direction is the coordination and scheduling of the university's flight department. She also coordinates selection of furnishings and decor for the athletic offices and facilities.

A 1968 graduate of the University of Arkansas, Ritchie received the Senior Scholar

award as the top honor graduate in the College of Education. Donita and her husband, Buddy, have four sons, Will and Winston Hubbard, who Call the Hogs in Dallas, and Steve, who lives in northwest Arkansas, and Mike Ritchie, who is the director of football operations at East Carolina University. Will is married to Emily, and Winston and his wife, Vicki, have two Razorback cheerleaders-in-training, Jessi, seven, and Reagan, four.



# FELECIA SAINE Academic Coordinator/Basketball

Intering her eighth year overall in academics is Felicia Saine, who is beginning her second year as academic coordinator for basketball and her first year as the academic coordinator for baseball and track. She worked the previous seven years with football.

Saine joined UA's academic staff in August of 1997 after serving as a graduate assistant in the department the previous year.

Her primary duties include providing resources

and assisting student-ahrletes in their pursuit of earning a degree. Saine also works as a liaison between student-athletes and faculty members as well as assisting with on-campus recruiting visits.

A 1993 finance graduate of Arkansas-Little Rock, Saine first attended the University of Memphis where she served as the Black Student Association president and chairman of the Black History Month Committee for Student Activities Council. She earned her master's degree from Arkansas in sports management in 1998 and is currently pursuing a doctoral degree in higher education administration. A graduate of Little Rock Central High School, she was active as a cheerleader and competed in track.

Before she earned her master's degree, she was the financial/office manager for a law firm and business manager for her father's construction company, both in Little Rock.

She is a member of the National Association of Academic Advisor for Athletes (N4A) and Delta Sigma Theta Sorority, Inc. In her free time, she enjoys traveling, spending time with her nieces and nephews, and attending sporting events.



# MARK SCOBEY Ticket Manager

The processing of tickets is the lifeblood of any athletic program and Arkansas is well served by the experience of Ticket Manager Mark Scobey.

Scobey, a 1977 graduate of UA, is in his 27th season in the University of Arkansas Ticket Office. He has been UA's ticket manager since 1986.

A native of Warren, Ark., Scobey has served in ticket processing as well as manager of the athletic department's computer system. He handles all

ticket sales for all Razorback home athletic events. He coordinated the move of the athletic ticket office from the Broyles Athletic Center to its permanent home in the Stadium Club, located across the street from Lady'Back Field.

As the department's point man for customer relations, Scobey, who earned his degree in music education, is available to any Razorback ticket customer who has questions about seat location, availability or policy.

Born Dec. 14, 1953, Scobey enjoys travel. He lives in historic Eureka Springs.



# **KERRY SHEPARD**Director of Guest Services

Whith the expansion and renovation of Donald W. Reynolds Razorback Stadium prior to the 2001 season, Kerry Shepard was hired on June 4 of that year as the university's first director of guest services.

Shepard, a 1994 journalism graduate of Oklahoma State, is in her third year supervising event service and operation activities in the premium seating areas of the stadium, and managing event staff.

She joined the Arkansas staff after working as the director of marketing/promotions and game

operations at Oklahoma State from 1995-2001. After earning her bachelor's from OSU, she was a traveling consultant for Pi Beta Phi for a year.

A 1990 graduate of Edmond (Okla.) Memorial High School, she is married to Thad, a 1996 Arkansas graduate.

7. D



# JASON SUITT Marketing Coordinator

ason Suitt is in his third year as a full-time member of the athletic department, but he is in his fifth year as a member of Arkansas' marketing staff. He worked his first two years at UA as an intern.

A 1998 graduate of South Carolina with a bachelor's in sports administration, Suitt coordinates game program advertisement sales, assists in game management and promotional material design, helps maintain the athletic department's web site,

Hogwired.com, coordinates the SBC Trough tailgating area and serves as assistant general manager of the Razorback Baseball Radio Network.

Prior to joining UA's staff, he worked as an intern in the marketing and sports information offices at The Citadel in Charleston, S.C.

Suitt is a 1994 graduate of Sumter (S.C.) High School, where he lettered in baseball.



# MARK TAYLOR Assistant Equipment Manager

**C** ontinuity has been a feature of Arkansas' equipment department with a combined 25 years of experience between manager Tim Cheney and assistant equipment manager Mark Taylor.

Taylor is in his 13th year while Cheney is in his 14th season with the Razorbacks.

Taylor joined the athletic department in 1991 after serving in the equipment room at Nicholls State University in Thibodaux, La. He has made

seven bowl trips with the Razorbacks, including the 1991 Independence Bowl, the 1995 CarQuest Bowl, the 1999 Florida Citrus Bowl, the 2000 Cotton Bowl, the 2000 Las Vegas Bowl, the 2002 Cotton Bowl and the 2002 Music City Bowl.

An all-district football and basketball player at Harmony Grove High School in Camden, Taylor worked in the equipment room at Ouachita Baptist for four years while working on his degree. He graduated from high school in 1983 and earned his degree in health and physical education from Ouachita in 1988.

He spent his first year out of college in private business before accepting a position at Nicholls State. He earned his master's degree in education and supervision from Nicholls State while working for the equipment department.

Taylor and his wife, Kim, have two daughters, Anna, nine, and Abby, five.



# **ROB TAYLOR**Academic Counselor/Football

R ob Taylor is entering his first season as the academic counselor for football, but he was able to spend most of the spring with the team after joining the staff on March 17, 2003.

His responsibilities include providing resources and assisting the players in completing their degree requirements. He also works as a liaison between the student-athletes and faculty members, and assists with on-campus recruiting.

Before coming to Arkansas, he spent a year working in sales and marketing, including a stint as the vice president for operations for Powerhouse Promotions, which produces the "The Hunter's Journal," a hunting and fishing television show.

A three-year football letterman at Ouachita Baptist University, he graduated in 1994 with a bachelor's in physical education.

He was a graduate assistant, coaching linebackers, at Central Arkansas in 1995 and went to Newman Smith High as an assistant coach in 1997. From 1998-2000, he was an assistant football coach, coaching outside linebackers, and a resident hall director at OBU while completing his master's in physical education from Henderson State.



# FRED VORSANGER Walton Arena Manager

M anaging Bud Walton Arena is a full-time job that requires a capable person to handle the many complexities and intricacies associated with operating a 19,200-seat arena. Fred Vorsanger assumed that responsibility when he accepted Frank Broyles' invitation in 1992 to become the first manager of Bud Walton Arena. Vorsanger is entering his 12th year in that position.

In conjunction with the athletic department and outside users, he oversees all arena special events and activities. Customer service responsibilities include responding to the needs of 35 private suite holders and all season ticket holders. He is also responsible for the building's mechanical operations and preventative maintenance.

A veteran of higher education, a long-time employee of the university, a friend of the Razorbacks and a vice-president emeritus of the University of Arkansas, Vorsanger's name is listed as director on the letterhead of many area firms and organizations. He is a director of McIlroy Bank and Trust, and was a director of Tyson Foods, Inc., from 1977 to 2001, and is a director and chairman of Ozark Guidance Foundation, a member of the Northwest Arkansas Business Council, an advising director of Habitat for Humanity and a trustee of the Council on Aging Foundation. He is currently chairman of the Area Health Education Center Advisory Board.

A former alderman and Mayor of the city of Fayetteville, Vorsanger continues to be active in civic affairs. A Rotarian for 33 years, he served in 1997 as Governor for District 6110 covering parts of Arkansas, Oklahoma, Kansas and Missouri. The Arkansas Alumni Association honored him at Homecoming in 1998 by naming him an honorary alumnus of the university. He also serves on the university steering committee for the Campaign for the 21st Century, and is co-chair of the North Arkansas Region.

A native of Calumet City, Ill., Vorsanger received his bachelor's degree in business administration from Indiana University. He earned an MBA from George Washington University and did advanced study at the University of Arkansas. Vorsanger and his wife, Doreen, have three children and five grandchildren.



# **DEAN WEBER**Director of Athletic Training

**D** irector of Athletic Training Dean Weber is truly the dean of the football department. Other than Athletic Director Frank Broyles, Weber has been associated with UA football longer than anyone else. The 2003 football season is his 31st with the Razorbacks.

Weber's duties include serving as head trainer for the football Hogs, overseeing operations in the training room, administration, coordinating the complex travel schedule and details associated with Arkansas'

football team and organizing the 140-plus team travel party's travel and nutritional needs while away from campus.

A 1998 inductee into the Arkansas Athletic Trainers' Association Hall of Fame and a 2000 inductee into the UA Sports Hall of Honor, Weber was the trainer for the United States Olympic Team at the 1984 games. He has served on the training staff at three National Sports Festivals.

Also a member of the Southwest Athletic Trainers' Association Hall of Fame, he is noted for his work with athletic shoes as they apply to playing surfaces and his research on turf toe injuries. In 1998, Weber and former assistant Kevin Pitts were recognized by the Arkansas Athletic Trainers' Association as the state's Athletic Trainers of the Year.

Weber joined the Arkansas staff in March 1973, after serving as assistant trainer at North Carolina. He worked for the Tar Heels for five years before moving to Fayetteville.

His career as an athletic trainer began in high school at Fairfax, Va. He continued in his college days at Bridgewater (Va.) College, where he graduated in 1967 with a bachelor of arts degree.

He has participated in 23 bowl games as a trainer, including every Razorback bowl game since the 1976 Cotton Bowl. In addition, Weber has twice been on the training staff at the Japan Bowl and he worked with teams that went to the NCAA Final Four twice while he was at North Carolina.

Weber has two children, Matt and Ben, and six grandchildren, Drew, Taylor, Caleb, Spencer, Abby and Mason.



UNIVERSITY OF ARKANSAS // STAFF

# STEPHANIE WETZEL Assistant Sports Information Director

**S** tephanie Wetzel is in her first year as assistant sports information director. She joined the staff on a full-time basis in July of 2003 after working for 16 months as an intern.

As an intern, Wetzel served as the primary media contact for the 38-time national championship cross country and track and field programs, as well as the golf team. She was an assistant media director for the 2003 NCAA Indoor

Track and Field Championships. Wetzel also serves on the Razorback Image Enhancement Committee.

Her duties remain the same as assistant sports information director, but she will also oversee tennis and assist in day-to-day responsibilities with football.

Prior to working for the athletic department, Wetzel was the public relations director for Lewis and Clark Outfitters in Springdale, Ark., and the sports editorial assistant for the Northwest Bureau of the *Arkansas Democrat-Gazette* in 2001.

Wetzel, a native of Springfield, Mo., is a 2001 graduate of the University of Arkansas. She earned a bachelor's degree in journalism and is a former Razorback Belle.

# THE RAZORBACK FOUNDATION



# CHUCK DICUS Razorback Foundation President

Former Razorback All-American receiver Chuck Dicus is in his 13th year as President of The Razorback Foundation, Inc. He joined the Foundation after working in the investment business in Little Rock.

As president, Dicus heads up the all-important effort of fund-raising for the Foundation. Those funds help the Razorbacks maintain a position among the nation's elite collegiate athletic programs.

A two-time All-American (1969 and 1970), Dicus finished his career with 118 receptions for 1,854 yards and 16 touchdowns.

He was the most valuable player of the 1969 Sugar Bowl when his 12 catches for 169 yards and a touchdown helped the Razorbacks defeat previously unbeaten Georgia, 16-2.

He earned his undergraduate degree in business from Arkansas in 1971 and was drafted by the San Diego Chargers. He spent two years with San Diego and one with the Pittsburgh Steelers before leaving pro football.

His football achievements landed him a spot in the Razorback Hall of Honor, on the Arkansas All-Century football team and in the Arkansas Sports Hall of Fame. In 2000, he was enshrined into the National Football Foundation College Hall of Fame.

Dicus and his wife, Cathy, live in Fayetteville. He has three sons, Neal, and twins, Charles and Jonathan.



# NORM DeBRIYN Vice President

After spending the past 33 years as head coach of the Razorback baseball team, Norm DeBriyn has switched playing fields to become vice president of the Foundation.

DeBriyn stepped down as head coach following the 2002 season in which he guided the Razorbacks to the program's first-ever NCAA Super Regional appearance. In 33 years as head coach, DeBriyn amassed a record of 1,161-650-6 and ranks as the

14th winningest coach in Division I-A history.

A native of Ashland, Wis., he guided the Razorbacks to four NCAA College World Series appearances, 15 NCAA postseason berths and three conference championships. DeBriyn earned six Southwest Conference Coach of the Year awards and one Southeastern Conference Coach of the Year honor.

Despite the mind-boggling numbers, the biggest testament to DeBriyn's contribution to the Razorback baseball program stands less than a half-mile from the Arkansas campus.

Baum Stadium at George Cole Field was named college baseball's best facility in a 1998 survey by *Baseball America*. The \$8.9 million home of the Razorbacks

was made possible by generous donations from the Charlie Baum and Willard & Pat Walker families.

DeBriyn and his wife, the former Caroline Mock of Honolulu, Hawaii, have been married for 31 years. They have two sons, Todd (3/12/71) and Marty (11/27/75), and one daughter, Carrie Jo (7/28/80), a junior at UA and a member of the Diamond Dolls squad.



# HAROLD HORTON Vice President

n his sixth year as vice president of the Razorback Foundation is Harold Horton. He has played, coached and served as an administrator in the UA Athletic Department for nearly half his life.

Horton moved to the foundation from his position as director of football operations, a title he held for four years, after serving as recruiting coordinator for the four previous years. In his capacity with The Razorback Foundation, Inc., he has continued to

serve as executive director of the Razorback A Club (former letter winners).

A member of the Arkansas Sports Hall of Fame, the University of Arkansas Sports Hall of Honor and the University of Central Arkansas Sports Hall of Fame, he is a native of DeWitt. He played on Frank Broyles' first three Southwest Conference championship teams at Arkansas, lettering in 1959, 1960 and 1961, and played in the Gator, Cotton and Sugar bowls. His teams combined for a 25-8 record. Horton was elected captain in 1961 in a vote of his teammates. Earlier this year, he received an Outstanding American Award presented by the College Football Foundation.


After earning his degree in physical education in 1962, Horton was the head football coach at Bald Knob (Ark.) and Forrest City (Ark.) high schools for three years each.

Broyles hired Horton as linebackers coach in 1968. He moved to the defensive line in 1977 and served in that capacity for four seasons under Lou Holtz.

Following the 1980 season he went into private business for a year but returned to football in 1981 when he became head coach at Central Arkansas. His teams were 74-12-5, won two national championships and qualified for the NAIA playoffs six times. The 1983, 1987 and 1988 clubs were all undefeated at 10-0. He was named NAIA National Coach of the Year in 1983.

In 1999, Anthony Lucas was the first recipient of the Harold Horton Award recognizing excellence on the field and in the classroom.

Horton and his wife, Betty, have two children. Their son Tim, an assistant football coach at the Air Force Academy and a former Razorback wide receiver, is married. He and his wife, Lauren, have a daughter, Caroline, and a son, William Jackson. Their daughter, Holly (Mrs. Brian Banister), has two sons, Bentley and Barrett, and a daughter, Charlotte.



BUD WALTON ARENA & RECORDS 64

OTHER UA FACILITIES 68

UA HISTORY **69** 

ALL-TIME POSTSEASON RESULTS 80

POSTSEASON RECORDS 81

ALL-TIME NCAA TOURNAMENT BOX SCORES **82** 

ALL-TIME FINAL POLL RANKINGS 94

RAZORBACKS IN THE NBA 96

**ALL-AMERICANS 97** 

ALL-CONFERENCE, OTHER HONORS 98


ALL-TIME LETTERMEN **101** 



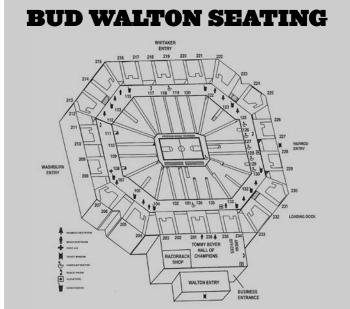


# BUD WALTON

THE BASKETBALL PALACE OF MID-AMERICA"









he 10-year anniversary of Arkansas' 1994 national championship is also the 10-year anniversary of the opening of "The Basketball Palace of Mid-America"

— Bud Walton Arena.

UA has played in Bud Walton Arena for 10 years and has drawn just under 3,000,000 fans, ranked among national attendance leaders every season and won more than 81 percent of its games.

When Arkansas joined the Southeastern Conference in August of 1990, Razorback Athletic Director Frank Broyles knew the athletic facilities had to be upgraded to contend in America's most nationally competitive league.

His attention turned immediately to basketball. The Hogs were very successful, coming off a Final Four trip earlier that year, but had just a 9,000-seat home, Barnhill Arena.

One day, Bud Walton, co-founder of Wal-Mart, visited Broyles and asked him what Arkansas needed most to be competitive in the SEC. Broyles mentioned the need for additional basketball seats and was asked by Walton what a new arena would cost. The figure \$30 million was discussed and Walton offered to pay half. From that visit, fabulous Bud Walton Arena was born.

Groundbreaking to grand opening was accomplished in a remarkable 18 months. The Razorbacks played in Bud Walton for the first time in November of 1993. Everything went perfect during the first full year. Not only did Arkansas sell out the arena, the Razorbacks were unbeaten in their new home (16-0) and won the 1994 national championship.

The Hogs carry a 132-30 (.815) record into the 2004 season.

Every regular season game at Bud Walton Arena has been sold out with an all-time average attendance of 17,916. Arkansas has ranked in the top 15 nationally in attendance every year in BWA. Dating back to their days in Barnhill, where the Hogs were 303-95 (.761) in 36 years, the Razorbacks have sold out 334 consecutive regular-season on-campus contests.

The last non-sellout was on Dec. 4, 1976, when the Hogs beat Southern Colorado, 91-43, in front of a crowd only 100 short of Barnhill Arena's then-capacity of 6,200.

Entering the 2004 campaign, UA has a combined mark of 435-125 in its last two homes for an outstanding home winning percentage of .777 over the last 46 years.

BWA houses a deluxe museum on the ground level that includes a tribute to Arkansas' 1994 NCAA championship as well as the history of Razorback basketball, track and field, baseball, tennis and golf. Eye-catching displays on the concourse level salute recent Razorback highlights.

As captivating as the displays, museum and championship banners are hanging



Bud Walton made Bud Walton Arena a possibility.

from the arena floor's ceiling, the aspect of the facility demanding the most attention is spirit. Every game still produces an NCAA Tournament-type atmosphere with the exception of the crowd, which is anything but neutral.

According to the architectural firm that designed the arena, Rosser International in Atlanta, there are more seats in less space than in any such facility in the world. It's no wonder the noise level can be absolutely ear-splitting.

From pre-game to post-game, Bud Walton Arena is perfectly choreographed with the band, the spirit groups, the lighting system, the public address, the scoreboard and the team. Each game at Walton Arena is a rich experience leaving Razorback fans hungry for more.

#### ARKANSAS' RECORDS AT HOME

Duu wa	buu waiton Arena (1994-present)												
Year	Record	SEC Record	Attendance	Average	National Rank								
1994	16-0 (1.000)	8-0 (1.000)	322,146	20,134	4th								
1995	14-1 (.933)	7-1 (.875)	301,212	20,080	4th								
1996	14-4 (.778)	6-2 (.750)	346,698	19,261	5th								
1997	15-3 (.833)	6-2 (.750)	329,540	18,308	5th*								
1998	15-0 (1.000)	8-0 (1.000)	291,089	19,406	4th								
1999	14-2 (.875)	6-2 (.750)	292,704	18,294	5th								
2000	9-5 (.643)	5-3 (.625)	249,300	17,807	6th								
2001	16-2 (.889)	7-1 (.875)	292,057	16,225	9th								
2002	11-5 (.688)	5-3 (.625)	241,033	15,065	13th								
2003	8-8 (.500)	3-5 (.375)	236,638	14,790	14th								
Totals	132-30 (.815)	61-19 (.763)	2,902,417	17,916									
*national	*national rank based on regular season systems of 10 221												



The Tommy Boyer Hall of Champions features displays dedicated to Arkansas' top teams and players.

#### **CROWDS OF 20,000 AND MORE**

1. 20,320	vs. No. 3 Kentucky, 1/26/97
2. 20,298	vs. No. 2 Auburn, 2/24/99
3. 20,298	vs. No. 5 Kentucky, 1/29/95
4. 20,275	vs. Alabama, 1/24/98
5. 20,274	vs. Georgia, 3/3/01
6. 20,272	vs. Auburn, 3/4/95
7. 20,270*	vs. No. 17 Cincinnati, 12/9/95

- 8. 20,268 vs. Alabama, 1/24/95 9. 20,266 vs. No. 13 Kentucky, 2/25/01 10. 20,264 vs. LSU, 1/31/95
- 11. 20,262 vs. Alabama, 2/16/94 12. 20,260 vs. Memphis, 2/9/95
- \* Presidential visit



 $\label{thm:concourse} \textbf{The concourse area features displays devoted to key moments in Razorback basketball history.}$ 



# **UA Basketball Facilities**

While the championship-caliber basketball and the sellout crowds are the most noticeable parts of BWA, what it offers to the basketball program on a daily basis is so much more.

From the spacious locker rooms to the artistically designed shower, Bud Walton provides top-notch accommodations for Arkansas players and coaches.

Arkansas' basketball team utilizes a fully stocked weight room as well as topnotch training facilities. The locker room features crafted oak lockers and an adjacent lounge featuring a big screen television and other amenities.

Even the hallway leading to the basketball offices features a hardwood floor replica complete with court markings and logos.

Razorback basketball history is alive and well in the Tommy Boyer Hall of Champions and in displays on the concourse level. The Yvonne Richardson Great Moments Theater delivers Arkansas' rich history at the touch of a button.

Whether it's players preparing for the next game, fans reliving great moments of the past or crowds anticipating tip-off, one visit and you'll know why Bud Walton Arena is truly "The Basketball Palace of Mid-America."







#### **BARNHILL ARENA**

#### (UA's HOME FROM 1958-93)

RECORDS AND AVERAGE ATTENDANCE AT BARNHILL ARENA

YEAR	RECORD	CONFERENCE	AVG.	ATT.
1958	9-2 (.818)	6-1	(.857)	NA
1959	5-4 (.556)	4-3	(.571)	NA
1960	7-4 (.636)	4-3	(.571)	NA
1961	8-2 (.800)	5-2	(.714)	NA
1962	7-3 (.700)	4-3	(.571)	NA
1963	6-3 (.667)	5-2	(.714)	NA
1964	6-5 (.545)	4-3	(.571)	NA
1965	5-5 (.500)	3-3	(.500)	NA
1966	9-1 (.900)	6-1	(.857)	NA
1967	3-5 (.375)	3-3	(.500)	NA
1968	5-4 (.556)	5-2	(.714)	NA
1969	5-5 (.500)	3-3	(.500)	NA
1970	3-4 (.429)	3-3	(.500)	NA
1971	3-11 (.214)	0-7	(.000)	NA
1972	7-4 (.636)	4-3	(.571)	NA
1973	9-5 (.643)	5-2	(.714)	NA
1974	8-4 (667)	5-2	(.714)	NA
1975	12-2 (.857)	7-0	(1.000)	NA
1976	11-1 (.917)	6-1	(.857)	NA
1977	11-0 (1.000)	7-0	(1.000)	NA
1978	12-0 (1.000)	7-0	(1.000)	6,305
1979	10-2 (.833)	6-2	(.750)	9,125
1980	12-0 (1.000)	8-0	(1.000)	9,129
1981	10-1 (.909)	7-1	(.875)	9,182
1982	11-0 (1.000)	8-0	(1.000)	9,198
1983	11-1 (.917)	7-1	(.875)	9,147
1984	11-0 (1.000)	8-0	(1.000)	8,840
1985	10-1 (.909)	7-1	(.875)	8,925
1986	4-7 (.364)	2-6	(.250)	8,641
1987	10-2 (.833)	6-2	(.750)	8,978
1988	11-1 (.917)	7-1	(.875)	8,725
1989	11-0 (1.000)	8-0	(1.000)	9,083
1990	10-1 (.909)	8-0	(1.000)	9,117
1991	13-1 (.929)	8-0	(1.000)	9,405
1992	10-1 (.909)	8-0	(1.000)	9,423
1993	9-2 (.818)	6-2	(.750)	9,435
TOTALS	304-94 (.764)	200-63	(.760)	

**Note:** UA was a member of the Southwest Conference from 1924-91 and has been a member of the Southeastern Conference since 1992.

**Note:** Barnhill Arena's capacity was expanded from 5,000 to 6,200 in 1977 and to 9,000 in 1978.



The Razorbacks were 304-94 in 36 seasons in Barnhill Arena.



# BUDWATHOR ARENA RECORDS

#### **ARKANSAS TEAM**

Alabama (11-12) 1/20/99

Points: 137 vs. Troy State, 12/10/96

Field Goals Made: 57 vs. Troy State (57-99), 12/10/96 Field Goals Att.: 99 vs. Troy State (57-99), 12/10/96 Field-Goal Pct: .623 vs. Jackson State (48-77), 11/22/96 **3-Pointers Made:** 21\* vs. Troy State (21-37), 12/10/96 3-Pointers Att.: 54\* vs. North Texas (19-54), 12/30/98

3-Point Pct. (Min. 15 att.): .667\* vs. Western Carolina (14-21), 1999 Free Throw Made: 35 vs. Northeastern Illinois (35 of 53), 11/16/97 Free Throw Att.: 53 vs. Northeastern Illinois (35 of 53), 11/16/97 Free-Throw Pct (Min. 10 att.): .917 vs. South Carolina (11-12), 1/22/94; vs.

Offensive Rebounds: 30 vs. Alcorn State, 12/3/95; vs. Northeastern Illinois

11/16/97

Defensive Rebounds: 48 vs. Jackson State, 11/22/02 Total Rebounds: 77 vs. Jackson State, 11/22/02 Personal Fouls: 35 vs. Cincinnati. 12/9/95 Assists: 40 vs. Troy State, 12/10/96 Turnovers: 31 vs. Alcorn State, 12/3/95 Blocks: 18\* vs. Missouri, 12/5/95 Steals: 26\* vs. La-Monroe, 11/25/00

Points First Half: 67 vs. Troy State, 12/10/96 Points Second Half: 75 vs. Missouri, 12/2/93

#### **OPPONENT TEAM**

Points: 98, Alabama, 2/28/96

Field Goals Made: 34, Jackson State (34-84), 12/18/93; Centenary (34-93),

Field Goals Att.: 93, Centenary (34-93), 12/6/94 Field-Goal Pct: .596, South Carolina (31-52), 1/8/00 3-Pointers Made: 17, Florida (17-31), 1/14/98 3-Pointers Att.: 40, Jackson State (13-40), 11/21/97

3-Point Pct. (Min. 15 att.): .556, South Carolina (10-18), 1/8/00

Free Throw Made: 38, Missouri (38-47), 12/15/95 Free Throw Att.: 52, Ole Miss (32-52), 1/9/99

Free-Throw Pct. (Min. 10 att.): .923, Mississippi State (12-13), 2/13/99

Offensive Rebounds: 28. LSU. 1/11/97

Defensive Rebounds: 33, Arizona, 11/17/95; Missouri 12/15/95

Total Rebounds: 55, Missouri, 12/15/95

Personal Fouls: 38, Northeastern Illinois, 11/16/97

Assists: 23, Vanderbilt, 2/7/98

Turnovers: 42, Bethune-Cookman, 12/2/97; Grambling, 12/31/00

Blocks: 8, Jackson State, 12/31/95; North Texas 12/30/98; La-Monroe, 11/25/00;

Steals: 18, Alcorn State, 12/3/95 Points First Half: 60, Alabama, 2/28/96 Points Second Half: 56, Jackson State, 11/30/94

**ARKANSAS INDIVIDUAL** 

Points: 39, Al Dillard vs. Delaware State, 12/11/93

Field Goals Made: 13, Al Dillard (13-25) vs. Delaware State, 12/11/93 Field Goals Att.: 28, Pat Bradley (11-28) vs. North Texas, 12/30/98 Field-Goal Pct. (Min. 8 att.): 1.000\* Lee Wilson (9-9) vs. Montevallo, 2/25/95

3-Pointers Made: 12\*#, Al Dillard (12-22) vs. Delaware State, 12/11/93 3-Pointers Att.: 24\*#, Pat Bradley (10-24) vs. North Texas, 12/30/98 3-Point Pct. (Min. 6 att.): .833, Pat Bradley (5-6) vs. Jackson State, 11/22/96

Free Throw Made: 17, Corliss Williamson (17-22) vs. Ole Miss, 2/18/95

Free Throw Att.: 22, Corliss Williamson (17-22) vs. Ole Miss, 2/18/95

Free-Throw Pct. (Min. 10 att.): 14\*, Kareem Reid (14-14) vs. Memphis, 12/19/98 Offensive Rebounds: 12, Dionisio Gomez vs. Georgia, 1/18/03 (17 total)

Defensive Rebounds: 15, Nick Davis vs. Jackson State, 11/21/97 Total Rebounds: 23\*, Nick Davis vs. Jackson State, 11/21/97 Assists: 15\*, Kareem Reid vs. Jackson State, 11/22/96 Turnovers: 8, Sunday Adebayo vs. Cincinnati, 12/9/95 Blocks: 7, Nick Davis vs. Alabama State, 12/31/97 Steals: 8, Clint McDaniel vs. Florida A&M, 12/21/94

#### OPPONENT INDIVIDUAL

Points: 37, Nate Driggers, Montevallo, 2/25/95

Field Goals Made: 13, Nate Driggers (13-29), Montevallo, 2/25/95; Rosell Ellis

(13-20), McNeese State, 12/19/96

Field Goals Att.: 29, Nate Driggers (13-29), Montevallo, 2/25/95

Field-Goal Pct. (Min. 8 att.): .889, Nazr Mohammed (8-9), Kentucky, 1/26/97 3-Pointers Made: 8, Aijay Foreman, Centenary (8-14), 12/6/94; Decarto Draper (8-13), Jackson State, 11/21/97; Joe Ervin, North Texas (8-14), 12/30/98 3-Pointers Att.: 14, Aijay Foreman, Centenary, 12/6/94; Joe Ervin, North Texas,

3-Point Pct. (Min. 6 att.): .714, Dan Cross (5-7), Florida, 2/12/94 Free Throw Made: 18, Jason Sutherland (18-20), Missouri, 12/5/95

Free Throw Att.: 20, Ansu Sesay (14-20), Ole Miss, 2/18/95; Jason Sutherland

(18-20), Missouri, 12/5/95

Free-Throw Pct. (Min. 10 att.): .938, Erwin Dudley, Alabama, 2/5/03 Offensive Rebounds: 11, Sunday Adebayo, Memphis, 2/1/97

Defensive Rebounds: 12, Erwin Dudley, Alabama, 2/9/00 Total Rebounds: 17, Keon Clark, UNLV, 3/19/97 Assists: 12, Pertha Robinson, Georgia, 1/18/95 Turnovers: 11, Julius Hall, Grambling St., 12/31/00 Blocks: 7, Deginald Erskin, North Texas, 12/30/98

Steals: 8, Terry Conerway, Southwest Texas State, 12/21/02

#### **MISCELLANEOUS**

Won-Lost: 132-30 (.815)

Points (Avg.): Arkansas: 13,769 (84.9); Opponents: 11,100 (68.5) Most Combined Points: 215 vs. Centenary (Arkansas 121, Centenary 94) Longest Winning Streak: 30 games (Memphis 2/1/97-North Texas 12/30/98) Longest Losing Streak: 3 (Memphis 1/2/03, Auburn 1/11/03, Georgia 1/18/03) Field Goals: Arkansas: 4,962-10,699 (.464); Opponents: 3,507-8,858 (.396) Arkansas 100-Point Games: 30, Last: MD- Eastern Shore (100-40) 1/2/01

Arkansas 90-Point Games: 58 of 162 games

Opponent 100-Point Games: 0

Biggest Victory Margin: 68 vs. Montevallo (122-64), 2/5/94 Biggest Defeat Margin: 18 vs. Alabama (88-70), 1/24/95

Record vs. Ranked Teams: 18-11 Record vs. Top 10 Teams: 6-2 Record vs. Top Five Teams: 4-2

Last Ranked Team at BWA: No. 20 Mississippi State, 3/1/03 (W 53-51) Highest Ranked Team at BWA: No. 2 Kentucky, 2/19/03 (L 66-50);

No. 2 Auburn. 2/24/99 (W 104-88)

Highest Attendance: 20,320 vs. Kentucky, 1/26/97


Lowest Attendance: 7,362 vs. Maryland-Eastern Shore, 1/2/01

\* UA Record # SEC Record










# OTHER ARKANSAS ACILITIES









# UA BASKETBALL // HISTORY

# RAZORBACK HISTORY

hampionships were a tradition at Arkansas long before the Razorbacks earned the national title in 1994. The '94 championship was the grandest of them all, but the NCAA trophy isn't exactly the only one on the shelf in the fabulous Bud Walton Arena museum.

In fact, Arkansas has made six trips to the NCAA Final Four. The Razorbacks have earned 27 bids to the NCAA Tournament.

In conference play, Arkansas has won 24 league championships with 22 coming in the Southwest Conference between 1926 and 1991. In fact, the Hogs won the Southeastern Conference crown in 1992, their first year in the league, after winning three straight SWC titles. The Hogs have also won seven league tournament crowns.

Since joining the SEC, Arkansas has been a dominant member. The Razorbacks won overall titles in 1992 and 1994, and Western Division titles in 1992, '93, '94 and '95, and then won the tournament crown in 2000.

Arkansas has a long-standing tradition of winning in basketball. It started in the 1920s and has carried through to this time. Even though Arkansas didn't begin playing basketball until 1924, the Hogs won more SWC championships than any other school.

It didn't take long for the Hogs to have an impact on the SWC. Two years after starting the program, Arkansas won its first league crown. It was the first of five in a row. Francis Schmidt, Arkansas' first basketball coach, guided the Hogs to the 1926, '27, '28 and '29 titles. Chuck Bassett was the coach of the 1930 championship squad.

Wear Schoonover, Arkansas' first football All-American, captained the 1930 club. He earned All-SWC honors three times. In fact, the Razorbacks dominated the all-conference squads of the late 1920s. In 1928, Arkansas had four of the five All-SWC selections when Glen Rose, Tom Pickell, Gene Lambert Sr. and Schoonover were named all-league. Rose was also the first Razorback to earn All-America honors (1928), followed a year later by Pickell and Lambert.

The Hogs were loaded with all-conference talent during that time. Rose was a three-time All-SWC pick, as was Pickell.

Lambert and Rolla Adams made it twice, as did Milan Creighton.

From 1926 through 1929, Arkansas was a combined 60-5.

When Schmidt left Arkansas as coach, he went to league rival TCU and was tough to beat until the Razorbacks hired Rose as head coach.

He began another glorious run with a co-championship in 1935. The Hogs won SWC titles in '36, '38, '41 and '42. The 1936 Razorbacks almost represented the United States in the Olympics, winning four games in an Olympic playoff before losing to a team of all-stars from California in the semifinals of the tournament.

Jim Lee Howell, Ike Poole, Taft Moody, Don Lockard, Jack Robbins, Howard Hickey and Johnny Adams were the stars of their day. Adams was an All-American in 1941. He was Arkansas' fifth All-American but the last one UA would have until Ron Brewer made it in 1977.

From 1945 to 1950, Arkansas had four second-place finishes and shared the 1949 title. The Razorbacks then went through a mild recession before claiming a co-championship in 1958. By winning a playoff game against SMU, Arkansas qualified for the NCAA Tournament. It wasn't a pleasant experience. Oklahoma State, which featured Eddie Sutton as a player, downed the Hogs by 25, 65-40, and Oscar Robertson exploded for 58 points as the Hogs were drilled by Cincinnati, 97-62, in a consolation game.



Long before the Razorbacks moved into Barnhill Arena and then Bud Walton Arena, the Hogs played their home games in Schmitty's Barn.

As unpleasant as the tournament experience was, Arkansas would have loved to gone back, but it didn't happen for 19 years. Not even Rose, who led the Hogs to the '58 title in his second stint as coach, could return Arkansas to glory. He retired following the 1966 season, but neither of his two successors, Duddy Waller or Lanny Van Eman, put a contender on the floor.

Van Eman did, however, bring excitement to the game. His teams regularly scored in the 80s and 90s at a time when the traditional powers played games in the 60s. Van Eman recruited Martin Terry from junior college and Terry set school single-season scoring records that still stand. He averaged 28.3 points per game as a senior. Even though he played only two seasons, Terry still ranks among Arkansas' top 10 all-time scorers.

Unfortunately, Van Eman's teams usually gave up more points than they scored. Twice in 1971, Arkansas scored 100 or more points and lost.

Van Eman's second club managed to win 16 games, but only five came in SWC play. Arkansas and Baylor, which paired for a thrilling 111-110 Baylor victory the year before, put on another wild show with the Razorbacks winning, 131-109, in Fayetteville, setting a league record for points scored by two teams in a conference game.

After the 1974 Hogs won just 10 games, Frank Broyles, newly appointed athletic director as well as an already established football coach, decided it was time to make a commitment to basketball. He turned things around by hiring Sutton.

Sutton caught the state's attention in his first season when the Razorbacks finished 17-9 and second in the SWC. By the time his second team finished its 19-9 campaign, construction workers were already renovating Barnhill Arena, a facility constructed in 1957.

The 1976 Hogs also featured the nucleus of what was to become one of the greatest teams in history. Brewer and Marvin Delph were sophomores. Sidney Moncrief was a freshman and he quietly led the nation in field goal percentage (.665, 149-



APRIL 4, 1994, AT CHARLOTTE, N.C.

**NCAA CHAMPIONSHIP GAME** 

# **MEMORABLE**

The history of Razorback basketball is filled with thrilling and even heart-stopping moments. The Final

Four, conference championships, and last-second, game-winning jumpers shape memories of the "greatest" moments in UA history. Following are 10 of those.



espite UA's incredible basketball success through the

years, the Razorbacks had never played for the national championship until their battle with Duke at the Charlotte Coliseum. The Hogs had been ranked No. 1 much of the year, but Duke had won two national titles in the three previous seasons and had defeated Arkansas in the 1990 Final Four at Denver.

Duke controlled the tempo in the first half and Corliss Williamson, who had been nearly unstoppable in the entire tournament, missed his first five shots for the Razorbacks. The Blue Devils led by as many as five points in the opening period, but Scotty Thurman drilled a late threepointer to give UA a 34-33 halftime advantage.

Corey Beck hit a short jumper early in the second half to give the Hogs a 38-35 lead, but Duke scored 13 unanswered points and suddenly led 48-38 with 17:09 left. While the surge left Duke fans roaring their approval, it also sped up the tempo of the game. The Razorbacks trailed but actually had the Blue Devils right where they wanted them.

Playing at a quicker pace, Arkansas caught up in less than five minutes. When Al Dillard drilled a three with 8:08 remaining to give UA a five-point lead, it looked like momentum had swung to the Hogs for good. Duke fought back and tied the game at 65-65 and finally 70-all with 1:29 remaining. The Razorbacks took a timeout.

When Dwight Stewart fumbled a pass, he quickly passed it out to Thurman with the shot clock winding down. Thurman had no choice but to shoot. As his shot was narrowly clearing the outstretched hand of Antonio Lang, the shot clock hit zero. The shot, though, was true. It was a dagger to the hearts of the Blue Devils and surpassed U.S. Reed's halfcourt jumper against Louisville as the most famous shot in UA history.

Duke never recovered. Three free throws in the final seconds clinched the 76-72 victory that gave Arkansas the 1994 national championship.

224), and Sutton knew he had something special.

With half of Barnhill's facelift completed before the 1977 season, a new wave of excitement swept through the entire state of Arkansas.

The Razorbacks blitzed through the SWC unbeaten, winning their first league title in 19 years. Brewer, Moncrief and Delph were the toast of the Ozarks. Arkansas finished 26-2 but lost in the first round of the NCAA Tournament when Moncrief fouled out, allowing Wake Forest to come from behind for a victory.

Expectations were high in 1978 and the Hogs didn't disappoint. For a week, the Razorbacks were even ranked No. 1 in the Associated Press poll. A loss at Houston after two victories earlier in the week dropped the Hogs from their position at the top.

Arkansas shared the SWC title with Texas, but was upset by Houston, again on a last-second shot at the SWC Tournament. Stunned, the Razorbacks returned home unsure of whether or not they would receive an at-large bid to the NCAA Tournament.

The Hogs got in and victories over Weber State and No. 2 UCLA thrust Arkansas into the regional finals. Brewer hit a long jumper with less than a minute to play and Jim Counce scored on a layup at the end to seal a 61-58 victory over Cal-Fullerton, sending the Hogs to the Final Four.

No. 1-ranked Kentucky ended Arkansas' dreams of a national title with a semifinal victory, but Brewer hit another of his patented buzzer shots in the third-place game, giving Arkansas a thrilling 71-69 victory over Notre Dame.

> With two-time All-American Brewer and the sleek-shooting Delph gone, Moncrief and Steve Schall were left to lead the 1979 Hogs. It was almost a repeat performance of 1978.

> Moncrief was brilliant. He simply refused to allow his team to lose. After a brief midseason slump, Arkansas won 14 straight games, including two at the SWC Tournament and two in the NCAA Tournament. A victory over Louisville sent Arkansas into the Midwest Regional finals against No. 1-ranked Indiana State and superstar Larry Bird.

> Arkansas could not stop Bird, but ISU could not contain Moncrief. In one of the greatest games in UA history, the Hogs suffered a 73-71 setback when a last-second Sycamore shot bounced twice and fell in. Arkansas finished 25-5 and the Moncrief era was history.

Corev Beck had 15 points, four assists and a team-high 10 rebounds in the championship game victory over Duke

#### ARKANSAS 76, DUKE 72 FINAL FOUR // NATIONAL CHAMPIONSHIP GAME // APRIL 4, 1994 CHARLOTTE COLISEUM // CHARLOTTE, N.C. // Att.: 23.674

DUKE																
	Tot-FG		3-Pt					unds							_	
## Player	FG	FGA	FG	FGA	FT	FTA	OF	DE	Tot	PF	TP	A	TO.	BLK		MIN
21 Antonio Lang *	6	9	0	0	3	3	3	2	5	5	15	3	5	1	0	34
33 Grant Hill *	4	11	1	4	3	5	1	13	14	3	12	6	9	3	3	38
44 Cherokee Parks *	7	10	0	0	0	1	3	4	7	3	14	0	0	2	0	30
5 Jeff Capel *	6	16	2	6	0	0	1	4	5	3	14	4	6	0	1	35
20 Chris Collins *	4	11	4	8	0	0	0	0	0	1	12	1	1	1	1	34
3 Marty Clark	1	6	0	2	1	2	1	0	1	2	3	3	2	0	0	15
52 Erik Meek	1	2	0	0	0	0	3	4	7	1	2	0	0	0	0	14
TEAM			_		_		2	3	5					_	_	
Totals	29	65	7	20	7	11	14	30	44	18	72	17	23	7	5	200
FG% 3-Pt. FG% F Throw%	1st Hal	f: 15-39 f: 2-9 . f: 1-3 .	222	2nd Ha	if: 14-3 if: 5-11 if: 6-8 .	.455		Game	e: .446 e: .350 e: .636			DBALI OUND				
ARKANSAS	Tot-FG		3-Pt				Rebo	ounds								
## Player	FG	FGA	FG	FGA	FT	FTA	0F	DE	Tot	PF	TP	Α	TO	BLK	S	MIN
23 Ken Bilev *	0	0	0	0	0	0	0	0	0	1	0	0	0	0	0	3
34 Corliss Williamson *	10	24	0	0	3	5	7	1	8	3	23	3	5	2	2	35
15 Dwight Stewart *	3	11	0	5	0	0	4	5	9	3	6	4	1	0	4	29
14 Corey Beck *	5	11	0	1	5	8	2	8	10	3	15	4	3	0	1	35
30 Scotty Thurman *	6	13	3	5	0	0	1	4	5	2	15	1	0	0	1	36
12 Clint McDaniel	2	5	1	3	2	4	0	2	2	2	7	3	1	0	3	32
	1	5	0	0	0	0	1	1	2	1	2	0	1	0	0	12
44 Darnell Robinson		_	1	4	1	2	1	0	1	1	4	0	0	0	0	8
44 Darnell Robinson 3 Al Dillard	1	5											0	1	0	
	1	5	Ö	0	0	0	0	0	0	0	0	0	U			
3 Al Dillard				0	0	0	0 1	0	0 4	0 1	0 4	0	1	Ó	0	
3 Al Dillard 22 Davor Rimac	Ö	1	o O												Ō	5
3 Al Dillard 22 Davor Rimac 33 Lee Wilson	Ö	1	o O				1	3	4						0	

Officials: Jim Burr, Jody Silvester, Ted Valentine Technical fouls: None Attendance: 23,674

Score by Periods	1st	2nd	Total
Duke	33	39	72
Arkansas	34	42	76

Sutton won three more SWC titles and left behind a legacy when his teams won 20 or more games nine years in a row. Arkansas played in the NCAA Tournament in each of those nine seasons, but never came close to returning to the Final Four. The Razorbacks even featured a team that had three future first-round NBA draft choices when Scott Hastings, Darrell Walker and Alvin Robertson played together. Joe Kleine, another future NBA product, redshirted that year (1982).

When Sutton left for Kentucky, Broyles turned a completely different direction when he hired Nolan Richardson. Richardson's teams were noted for defense, just as Sutton's were, but it was a different style of defense. Richardson's defense usually turned quickly to offense and his teams at Tulsa had led the nation in scoring.

Inheriting a group of players recruited to play at a slower pace, Richardson had to bite the bullet as his first season resulted in a 12-16 finish. Then he started recruiting. His second team won 19 games and his third was 21-9. His 1989 squad won Arkansas' first SWC title since 1982 and breezed through the league tournament. Arkansas set school scoring records and downed Loyola-Marymount in the first round of the NCAA Tournament before bowing to Louisville.

By then, Richardson's style and players already had converted Razorback fans. Barnhill Arena was hopping every time the Hogs played. It wouldn't have taken a Final Four appearance for the state to go nuts, but when the Razorbacks reached the 1990 Final Four, the state went crazy.

The Hogs were SWC champs again and dominated the SWC Tournament for the second consecutive year. Triumphs over Princeton, Dayton, North Carolina and Texas sent the Razorbacks into the Final Four. A loss to Duke in the semifinals ended the season at 30-5.

It nearly happened again in 1991. UA won a school-record 34 games before falling to Kansas in the Southeast Regional finals. Arkansas ended its history in the Southwest Conference by winning the final three regular season and tournament championships.

A new era was launched in 1992 and the Razorbacks didn't miss a beat. Arkansas won the Southeastern Conference title with a 13-3 record. Included were two victories over Shaquille O'Neal-led LSU and a big win at Kentucky. The Todd Day-Lee Mayberry-Oliver Miller era ended with a 26-8 season and another trip to the NCAAs.

After winning the SEC's Western Division in '93 and pushing North Carolina to the limit in a Sweet 16 loss to the eventual national champions, Arkansas enjoyed its best season ever in 1994. UA won nearly everything possible. The Razorbacks

were SEC champs, again sweeping LSU and winning at Kentucky, they made the school's fifth trip to the Final Four and completed their dream season by beating Arizona and Duke to win the national title.

A year later, Arkansas was No. 1 in all the preseason polls, but the Hogs stumbled early before making a late-season run. UA repeated as Western Division champion, then downed Texas Southern, Syracuse, Memphis and Virginia to earn its sixth Final Four appearance.

A win over North Carolina in the semifinals allowed the Hogs to advance to the finals, but it was UCLA's year as the Bruins beat Arkansas for the 1995 crown, 89-78.

With every starter gone from the back-to-back Final Four clubs, Arkansas was expected to struggle in 1996. Richardson, however, molded together a young team and the Hogs peaked late. Seeded 12th in the NCAA East Regional, UA beat Penn State and Marquette to advance to the Sweet 16 before falling to top-ranked Massachusetts.

In 1997, Arkansas was forced to endure an NCAA inquiry, which proved fruitless, but it damaged the Hogs' recruiting. The streak of nine straight NCAA

Charles Balentine's baseline jumper gave Arkansas a 65-64 victory over Michael Jordan and No. 1-ranked North Carolina in 1984.



North Carolina was 19-0 and ranked No. 1 nationally when the Tar Heels visited Pine Bluff. Arkansas was on its way to a second-place finish in the Southwest Conference and had defeated SMU in Dallas the day before.

Violent weather kept the Hogs from flying to Pine Bluff until the morning of the game, and the Razorbacks arrived in town two hours before the nationally televised contest.

If the Razorbacks were weary, they showed no signs of it. They defended North Carolina fiercely, holding the Tar Heels to 45 percent shooting. North Carolina had plenty of weapons. Michael Jordan, Sam Perkins and Brad Daugherty, all future NBA stars, were in the starting lineup along with Steve Hale, a guard from Tulsa whose second choice of schools was Arkansas.

The Hogs were armed with Joe Kleine and Alvin Robertson, but the unsung heroes were Darryl Bedford and Charles Balentine. Bedford, a freshman who had been a little used reserve, hit all six of his shots and scored 12 points. Balentine, of course, was the hero at the end.

A crowd of 7,529 was in a frenzy from the opening tipoff to the final buzzer. They watched Jordan score 21 points and Kleine answer with 20. Perkins had 17 and Hale 15. Leroy Sutton scored 11 points, Balentine 10 and Robertson nine for the Hogs.

North Carolina's largest lead of the first half was five points. UA led by as many as seven before taking a 38-34 advantage at the break. The second half was a nailbiter and the Tar Heels led by one with only seconds to play. Balentine drove the baseline and hit an eight-footer to give Arkansas the lead before UNC missed a buzzer shot.

## ARKANSAS 65, NORTH CAROLINA 64 FEBRUARY 12, 1984 PINE BLUFF CONVENTION CENTER // PINE BLUFF, ARK. // Att.: 7,529

NURTH CARUL	Tot-	FG			Rebou	nds						
## Player	FG	FGA	FT	FTA	Tot	PF	TP	A	TO	BLK	S	MIN
44 Matt Doherty *	2	9	1	1	4	2	5	4	3	0	1	36
41 Sam Perkins *	5	10	7	8	11	3	17	0	1	0	0	34
42 Brad Daugherty *	0	3	2	2	3	5	2	1	1	1	1	22
25 Steve Hale *	5	9	5	5	0	4	15	6	2	0	4	37
23 Michael Jordan *	9	15	3	5	1	2	21	1	4	0	0	35
24 Joe Wolf	0	1	2	2	1	2	2	0	0	0	0	21
22 Buzz Peterson	1	2	0	0	0	1	2	0	2	0	1	13
35 Dave Popson	0	0	0	0	0	1	0	0	0	0	0	2
TEAM					2							
Totals	22	49	20	23	22	20	64	12	13	1	7	200
FG% F Throw%		Half: 11 Half: 12				lf: 11-27		Game:		DEADB/ REBOU		
										2		
ARKANSAS												
	Tot-	FG			Rebou	nds						
## Player	FG	FGA	FT	FTA	Tot	PF	TP	A	TO	BLK	S	MIN
24 Charles Balentine *	4	8	2	2	3	2	10	2	0	0	1	39
33 Leroy Sutton *	5	6	1	2	3	5	11	0	2	0	0	16
35 Joe Kleine *	5	12	10	10	10	2	20	0	3	1	1	39
14 Ricky Norton *	1	3	0	0	5	2	2	5	3	0	2	33
21 Alvin Robertson *	3	7	3	6	2	4	9	10	3	0	2	34
12 Scott Rose	0	0	0	0	0	0	0	0	0	0	0	1
22 Robert Kitchen	0	0	0	0	0	1	0	0	1	0	0	5
54 Darryl Bedford	6	6	0	0	2	3	12	0	3	0	0	25
30 Mike Ratliff	0	0	1	2	0	0	1	0	1	0	0	4
52 Eric Poerscke	0	1	0	0	0	1	0	0	0	0	0	3
42 Robert Brannon	0	0	0	0	0	0	0	0	0	0	0	1
TEAM					1							
Totals	24	43	17	22	26	20	65	17	16	1	6	200
FG%		Half: 13				lf: 11-17		Game:		DEADBA		
F Throw%	1st l	Half: 12	-14 .8	07	2nd Ha	lf: 5-8 .63	55	Game:	.//3	REBOU!	AD2	

Officials: Forte, Clougherty, Donaghy Technical fouls: Arkansas – Eddie Sutton Attendance: 7,529 (arena record)

 Score by Periods
 1st
 2nd
 Total

 North Carolina
 34
 30
 64

 Arkansas
 38
 27
 65

ARKANSAS 65, No. 1 NORTH GAROLINA

FEBRUARY 12, 1984, AT PINE BLUFF

HARRIS



MARCH 17, 1979, AT CINCINNATI, OHIO



Keith Peterson (No. 42) and Scott Hastings (right) cut down the nets after winning conference titles in 1981 and 1982.

Tournament appearances ended but the Bud Walton Arena crowds were rejuvenated by three NIT games. Fans who never had the opportunity to buy Razorback basketball tickets were able to attend and helped UA advance to the NIT semifinals in New York.

It was back to the NCAAs in 1998 as the Razorbacks, who got 10.4 points and an SEC-leading 9.8 rebounds per game from Nick Davis, won 24 games and reached the second round with a win over Nebraska.

Arkansas won its 10th straight NCAA Tournament first-round game in 1999 as Pat Bradley set school records for career three-point shooting (366-915, .400). Derek Hood recorded more double-doubles than anyone in UA history and also led the league in rebounding (10.3), and Kareem Reid broke Mayberry's career record for assists (748).

UA also had one of the most unique weeks in its basketball history. The final two home games came over a five-day span against No. 5 Kentucky and No. 2 Auburn. Never before had Arkansas played two top 10 teams at home in the same week. Arkansas beat UK, 74-70, and topped Auburn, 104-88.

Following an up-and-down season in 2000, Arkansas won four games in four days, including wins over No. 16 Kentucky, No. 10 LSU and No. 23 Auburn to win the school's first SEC Tournament title. Brandon Dean was the MVP after averaging 15.2 points in the title run.

The 2001 club rebounded from an 0-3 league start with a six-game winning streak late in the year to earn Arkansas' 13th NCAA Tournament appearance in 14 years and its 15th straight postseason tournament berth.

The Nolan Richardson era came to an end in 2002 when he was released from his contract. The Razorbacks dropped to 14-15, including a 13-14 mark under Richardson. Mike Anderson was 1-1 as interim head coach for the last two games

With an all-freshman backcourt and playing against the second-toughest schedule in the nation, the Razorbacks struggled to a 9-19 finish in 2003, but Stan Heath's first club gave a glimpse of what is to come by leading the SEC in rebounding and knocking off No. 20 Mississippi State and No. 22 Alabama.

INDIANA STATE 73. ARKANSAS 71



Sidney Moncrief and Larry Bird put on a great show in the 1979 Midwest Regional Final.

Final Four team in 1978, Arkansas was not expected to return in A 1979 with the loss of Ron Brewer and Marvin Delph, two of the famed "Triplets." Sidney Moncrief, however, almost single-handedly pushed his team to greater heights than anyone expected.

Moncrief, senior Steve Schall and a cast of sophomores and freshmen put together a 14-game winning streak late in the year and arrived at the Midwest Regional finals ready to challenge No. 1-ranked and unbeaten Indiana State, and superstar Larry Bird. The stakes were a spot in the Final Four.

Bird was awesome. The Hogs simply could not stop him. With 9:22 left, he already had 27 points. Razorback Coach Eddie Sutton then made the ultimate gamble. He put the 6-4 Moncrief on the 6-9 Bird for the final seven minutes.

Bird scored just four more points. Moncrief, meanwhile, was almost as unstoppable as Bird had been. He finished with 24 points and eight rebounds, and had his team in a position to win late. Arkansas had the ball with 1:31 left and holding for the last shot with the score tied 71-71

With 1:02 remaining, U.S. Reed tripped and was called for walking. giving the Sycamores the ball.

ISU held for the last shot, but could not get the ball to Bird, who was smothered by Moncrief. It was Bob Heaton who launched the shot with two seconds left and the Hogs watched helplessly as it hit both sides of the rim before dropping through, depriving the Hogs of a second straight trip to the Final Four.

INDIANA ST.												
	Tot-F	-G			Rebo	unds						
##Player	FG	FGA	FT	FTA	Tot	PF	TP	A	TO	BLK	S	MIN
42 Alex Gilbert *	6	9	0	0	2	3	12	0	0	2	0	22
40 Brad Miley *	3	3	0	0	4	2	6	3	1	0	0	35
33 Larry Bird *	12	22	7	8	10	3	31	3	2	0	1	40
23 Steve Reed *	0	1	0	0	0	3	0	5	0	0	0	32
22 Carl Nicks *	5	11	3	4	0	4	13	3	3	0	0	33
30 Bob Heaton	4	5	0	0	1	0	8	0	0	0	0	16
14 Leroy Staley	1	4	1	3	3	1	3	0	1	0	1	22
ГЕАМ					0							
<b>Totals</b>	31	55	11	15	20	16	73	14	7	2	2	200
FG%	1st H	lalf: 15-3	0 .500		2nd H	alf: 16-2	25 .640	Game:	.564	DEADB	ALL	
F Throw%	1st I	lalf: 7-11	.636		2nd H	alf: 4-4	1.000	Game:	.733	REBOU 2	NDS	
ARKANSAS										_		
HAMMANA	Tot-F	G			Rebo	unds						
##Player	FG	FGA	FT	FTA	Tot	PF	TP	A	TO	BLK	S	MIN
20 Alan Zahn *	5	7	0	0	3	3	10	3	1	0	0	30
44 Scott Hastings *	3	7	4	4	3	2	10	3	3	0	0	40
30 Steve Schall *	6	7	0	2	4	4	12	2	1	0	0	40
24 U.S. Reed *	4	8	3	3	4	5	11	2	1	0	0	34
32 Sidney Moncrief *	10	16	4	4	8	2	24	2	3	0	0	40
40 Tony Brown	0	0	0	0	0	0	0	1	0	0	0	4
34 Mike Young	2	2	0	0	1	1	4	1	0	0	0	12
ГЕАМ					2							
Totals	30	47	11	13	25	17	71	14	10	0	0	200
FG%	1st H	lalf: 16-2	5 .640		2nd H	alf: 14-2	22 .636	Game:	.638	DEADB	ALL	
F Throw%	1st F	lalf: 7-9	.778		2nd H	alf: 4-4	1.000	Game:	.846	REBOU	NDS	

Attendance: 17,166

Score by Periods	1st	2nd	Total
Indiana St.	37	36	73
Arkansas	39	32	71

# FINAL FOUR

uring Arkansas' long, illustrious basketball history, the Razorbacks have been to the NCAA Final Four six times. The Hogs have earned 27 bids to the NCAA Tournament and made 26 appearances, missing the 1944 event due to a car accident prior to the first-round games.

Only eight schools in the entire country have been to the Final Four more than Arkansas, and only seven schools have earned more than UA's 27 NCAA Tournament bids. Among Southeastern Conference schools, only Kentucky has been to the NCAA Tournament more often. In fact, Arkansas' 1994 national championship put the Razorbacks in the same company as the Wildcats as the only SEC schools to ever win the national championship. LSU, Georgia, Mississippi State and Florida are the only other league schools to reach the Final Four.

It was tougher to get in the tournament in the early days, but it also took fewer games to win the title.

In the 1940s, only eight teams participated in the NCAA Tournament, which first became an event in 1939. Up to that point, the NIT was the top national post-season tournament. Twice in the '40s, the Razorbacks advanced to the Final Four.

The 1941 Hogs roared through the Southwest Conference with a 12-0 mark and carried a 19-2 record into the tournament. Arkansas downed Wyoming, 65-40, to reach the Final Four at Kansas City. Washington State handed the Razorbacks a 64-53 setback,



Lenzie Howell and the Razorbacks knocked off Princeton, Dayton, North Carolina and Texas to reach the 1990 Final Four.

#### ARKANSAS 74, UCLA 70 WESTERN REGIONAL // SWEET 16 // MARCH 16, 1978

WESTERN REGIONAL // SWEET 16 // MARCH 16, 1978
UNIVERSITY ARENA // ALBUQUERQUE, N.M. // Att.: 17,750

UCLA												
##Player	Tot-F FG	·G FGA	FT	FTA	Reboun Tot	as PF	TP	Α	TO	BLK	s	MIN
24 David Greenwood *	8	13	1	4	4	5	17	2	2	2	1	39
35 James Wilkes *	3	5	ò	ė.	o o	5	6	1	1	0	- 1	21
31 Gig Sims *	n	1	0	Õ	4	2	Õ	1	1	1	0	13
22 Raymond Townsend *	1	11	0	0	2	2	2	2	2	Ó	0	26
24 Roy Hamilton *	9	16	1	2	1	4	19	6	3	0	4	36
14 Brad Holland	5	8	0	0	Ô	2	8	2	1	0	0	20
32 Darrel Allums	6	7	0	2	10	4	12	0	2	0	1	27
50 Marvin Thomas	1	1	0	0	2	0	2	0	0	0	0	1
55 Kiki Vandeweghe	2	4	0	0	4	0	4	0	1	1	0	17
TEAM					3							
Totals	34	67	2	8	30	24	70	14	13	4	7	200
FG%	1st H	lalf: 14-	28 .500	)	2nd Hal	f: 20-39 .	512	Game:	.507	DEADB	ALL	
F Throw%	1st F	lalf: 1-5	.200		2nd Hal	f: 1-3 .33	3	Game:	.250	REBOU	INDS	
										2		
ARKANSAS	Tot-F	G			Reboun	ds						
##Plaver	FG	FGA	FT	FTA	Tot	PF	TP	Α	TO	BLK	S	MIN
42 Jim Counce *	0	1	2	2	3	0	2	3	5	0	2	39
44 Marvin Delph *	11	14	1	1	10	2	23	0	3	0	1	40
30 Steve Schall *	4	7	0	0	2	4	8	1	2	1	2	20
10 Ron Brewer *	5	14	8	10	5	0	18	5	4	0	0	40
32 Sidney Moncrief *	7	13	7	13	11	2	21	1	1	1	0	39
20 Alan Zahn	1	1	0	0	2	3	2	1	1	0	0	21
24 U.S. Reed	0	0	0	2	0	0	0	0	0	0	0	1
TEAM					3							
Totals	28	50	18	28	36	12	74	11	16	2	5	200
FG%	1st F	lalf: 19-	30 .633		2nd Hal	f: 9-20 .4	50	Game:	.560	DEADB	BALL	
F Throw%		laif: 4-5				f: 14-23 .		Game:		REBOU		
										3		

Officials: Henry Nichols, Charles Fouty

at had been an incredible year for Arkansas. The Razorbacks repeated as Southwest Conference champs but had to nervously await an NCAA at-large bid when they were eliminated from the league tournament by Houston in the semifinals. The "Triplets," Ron Brewer, Sidney Moncrief and Marvin Delph, were the ringleaders of one of the greatest teams in school history.

Still, the Hogs were underdogs and a new kid on the NCAA block when they faced second-ranked UCLA in the third round at Albuquerque. David Greenwood was the leader of the

Bruins, who weren't far removed from their incredible string of NCAA championships.

UCLA was stunned as Arkansas roared to a 40-22 lead that was cut to 42-29 by halftime. The Bruins didn't panic. They pressed the Hogs and took a 60-58 lead.

Brewer tied the game with two free throws, Steve Schall hit a short turnaround and Delph drilled a jump shot to put the Hogs back in front. By game's end the Razorbacks were going strong.

Delph sizzled by hitting 11 of his 14 shots, finishing with 23 points. Moncrief had 21 and Brewer 18. Greenwood finished with 17 for UCLA.

The victory moved the Razorbacks a step closer to their eventual trip to the Final Four.

Ron Brewer had 18 points while fellow "Triplets" Marvin Delph had 23 and Sidney Moncrief 21 as Arkansas beat No. 2 UCLA on the way to the 1978 Final Four.



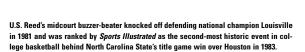
Д



No. 20 ARKANSAS 74, No. 12 LOUISVILLE 73

NCAA TOURNAMENT SECOND ROUND

MARCH 14, 1981, AT AUSTIN, TEXAS





efending NCAA champion Louisville and Southwest Conference champion Arkansas clawed at each other for 39 minutes and 55 seconds in the second round of the NCAA Tournament and the scoreboard read Louisville 73, Arkansas 72 after Derek Smith's short jumper for the Cardinals.

The Razorbacks, who had led by six points with 2:13 left, called timeout. U.S. Reed took the inbounds pass and coolly dribbled to the midcourt area near the sideline. With a second left on the clock, he launched a desperation 49-footer. The only thing desperate after the shot was the look on the faces of the Louisville players as they watched the ball hit nothing but net.

Reed shook hands with everyone on the press table after hitting a shot that will live forever in the minds of Razorback fans. He finished with 19 points. Darrell Walker had 23 and the Hogs were still alive in



Steve Schall and Arkansas lost their 1978 Final Four semifinal game to Kentucky, but they beat Notre Dame in the third-place game.

#### **ARKANSAS 74, LOUISVILLE 73** MIDWEST REGIONAL > SECOND ROUND > MARCH 14, 1981 FRANK ERWIN CENTER > AUSTIN, TEXAS > Att.: 8,523

	Tot-FG				Rebou	nds						
##Player	FG	FGA	FT	FTA	Tot	PF	TP	A	TO	BLK	S	MII
40 Tony Brown*	1	3	0	0	2	5	2	0	2	0	1	
42 Keith Peterson *	2	4	4	6	6	3	8	0	2	0	1	3
44 Scott Hastings *	2	8	8	8	8	4	12	0	2	0	0	3
20 Darrell Walker *	9	15	5	7	4	3	23	3	1	0	2	4
24 U.S. Reed*	7	14	5	6	6	3	19	6	5	1	3	4
43 Greg Skulman	0	0	0	0	0	0	0	1	2	0	0	
34 Mike Young	4	7	2	2	0	2	10	1	5	0	0	2
45 Carey Kelly	0	1	0	1	1	3	0	0	1	0	0	1
12 Brad Friess	0	0	0	0	0	Ó	0	0	0	0	0	
TEAM					7							
Totals	25	52	24	30	34	23	74	11	20	1	7	20
FG%	1st Hal	lf: 15-34	.441	2nd Ha	lf: 10-18 .5	555	Game	: .480	DEADE	ιΔI		
F Throw%		f: 7-8 .8			lf: 17-22 .7			: .800	REBOL			
									0			
LOUISVILLE												
	Tot-FG				Rebou	nds						
##Player	FG	FGA	FT	FTA	Tot	PF	TP	A	TO	BLK	S	MI
43 Derek Smith *	5	9	0	0	7	4	10	5	6	1	1	3
22 Rodney McCray *	4	4	3	5	5	5	11	2	1	0	3	2
33 Charles Jones *	4	4	2	4	3	3	10	0	1	4	0	3
4 Lancaster Gordon *	3	6	2	3	4	2	8	1	2	1	1	3
5 Jerry Eaves *	3	11	3	5	4	2	9	3	8	0	1	3
21 Scooter McCray	5	9	1	4	4	4	11	0	0	2	2	2
34 Roger Burkman	0	0	4	4	1	5	4	0	0	0	0	
44 Poncho Wright	2	5	6	6	0	1	10	1	1	0	2	- 1
14 Greg Deuser	0	1	0	0	0	0	0	1	1	0	0	
TEAM					1							
Totals	26	49	21	31	29	26	73	13	20	8	10	20
FG%	1st Ha	lf: 12-18	.667	2nd Ha	lf: 14-31 .4	152	Game	: .531	DEADE	ALL		
	1st Ha	lf: 9-15 .	.600	2nd Ha	lf: 12-15 .8	300	Game	: .677	REBOU	INDS		
F Throw%									2			

the NCAA Tournament.

Attendance: 8,523

Score by Periods	1st	2nd	Total
Arkansas	37	37	74
Louisville	33	40	73





meaning Arkansas and Pittsburgh tied for third since there was no third-place game.

UA returned in 1945, again to Kansas City. Arkansas was 16-8 entering the tournament but edged Oregon, 79-76, to reach the Final Four. Eventual national champion Oklahoma State, which Arkansas had defeated once earlier in the season, downed the Hogs and UA tied Ohio State for third place.

It took 33 years for Arkansas to return. In 1978, the Hogs were Southwest Conference champs and beat Weber State, second-ranked UCLA and California-Fullerton to advance to the Final Four at St. Louis. Top-ranked Kentucky led by just one with two minutes to play and posted a 64-59 victory.

There was a third-place game and Ron Brewer hit a buzzer shot from the top of the circle to send the Razorbacks past Notre Dame, 71-69. Brewer had 20 points and Marvin Delph 21 in their final game as Razorbacks.

Nolan Richardson guided the Hogs to the Final Four in 1990, 1994 and '95. In 1990, wins over Princeton, Dayton, North Carolina and Texas earned Arkansas a trip to Denver. UA was 30-4 heading into a semifinal showdown with Duke.

Richardson took his club to Denver a day early to adjust to the altitude, but the Hogs fell behind early in both halves and used plenty of adrenaline to catch up. UA led 69-62 with 10:38 remaining, but ran out of gas. Duke came back and won, 97-83, but also used most of its energy. The Blue Devils were beaten by Nevada-Las Vegas in the title game while UA tied Georgia Tech for third.

The ultimate came in 1994. The Hogs downed North Carolina A&T, Georgetown, Tulsa and Michigan to advance to the Final Four at Charlotte, N.C. The win over Arizona was Arkansas' first ever in the national semifinals and set up a clash with Duke.

With the score tied with less than a minute to play, a well-defended Scotty Thurman hit a three-pointer to lead the Razorbacks to a 76-72 victory and the national title.

With every starter from the championship squad returning, the Hogs were favored to return to the Final Four in 1995, and they did. Texas Southern, Syracuse, Memphis and Virginia were knocked off along the way to the Final Four at Seattle, but none of the wins came by more than six points.

Arkansas fell behind early but rallied to get by North Carolina in the semifinals. Playing in the NCAA championship game for the second straight year, Arkansas came up short in an 89-78 loss to UCLA.

# ARKANSAS IN THE

1941 > TIED FOR THIRD

**1945** > TIED FOR THIRD

**1978** > THIRD

**1990** > TIED FOR THIRD

1994 > NATIONAL CHAMPION

**1995** > RUNNER-UP

#### ARKANSAS 106, LSU 92 (OT) MARCH 4, 1992 BARNHILL ARENA > FAYETTEVILLE, ARK. > Att.: 9,518

230	Tot-l	-0	3-Pt				Daha	ounds								
##Player	FG	FGA	FG	FGA	FT	FTA	OF	DE	Tot	PF	TP	A	TO	BLK	e	MIN
22 Clarence Ceasar *	6	15	3	8	0	0	2	6	8	5	15	6	2	1	3	37
24 Vernel Singleton *	6	8	1	1	10	11	5	2	7	5	23	1	2	ò	0	37
33 Shaquille O'Neal *	9	17	Ó	ò	3	5	5	9	14	3	21	ò	2	2	0	42
4 Jamie Brandon *	5	10	2	4	0	0	2	1	3	3	12	8	3	0	0	44
10 Maurice Williamson *	6	11	4	5	1	2	0	Ó	0	3	17	4	2	0	2	34
43 Geert Hammink	0	0	0	0	ò	0	0	1	1	0	0	1	1	0	0	3
25 Paul Marshall	n	2	0	2	0	0	0	Ó	ò	1	0	1	'n	0	1	11
5 Justin Anderson	1	5	1	4	1	2	1	Õ	1	2	4	2	1	0	Ö	15
32 Harold Boudreaux	'n	ñ	ò	ò	ò	0	ò	Õ	ò	0	'n	ō	'n	0	0	1
11 Mike Hansen	0	0	0	Õ	0	Õ	0	Õ	Õ	Ô	0	Ô	1	0	0	1
TFAM		-	-	-	-	-	2	0	2	-	-	-			Ť	-
Totals	33	68	11	24	15	20	17	19	36	22	92	23	14	3	6	225
FG% 3-Pt. FG% F Throw%	1st I	Half: 21 Half: 7-1 Half: 2-!	14 .500		2nd	Half: 12 Half: 4-1 Half: 13	10 .400	0	Gam	e: .485 e: .417 e: .750			DBALL DUNDS			
ARKANSAS																
	Tot-I		3-Pt					ounds								
##Player	FG	FGA	FG	FGA	FT	FTA	0F	DE	Tot	PF	TP	A	TO.	BLK		MIN
34 Roosevelt Wallace *	4	7	0	0	0	2	2	4	6	0	8	2	2	0	0	15
3 Warren Linn *	5	9	3	6	0	0	0	1	1	1	13	3	0	0	0	34
25 Oliver Miller *	4	6	0	1	2	4	3	7	10	4	10	2	2	3	3	41
10 Todd Day *	7	13	1	4	12	15	3	5	8	3	27	3	3	0	3	43
11 Lee Mayberry *	12	18	9	12	2	2	1	1	2	0	35	7	2	0	3	42
35 Isaiah Morris	1	4 7	0	0	0	0	0	0	0	3	2 11	0	1	0	0	9 28
21 Darrell Hawkins	0	0	0	0	0	0	0	0	0	0	0	1	0	0	0	
23 Ken Biley	0	0	0	0	0	0	0	0	0	0	0	1	0	0		3
20 Robert Shepherd	0	0	0	0	0	0	0	0	0	0	0	0	1	0	0	8
12 Clint McDaniel TFAM	U	U	U	U	U	U	2	1	3	U	U	U	- 1	U	U	2
Totals	37	64	13	23	19	26	11	19	ა 30	12	106	19	11	3	9	225
	31	04	13	23	19	20	''	19	30	12	100	19	- ''	3	9	223
FG%	1st I	Half: 14	-29 .48	3	2nd	Half: 23	-35 .65	57	Gam	e: .578		DEAD	DBALL			

Officials: John Clougherty, Duke Edsall, Frank Scagliotta Technical fouls: None Attendance: 9,518

OT Total Arkansas

t was Arkansas' first year as a member of the Southeastern Conference. Earlier in the season, Todd Day had exploded for a careerhigh 43 points as the Razorbacks defeated LSU, 101-90, at Baton Rouge. The Tigers recovered from the defeat, though, and by the time they arrived at Barnhill Arena, they had tied the Hogs for the SEC lead.

LSU's first ever visit to Fayetteville would determine the SEC championship.

The Tigers started strong. Shaquille O'Neal did his best to quiet an overflow crowd of 9,518 with 11 points in the opening half as LSU roared to a 51-36 advantage. O'Neal, however, scored his last points with 11:37 remaining to give the Tigers a 69-58 lead before the Razorbacks charged back.

Lee Mayberry, who hit a then-school record nine three-point field goals and finished with 35 points, teamed with Day, who finished

with 27, to bring the Hogs from behind. Mayberry's last three-pointer tied the game at 87-all and Oliver Miller blocked O'Neal's shot at the buzzer to force overtime

Arkansas blitzed the Tigers, 19-5, in the extra period. Day scored nine points and Mayberry had four during that time. The victory sent Barnhill Arena into a frenzy and the Razorbacks on the way to their first SEC title.

Oliver Miller had 10 points, 10 rebounds, three blocked shots and three steals against the Tigers.




ARKANSAS 106, MARCH 4, 1992, AT FAYETTEVILLE No. 23 LSU 92(OT)

6



# THE NATIONAL MPIONSHIP



ithout a senior in the starting lineup, playing in the most palatial arena in college basketball with the President of the United States attending four games and led by a coach with a system that could not be drawn up on a blackboard, Arkansas vaulted into the elite of the elite when the Razorbacks won the 1994 NCAA championship.

Construction workers built Bud Walton Arena in record time and the 19,200seat showcase dazzled fans and opponents as much as the Razorbacks did. Sellout crowds each time the doors were opened watched the Hogs go 16-0 at home. Only one game, the 84-83 victory over LSU, was decided by fewer than 10 points. UA won those 16 games by an average of 30 points.

UA blitzed Murray State, 93-67, in the Bud Walton Arena opener on Nov. 29, but the building was dedicated a few nights later when Missouri came to Fayetteville for an ESPN showcase game. The Dec. 2 game was decided in the first few minutes as Arkansas roared to a 120-68 victory over a Missouri club which went unbeaten in the Big Eight and came within one victory of reaching the Final Four.

Ranked No. 1 nationally for 10 weeks during the regular season, the Hogs lost only twice during the regular campaign. Alabama beat Arkansas, 66-64, in Tuscaloosa, and Mississippi State edged the Hogs, 72-71, in Starkville.

Sophomores Corliss Williamson and Scotty Thurman carried much of the load, and junior Corey Beck was the blue collar leader. When the Hogs had to score, they went inside to Williamson, who averaged 20.4 points per game. He shot .626 from the field and 70 percent at the free throw line.

ARKANSAS 103, TEXAS 96 (0T)

No. 3

FERBRUARY 4, 1990, AT AUSTIN, TEXAS

rkansas already had a two-game lead over Texas in the A Southwest Conference when the Razorbacks invaded Austin for a nationally televised game.

The Hogs owned a four-game winning streak over the Longhorns, and it was a must-win situation for Texas. The Razorbacks led for most of the first half but Texas gained a five-point advantage midway through the second half. It was 77-72 'Horns when Todd Day fouled out for Arkansas 3:31 from the end.

Texas still led, 86-83, and had Travis Mays at the free throw line with 12 seconds left, but Mays missed the free throw and Lee Mayberry stunned the Texas crowd of more than 16,000 with a long three-pointer three seconds from the buzzer to send the game into overtime.

Arkansas made sure Texas never recovered. A three-pointer by Ernie Murry got the Hogs started and Mayberry's jumper at 3:20 put the Hogs in front to stay. Mayberry and Lenzie Howell each scored 23 points to offset 24 by Joey Wright, 23 by Mays and 22 by Lance Blanks. The victory gave Arkansas a three-game lead it never surrendered on its way to the SWC title.

Lee Mayberry's deep three sent the game to overtime and Arkansas never looked back

#### ARKANSAS 103, TEXAS 96 (OT) **FEBRUARY 4, 1990** ERWIN CENTER > AUSTIN, TEXAS > Att.: 16,231

	Tot-I		3-Pt				Rebo	unds								
##Player	FG	FGA	FG	FGA	FT	FTA	0F	DE	Tot	PF	TP	A	TO	BLK	S	MIN
10 Todd Day *	7	16	0	0	3	4	3	2	5	5	17	1	3	2	3	33
24 Lenzie Howell *	10	19	0	0	3	5	1	3	4	2	23	2	3	1	3	31
55 Mario Credit *	0	2	0	0	0	0	1	1	2	2	0	0	0	1	2	10
11 Lee Mayberry *	9	16	2	4	3	3	1	6	7	4	23	3	5	0	0	43
20 Arlyn Bowers *	0	4	0	1	2	2	0	1	1	3	2	0	0	0	0	11
14 Ernie Murry	3	6	2	3	1	1	1	3	4	2	9	2	0	0	2	18
21 Darrell Hawkins	1	2	0	0	0	0	0	1	1	0	2	0	2	0	0	6
22 Cannon Whitby	0	0	0	0	0	0	0	0	0	0	0	0	0	0	0	1
25 Oliver Miller	3	11	0	0	2	2	5	8	13	4	8	0	4	10	4	32
31 Ron Huery	4	7	0	0	7	9	0	3	3	4	15	4	1	2	0	32
42 Larry Marks	2	3	0	0	0	0	0	0	0	0	4	0	0	0	0	8
TEAM							1	4	5							
Totals	39	86	4	8	21	26	13	32	45	26	103	12	18	16	14	225
FG% 3-Pt. FG% F Throw%	1st I	laif: 18 laif: 1- laif: 7-	4 .250	73	2nd l	Half: 21 Half: 3-4 Half: 14	4 .750			Game	e: .453 e: .500 e: .807	1		DEADI Reboi 1		
TEXAS																
	Tot-I		3-Pt				Rebo	unds								
##Player	FG	FGA	FG	FGA	FT	FTA	0F	DE	Tot	PF	TP	A	TO	BLK	S	MIN
32 Lance Blanks *	4	15	1	4	13	14	1	4	5	3	22	5	2	0	4	45
42 Locksley Collie *	4	14	0	0	7	12	9	7	16	5	15	1	4	0	0	38
44 Guillermo Myers *	5	8	0	0	0	1	6	7	13	4	10	0	2	3	1	36
12 Joey Wright *	7	15	3	6	7	7	2	4	6	3	24	4	9	0	1	44
14 Travis Mays *	9	23	3	9	2	3	2	8	10	4	23	1	6	1	2	45
3 Benford Williams	1	5	0	0	0	0	3	3	6	4	2	0	1	1	0	13
11 Courtney Jeans	0	0	0	0	0	0	0	1	1	0	0	0	1	0	0	2
55 George Muller	0	0	0	0	0	0	0	1	1	0	0	0	0	0	0	2
TEAM							0	2	2							
Totals	30	80	7	19	29	37	23	37	60	23	96	11	25	5	8	225
FG% 3-Pt. FG% F Throw%	1st i	laif: 13 laif: 2- laif: 12	6 .333		2nd I	Half: 17 Half: 5-1 Half: 17	13 .385	i	Gam	e: .375 e: .368 e: .784	1		DBALL Ounds			

Officials: Mike Tanco, Wally Tanner, Larry Stubing Technical fouls: Non Attendance: 16,231

ARKANSAS

Score by Periods	1st	2nd	OT	Total
Arkansas	44	42	17	103
Texas	40	46	10	96



Clint McDaniel (above) and Corey Beck shut down Arizona's Damon Stoudamire and Khalid Reeves in the 91-82 semifinal victory in 1994.

Thurman, though, was the last-minute hero. His three-pointer with seven seconds left gave Arkansas a one-point victory at Tennessee. He hit another three in the last 30 seconds to lift the Hogs past LSU at Baton Rouge in overtime.

Beck did much of the dirty work, defending with tenacity and leading the team in assists. He and junior Clint McDaniel probably were the best defensive guards in college basketball. Head coach Nolan Richardson certainly thought so. McDaniel also provided perimeter firepower, as did junior Dwight Stewart, Arkansas' fifth starter who was more a forward than a center.

Richardson used a deep bench to guide the Hogs to a 24-2 regular season finish. Al Dillard brought instant offense into any contest with his incredible three-point shooting range. He was Arkansas' third-leading scorer behind Williamson and Thurman (15.9 ppg) with an 8.9 average even though he played just more than 12 minutes a game. Roger Crawford, one of only two seniors on the squad, also brought instant firepower off the bench, but he was injured early in the NCAA Tournament run and was not available for the Final Four.

In his honor, UA players wore a No. 31 patch on their jerseys.

Freshmen Darnell Robinson and Lee Wilson, a pair of 6-11 centers, gave the Hogs size they didn't have in 1993 when they won 22 games and reached the Sweet 16 before falling to eventual national champion North Carolina. Senior Ken Biley and junior Elmer Martin also made significant contributions.

When President Bill Clinton visited Bud Walton Arena for a Dec. 28 blowout of Texas Southern, no one realized it would be a preview of later visits to the NCAA Tournament. The nation's most recognizable Razorback fan later appeared on the cover of Sports Illustrated wearing sweats presented by Richardson.

A 13-game winning streak was snapped by Kentucky in the SEC Tournament, but the Razorbacks were still seeded first in the Midwest Regional at Oklahoma City. Williamson scored 24 points and had seven rebounds in a 94-79 first-round victory over North Carolina A&T. He followed with 21 points and Robinson, making a surprise start, added 13 in the 85-73 second-round win over Georgetown.

Early in the year, Tulsa gave Arkansas a scare before the Hogs won in overtime, 93-91, in Tulsa. The Golden Hurricane surprised UCLA and Oklahoma State to reach the Sweet 16 with UA in Dallas. This one was no contest as Williamson and Thurman scored 21 each, and McDaniel 19 in a 103-84 victory.

# ARKANSAS 73, HOUSTON 68 MARCH 4, 1984 BARNHILL ARENA > FAYETTEVILLE, ARK. > Att.: 9,438

HOUSTON												
	Tot-FG				Rebou							
##Player	FG	FGA	FT	FTA	Tot	PF	TP	A	TO	BLK	S	MIN
43 Michael Young *	7	16	8	9	4	2	22	2	0	0	0	40
41 Rickie Winslow *	4	8	3	5	5	5	11	1	3	0	1	31
35 Akeem Olajuwon *	5	6	0	0	6	5	10	0	1	5	0	33
21 Alvin Franklin *	7	13	7	7	3	2	21	3	4	0	0	36
45 Reid Gettys *	1	3	0	0	1	4	2	3	2	0	0	23
33 Benny Anders	0	1	0	1	0	0	0	0	1	0	2	9
11 Derek Giles	0	1	0	0	1	2	0	2	0	1	2	11
55 Greg Anderson	1	2	0	0	3	1	2	0	1	0	0	13
15 Eric Dickens	0	0	0	0	1	1	0	0	0	0	0	4
TEAM					2							
Totals	25	50	18	22	26	22	68	11	12	6	5	200
FG%		f: 16-23			alf: 9-27			: .500	DEADE			
F Throw%	1st Hal	lf: 4-7 .5	71	2nd H	alf: 14-1	5 .933	Game	: .818	REBOU 2	JNDS		
ARKANSAS												
	Tot-FG				Rebou	nds						
##Player	FG	FGA	FT	FTA	Tot	PF	TP	A	TO	BLK	S	MIN
33 Leroy Sutton *	4	6	0	0	4	4	8	0	0	0	0	36
24 Charles Balentine *	8	13	0	0	8	1	16	1	2	0	0	37
35 Joe Kleine *	6	10	10	10	5	4	22	1	3	0	0	39
14 Ricky Norton *	6	10	2	3	3	4	14	3	1	0	2	36
21 Alvin Robertson *	3	9	7	9	4	4	13	9	4	0	1	38
54 Darryl Bedford	0	2	0	0	0	1	0	0	0	0	0	4
30 Mike Ratliff	0	0	0	0	0	2	0	0	1	0	0	2
22 Robert Kitchen	0	1	0	0	0	0	0	1	0	0	0	2
12 Scott Rose	0	0	0	0	0	0	0	0	1	0	0	2
11 Jimmy Dykes	0	0	0	0	0	0	0	0	0	0	0	1
23 Kennan DeBose	0	0	0	0	0	0	0	0	0	0	0	1
52 Eric Poerschke	0	0	0	0	0	0	0	0	0	0	0	1
44 Jay Crane	0	0	0	0	0	0	0	0	0	0	0	1
TEAM					1							
Totals	27	51	19	22	25	20	73	15	12	0	3	200
FG%		f: 17-29			alf: 10-2			: .529	DEADE			
F Throw%	1st Ha	o. O-O :1	100	2nd H	alf: 19-2	2 .864	Game	: .864	REBOU	JNDS		

Officials: Dibler, Stubing, Tanco
Technical fouls: Houston – Olajuwor

 Score by Periods
 1st
 2nd
 To

 Houston
 36
 32
 68

 Arkansas
 34
 39
 73

akeem Olajuwon and Houston were on their way to their third consecutive Final Four, they were ranked second nationally and hadn't lost a Southwest Conference game in two years. The Cougars had gone 16-0 in 1983 and were 15-0 going into the regular season finale at Barnhill Arena.

Arkansas was outstanding as well. The Hogs already had upset topranked North Carolina at Pine Bluff, but at 13-2 couldn't catch Houston in the SWC standings. No one in the overflow crowd of 9,438 cared as they watched a terrific contest showcased by national television.

Olajuwon was held to 10 points before fouling out, but Michael Young picked up the slack with 22 and Alvin Franklin earned 21. They weren't as hot as the Hogs, though. Joe Kleine, whose inside power put Olajuwon in foul trouble, scored 22 points, hitting all 10

of his free throws. Charles Balentine added 16, Ricky Norton 14 and Alvin Robertson 13 points and nine assists.

Houston led at the half but saw its hopes dim when Olajuwon drew his fourth and fifth fouls in a 38-second span six minutes from the end while trying to stop Kleine inside. Kleine hit all four free throws and the Hogs had a huge victory.

Joe Kleine scored 22 points, forced Hakeem Olajuwon to foul out and the Hogs beat No. 2 Houston in 1984.



ARKANSAS 73, No. 2 HOUSTON MARCH 4, 1984, AT FAVETTEVILLE

1 2

& (M).

88

RKANSAS 104, No. 2 AUBURN

Michigan was Arkansas' regional final foe and the Hogs could not contain Juwan Howard, but neither could the Wolverines handle Thurman. With Williamson smothered by Michigan's inside defense and held to 12 points, Thurman tossed in 20 as UA reached the Final Four with a 76-68 win attended by President Clinton.

By the time the Hogs arrived at Charlotte, N.C., they were a confident bunch. They also had been somehow convinced by Richardson that they were not nationally respected, even though they had been ranked No. 1. Arizona was the semifinal opponent and the Wildcat guards, Damon Stoudamire and Khalid Reeves, were billed as the top offensive guards in the nation.

Beck and McDaniel were motivated to the hilt and smothered them. They combined to hit just 11 of their 43 shots, including just two of 22 three-point attempts. Williamson scored 29 points and grabbed 13 rebounds, and the Hogs advanced to the championship game with a 91-82 victory.

An entire state stood still on April 4, 1994. Arkansas fans who could not be there (more than 3,000 made the trip to Charlotte) watched and listened in every corner of the state. President Clinton was there again, and so was Duke, the 1991 and '92 national champion.


After an airtight first half that ended with Arkansas holding a 34-33 lead, Duke jumped out to a 10-point advantage in the first three minutes of the second half. However, the pace of the game picked up during the run and it never slowed down. The Razorbacks took advantage and were even with the Devils less than five minutes later.

When Arkansas built a 70-65 lead late in the contest, it looked safe, but Grant Hill's three tied the game with 1:29 remaining.

Although Williamson finished with 23 points, there was no doubt who would take the next shot for UA. Thurman launched a high-arching three-point attempt with only seconds left on the shot clock. The shot fell with 51 seconds left and when it settled through the net, the outcome had been determined. A pair of free throws by McDaniel and another by Dillard sealed Duke's fate, 76-72.

Once the national championship belonged to the Hogs, an entire state celebrated. President Clinton embraced Richardson on the court and later officially honored the Razorbacks at the White House.

The 1994 NCAA championship trophy is on display at Bud Walton Arena.



Corliss Williamson was named the Most Outstanding Player of the 1994 Final Four after averaging 26.0 points and 10.5 rebounds in Arkansas' two wins

uburn hadn't won a Southeastern Conference championship in 39 A years but already had clinched the title and was ranked second nationally with a 25-1 record when the Tigers came to Bud Walton Arena for Arkansas' regular season home finale.

The Razorbacks had stunned fifth-ranked Kentucky four days earlier and believed a win over Auburn would clinch a spot in the NCAA Tournament.

It was an emotional evening before the game started. Seniors Derek Hood, Pat Bradley and Kareem Reid, record-setters who persevered through four sometimes-difficult seasons, were introduced to the Bud Walton fans for the final time.

Arkansas' fans created the noisiest environment Coach Nolan Richardson, his players and long-time followers of the program could ever remember. An overflow crowd of 20,298 nearly shook the building with an incredible level of exhortation. Not a player or coach on either side completed an interview without mentioning the crowd.

The game itself was airtight throughout the first half. The Hogs surged ahead by 10 points twice but a last second three-pointer by Tiger star Chris Porter carved the advantage to four by intermission. It was a one-point game

with 16:26 left but a rebound basket by Hood spurred the Razorbacks to a 30-10 run that left Auburn in shock. Both teams were quick, but the Tigers must have thought there were more than five Hogs on the floor as the noise pushed Arkansas beyond its highest previous performance level of the campaign.

When it was over, the Razorbacks had a 16-point victory and a spot secured in the NCAA Tournament, Bradley hit five three-pointers and finished with 23 points. Hood had 18 points and 13 rebounds. Reid earned 10 points and 10 assists. Junior Chris Walker added 21 points.

It was Arkansas' finest execution of the season and the entire state was buzzing about the contest long after the season was concluded.

Following a win over No. 5 Kentucky five days earlier, Kareem Reid's 10 points and 10 assists helped the Razorbacks knock off second-ranked Auburn, which came in 25-1, in 1999

#### ARKANSAS 104, AUBURN 88

##Player	FG	FGA	FG	FGA	FT	FTA	0F	DE	Tot	PF	TP	Α	TO	BLK	S	MIN
4 Chris Porter *	7	15	1	2	9	10	3	8	11	3	24	1	4	1	1	32
13 Bryant Smith *	3	8	0	1	5	7	6	1	7	2	11	0	1	0	0	27
34 Mamadou N'diaye *	4	6	0	0	0	0	4	4	8	3	8	1	1	1	0	26
10 Scott Pohlman *	5	15	4	8	0	0	4	1	5	3	14	2	0	0	1	32
50 Doc Robinson *	2	12	1	3	2	3	2	2	4	3	7	3	2	ō	1	29
42 Adrian Chilliest	2	3	Ô	1	0	1	0	0	Ó	1	4	2	0	ō	Ó	13
3 Reggie Sharp	0	5	Ō	2	ō	Ô	1	3	4	1	Ó	2	2	ō	ō	11
23 Daymeon Fishback	5	6	3	3	ō	ō	2	2	4	2	13	1	1	ō	ō	16
12 Jay Heard	1	6	1	4	ñ	0	1	0	1	3	3	n	2	ñ	1	6
31 Mack McGadney	2	5	ó	3	Õ	Õ	ò	Õ	ò	5	4	Õ	ō	Õ	ó	5
40 Abe Smith	ñ	Õ	Õ	Õ	Õ	Õ	ñ	Õ	Õ	0	ó	1	ő	Õ	0	1
45 Adrian Person	ñ	2	ñ	2	ñ	ñ	ñ	1	1	ñ	ň	'n	ň	ñ	0	2
TEAM	Ŭ	-	•	-	·	·	4	i	5	·	·	·	·	·	·	_
Totals	31	83	10	29	16	21	27	23	50	26	88	13	13	2	4	200
FG%		lalf: 13-				Half: 1					e: .373			BALL		
3-Pt. FG%		lalf: 6-1				Half: 4					e: .345			DUNDS		
F Throw%	1st H	lalf: 8-1	2 .667		2nd	Half: 8	-9 .88	9		Gam	e: .762		1			
ARKANSAS																
ARKANSAS	Tot-F	G	3-P1				Reb	ounds								
ARKANSAS ##Player	Tot-F FG	G FGA	3-Pt	FGA	FT	FTA	Reb	ounds DE	Tot	PF	TP	A	то	BLK	s	MIN
					<b>FT</b> 1	FTA 2			Tot 3	<b>PF</b> 3	9	<b>A</b>	0	BLK 2	<b>S</b>	20
##Player	FG	FGA	FG	FGA			OF	DE								20
##Player 15 Chris Jefferies *	FG 4	FGA 7	<b>FG</b> 0	FGA 1	1	2	OF 1	DE 2	3	3	9	1	0	2	ō	20
##Player 15 Chris Jefferies * 41 Chris Walker *	<b>FG</b> 4 6	<b>FGA</b> 7 11	<b>FG</b> 0 5	<b>FGA</b> 1 7	1	2	<b>OF</b> 1 3	<b>DE</b> 2 4	3	3	9 21	1 2	0	2	0	20 32 26
##Player 15 Chris Jefferies * 41 Chris Walker * 55 Derek Hood *	<b>FG</b> 4 6 9	FGA 7 11 11	<b>FG</b> 0 5	<b>FGA</b> 1 7 0	1 4 0	2 6 1	<b>OF</b> 1 3 6	<b>DE</b> 2 4 7	3 7 13	3 1 3	9 21 18	1 2 6	0 3 1	2 0 2	0 0	20 32 26 29
##Player 15 Chris Jefferies * 41 Chris Walker * 55 Derek Hood * 12 Kareem Reid *	FG 4 6 9 2	FGA 7 11 11 11	FG 0 5 0 0	FGA 1 7 0 6	1 4 0 6	2 6 1 6	<b>OF</b> 1 3 6 2	<b>DE</b> 2 4 7	3 7 13 3	3 1 3 3	9 21 18 10	1 2 6 10	0 3 1	2 0 2 0	0 0 0 3	20 32 26 29 26
##Player 15 Chris Jefferies * 41 Chris Walker * 55 Derek Hood * 12 Kareem Reid * 22 Pat Bradley *	FG 4 6 9 2 7	FGA 7 11 11 11 11 11	FG 0 5 0 0 5 5	FGA 1 7 0 6 7	1 4 0 6 4	2 6 1 6 6	0F 1 3 6 2 0	DE 2 4 7 1 2	3 7 13 3 2	3 1 3 3 3	9 21 18 10 23	1 2 6 10	0 3 1 1 2	2 0 2 0 0	0 0 0 3 0	20 32 26 29 26 22
##Player 15 Chris Jefferies * 41 Chris Walker * 55 Derek Hood * 12 Kareem Reid * 22 Pat Bradley * 5 T.J. Cleveland 13 Brandon Dean	FG 4 6 9 2 7 1	FGA 7 11 11 11 11 4	FG 0 5 0 0 5 0	FGA 1 7 0 6 7 3	1 4 0 6 4	2 6 1 6 6 2	OF 1 3 6 2 0	DE 2 4 7 1 2 5	3 7 13 3 2 6	3 1 3 3 3 2	9 21 18 10 23 3	1 2 6 10 1	0 3 1 1 2 2	2 0 2 0 0	0 0 0 3 0	20 32 26 29 26 22 13
##Player 15 Chris Jefferies * 41 Chris Walker * 55 Derek Hood * 12 Kareem Reid * 22 Pat Bradley * 5 T.J. Cleveland 13 Brandon Dean 23 Teddy Gipson	FG 4 6 9 2 7 1 4	FGA 7 11 11 11 11 4 7	FG 0 5 0 0 5 0 1	FGA 1 7 0 6 7 3 1	1 4 0 6 4 1 0	2 6 1 6 6 2	OF 1 3 6 2 0 1	DE 2 4 7 1 2 5 2 1	3 7 13 3 2 6 3	3 1 3 3 3 2 2	9 21 18 10 23 3 9	1 2 6 10 1 2 0	0 3 1 1 2 2	2 0 2 0 0 0	0 0 0 3 0 1 3	20 32 26 29 26 22 13 15
##Player 15 Chris Jefferies * 41 Chris Walker * 55 Derek Hood * 12 Kareem Reid * 22 Pat Bradley * 5 T.J. Cleveland 13 Brandon Dean 23 Teddy Gipson 52 Jason Jennings	FG 4 6 9 2 7 1 4 1 0	FGA 7 11 11 11 11 4 7 5	FG 0 5 0 0 5 0 1 0	FGA 1 7 0 6 7 3 1 2	1 4 0 6 4 1	2 6 1 6 6 2 0 2	0F 1 3 6 2 0 1 1	DE 2 4 7 1 2 5 2	3 7 13 3 2 6 3 2	3 1 3 3 3 2 2	9 21 18 10 23 3	1 2 6 10 1 2 0 4	0 3 1 1 2 2 1	2 0 2 0 0 0 0	0 0 0 3 0 1 3 1	20 32 26 29 26 22 13 15
##Player 15 Chris Jefferies * 41 Chris Walker * 55 Derek Hood * 55 Derek Hood * 22 Pat Bradley * 5 T.J. Cleveland 5 T.J. Cleveland 23 Teddy Gipson 52 Jason Jennings 54 Joe Dean Davenport	FG 4 6 9 2 7 1 4 1 0	FGA 7 11 11 11 11 4 7 5 0	FG 0 5 0 0 5 0 1 0 0 0 0	FGA 1 7 0 6 7 3 1 2 0	1 4 0 6 4 1 0 2 2	2 6 1 6 6 2 0 2 4	0F 1 3 6 2 0 1 1 1 0	DE 2 4 7 1 2 5 2 1 3	3 7 13 3 2 6 3 2 3	3 1 3 3 3 2 2 0 2	9 21 18 10 23 3 9 4 2	1 2 6 10 1 2 0 4 0	0 3 1 1 2 2 1 1	2 0 2 0 0 0 0 0	0 0 0 3 0 1 3 1 0	20 32 26 29 26 22 13 15 5
##Player 15 Chris Jefferies * 41 Chris Walker * 55 Derek Hood * 12 Kareem Reid * 22 Pat Bradley * 5 T.J. Cleveland 13 Brandon Dean 23 Teddy Gipson 52 Jason Jennings	FG 4 6 9 2 7 1 4 1 0 0	FGA 7 11 11 11 11 4 7 5 0 0	FG 0 5 0 0 5 0 1 0 0 0	FGA 1 7 0 6 7 3 1 2 0 0	1 4 0 6 4 1 0 2 2 2	2 6 1 6 6 2 0 2 4 2	OF 1 3 6 2 0 1 1 1 0 1	DE 2 4 7 1 2 5 2 1 3 0	3 7 13 3 2 6 3 2 3	3 1 3 3 3 2 2 0 2	9 21 18 10 23 3 9 4 2	1 2 6 10 1 2 0 4 0 0	0 3 1 1 2 2 1 1 0	2 0 2 0 0 0 0 0	0 0 0 3 0 1 3 1	20 32 26 29 26 22 13 15 5
##Player 15 Chris Jefferies * 41 Chris Walker * 55 Derek Hood * 12 Kareem Reid * 22 Pat Bradley * 5 T.J. Cleveland 13 Brandon Dean 23 Teddy Gipson 52 Jason Jennings 54 Joe Dean Davenport 24 Lance Keeling 4 Jason Gillbert	FG 4 6 9 2 7 1 4 1 0 0 0 0	FGA 7 11 11 11 11 4 7 5 0 0 1 1	FG 0 5 0 0 5 0 0 0 0 0 0 0 0	FGA 1 7 0 6 7 3 1 2 0 0	1 4 0 6 4 1 0 2 2 2	2 6 1 6 6 2 0 2 4 2	OF 1 3 6 2 0 1 1 1 0 1 1	DE 2 4 7 1 2 5 2 1 3 0 0 0 0	3 7 13 3 2 6 3 2 3 1 1	3 1 3 3 3 2 2 0 2 0	9 21 18 10 23 3 9 4 2 2	1 2 6 10 1 2 0 4 0 0	0 3 1 1 2 2 1 1 0 0	2 0 2 0 0 0 0 0 0	0 0 0 3 0 1 3 1 0 0	20 32 26 29 26 22 13 15 5
##Player 15 Chris Jefferies * 41 Chris Walker * 55 Derek Hood * 12 Kareem Reid * 22 Pat Bradley * 5 T.J. Cleveland 13 Brandon Dean 23 Teddy 6jpson 52 Jason Jennings 54 Joe Dean Davenport 24 Lance Keeling	FG 4 6 9 2 7 1 4 1 0 0 0 0	FGA 7 11 11 11 11 4 7 5 0 0 1 1	FG 0 5 0 0 5 0 0 0 0 0 0 0 0	FGA 1 7 0 6 7 3 1 2 0 0	1 4 0 6 4 1 0 2 2 2	2 6 1 6 6 2 0 2 4 2	OF 1 3 6 2 0 1 1 1 0 1	DE 2 4 7 1 2 5 2 1 3 0 0	3 7 13 3 2 6 3 2 3 1	3 1 3 3 3 2 2 0 2 0	9 21 18 10 23 3 9 4 2 2	1 2 6 10 1 2 0 4 0 0	0 3 1 1 2 2 1 1 0 0	2 0 2 0 0 0 0 0 0	0 0 0 3 0 1 3 1 0 0	20 32 26 29 26 22 13 15 5 8
##Player 15 Chris Jefferies * 41 Chris Walker * 55 Derek Hood * 12 Kareem Reid * 22 Pat Bradley * 5 T.J. Cleveland 13 Brandon Dean 13 Brandon Dean 52 Jason Jennings 52 Jason Jennings 54 Joe Dean Davenport 24 Lance Keeling 4 Jason Gilbert TEAM Totals	FG 4 6 9 2 7 1 4 1 0 0 0 1 1 35	FGA 7 11 11 11 11 4 7 5 0 0 1 2 70	FG 0 5 0 0 5 0 0 1 0 0 0 0 1 1 12	FGA 1 7 0 6 7 3 1 2 0 0 1 2 3 3	1 4 0 6 4 1 0 2 2 2 0 0	2 6 1 6 6 2 0 2 4 2 0 0	OF 1 3 6 2 0 1 1 1 0 1 1 0 0 1 7	DE 2 4 7 1 2 5 2 1 3 0 0 0 2 2 29	3 7 13 3 2 6 3 2 3 1 1 0 2	3 1 3 3 3 2 2 0 0 0 0	9 21 18 10 23 3 9 4 2 2 0 3	1 2 6 10 1 2 0 4 0 0 1 0	0 3 1 1 2 2 2 1 1 0 0 1 0	2 0 2 0 0 0 0 0 0 0 0 0	0 0 0 3 0 1 3 1 0 0 0	20 32 26 29 26 22 13 15 5 8
##Player 15 Chris Jefferies * 41 Chris Walker * 55 Derek Hood * 12 Kareem Reid * 22 Pat Bradley * 5 T.J. Cleveland 13 Brandon Dean 23 Teddy Gipson 52 Jason Jennings 54 Joe Dean Davenport 24 Lance Keeling 4 Jason Gilbert TEAM Totals F69%	FG 4 6 9 2 7 1 4 1 0 0 0 1 1 35 1st H	FGA 7 11 11 11 11 11 4 7 5 0 0 1 2 70 laif: 14-	FG 0 5 0 0 5 0 1 0 0 0 1 1 12	FGA 1 7 0 6 7 3 1 2 0 0 1 2 3 3	1 4 0 6 4 1 0 2 2 2 0 0	2 6 1 6 6 2 0 2 4 2 0 0	OF 1 3 6 2 0 1 1 1 0 1 1 0 0 1 7	DE 2 4 7 1 2 5 2 1 3 0 0 0 2 29 568	3 7 13 3 2 6 3 2 3 1 1 0 2	3 1 3 3 3 2 2 0 0 0 0 0 0	9 21 18 10 23 3 9 4 2 2 0 3	1 2 6 10 1 2 0 4 0 0 1 0	0 3 1 1 2 2 1 1 0 0 0 1 0	2 0 2 0 0 0 0 0 0 0 0 0 0	0 0 0 3 0 1 3 1 0 0 0	MIN 20 32 26 29 26 22 13 15 5 8 2 2
##Player 15 Chris Jefferies * 41 Chris Walker * 55 Derek Hood * 12 Kareem Reid * 22 Pat Bradley * 5 T.J. Cleveland 13 Brandon Dean 13 Brandon Dean 52 Jason Jennings 52 Jason Jennings 54 Joe Dean Davenport 24 Lance Keeling 4 Jason Gilbert TEAM Totals	FG 4 6 9 2 7 1 4 1 0 0 0 1 1 35 1 st H 1 st H	FGA 7 11 11 11 11 4 7 5 0 0 1 2 70	FG 0 5 0 0 5 0 1 0 0 0 1 1 12 33 .42 4 .500	FGA 1 7 0 6 7 3 1 2 0 0 1 2 3 4	1 4 0 6 4 1 0 2 2 2 0 0 0 <b>22</b> 2 <b>20</b> 0	2 6 1 6 6 2 0 2 4 2 0 0	OF 1 3 6 2 0 1 1 1 0 1 1 1 0 1 1 1 1 1 1 1 1 1 1 1 1 1	DE 2 4 7 1 2 5 2 1 3 0 0 0 2 29 568 13	3 7 13 3 2 6 3 2 3 1 1 0 2	3 1 3 3 3 2 2 0 0 0 0 0 0 0 Gam	9 21 18 10 23 3 9 4 2 2 0 3	1 2 6 10 1 2 0 4 0 0 1 0	0 3 1 1 2 2 1 1 0 0 0 1 0	2 0 2 0 0 0 0 0 0 0 0 0	0 0 0 3 0 1 3 1 0 0 0	20 32 26 29 26 22 13 15 5 8 2

AUBURN

Arkansas



# AL

# ARKANSAS' NCA

# **CHAMPIONSHIPS**

1994 Team Champion

#### INDIVIDUAL STATISTICAL CHAMPIONS

1991 Oliver Miller, 70.4 field goal percentage (254-361) 1976 Sidney Moncrief, 66.5 field goal percentage (149-224)\* 1974 Rickey Medlock, 91.6 free throw percentage (87-95)

**1961-63** Tommy Boyer, 89.2 career free throw percentage (315-353)\*\* 1963 Tommy Boyer, 44 consecutive free throws, most by a major

college player\*

1963 Tommy Boyer, 91.3 free throw percentage (147-161) 1962 Tommy Boyer, 93.3 free throw percentage (125-134)

(all-time NCAA record at the time)

\* All-time NCAA record for a freshman

\*\* Since broken

#### **TEAM STATISTICAL CHAMPIONS**

1999 292 three-point field goals made 1995 361 three-point field goals made\* 1995 721 assists 1995 3,416 points scored 1995 445 steals

1995 39 games played

**1994** 91.2 winning percentage (31-3) 1994 301 three-point field goals made

1994 687 assists

1994 20.2 assists per game Scotty Thurman's pull-up jumper with eight seconds left was the game-winner against Kentucky.

**1994** 91.2 winning percentage (31-3) 1994 17.9-point margin of victory (93.4-75.6)


1992 1991 3.783 points scored

1991 467 steals

1989 11.6 steals (372 in 32 games)

1978 54.6 field goal percentage (1,060-1,943) 1977 54.5 field goal percentage (849-1,558) 1962 .776 free throw percentage (502-647)

\* All-time NCAA record



#### **ARKANSAS 94, KENTUCKY 92**

		, II,	•	J	INE	NA >			•	-,	/ /					
KENTUCKY																
	Tot-		3-P				Rebou									
##Player	FG	FGA	FG		FT	FTA	0F	DE	Tot	PF	TP	Α	TO	BLK	S	MI
12 Rodrick Rhodes *	4	13	1	6	2	2	0	3	3	2	-11	7	4	0	2	3
40 Walter McCarty *	7	9	2	3	0	0	2	5	7	4	16	2	0	0	0	2
10 Andre Riddick *	1	6	0	0	0	1	3	5	8	4	2	1	1	3	0	2
00 Tony Delk *	9	15	6	9	7	8	1	2	3	3	31	2	3	0	1	3
15 Jeff Sheppard *	5	9	2	5	2	2	1	2	3	5	14	2	3	0	0	2
32 Jared Prickett	1	2	0	0	0	0	0	1	1	2	2	0	1	0	0	
25 Anthony Epps	2	3	2	3	2	2	0	0	0	0	8	4	1	0	1	- 1
24 Antoine Walker	1	3	1	1	0	0	0	1	1	1	3	1	2	1	0	1
41 Mark Pope	1	2	0	0	3	4	1	1	2	4	5	0	0	0	0	1
3 Chris Harrison	0	1	0	1	0	0	0	0	0	1	0	0	0	0	0	
34 Scott Padgett	0	0	0	0	0	0	0	0	0	0	0	0	0	0	0	
22 Allen Edwards	0	1	0	1	0	0	0	0	0	0	0	0	0	0	0	
TEAM							2	2	4							
Totals	31	64	14	29	16	19	10	22	32	26	92	19	15	4	4	20
		Half: 1						-34 .47			: .484		BALL			
3-Pt. FG%	1st l	Half: 9 Half: 8	16 .5	63		2nd	Haif: 16 Haif: 5- Haif: 8-	13 .385	-	Game	: .484 : .483 : .842		UNDS			
FG% 3-Pt. FG% F Throw% ARKANSAS	1st i	Half: 9- Half: 8-	-16 .5 -11 .7	63 '27		2nd	Half: 5- Half: 8-	13 .385 8 1.000	-	Game	: .483	REBO				
3-Pt. FG% F Throw% ARKANSAS	1st   1st   Tot-	Half: 9- Half: 8- FG	16 .5 11 .7	i63 /27		2nd 2nd	Half: 5- Half: 8- Rebou	13 .385 8 1.000 nds		Game Game	e: .483 e: .842	REBO	UNDS			
3-Pt. FG% F Throw% ARKANSAS ##Player	1st   1st   Tot-	Half: 9- Half: 8- FG FGA	16 .5 11 .7 3-P	663 727 t FGA	FT	2nd 2nd FTA	Half: 5- Half: 8- Rebou OF	13 .385 8 1.000 nds DE	Tot	Game Game	: .483 :: .842	REBO 2	TO	BLK	s	
3-Pt. FG% F Throw% ARKANSAS ##Player 34 Corliss Williamson	1st   1st   Tot-  FG * 9	Half: 9- Half: 8- FG FGA 15	3-P FG	663 727 t FGA	10	2nd 2nd FTA 13	Half: 5- Half: 8- Rebou OF 2	13 .385 8 1.000 nds DE 7	Tot 9	Game Game	:: .483 :: .842 TP 28	2 A 3	TO 2	3	2	
3-Pt. FG% F Throw% ARKANSAS ##Player 34 Corliss Williamson 30 Scotty Thurman *	1st   1st   1st   FG * 9	Half: 9- Half: 8- FG FGA 15 6	3-P FG 0	663 727 t FGA 0 5	10	2nd 2nd FTA 13 8	Rebou 0F 2	13 .385 8 1.000 nds DE 7 4	<b>Tot</b> 9 4	Game Game	:: .483 :: .842 TP 28 22	REB0 2 A 3 2	TO 2 2 2	3	2	3
3-Pt. FG% F Throw% ARKANSAS ##Player 34 Corliss Williamson 30 Scotty Thurman * 15 Dwight Stewart *	1st   1st   1st   FG * 9 5 2	Half: 9- Half: 8- FG FGA 15 6 7	3-P FG 0 4	663 727 t FGA 0 5	10 8 0	2nd 2nd FTA 13 8 0	Rebou OF 2 0	13 .385 8 1.000 nds DE 7 4 3	<b>Tot</b> 9 4 3	Game Game	TP 28 22 6	A 3 2 2 2	TO 2 2 3 3	3 0 2	1 0	3
3-Pt. FG% F Throw% ARKANSAS ##Player 34 Corliss Williamson 30 Scotty Thurman * 15 Dwight Stewart *	1st   1st   1st   FG * 9	Half: 9- Half: 8- FG FGA 15 6 7 5	3-P FG 0	663 727 t FGA 0 5	10	2nd 2nd FTA 13 8	Rebou OF 2 0 0	13 .385 8 1.000 nds DE 7 4	<b>Tot</b> 9 4	Game Game	TP 28 22 6 9	REB0 2 A 3 2	TO 2 2 2	3	2	3
3-Pt. FG% F Throw% ARKANSAS ##Player 34 Corliss Williamson 30 Scotly Thurman * 15 Dwight Stewart * 12 Clint McDaniel *	1st   1st   1st   FG * 9 5 2	Half: 9- Half: 8- FG FGA 15 6 7 5	3-P FG 0 4 2 1	663 727 t FGA 0 5 5 4 1	10 8 0	2nd 2nd FTA 13 8 0	Rebou OF 2 0 1 2	13 .385 8 1.000 nds DE 7 4 3	<b>Tot</b> 9 4 3	Game Game	#: .483 #: .842 TP 28 22 6 9 8	A 3 2 2 2	TO 2 2 3 3	3 0 2	1 0	3 1 3
3-Pt. FG% F Throw% ARKANSAS ##Player 34 Corliss Williamson 30 Scotty Thurman * 15 Dwight Stewart * 12 Clint McDaniel * 14 Corey Beck *	1st   1st   1st   FG * 9 5 2 2	FG FGA 15 6 7 5 6 6	3-P FG 0 4 2	663 /27 t FGA 0 5 5 4 1 2	10 8 0 4	2nd 2nd FTA 13 8 0 6	Rebou 0F 2 0 0 1 2	13 .385 8 1.000 nds DE 7 4 3 0 4 0	<b>Tot</b> 9 4 3 1	Game Game	:: .483 :: .842 TP 28 22 6 9 8	<b>A</b> 3 2 4 8 0	TO 2 2 3 2 4 1	3 0 2 0	2 1 0 2	3 1 3 3
3-Pt. F6% F Throw% ARKANSAS ##Player 34 Corliss Williamson 30 Dwight Stewart * 12 Clint McDaniel * 14 Corey Beck * 23 Reggie Garrett	1st   1st   1st   7ot-  FG * 9 5 2 2 2	Half: 9- Half: 8- FG FGA 15 6 7 5	3-P FG 0 4 2 1	663 127 t FGA 0 5 5 4 1 2 2	10 8 0 4 4	2nd 2nd FTA 13 8 0 6 5	Rebou OF 2 0 1 2	13 .385 8 1.000 nds DE 7 4 3 0 4	Tot 9 4 3 1 6	FF 1 2 5 2 4 4 1 1	#: .483 #: .842 TP 28 22 6 9 8	A 3 2 2 4 4 8	TO 2 2 3 2 4	3 0 2 0 0	2 1 0 2 1	3
3-Pt. FG% F Throw% ARKANSAS ##Player 34 Corliss Williamson 30 Scotty Thurman * 15 Dwight Stewart * 12 Clint McDaniel * 14 Corey Beck * 23 Reggie Garrett 44 Darnell Robinson	1st   1st   1st   7ot- FG * 9 5 2 2 2 2 3	FG FGA 15 6 7 5 6 8 4	3-P FG 0 4 2 1 0 1	663 /27 t FGA 0 5 5 4 1 2	10 8 0 4 4 1	2nd 2nd FTA 13 8 0 6 5 1	Rebou 0F 2 0 0 1 2	13 .385 8 1.000 nds DE 7 4 3 0 4 0	Tot 9 4 3 1 6 0 4 0	PF 1 2 5 2 4 4 1 1 1	:: .483 :: .842 TP 28 22 6 9 8	<b>A</b> 3 2 4 8 0	TO 2 2 3 2 4 1	3 0 2 0 0	2 1 0 2 1 0	3 1 3 3
3-Pt. F6% F Throw% ARKANSAS ##Player 34 Corliss Williamson 30 Scotty Thurman * 15 Dwight Stewart * 12 Clint McDanie! * 14 Corey Beck * 23 Reggie Garrett 44 Corey Beck * 31 Al Dillard	1st   1st   1st   FG * 9 5 2 2 2 2 3 4	FG FGA 15 6 7 5 6 8	3-P FG 0 4 2 1 0 1 0	663 127 t FGA 0 5 5 4 1 2 2	10 8 0 4 4 1 0 0	2nd 2nd FTA 13 8 0 6 5 1 0	Rebou OF 2 0 1 2 0 2	13 .385 8 1.000 nds DE 7 4 3 0 4 0 2	Tot 9 4 3 1 6 0 4 0 2	PF 1 2 5 2 4 4 1 1 0	:: .483 :: .842 TP 28 22 6 9 8 8	<b>A</b> 3 2 4 8 0 1 0 0	TO 2 2 3 2 4 1 1 3 1 0	3 0 2 0 0 0 1	2 1 0 2 1 0 1 0	3 1 3 3
3-Pt. FG% F Throw% ARKANSAS ##Player	Tot-  FG * 9 5 2 2 2 3 4 2	FG FGA 15 6 7 5 6 8 4	3-P FG 0 4 2 1 0 1	663 127 t FGA 0 5 5 4 1 2 2 2	10 8 0 4 4 1 0	2nd 2nd FTA 13 8 0 6 5 1 0 0	Rebou OF 2 0 1 2 0 2 0	nds DE 7 4 3 0 4 0 2 0	Tot 9 4 3 1 6 0 4 0	PF 1 2 5 2 4 4 1 1 1	**: .483 **: .842 ************************************	A 3 2 2 4 8 0 1 0	TO 2 2 3 2 4 1 3 1	3 0 2 0 0 0	2 1 0 2 1 0 1 0	3 1 3 3
3-Pt. F6% F Throw%  ARKANSAS  ##Player 34 Corliss Williamson 30 Scotty Thurman * 15 Dwight Stewart 12 Clint McDaniel * 14 Corey Beck * 23 Reggie Garrett 44 Darnell Robinson 3 Al Dillard 3 Lee Wilson	Tot-I FG * 9 5 2 2 2 3 4 2 0	FG FGA 15 6 7 5 6 8 4 1	3-P FG 0 4 2 1 0 1 0	663 127 t FGA 0 5 5 4 1 2 2 2 2	10 8 0 4 4 1 0 0	2nd 2nd FTA 13 8 0 6 5 1 0 0	Rebou OF 2 0 1 2 0 2 0 1	nds DE 7 4 3 0 4 0 2 0 1	Tot 9 4 3 1 6 0 4 0 2	PF 1 2 5 2 4 4 1 1 0	TP 28 22 6 9 8 8 8 5 0	<b>A</b> 3 2 4 8 0 1 0 0	TO 2 2 3 2 4 1 1 3 1 0	3 0 2 0 0 0 1	2 1 0 2 1 0 1 0	MI 3 3 1 3 3 1

1st Half: 14-28 .500 1st Half: 7-12 .583 1st Half: 14-16 .875

Officials: John Clougherty, Tom Lopes, David Day Technical fouls: Kentucky – Sheppard

Attendance: 20,298

Score by Periods

Rentucky's second-ever trip to Fayetteville was a highly-anticipated event. CBS moved the game to Super Bowl Sunday to ensure a large audience for the nationally televised event.

The Wildcats were 13-2, including 7-0 in the Southeastern Conference. Arkansas, the preseason No. 1 choice and defending national champion, had looked vulnerable at times during the season and was 15-4 with a 4-3 SEC mark.

By halftime it was obvious another special event was taking place, just as every Arkansas-Kentucky game had been. The Wildcats led by one when Reggie Garrett stunned the visitors with a halfcourt buzzer shot to give UA a 49-47 halftime lead.

UA was tied or led the entire second half until Walter McCarty's short jumper gave Kentucky an 82-80 lead with 5:19 left. From that point on, neither team led by more than four, and there were three ties and three lead changes.

The teams traded salvos until Clint McDaniel made just one free throw with 51 seconds remaining. When McCarty scored on a putback with 24 seconds to go, UK led by one.

Scotty Thurman, UA's greatest last-second shot maker ever, made sure the crowd went home happy. He drove past UK defenders, pulled up and hit an 18-footer with eight seconds to go to put the Razorbacks in front for good. McDaniel made a baseline steal in the final second and hit a free throw for the final two-point margin.

Thurman and Corliss Williamson combined for 50 points as the Hogs won their fourth straight regular season game over the Wildcats.





#### A COM

80

UA Basketball // Postseason resu

# **UAIN THE** POSTSEASON

#### NCAA Tournament Results (39-26, .600)

(27 NCAA Tournament appearances - ties for eighth-most in the nation)\*

#### 2001 WEST REGIONAL

1st rnd: Georgetown 63, Arkansas 61

#### **SOUTH REGIONAL**

1st rnd: Miami (Fla.) 75, Arkansas 71

#### 1999 **WEST REGIONAL**

1st rnd: Arkansas 94. Siena 80 2nd rnd: Iowa 82, Arkansas 72

#### 1998 WEST REGIONAL

1st rnd: Arkansas 74. Nebraska 65 2nd rnd: Utah 69, Arkansas 65

#### 1996 EAST REGIONAL

1st rnd: Arkansas 86, Penn State 80 2nd rnd: Arkansas 65, Marquette 56 Regional semifinal (Sweet 16): Massachusetts 79, Arkansas 63

#### **MIDWEST REGIONAL**

1st rnd: Arkansas 79, Texas Southern 78 2nd rnd: Arkansas 96, Syracuse 94 (OT) Regional semifinal (Sweet 16): Arkansas 96, Memphis 91 (OT) Regional Final (Elite Eight): Arkansas 68, Virginia 61

#### **FINAL FOUR**

Semifinal: Arkansas 75, North Carolina 68 Championship game: UCLA 89, Arkansas 78 (National Runner-Up)

#### 1994 **MIDWEST REGIONAL**

1st rnd: Arkansas 94, North Carolina A&T 79 2nd rnd: Arkansas 85, Georgetown 73 Regional semifinal (Sweet 16): Arkansas 103, Tulsa 84 Regional final (Elite Eight): Arkansas 76, Michigan 68

#### FINAL FOUR

Semifinal: Arkansas 91, Arizona 82 Championship game: Arkansas 76, Duke 72 (National Champion)

#### **EAST REGIONAL** 1993

1st rnd: Arkansas 94, Holy Cross 64 2nd rnd: Arkansas 80, St. John's 74 Regional semifinal (Sweet 16): North Carolina 80. Arkansas 74

#### **MIDWEST REGIONAL**

1st rnd: Arkansas 80, Murray State 60 2nd rnd: Memphis State 82, Arkansas 80

#### **SOUTHEAST REGIONAL**

1st rnd: Arkansas 117, Georgia State 76 2nd rnd: Arkansas 97, Arizona State 90 Regional semifinal (Sweet 16): Arkansas 93, Alabama 70 Regional final (Elite Eight): Kansas 93, Arkansas 81

#### 1990 MIDWEST REGIONAL

1st rnd: Arkansas 68, Princeton 64 2nd rnd: Arkansas 86, Dayton 84 Regional semifinal (Sweet 16): Arkansas 96, North Carolina 73 Regional final (Elite Eight): Arkansas 88, Texas 85

#### **FINAL FOUR**

Semifinal: Duke 97, Arkansas 83

#### **MIDWEST REGIONAL**

1st rnd: Arkansas 120. Lovola-Marymount 101 2nd rnd: Louisville 93. Arkansas 74

#### 1988 SOUTHEAST REGIONAL

1st rnd: Villanova 82, Arkansas 74

#### 1985 WEST REGIONAL

1st rnd: Arkansas 63, Iowa 54 2nd rnd: St. John's 68, Arkansas 65

#### **EAST REGIONAL** 1984

2nd rnd: Virginia 53, Arkansas 51 (OT)

#### 1983 MIDEAST REGIONAL

2nd rnd: Arkansas 78, Purdue 68 Regional semifinal (Sweet 16): Louisville 65, Arkansas 63

#### 1982 MIDWEST REGIONAL

2nd rnd: Kansas State 65, Arkansas 64

#### 1981 MIDWEST REGIONAL

1st rnd: Arkansas 73. Mercer 67 2nd rnd: Arkansas 74, Louisville 73 Regional semifinal (Sweet 16): LSU 72, Arkansas 56

#### 1980 **MIDWEST REGIONAL**

1st rnd: Kansas State 71, Arkansas 53

#### 1979 MIDWEST REGIONAL

2nd rnd: Arkansas 74, Weber State 63 Regional semifinal (Sweet 16): Arkansas 73, Louisville 62 Regional final (Elite Eight): Indiana State 73. Arkansas 71

#### 1978 FAR WEST REGIONAL

1st rnd: Arkansas 73, Weber State 52 Regional semifinal (Sweet 16): Arkansas 74, UCLA 70 Regional final (Elite Eight): Arkansas 61, California State-Fullerton 58

#### **FINAL FOUR**

Semifinal: Kentucky 64, Arkansas 59 Third-place game: Arkansas 71, Notre Dame 69

#### 1977 MIDWEST REGIONAL

1st rnd: Wake Forest 86, Arkansas 80

#### 1958 WEST REGIONAL

Regional final (Flite Fight): Oklahoma State 65, Arkansas 40 Regional consolation: Cincinnati 97. Arkansas 62

#### 1949 WESTERN REGIONAL

Regional final (Elite Eight): Oregon State 56, Arkansas 38 Regional consolation: Arkansas 64, Wyoming 40

#### 1945 WESTERN REGIONAL

Regional final (Elite Eight): Arkansas 79, Oregon 76

#### FINAL FOUR

Oklahoma A&M 68, Arkansas 41

#### 1941 WESTERN REGIONAL

Regional final (Elite Eight): Arkansas 52, Wyoming 40

#### FINAL FOUR

Semifinal: Washington State 64, Arkansas 53

#### **National Invitation Tournament Results** (4-3, .571)

at Arkansas 67, Arkansas St. 64 (OT) 1987 at Nebraska 78, Arkansas 71 (2nd round)

1997 at Arkansas 101, Northern Arizona 75 at Arkansas 76, Pittsburgh 71 (2nd round) at Arkansas 86, Nevada-Las Vegas 73 (quarterfinals)

#### FINAL FOUR (New York, N.Y.)

Michigan 77, Arkansas 62 (semifinals) Connecticut 74, Arkansas 64 (3rd place)

#### Preseason NIT Results (4-2, .667)

at Arkansas 107, Vanderbilt 70 at Arkansas 110, Oklahoma 88

#### FINAL FOUR (New York, N.Y.)

Arkansas 98, Duke 88 (semifinals) Arizona 89, Arkansas 77 (finals)

2002 at Arkansas 64, Maine 47 Wake Forest 76, at Arkansas 71

\* UA received a bid in 1944 but was unable to participate due to an automobile accident prior to the tournament.

#### Arkansas' School Records in NCAA Tournament Play

#### **INDIVIDUAL RECORDS**

#### Most Points

(single game) 34, Mario Credit vs. Loyola-Marymount,

March 16, 1989

291, Corliss Williamson (1993-95) (career)

(15 games)

#### Field Goals Made

(single game) 14, Mario Credit vs. Loyola-Marymount, March 16, 1989 (21 attempts)

> 14, Todd Day vs. Alabama, March 21, 1991 (24 attempts)

(career) 123, Corliss Williamson (1993-95) (207 attempts; 15 games)

Field Goals Attempted

(single game) 24, Todd Day vs. Alabama, March 21, 1989 (14 made)

24, Corliss Williamson vs. Duke, April 4, 1994 (10 made)

207, Corliss Williamson (1993-95) (career) (123 made: 15 games)

Field Goal Percentage (min 8 attempts)

(single game) 1.000, Steve Schall vs. Weber State, March 11, 1979 (9-9)

Free Throws Attempted

(single game) 14, Sidney Moncrief vs. Louisville,

March 15, 1979 (13 made) 14, Darrell Walker vs. Purdue, March 19, 1983 (7 made)

82, Corliss Williamson (1993-95) (career) (57 made; 15 games)

#### Free Throws Made

(single game) 13, Sidney Moncrief vs. Louisville, March 15, 1979 (14 attempts)

57, Corliss Williamson (1993-95) (career) (82 attempts; 15 games)

Free Throw Percentage (min 8 attempts)

(single game) 1.000, Scott Hastings (8-8) vs. Louisville, March 14, 1981

.901, Darrell Hawkins, 20-22 (career) (1989-90, '91-92) (9 games)

**Assists** 

12, Keith Wilson vs. Loyola-Marymount, (single game)

March 16, 1989

69, Lee Mayberry (1989-92) (career)

(13 games)

Steals

(single game) 8, Alvin Robertson vs. Purdue,

March 19, 1983

8, Alvin Robertson vs. Virginia,

March 18, 1984

31, Lee Mayberry (1989-92) (career)

(13 games)

**Blocks** 

(single game) 5, Corliss Williamson vs. Tulsa,

March 25, 1994

(career) 23, Oliver Miller (1989-92)

(13 games)

Turnovers

10, Jim Counce vs. Wake Forest, (single game) March 12, 1977



Tournament game with 34 against Loyola-Marymount in 1989.

#### Minutes Played

45, Joe Kleine and Alvin Robertson (single game) vs. Virginia, March 18, 1984

483, Corliss Williamson (1993-1995) (career) (15 games)

#### **TEAM RECORDS**

**Points** 

(least)

120. vs. Lovola-Marymount. (most) March 16, 1989

(least) 38, vs. Oregon State, 1949

Field Goals Attempted

98, vs. Louisville, March 18, 1989 (most)

(35 made)

42, vs. Virginia, March 18, 1984

(20 made)

#### **Field Goals Made**

47, vs. Loyola-Marymount, (most)

March 16, 1989 (81 attempts)

(least) 13, vs. Oregon State, March 18, 1949

(63 attempts)

#### **Field Goal Percentage**

.680, vs. Wake Forest, March 12, 1977 (high)

(31-63)

(low) .206, vs. Oregon State, March 18, 1949

(13-63)

#### Free Throws Made

31, vs. Georgia State, March 15, 1991 (most)

(42 attempts)

3. vs. Cal State-Fullerton. (least)

March 18, 1978 (6 attempts)

#### Free Throws Attempted

(most) 42, vs. Georgia State, March 15, 1991

(31 made)

6, vs. Cal State-Fullerton, (least)

March 18, 1978 (3 made)

#### Free Throw Percentage (min 10 attempts)

.905, vs. Nebraska, March 12, 1998 (high)

(19-21)

.425, vs. Mercer, March 12, 1981 (low)

(19-40)

**Assists** 

32, vs. Georgia State, (most) March 15, 1991

(least) 3, vs. Villanova, March 18, 1988

Steals

18, vs. Holy Cross, March 18, 1993 (most) (least) 0, vs. Indiana State, March 17, 1979

Blocks

8, vs. Georgia State, March 15, 1991 (most)

(least) 0. twice

Turnovers

25. vs. Massachusetts. March 21, 1996 (most)

7, vs. St. John's, March 20, 1993 (least)

#### **OPPONENT SINGLE-GAME TEAM RECORDS**

**Points** (most)

101, vs. Loyola-Marymount,

March 16, 1989

40, vs. Wyoming, 1941 (least)

**Field Goals Attempted** 

98, vs. Loyola-Marymount, (most) March 16, 1989 (35 made)

39, vs. St. John's, March 16, 1985 (least)

(23 made)

Field Goals Made

(least)

35, vs. Cincinnati, March 15, 1958 (most)

(72 attempts)

15, vs. Marquette, March 21, 1996

(56 attempts)

Field Goal Percentage

(high) .630, vs. Purdue, March 19, 1983

(29-46)

.268, vs. Marquette, March 16, 1996 (low)

(15-56)

Free Throws Made

(most) 28. twice

2, vs. UCLA, March 16, 1978 (least)

(8 attempts)

Free Throws Attempted

(most) 39, vs. Duke, March 31, 1990

(28 made)

(least) 5, vs. Virginia, March 18, 1984

(3 made)

Free Throw Percentage

.875, vs. Arizona, April 2, 1994 (high) (14-16)

(low)

.250, vs. UCLA, March 16, 1978 (2-8)

Assists

28. vs. Louisville. March 18. 1989 (most)

(least) 7, vs. Utah, March 14, 1998

Steals

16, vs. North Carolina A&T, (most) March 18 1994

(least) 0, several times

Blocks

8, vs. Louisville, March 14, 1981 (most)

0. several times (least)

Turnovers

(most) 32, vs. Georgia State, March 15, 1991 (least) 7, vs. Indiana State, March 17, 1979





UA BASKETBALL // NCAA BOX SCORES

A COM

82

## ALL-TIME NCAA TOURNAMENT

#### **Arkansas' NCAA Tournament Seeding History**

(SEEDING BEGAN IN 1979)

1979:	No. 2 in Midwest	1991:	No. 1 in Southeast
1980:	No. 10 in Midwest	1992:	No. 3 in Midwest
1981:	No. 5 in Mideast	1993:	No. 4 in East
1982:	No. 4 in Midwest	1994:	No. 1 in Midwest
1983:	No. 4 in Mideast	1995:	No. 2 in Midwest
1984:	No. 2 in East	1996:	No. 12 in East
1985:	No. 9 in West	1998:	No. 6 in West
1988:	No. 11 in Southeast	1999:	No. 4 in West
1989:	No. 5 in Midwest	2000:	No. 11 in South
1990:	No. 4 in Midwest	2001:	No. 7 in West



Charles Tatum saw action for the Razorbacks in the 2000 and 2001 NCAA tournaments.

#### Arkansas' Record at NCAA Sites

Total	39-26	(26 appearances)*
Winston-Salem, N.C.	2-0	(1993)
Tampa, Fla.	1-0	(1983)
Seattle, Wash.	1-1	(1995)
Salt Lake City, Utah	1-1	(1985)
St. Louis, Mo.	1-1	(1978)
Providence, R.I.	2-0	(1996)
Oklahoma City, Okla.	2-0	(1994)
New Orleans, La.	0-1	(1981)
Norman, Okla.	0-1	(1977)
Nashville, Tenn.	0-1	(2000)
Milwaukee, Wis.	1-1	(1992)
Lincoln, Neb.	0-1	(1980)
Lawrence, Kan.	1-2	(1958,1979)
Knoxville, Tenn.	0-1	(1983)
Kansas City, Mo.	5-3	(1941,1945,1949,1995)
Indianapolis, Ind.	1-1	(1989)
East Rutherford, N.J.	0-2	(1984,1993)
Denver, Colo.	1-2	(1990,1999)
Dallas, Texas	4-1	(1982,1990,1994)
Eugene, Ore.	1-0	(1978)
Cincinnati, Ohio	1-2	(1979,1988)
Charlotte, N.C.	3-1	(1991,1994)
Boise, Idaho	1-2	(1998)
Austin, Texas	6-0	(1981,1990,1995)
Atlanta, Ga.	2-1	(1991,1996)
Albuquerque, N.M.	2-0	(1978)

\* Arkansas has earned 27 bids but did not participate in the 1944 event due to a car accident.

#### 1941

Arkansas 52, Wyoming 40 West Regional > Elite Eight March 21, 1941 Kansas City, Mo.

Arkansas					
Player	FG	FT	FTA	PF	TP
Johnny Adams	11	4	4	0	26
Gordon Carpenter	3	2	3	2	8
John Freiberger	2	3	4	2	7
R.C. Pitts	4	0	0	4	8
Clayton Wynne	0	0	0	2	0
Howard Hickey	1	1	2	4	3
O'Neal Adams	0	0	0	0	0
Totals	21	10	13	14	52
FT%: .769					

Wyoming					
Player	FG	FT	FTA	PF	TP
N. Krpan	0	1	2	2	1
Bentson	1	0	0	2	2
C. Gowdy	0	0	2	4	0
J. Weir	2	0	1	2	4
L. Muir	0	0	0	0	0
B. Strannigan	3	2	2	0	8
K. Sailors	6	5	5	2	17
C. Butcher	0	0	0	0	0
W. Rothman	3	2	3	2	8
Totals	15	10	15	14	40

		 	•••		
FT%: .667					
Score by Periods Arkansas	<b>1st</b> 29	<b>2nd</b> 23		<b>Total</b> 52	
Wyoming	18	22		40	

#### Washington St. 64, Arkansas 53 Final Four > Semifinal March 22, 1941 Kansas City, Mo.

Arkansas					
Player	FG	FT	FTA	PF	TF
Johnny Adams	10	2	5	1	22
Gordon Carpenter	2	1	3	2	5
John Freiberger	1	3	4	3	5
R.C. Pitts	5	2	4	2	12
Clayton Wynne	0	0	0	2	0
Howard Hickey	1	1	2	2	3
O'Neal Adams	2	2	3	0	6
Nobel Robbins	0	0	1	3	0
Totals	21	11	22	15	53

Washington St.					
Player	FG	FT	FTA	PF	TP
D. Gentry	4	1	2	2	9
V. Butts	5	1	1	1	11
J. Hooper	2	0	0	4	4
P. Lindeman	4	6	9	2	14
J. Zimmerman	0	0	0	2	0
K. Gebert	5	2	2	1	12

Totals	26	12	19	21	64
F. Adkkins	0	0	0	0	0
R. Sundquist	2	2	2	2	6
O. Hunt	1	0	0	3	2
M. Gilberg	3	0	3	4	6

FT%: .632			
Score by Periods	1st	2nd	Total
Arkansas	25	28	53
Washington St.	37	27	64

#### 1945

Arkansas 79, Oregon 76 **Western Regional Elite Eight** March 23, 1945 Kansas City, Mo.

Player	FG	FT	FTA		TP
Ocie Richie	6	1	1	2	13
Mike Schumchyk	7	6	9	4	20
Kenneth Kearns	0	0	0	1	0
George Kok	9	4	5	2	22
Charles Jollif	0	0	1	2	0
Bill Flynt	4	3	4	3	11
Frank Schumchyk	0	1	1	0	1
Paul Wheeler	5	2	3	0	12
	31	17	24	14	79
FT%: .708	31	"	-		,,
FT%: .708 Oregon		-	-		
FT%: .708 Oregon Player	FG 4	FT	FTA		TF 11
FT%: .708  Oregon Player Smith	FG	<b>FT</b> 3	FTA	PF	TF
Totals  FT%: .708  Oregon Player Smith R. Berg D. Wilkins	FG 4	FT	FTA	<b>PF</b> 3	TF 11 8
FT%: .708  Oregon Player Smith R. Berg D. Wilkins	<b>FG</b> 4 3	FT 3 2	FTA 4 3	<b>PF</b> 3 4	TF 11 8
FT%: .708  Oregon Player Smith R. Berg D. Wilkins Stamper	FG 4 3 10	FT 3 2 3	FTA 4 3 3 3	<b>PF</b> 3 4 2	TF 11 8 23
FT%: .708  Oregon Player Smith R. Berg	<b>FG</b> 4 3 10 0	FT 3 2 3 0	FTA 4 3 3 0	<b>PF</b> 3 4 2 2	TF 11 8 23 0 7
FT%: .708  Oregon Player Smith R. Berg D. Wilkins Stamper K. Hays	FG 4 3 10 0 3	FT 3 2 3 0 1	FTA 4 3 3 0 2	PF 3 4 2 2 3	TF 11 8 23 0

#### Oklahoma St. 68, Arkansa Final Four > Semifinal March 24, 1945 Kansas City, Mo.

Arkansas				
Player	FG	FT	PF	TP
Ocie Richie	2	0	0	4
Tony Byles	1	0	1	2
Mike Schumchyk	1	2	3	4
Frank Schumchyk	0	0	1	0

Kenneth Kearns Geogre Kok Chris Jollif Bill Flynt Jody Copeland Paul Wheeler <b>Totals</b>	1 4 0 5 0 2 <b>16</b>	1 4 0 1 1 0 <b>9</b>	2 2 3 2 0 3 17	3 12 0 11 1 4 41	
Oklahoma St. Player C. Hankins W. Kern B. Kurland J. Halbert B. Williams J. Parks D. Parrack J. Wylie Totals	FG 8 3 6 0 2 1 7 0 27	FT 6 0 3 0 3 0 2 0 14	PF 1 2 3 1 2 1 1 0 11	TP 22 6 15 0 7 2 16 0 <b>68</b>	
Score by Periods Arkansas Oklahoma St.	1st 17 36		<b>2nd</b> 24 32		<b>Total</b> 41 68

#### 1949

Oregon St. 56, Arkansas 38 West Regional > Elite Eight March 18, 1949 Kansas City, Mo.

Player	FG	FT	FTA	PF	TF
C. Crandall	3	7	7	4	13
A. Peterson	5	0	1	1	10
L. Rinearson	0	1	1	2	1
P. Sliper	1	0	0	0	2
R. Snyder	0	0	0	1	0
H. Watt	1	0	0	2	2
E. Fleming	1	0	1	3	2
B. Harper	2	3	4	2	7
J. Catterall	0	0	0	1	0
D. Ballantyne	2	9	11	1	13
D. Torrey	3	0	2	4	6
T. Holman	0	0	0	0	0
Totals	18	20	27	21	56

	James Cathcar
as 41	C. Horton
l>	Robert Ambier
I >	Paul Coleman
	K. Kearns
	Milliame

FG%: 13-63206			
Totals	13	12	2
Rudspeth	0	0	0
Norman Price	0	0	0
Adams	0	0	0
Campbell	2	1	3
Rankin	2	0	0
Williams	0	2	2
K. Kearns	1	1	- 1

**ayer** mes Cathcart

FT%: .521			
Score by Periods Oregon St. Arkansas	1st 21 17	<b>2nd</b> 35 21	<b>Total</b> 56 38
Arkansa			_
W	est H	ealon	aı
	est R 'd-Pla	egion ice Ga	
Thir	d-Pla	-	me
Thir Ma	d-Pla	ice Ga	ime 49

Paul Coleman	1	0	1	0	2	
K. Kearns	7	0	0	5	14	
Williams	1	0	0	1	2	
Rankin	0	0	0	0	0	
Campbell	2	2	2	4	6	
Totals	27	7	14	19	61	
FT%: .500 Wyoming						
Player	FG	FT	FTA	PF	TP	
Doty	1	2	4	2	4	
L. Larson	0	0	1	0	0	
K. Bloom	0	3	3	2	3	
R Livingston	3	0	3	3	6	

G. Reed	2	3	3	3	7	
M. Peyton	7	2	3	0	16	
J. Pilch	4	4	4	3	12	
Totals	17	14	21	13	48	
FG%: 17-61, .279 FT%: .667						
FT%: .667	1st		2nd		Tota	ı
	1st 33		<b>2nd</b> 28		Tota	ıl

#### 1958

Oklahoma St. 65, Arkansas 40 **Midwest Region** Second Round March 14, 1958 Lawrence, Kan.

Player	FG	FGA	FT	FTA	REB	PF	TP	
Harry Thompson	3	9	1	1	6	1	7	
Wayne Dunn	3	9	2	3	4	4	8	
Jay Carpenter	2	2	0	1	2	5	4	
Fred Grim	5	16	3	5	5	2	13	
Larry Grisham	3	13	0	1	7	4	6	
Tommy Rankin	0	5	0	0	2	2	0	
Zane Hankins	0	1	0	0	1	0	0	
Richard Rittman	0	2	0	0	0	1	0	
Lawrence Stolzer	1	2	0	2	2	1	2	
Ora Lee Boss	0	1	0	0	0	0	0	

Oklahoma 5	St.						
Player	FG	FGA	FT	FTA	REB	PF	TP
Sutton	3	5	2	2	5	1	8
Crutchfield	0	2	1	1	1	1	1
A. Clark	4	7	12	15	13	2	20
Carberry	3	8	5	7	8	3	11
Adair	5	11	1	1	5	2	11
Hale	3	8	4	4	4	3	10
Heffington	1	1	0	0	0	0	2
Soergel	0	0	0	0	0	0	0
Walker	0	0	0	0	0	0	0
Wade	0	0	0	0	0	0	0
Deutschendorf	1	2	0	0	0	0	2
Fleming	0	1	0	0	0	0	0
Totals	20	45	25	30	36	12	65

#### Cincinnati 97, Arkansas 62 **Midwest Region** Third-Place Game March 15, 1958 Lawrence, Kan.

-				٠, .		••	
Cincinnati							
Player	FG	FGA	FT	FTA	REB	PF	TP
W. Stevens	0	0	1	1	4	2	1
Oscar Robertso		36	14	16	7	3	56
C. Dierking	5	11	2	4	16	1	12
R. Davis	3	9	1	1	2	5	7
M. Mendenhall	3	6	9	10	1	2	15
R. Dykes	1	4	0	0	3	2	2
L. Willey	1	2	0	0	2	2	2
R. Nall	1	3	0	1	1	2	2
B. Whitaker	0	1	0	0	3	1	0
R. Apke	0	0	0	0	2	0	0
Totals	35	72	27	33	41	20	97
FG%: .486 FT%: .818							
Arkansas							
Player	FG	FGA	FT	FTA	REB	PF	TP
Thompson	6	13	0	1	2	3	12
Dunn	1	9	1	2	9	2	3

Arkansas							
Player	FG	FGA	FT	FTA	REB	PF	TP
Thompson	6	13	0	1	2	3	12
Dunn .	1	9	1	2	9	2	3
Carpenter	3	11	3	4	9	4	9
Grim	3	19	10	10	3	2	16
Grisham	0	6	1	1	4	3	1
Rankin	3	10	0	0	1	1	6
Hankins	3	6	0	1	3	5	6
Rittman	0	3	0	0	1	2	0
Stolzer	3	10	3	8	2	2	9
Totals	22	87	18	27	34	24	62

#### FG%: .253 FT%: .667

Score by Periods	1st	2nd	Total
Cincinnati	51	46	97
Arkansas	29	33	62

1st Half: 18-28 .642 1st Half: 3-5 .600

Arkansas

Attendance: 18 721

Score by Periods

Score by Periods Arkansas Notre Dame

Kentucky

#### 1977

#### Wake Forest 86, Arkansas 80 Midwest Regional > First Round > March 12, 1977 Lloyd Noble Center > Norman, Okla. > Att.: 10,871

wa	ke Forest	Tot-	E0			Dob	ounds						
##	Player	FG	FGA	FT	FTA	Tot	PF	TP	А	TO	BLK	s	MIN
32	Rod Griffin *	10	17	6	9	10	4	26	1	1	1	1	NA
25	Jerry Schellenberg	*6	12	5	6	3	2	17	1	1	ò	6	NA
52	Larry Harrison *	ō	1	0	ō	5	4	0	1	1	ō	1	NA
15	Skip Brown *	8	17	7	8	1	4	23	6	5	Ó	2	NA
14	Frank Johnson *	4	8	4	4	3	2	12	6	1	0	2	NA
33	Leroy McDonald	2	6	2	2	3	2	6	2	1	0	2	NA
44	Mike Palma	0	0	0	0	0	0	0	0	1	0	0	NA
11	Mark Dale	0	0	0	0	1	1	0	0	0	0	0	NA
54	Don Mulnix	1	2	0	0	1	1	2	0	1	0	0	NA
40	John Hendler	0	0	0	0	1	1	0	0	0	0	0	NA
TEA	M					1							
Tota	als	31	63	24	29	29	21	86	17	12	1	14	200
FG9 F TI	6 hrow%		Half: 14 Half: 5				Half: 1 Half: 1				ie: .49 ie: .82		DEADBALL Rebounds 2
Ari	kansas												
		Tot-					ounds						
##		FG	FGA	FT	FTA	Tot	PF	TP	Α	TO	BLK		MIN
42		3	4	6	6	3	4	12	4	10	1	0	NA
44		7	14	4	6	8	2	18	2	3	0	1	NA
40		3	5	0	0	3	4	6	2	1	1	0	NA
	Ron Brewer *	9	11	2	4	2	3	20	3	3	1	1	NA
32		6	8	0	2	10	5	12	0	4	0	1	NA
30 22	Steve Schall	6	7	0	2	0	3	12	1	2	0	0	NA
	Ray Buckner	0	1	0	0	0	1	0	0	0	0	0	NA NA
	Day Taymba											U	IVA
34		0	U	U	U								
34 TEA	M	34	5 <b>0</b>	12	20	1 27	24	80	13	23	3	3	200
34 TEA Tot:	Mals	34	-	12	20	1 27	24 Half:				3 ie: .68	-	200 Deadrall
34 TEA Tota	Mals	34 1st I	50	12 8-28 .0	20 643	1 27 2nd		16-22	.727	Gam	-	0	DEADBALL REBOUNDS
34 TEA Tot: FG? F TI Offi Tec	M als	34 1st I 1st I	50 Half: 1: Half: 1	12 8-28 .0 0-15 .0	20 643	1 27 2nd	Half: 1	16-22	.727	Gam	e: .68	0	DEADBALL
34 TEA Tot: FG? F TI Offi Tec Atte	M  als  forow%  cials: Bob Wortman hnical fouls: None endance: 10,871  re by Periods	34 1st I 1st I , Fran	50 Half: 1: Half: 1	12 8-28 .0 0-15 .0 iewicz	20 643	1 27 2nd 2nd Tota	Half: 1	16-22	.727	Gam	e: .68	0	DEADBALL Rebounds
34 TEA Tota FG° F TI Offi Tec Atte	M 6 6 rrow% cials: Bob Wortman hnical fouls: None endance: 10,871	34 1st I 1st I	50 Half: 1: Half: 1	12 8-28 .0 0-15 .0	20 643	1 27 2nd 2nd	Half: 1	16-22	.727	Gam	e: .68	0	DEADBALL Rebounds

#### 1978

#### Arkansas 73, Weber St. 52 West Regional > First Round > March 11, 1978 McArthur Court > Eugene, Ore. > Att.: 9,133

Arkansa													
		Tot-	FG			Reb	ounds						
## Playe	er	FG	FGA	FT	FTA	Tot	PF	TP	Α	TO	BLK	S	MIN
42 Jim C	Counce *	2	3	0	0	8	2	4	5	1	0	0	39
44 Marvi	in Delph *	9	16	2	2	8	1	20	0	2	1	2	36
30 Steve	Schall *	3	5	0	0	4	4	6	0	0	0	0	22
10 Ron E	Brewer *	7	15	5	7	3	2	19	2	2	2	1	36
32 Sidne	y Moncrief *	5	9	6	6	5	4	16	1	4	0	0	25
11 Mike	Watley	0	2	0	0	0	0	0	0	0	0	1	3
20 Alan 2	Zahn	1	1	0	0	1	3	2	0	0	0	0	19
24 U.S. F	Reed	1	3	0	0	0	1	2	0	0	0	1	20
50 James	s Crockett	2	4	0	0	1	0	4	0	0	2	0	4
TEAM						4							
Totals		30	58	13	15	34	17	73	8	9	5	5	200
			Half: 13		104		Ualf.	17-30	567	Con	ne: .51	7	DEADBALL
FG% F Throw%			Half: 6					7-9 .77			ie: .86	7	REBOUNDS 3
		1st	Half: 6-			2nd	Half: 1					7	
F Throw%	St.	1st	Half: 6- FG	6 1.0	00	2nd Rebi	Half: T	7-9 .77	8	Gan	ie: .86		3
F Throw% Weber \$	St.	1st	Half: 6- FG FGA	6 1.0I	FTA	2nd Rebi	Half: 1	7-9 .77		Gan	e: .86	s	3 MIN
F Throw%  Weber \$ ## Playe 20 David	St. er I Johnson *	Tot-FG	FG FGA 17	6 1.00 FT	FTA 2	2nd Rebi Tot 6	Half: 1	<b>TP</b> 9	A 1	<b>Gan TO</b> 2	BLK 0	<b>S</b> 3	3 MIN 33
F Throw%  Weber \$ ## Playe 20 David 31 Kurt I	St. er I Johnson * Moore *	Tot-FG 4	FG FGA 17 9	<b>FT</b> 1 0	FTA 2 0	2nd Rebo	ounds PF 3 2	<b>TP</b> 9 14	<b>A</b> 1 2	<b>TO</b> 2 3	e: .86	s	3 MIN 33 25
F Throw%  Weber \$ ## Playe 20 David 31 Kurt I 32 Richa	St.  I Johnson *  Moore *  and Smith *	Tot- FG 4 7 3	FG FGA 17 9 11	6 1.00 FT	FTA 2	Rebi Tot 6 7 8	ounds PF 3 2 4	<b>TP</b> 9 14	<b>A</b> 1 2 0	<b>TO</b> 2 3 2	BLK 0 0	<b>S</b> 3 0	3 MIN 33 25 38
F Throw%  Weber \$ ## Playe 20 David 31 Kurt I 32 Richa 19 Mark	St. I Johnson * Moore * ard Smith * Mattos *	Tot- FG 4 7 3	FG FGA 17 9 11 5	FT 1 0 2 0	FTA 2 0 2 0	Rebo Tot 6 7 8	ounds PF 3 2 4 0	<b>TP</b> 9 14 8 2	A 1 2 0 2	TO 2 3 2 3	BLK 0 0	<b>S</b> 3 0 0	MIN 33 25 38 34
F Throw%  Weber \$ ## Playe 20 David 31 Kurt I 32 Richa 19 Mark 22 Bruce	St.  I Johnson * Moore * ard Smith * Mattos * e Collins *	Tot- FG 4 7 3 1 5	FG FGA 17 9 11 5 15	FT 1 0 2 0 3	FTA 2 0 2 0 5	Rebi Tot 6 7 8 2 5	ounds PF 3 2 4 0 2	<b>TP</b> 9 14 8 2 13	A 1 2 0 2 4	<b>TO</b> 2 3 2	BLK 0 0 0	<b>S</b> 3 0 0 1	MIN 33 25 38 34 38
Weber \$ ## Playe 20 David 31 Kurt I 32 Richa 19 Mark 22 Bruce 12 Ben H	St.  Pr I Johnson * Moore * Moore * Mattos * Collins * Howland	Tot-FG 4 7 3 1 5 3	FG FGA 17 9 11 5 15 6	FT 1 0 2 0 3 0	FTA 2 0 2 0 5 2	Rebot Tot 6 7 8 2 5	ounds PF 3 2 4 0 2 2	TP 9 14 8 2 13 6	A 1 2 0 2 4 0	TO 2 3 2 3 2 2 3 2	BLK 0 0 0	<b>S</b> 3 0 0 0	MIN 33 25 38 34 38 21
Weber \$  ## Playe 20 David 31 Kurt I 32 Richa 19 Mark 22 Bruce 12 Ben H 25 Darre	St.  Pr I Johnson * Moore * Mattos * Collins * Howland	Tot- FG 4 7 3 1 5	FG FGA 17 9 11 5 15 6 0	FT 1 0 2 0 3 0 0	FTA 2 0 2 0 5	Rebi Tot 6 7 8 2 5	ounds PF 3 2 4 0 2 2 0	TP 9 14 8 2 13 6 0	A 1 2 0 2 4 0 0 0	TO 2 3 2 3 2 0	BLK 0 0 0 0	\$ 3 0 0 1	MIN 33 25 38 34 38 21 4
Weber \$ ## Playe 20 David 31 Kurt I 31 Kurt I 31 Mark 22 Bruce 12 Been H 25 Darre 33 Jim G	St.  Pr I Johnson * Moore * Moore * Mattos * Collins * Howland	Tot- FG 4 7 3 1 5 3 0	FG FGA 17 9 11 5 15 6	FT 1 0 2 0 3 0	FTA 2 0 2 0 5 2 0	2nd Rebo Tot 6 7 8 2 5 0 0	ounds PF 3 2 4 0 2 2	TP 9 14 8 2 13 6	A 1 2 0 2 4 0	TO 2 3 2 3 2 0 0	BLK 0 0 0 0	\$ 3 0 0 0 1 0 0 0	MIN 33 25 38 34 38 21
Weber \$ ## Playe 20 David 31 Kurt I 31 Kurt I 31 Mark 22 Bruce 12 Been H 25 Darre 33 Jim G	St.  I Johnson * Moore * urd Smith * Mattos * e Collins * Howland Ill Brown Gibson	Tot- FG 4 7 3 1 5 3 0 0	FG FGA 17 9 11 5 15 6 0 0	FT 1 0 2 0 3 0 0 0 0	FTA 2 0 2 0 5 2 0 0 0	2nd Rebot Tot 6 7 8 2 5 0 0	ounds PF 3 2 4 0 2 2 0	TP 9 14 8 2 13 6 0 0	A 1 2 0 2 4 0 0 0 0	TO 2 3 2 0 0 0 1	BLK 0 0 0 0 0	\$ 3 0 0 0 1 0 0 0 0 0	MIN 33 25 38 34 38 21 4

FG% F Throw%		f: 11-30 .367 f: 4-7 .571	2nd Half: 12-34 .353 2nd Half: 2-4 .500	Game: .359 Game: .545	DEADBALL Rebounds 8
Officials: Charlie Die					
Technical fouls: Wel	oer St Ben	ch			
Attendance: 9,133					
	1st	2nd	Total		
Attendance: 9,133  Score by Periods  Arkansas	1st 32	<b>2nd</b> 41	Total 73		


#### Arkansas 74, UCLA 70 West Regional > Sweet 16 > March 16, 1978 University Arena > Albuquerque, N.M. > Att.: 17,750

UC													
##	Plaver	Tot-	FG FGA	FT	FTA	Reb	ounds PF	TP	А	TO	BLK		MIN
24	David Greenwood *	8	13	1	4	4	5	17	2	2	2	1	39
35	James Wilkes *	3	5	ò	0	0	5	6	1	1	0	i	21
31	Gia Sims *	0	1	0	0	4	2	0	i	i	1	0	13
22	Raymond Townsend	٠1	11	0	0	2	2	2	2	2	ò	0	26
24	Roy Hamilton *	9	16	1	2	1	4	19	6	3	0	4	36
14	Brad Holland	5	8	ò	n	ò	2	8	2	1	0	0	20
32	Darrel Allums	6	7	n	2	10	4	12	ñ	2	ñ	1	27
50	Marvin Thomas	1	i	0	n	2	0	2	0	ō	0	0	1
55		ż	4	n	ñ	4	ñ	4	ñ	1	1	0	17
TFA		-				3	•					•	
Tot	als	34	67	2	8	30	24	70	14	13	4	7	200
			Half: 14				Half:				ie: .50		DEADBALI
	hrow%		Half: 14 Half: 1-					20-39 1-3 .3			ie: .50 ie: .25		DEADBALI Rebound 2
FT			Half: 1-			2nd							REBOUND
F T	hrow%	1st	Half: 1-			2nd	Half:					0	REBOUND
F Ti	hrow% kansas	1st	Half: 1- FG	5 .20	0	2nd Reb	Half:	1-3 .33	33	Gam	ie: .25	0	REBOUND 2
Arl	hrow% kansas Player	1st	FG FGA 1	5 .20 FT	D FTA	Reb Tot 3	Half: ounds PF	1-3 .31 TP	33 A	<b>TO</b> 5 3	e: .25	0 S	REBOUND 2
Ari ## 42 44	hrow% kansas Player Jim Counce *	Tot- FG 0 11 4	FG FGA	FT 2 1 0	FTA 2	Reb Tot 3 10 2	ounds PF 0 2 4	TP 2	<b>A</b> 3 0 1	<b>TO</b> 5 3 2	BLK 0	<b>S</b> 2	REBOUND 2 Min 39
## 42 44 30 10	kansas  Player Jim Counce * Marvin Delph * Steve Schall * Ron Brewer *	Tot- FG 0 11 4 5	FG FGA 1 14 7 14	FT 2 1 0 8	FTA 2 1 0 10	2nd Reb Tot 3 10 2 5	ounds PF 0 2 4 0	TP 2 23 8 18	<b>A</b> 3 0 1 5	T0 5 3 2 4	BLK 0 0 1	<b>S</b> 2 1 2 0	MIN 39 40 20 40
## 42 44 30 10 32	hrow%  kansas  Player  Jim Counce *  Marvin Delph *  Steve Schall *  Ron Brewer *  Sidney Moncrief *	Tot-FG 0 11 4 5 7	FG FGA 1 14 7 14 13	FT 2 1 0 8 7	FTA 2 1 0 10 13	2nd Reb Tot 3 10 2 5 11	ounds PF 0 2 4 0 2	TP 2 23 8 18 21	<b>A</b> 3 0 1 5 1	TO 5 3 2 4 1	BLK 0 0 1 0	<b>S</b> 2 1 2 0 0	MIN 39 40 20 40 39
## 42 44 30 10 32 20	kansas  Player Jim Counce * Marvin Delph * Steve Schall * Ron Brewer * Sidney Moncrief * Alan Zahn	Tot-FG 0 11 4 5 7 1	FG FGA 1 14 7 14 13 1	FT 2 1 0 8 7 0	FTA 2 1 0 10 13 0	2nd Reb Tot 3 10 2 5 11 2	ounds PF 0 2 4 0 2 3	TP 2 23 8 18 21 2	<b>A</b> 3 0 1 5 1	TO 5 3 2 4 1 1 1	BLK 0 0 1 0	<b>S</b> 2 1 2 0 0 0 0	MIN 39 40 20 40 39 21
## 42 44 30 10 32 20 24	kansas  Player Jim Counce * Marvin Delph * Steve Schall * Ron Brewer * Sidney Moncrief * Alan Zahn U.S. Reed	Tot-FG 0 11 4 5 7	FG FGA 1 14 7 14 13	FT 2 1 0 8 7	FTA 2 1 0 10 13	2nd Reb Tot 3 10 2 5 11 2 0	ounds PF 0 2 4 0 2	TP 2 23 8 18 21	<b>A</b> 3 0 1 5 1	TO 5 3 2 4 1	BLK 0 0 1 0	<b>S</b> 2 1 2 0 0	MIN 39 40 20 40 39
## 42 44 30 10 32 20 24 TEA	kansas  Player  Jim Counce * Marvin Delph * Steve Schall * Ron Brewer * Sidney Moncrief * Alan Zahn U.S. Reed M	Tot- FG 0 11 4 5 7 1	FG FGA 1 14 7 14 13 1 0	FT 2 1 0 8 7 0 0	FTA 2 1 0 10 13 0 2	2nd Reb Tot 3 10 2 5 11 2 0 3	ounds PF 0 2 4 0 2 3 0	TP 2 23 8 18 21 2 0	<b>A</b> 3 0 1 5 1 0	TO 5 3 2 4 1 1 0	BLK 0 0 1 0 1 0	\$ 2 1 2 0 0 0 0 0	MIN 39 40 20 40 39 21 1
## 42 44 30 10 32 20 24 TEA	kansas  Player Jim Counce * Marvin Delph * Steve Schall * Ron Brewer * Sidney Moncrief * Alan Zahn U.S. Reed M als	Tot-FG 0 11 4 5 7 1 0 28	FG FGA 1 14 7 14 13 1 0	FT 2 1 0 8 7 0 0 18	FTA 2 1 0 10 13 0 2 28	2nd Reb Tot 3 10 2 5 11 2 0 3 36	ounds PF 0 2 4 0 2 3 0	TP 2 23 8 18 21 2 0	A 3 0 1 5 1 1 0 11	TO 5 3 2 4 1 1 0 16	BLK 0 0 1 0 1 0	\$ 2 1 2 0 0 0 0 5	MIN 39 40 20 40 39 21 1
## 42 44 30 10 32 20 24 TEA Tot	kansas  Player Jim Counce * Marvin Delph * Steve Schall * Ron Brewer * Sidney Moncrief * Alan Zahn U.S. Reed M als	Tot-FG 0 111 4 5 7 1 0 28 1st	FG FGA 1 14 7 14 13 1 0	FT 2 1 0 8 7 0 0 18 9-30 .	FTA 2 1 0 10 13 0 2 28 633	2nd Reb Tot 3 10 2 5 11 2 0 3 36 2nd	ounds PF 0 2 4 0 2 3 0 12 Half:	TP 2 23 8 18 21 2 0	A 3 0 1 5 1 1 0 11 150	TO 5 3 2 4 1 1 0 16 Gam	BLK 0 0 1 0 1 0	\$ 2 1 2 0 0 0 0 5 <b>0</b>	MIN 39 40 20 40 39 21 1

Score by Periods	1st	2nd	Tota
UCLA	29	41	70
Arkansas	42	32	74

#### Arkansas 61, Cal State-Fullerton 58 West Regional > Elite Eight > March 18, 1978 University Arena > Albuquerque, N.M. > Att.: 18,144

Ca	I State-Fullerto	n											
		Tot-I	FG			Reb	ounds						
##	Player	FG	FGA	FT	FTA	Tot	PF	TP	Α	TO.	BLK	S	MIN
30	Greg Bunch *	3	9	3	4	10	3	9	1	3	0	3	40
44	Kevin Neenan *	5	14	1	2	0	2	11	1	4	0	2	40
34	Steve Shaw *	1	4	0	0	3	1	2	1	1	0	0	16
12	Keith Anderson *	11	22	1	1	9	1	23	4	5	0	2	37
14	Mike Linden *	1	7	0	0	3	1	2	4	4	0	3	38
40	Mike Niles	4	6	3	4	3	4	11	0	1	0	1	26
42	Greg Palm	0	0	0	0	0	1	0	0	0	0	0	3
TEA	M					6							
Tota	als	25	62	8	11	36	13	58	11	18	0	11	200
FG%			lalf: 12					13-30			e: .40		DEADBALL
FTI	hrow%	1st I	ialf: 0-	0 .00	)	2nd	Half:	B-11 .7	27	Gam	e: .72	7	REBOUNDS 2
Ari	cansas												
		Tot-l	FG			Reb	ounds						
##	Player	FG	FGA	FT	FTA	Tot	PF	TP	Α	TO.	BLK	S	MIN
42	Jim Counce *	2	2	0	2	1	4	4	7	5	3	2	40
44	Marvin Delph *	7	13	0	0	5	2	14	2	4	0	1	40
30	Steve Schall *	5	6	0	0	9	2	10	2	1	2	0	40
10	Ron Brewer *	11	19	0	0	3	4	22	2	7	0	1	39
32	Sidney Moncrief *	4	7	3	4	4	4	11	1	5	0	1	39
24	U.S. Reed	0	0	0	0	1	0	0	0	1	0	0	2
TEA	M					2							
Tota	als	29	47	3	6	25	16	61	14	23	5	5	200



#### 1978 > Final Four

Front row, L to R: Ron Brewer, Jim Counce, Marvin Delph. Second row, L to R: Mike Young, U.S. Reed, Cam McClary, Chris Bennett, Michael Watley. Third row, L to R: James Crockett, Houston Nutt, Alan Zahn, Steve Bates, Steve Schall, Sidney Moncrief, manager Randy White. Fourth row, L to R: Manager Jim Moore, head coach Eddie Sutton, assistant coach Gene Keady, assistant coach Pat Foster.

Kentucky 64, Arkansas 59
Final Four > Semifinal > March 25, 1978
The Checkerdome > St. Louis, Mo. > 18,721

		Tot-	FG			Rebo	ounds						
##	Player	FG	FGA	FT	FTA	Tot	PF	TP	Α	TO	BLK	S	MIN
42	Jim Counce *	2	2	2	3	2	4	6	2	1	2	0	32
44	Marvin Delph *	5	13	5	6	8	3	15	0	3	2	0	40
30	Steve Schall *	3	5	Ó	0	3	5	6	Ó	2	0	1	21
10	Ron Brewer *	5	12	6	8	5	2	16	1	3	0	3	39
32	Sidney Moncrief *	5	11	3	7	5	3	13	0	4	2	1	40
20	Alan Zahn	1	1	1	2	2	3	3	1	0	0	1	17
24	U.S. Reed	0	0	0	0	0	2	0	0	1	1	1	11
TEA	M					1							
Tota	als	21	44	17	26	26	22	59	4	14	7	7	200
FG9			Half: 1					10-23			ie: .47		DEA
F TI	nrow%	1st	Half: 8	-11 .7	27	2nd	Half:	9-15 .	600	Gan	ie: .65	4	REB 5
<b>.</b> .	ntucky												
ĸe	пшску	Tot-	FG			Rebo	ounds						
##	Player	FG	FGA	FT	FTA	Tot	PF	TP	Α	TO.	BLK	S	MIN
21	Jack Givens *	10	16	3	4	9	2	23	0	1	0	1	39
	Rick Robey *	3	6	2	2	8	2	8	0	3	0	2	34
	Mike Phillips *	1	6	3	4	2	4	5	1	4	0	0	17
4	Kyle Macy *	2	8	3	4	3	4	7	3	3	0	0	33
	Truman Claytor *	1	2	0	1	0	4	2	2	1	0	0	17
	Jay Shidley	3	5	0	0	2	4	6	4	1	0	0	26
	James Lee	4	8	5	5	8	4	13	0	0	0	0	27
	Dwane Casey	0	0	0	0	0	0	0	0	1	0	0	2
	Tim Stephens	0	0	0	0	0	0	0	0	0	0	0	2
40	Fred Cowan	0	0	0	0	0	1	0	0	0	0	0	1
	Lavon Williams	0	0	0	0	0	1	0	0	0	0	0	2
TEA						0							
Tota	als	24	51	16	20	32	26	64	10	14	0	3	200
FG%			Half: 1					13-27			ie: .47		DEA
	irow%	ıst	Half: 1	U-11 .	909	znd	nait: I	6-9 .6	b/	Gan	ie: .80	U	REB

#### Arkansas 71, Notre Dame 69 Final Four > Third-Place Game > March 27, 1978 The Checkerdome > St. Louis, Mo. > 18,721

## Play		Tot-I	FG FGA	ET	FTA		ounds PF	TP	А	то	BLK		MIN
42 Jim		1 1	3	0	0	0	1	2	A 1	1	O DLK	0	8
	vin Delph *	7	10	7	8	5	4	21	'n	2	0	0	29
	e Schall *	3	9	ó	0	11	3	6	3	4	2	1	40
10 Ron		7	16	6	6	6	3	20	3	2	n	ò	40
	ev Moncrief *	3	6	4	6	4	4	10	3	5	1	1	38
20 Alan		4	6	2	3	2	2	10	1	5	Ó	1	28
24 II.S		n	n	n	n	1	1	n	'n	1	n	ò	7
	s Rennett	1	2	n	n	ò	1	2	n	1	n	1	10
TFAM	a Delillett		-	0	0	1		2					10
Totals		26	52	19	23	30	19	71	11	21	3	4	200
FG% F Throw	,		ialf: 1 ialf: 1				Half: 1 Half: 7				ie: .50 ie: .82		DEADB. REBOU
r inrow:	70	istr	ian: i	2-14 .0	557	2110	naii: i	-9 .//	10	uan	IE: .02	0	2
Notre	Dama												
Notre	Dame	Tot-l	-0			n-L-	ounds						
## Play	or	FG	FGA	ET	FTA	Tot	PF	TP	А	TO	BLK	e	MIN
	Tripucka *	3	6	4	6	5	2	10	î	2	0	0	28
45 Dave		6	12	3	3	7	3	15	ò	1	1	0	30
	e Flowers *	4	9	4	6	5	4	12	4	à	ò	0	18
	Branning *	1	8	1	2	1	3	3	4	1	n	0	34
	Williams *	2	8	1	2	3	0	5	1	1	0	2	28
42 Bill I		4	5	ò	ō	2	4	8	5	3	n	3	14
52 Bill I	aimbeer	1	1	ō	ō	3	2	2	ō	1	ō	ō	13
30 Trac	v Jackson	5	8	1	2	2	2	11	0	3	0	3	21
24 Stan	Wilcox	1	2	0	0	1	1	2	Ó	0	0	0	11
32 Orla	ndo Woolridge	0	0	1	2	1	1	1	0	1	0	0	3
TEAM	_					3							
Totals		27	59	15	23	33	22	69	15	17	1	8	200
FG%		1st i	ialf: 1	2-25 .4	180	2nd	Half: 1	15-34	.441	Gam	ie: .45	8	DEADB
F Throw	%		lalf: 1				Half: 3				e: .65		REBOU 5
Officials	: James Howell	Dale	Kelly										9
Technica	il fouls: Arkans	as - B	ench										
	ice: 18.721												

#### 1979

Arkansas 74, Weber St. 63 Midwest Regional > Second Round > March 11, 1979 Allen Field House > Lawrence, Kan. > Att.: 6,475

		Tot-	FG			Reb	ounds						
##	Player	FG	FGA	FT	FTA	Tot	PF	TP	Α	TO	BLK	S	MIN
20	Alan Zahn *	4	8	2	2	5	0	10	3	1	0	2	29
44	Scott Hastings *	5	7	4	4	4	3	14	3	0	0	0	36
30	Steve Schall *	9	9	0	2	8	4	18	0	1	1	0	38
24	U.S. Reed *	3	9	3	4	0	4	9	0	1	0	2	36
32	Sidney Moncrief *	5	10	9	9	5	3	19	5	3	1	1	39
40	Tony Brown	1	2	0	0	0	0	2	1	0	0	0	13
34	Mike Young	0	0	0	0	1	0	0	0	1	0	0	3
42	Keith Peterson	0	0	0	0	0	1	0	0	0	0	0	1
31	David Scott	0	0	0	1	0	0	0	0	0	0	0	1



JA BASKETBALL // NCAA BOX SCORES

L.

UA BASKETBALL // NCAA BOX SCORES



т	otals	28	46	18	22	27	15	74	12	8	2	5	20
T	EAM					3							
	2 Alvin Bailey	1	1	0	0	1	0	2	0	0	0	0	1
	1 Eugene Nash	0	0	0	0	0	0	0	0	0	0	0	1
	0 James Crockett	0	0	0	0	0	0	0	0	0	0	0	1
2	2 Reggie Craft	0	0	0	0	0	0	0	0	0	0	0	1

FG% F Throw%											DEADBALL Rebounds O	
No. 7 Weber St.												
	Tot-	FG			Reb	ounds						
## Player	FG	FGA	FT	FTA	Tot	PF	TP	Α	TO.	BLK	S	MIN
20 David Johnson *	11	16	1	1	3	4	23	3	3	1	0	31
31 Kurt Moore *	3	4	0	0	3	5	6	4	0	1	0	25
32 Richard Smith *	5	11	0	2	8	3	10	1	1	0	1	38
14 Mark Mattos *	1	3	0	1	2	3	2	1	2	Ó	1	15
22 Bruce Collins *	1	5	0	1	1	0	2	0	4	1	1	28
12 Ben Howland	3	5	4	4	ò	3	10	1	Ó	ò	ò	25
33 Gerald Mattinson	1	2	0	0	2	1	2	0	1	Ó	0	11
44 Todd Harper	3	7	0	0	1	3	6	2	1	0	0	24
11 Fred Williams	1	1	ō	ō	ò	1	2	1	Ô	ō	0	2
25 Mike Kilgore	Ó	Ó	ō	ō	ō	ò	0	Ó	ō	ō	ō	1
TEAM					4							
Totals	29	54	5	9	24	23	63	13	12	3	3	200
FG% F Throw%		Half: 1: Half: 1					16-29 4-7 .5			ne: .53 ne: .55		DEADBALL Rebounds

Officials: Wirtz, Maracich, Certato Technical fouls: None Attendance: 15,110

Score by Periods	1st	2nd	Tota
No. 2 Arkansas	40	34	74
No. 7 Weber St.	27	36	63

#### Arkansas 73, Louisville 62 Midwest Regional > Sweet 16 > March 15, 1979 Riverfront Coliseum > Cincinnati, Ohio

		Tot-					ounds						
## Player		FG	FGA		FTA	Tot	PF	TP	Α	TO.	BLK		MIN
20 Alan Za		3	5	0	0	3	4	6	4	3	1	2	40
44 Scott H	lastings *	3	9	4	5	8	3	10	2	2	1	0	40
30 Steve S	Schall *	2	3	4	4	7	5	8	0	0	0	0	25
24 U.S. Re	eed *	8	17	2	5	3	0	18	2	4	0	1	34
32 Sidney	Moncrief *	7	12	13	14	12	4	27	1	4	0	2	40
40 Tony B	rown	0	1	0	1	1	1	0	1	4	0	1	14
50 James	Crockett	2	3	0	0	1	2	4	0	1	0	0	7
TEAM						0							
Totals		25	50	23	29	34	19	73	10	18	2	6	200
FG%		1st I	Half: 13	3-27 .	481	2nd	Half:	12-23	.522	Gan	ne: .50	0	DEADBALL
F Throw%		1st I	Half: 12	2-14 .	857	2nd	Half:	11-15	.733	Gan	ie: .79	3	REBOUNDS 1
No. 3 Lo	uisville												
		Tot-					ounds						
## Player		FG	FGA		FTA	Tot	PF	TP	Α	TO	BLK		MIN
	Villiams *	5	10	1	2	6	3	11	5	0	0	0	40
43 Derek S		0	4	3	4	2	4	3	0	1	0	0	23
	r McCray *	5	12	4	4	7	4	14	2	4	3	1	40
23 Tony B		3	5	4	5	3	5	10	1	4	0	1	24
	Griffith *	5	14	2	2	2	5	12	1	2	0	0	30
25 Bobby		3	9	6	6	7	1	12	0	1	0	0	30
	Burkman	0	0	0	0	0	5	0	1	3	0	1	9
5 Jerry E	aves	0	0	0	0	0	1	0	0	0	0	0	4
TEAM						2							
Totals		21	54	20	23	29	28	62	10	15	3	3	200
FG% F Throw%			Half: 10 Half: 6-					11-28 14-15			ne: .38 ne: .86		DEADBALL Rebounds 3
Officials: W Technical f Attendance		Nicho	ols										•
Score by Pe		1st 38		2nd 35		Tota	ı						
No. 3 Louis		26		36		62							

## Indiana St. 73, Arkansas 71 Midwest Regional > Elite Eight > March 17, 1979 Riverfront Coliseum > Cincinnati, Ohio > Att.: 17,166

		Tot-					ounds						
##	Player	FG	FGA		FTA	Tot		TP	Α	TO	BLK		MIN
42	Alex Gilbert *	6	9	0	0	2	3	12	0	0	2	0	22
40	Brad Miley *	3	3	0	0	4	2	6	3	1	0	0	35
	Larry Bird *	12	22	7	8	10	3	31	3	2	0	1	40
	Steve Reed *	0	1	0	0	0	3	0	5	0	0	0	32
	Carl Nicks *	5	11	3	4	0	4	13	3	3	0	0	33
30	Bob Heaton	4	5	0	0	1	0	8	0	0	0	0	16
	Leroy Staley	1	4	1	3	3	1	3	0	1	0	1	22
TEA						0							
Tota	als	31	55	11	15	20	16	73	14	7	2	2	200
FG% F Th	io irow%		Half: 1! Half: 7-					16-25 4-4 1.0			ie: .56 ie: .73		DEADBALI Rebound 2
No	. 2 Arkansas	Tot-	FG			Rehi	nunds						
##	Player	FG	FGA	FT	FTA	Tot	PF	TP	Α	TO	BLK	s	MIN
				0	0	3	3	10	3	1	0	0	30
	Alan Zahn *	5	7										
20		3	7	4	4	3	2	10	3	3	Ö	Ō	40
20 44								10	3	3		0	40 40
20 44 30	Scott Hastings *	3	7	4	4	3	2				Ō		
20 44 30 24	Scott Hastings * Steve Schall * U.S. Reed *	3	7 7	4	4	3	2	12	2	1	0	0	40
20 44 30 24 32	Scott Hastings * Steve Schall * U.S. Reed *	3 6 4	7 7 8	4 0 3	2	3 4 4	2 4 5	12 11	2	1	0	0	40 34
20 44 30 24 32 40	Scott Hastings * Steve Schall * U.S. Reed * Sidney Moncrief * Tony Brown	3 6 4 10	7 7 8 16	4 0 3 4	4 2 3 4	3 4 4 8 0	2 4 5 2	12 11 24	2 2 2	1 1 3	0 0 0	0 0	40 34 40
20 44 30 24 32 40 34	Scott Hastings * Steve Schall * U.S. Reed * Sidney Moncrief * Tony Brown Mike Young	3 6 4 10 0	7 7 8 16 0	4 0 3 4 0	4 2 3 4 0	3 4 4 8 0	2 4 5 2	12 11 24 0	2 2 1	1 1 3 0	0 0 0 0 0	0 0 0	40 34 40 4
20 44 30 24 32 40	Scott Hastings * Steve Schall * U.S. Reed * Sidney Moncrief * Tony Brown Mike Young M	3 6 4 10 0	7 7 8 16 0	4 0 3 4 0	4 2 3 4 0	3 4 4 8 0	2 4 5 2	12 11 24 0	2 2 1	1 1 3 0	0 0 0 0 0	0 0 0	40 34 40 4

#### 1980

#### Kansas St. 71, Arkansas 53 Midwest Regional > First Round > March 6, 1980 Bob Devaney Sports Center > Lincoln, Neb. > Att.: 8,000

	Eu ivealy	-		7			*	10	- !	-	- 1		30
52	Jari Wills *	6	10	0	1	4	1	12	1	1	0	1	35
41	Les Craft *	2	2	1	2	3	4	5	4	2	0	1	19
10	Glenn Marshall *	6	10	0	2	4	0	12	1	2	1	6	26
25		*5	8	5	8	4	1	15	2	2	0	2	36
12	Jim Jankovich	0	1	2	2	1	3	2	2	2	0	0	13
20	Fred Barton	0	0	0	0	0	0	0	0	0	0	0	1
32	Tyrone Adams	2	4	3	5	2	2	7	2	2	1	0	17
35	Billy Lewis	0	0	0	0	0	0	0	0	1	0	0	3
40	Ray Manley	1	2	2	3	4	2	4	0	1	0	1	5
43	Dean Danner	1	1	0	0	0	1	2	0	1	0	0	2
51	Eric Salter	1	2	0	0	0	0	2	0	1	0	0	2
53	Greg Prudhoe	0	0	0	0	1	1	0	0	0	0	0	1
31	Galvad	0	0	0	0	0	0	0	0	2	0	0	2
TEA	M					1							
Tot	als	27	45	17	28	32	19	71	13	18	3	13	200
FG°	% hrow%		Half: 1: Half: 3					15-26 14-19			ie: .60 ie: .60		DEADBALL Rebounds
													2
No	. 10 Arkansas												2
No	. 10 Arkansas	Tot-	FG			Reb	ounds						2
No	. 10 Arkansas Player	Tot- FG	FG FGA	FT	FTA	Reb Tot	PF	TP	A	TO	BLK	s	MIN
				<b>FT</b> 3	FTA 4		PF 3		1	3	0	<b>S</b> 0	
##	Player	<b>FG</b> 1 6	FGA	3	4	Tot 4 14	<b>PF</b> 3 2	<b>TP</b> 5 13		3		0	MIN 26 37
##	Player Brad Friess *	<b>FG</b>	FGA 3	3	4	Tot 4	PF 3	<b>TP</b> 5 13 8	1 3 4	3 3 2	0	Ō	MIN 26
## 12 20	Player Brad Friess * Alan Zahn *	<b>FG</b> 1 6	FGA 3 11 10 3	3	4	Tot 4 14 3	<b>PF</b> 3 2 5 1	<b>TP</b> 5 13	1 3 4 3	3 3 2 3	0 2 1	0 4 2 1	MIN 26 37
## 12 20 44	Player Brad Friess * Alan Zahn * Scott Hastings *	<b>FG</b> 1 6 3	FGA 3 11 10	3 1 2	2 2	Tot 4 14 3	<b>PF</b> 3 2 5	<b>TP</b> 5 13 8	1 3 4	3 3 2	0 2	0 4 2	MIN 26 37 31
## 12 20 44 21	Player Brad Friess * Alan Zahn * Scott Hastings * Keith Hilliard *	FG 1 6 3 1	FGA 3 11 10 3	3 1 2 0	4 2 2 0	Tot 4 14 3 1	<b>PF</b> 3 2 5 1	<b>TP</b> 5 13 8 2	1 3 4 3	3 3 2 3	0 2 1	0 4 2 1	MIN 26 37 31
## 12 20 44 21 24	Player Brad Friess * Alan Zahn * Scott Hastings * Keith Hilliard * U.S. Reed *	FG 1 6 3 1 8	FGA 3 11 10 3 18	3 1 2 0	4 2 2 0 0	Tot 4 14 3 1 8	PF 3 2 5 1	<b>TP</b> 5 13 8 2 16	1 3 4 3 1	3 3 2 3 2	0 2 1 1	0 4 2 1 0	MIN 26 37 31 17
## 12 20 44 21 24 33	Player Brad Friess * Alan Zahn * Scott Hastings * Keith Hilliard * U.S. Reed * Leroy Sutton	FG 1 6 3 1 8 0	FGA 3 11 10 3 18 1	3 1 2 0 0	4 2 2 0 0	Tot 4 14 3 1 8 0	PF 3 2 5 1 3 0	<b>TP</b> 5 13 8 2 16 0	1 3 4 3 1	3 3 2 3 2	0 2 1 1 0 0	0 4 2 1 0	MIN 26 37 31 17 40 3
## 12 20 44 21 24 33 34	Player Brad Friess * Alan Zahn * Scott Hastings * Keith Hilliard * U.S. Reed * Leroy Sutton Mike Young	FG 1 6 3 1 8 0 1	FGA 3 11 10 3 18 1 3 4 0	3 1 2 0 0 0 0 2	4 2 2 0 0 0	Tot 4 14 3 1 8 0 0 0 1	PF 3 2 5 1 3 0 3	TP 5 13 8 2 16 0 2 2 0	1 3 4 3 1 0	3 3 2 3 2 1	0 2 1 1 0 0	0 4 2 1 0 0	MIN 26 37 31 17 40 3
## 12 20 44 21 24 33 34 40	Player Brad Friess * Alan Zahn * Scott Hastings * Keith Hilliard * U.S. Reed * Leroy Sutton Mike Young Tony Brown	FG 1 6 3 1 8 0 1 0	FGA 3 11 10 3 18 1 3 4	3 1 2 0 0 0 0	4 2 2 0 0 0 1 4	Tot 4 14 3 1 8 0 0 0 1 0 0 1 0	PF 3 2 5 1 3 0 3 4	TP 5 13 8 2 16 0 2 2	1 3 4 3 1 0 0	3 3 2 3 2 1 1 4	0 2 1 1 0 0 0	0 4 2 1 0 0 0	MIN 26 37 31 17 40 3 10 20
## 12 20 44 21 24 33 34 40 43	Player Brad Friess * Alan Zahn * Scott Hastings * Keith Hilliard * U.S. Reed * Leroy Sutton Mike Young Tony Brown Greg Skulman Carey Kelly	FG 1 6 3 1 8 0 1 0 0	FGA 3 11 10 3 18 1 3 4 0	3 1 2 0 0 0 0 2	4 2 2 0 0 0 1 4	Tot 4 14 3 1 8 0 0 0 1	PF 3 2 5 1 3 0 3 4 2	TP 5 13 8 2 16 0 2 2 0	1 3 4 3 1 0 0 3 0	3 3 2 3 2 1 1 4 0	0 2 1 1 0 0 0	0 4 2 1 0 0 0 1	MIN 26 37 31 17 40 3 10 20 6
## 12 20 44 21 24 33 34 40 43 45	Player Brad Friess * Alan Zahn * Scott Hastings * Keith Hilliard * U.S. Reed * Leroy Sutton Mike Young Tony Brown Greg Skulman Carey Kelly M	FG 1 6 3 1 8 0 1 0 0	FGA 3 11 10 3 18 1 3 4 0	3 1 2 0 0 0 0 2	4 2 2 0 0 0 1 4	Tot 4 14 3 1 8 0 0 0 1 0 0 1 0	PF 3 2 5 1 3 0 3 4 2	TP 5 13 8 2 16 0 2 2 0	1 3 4 3 1 0 0 3 0	3 3 2 3 2 1 1 4 0	0 2 1 1 0 0 0	0 4 2 1 0 0 0 1	MIN 26 37 31 17 40 3 10 20 6



#### 1979> Elite Eight

Front row, L to R: U.S. Reed, Mike Young, Mike Buckrop, Sidney Moncrief, Chris Bennett, Alvin Bailey, Brad Friess. Second row, L to R: Manager Carlton Jordan, David Scott, James Crockett, Tony Brown, Alan Zahn, Steve Schall, Keith Peterson, Scott Hastings. Third row, L to R: Manager Jerry Cohen, assistant coach Jim Counce, assistant coach Bob Cleeland, head coach Eddie Sutton, assistant coach Pat Foster, graduate assistant Bobby Altom, manager Mike Shassere.

		2nd Half: 12-36 .333	Game: .375	DEADBALL
1st Hal	f: 3-5 .600	2nd Half: 8-12 .667	Game: .647	REBOUNDS 3
ssman, Mose ne	er			
1st	2nd	Total		
27	44	71		
21	32	53		
	1st Hali ssman, Mose ne 1st 27	<b>1st 2nd</b> 27 44	1st Half: 3-5 .600 2nd Half: 8-12 .667  ssman, Moser ne  1st 2nd Total 27 44 71	1st Halt: 3-5 .600 2nd Half: 8-12 .667 Game: .647  SSMAN, Moser ne  1st 2nd Total 27 44 71

#### 1981

#### Arkansas 73, Mercer 67 Midwest Regional > First Round > March 12, 1981 Frank Erwin Center > Austin, Texas > Att.: 6,475

	12 Mercer												
		Tot-					ounds						
	Player	FG	FGA		FTA	Tot	PF	TP	Α	TO	BLK		MIN
	Eddie Jones *	4	12	2	3	5	4	10	1	1	1	0	33
	Tony Battis *	5	11	4	6	12	5	14	4	4	0	1	38
	Benton Wade *	4	7	0	1	3	5	8	0	0	1	0	24
	Morris Thompson *		7	1	3	3	3	9	3	2	0	1	30
	Camren Talbot *	8	18	6	7	4	4	22	5	3	0	2	40
	Ricky Walker	0	4	0	0	4	4	0	1	0	1	0	23
	Terviss Johnson	0	0	0	0	0	1	0	0	0	0	0	2
	Jerre Teague	2	2	0	0	0	2	4	0	1	0	0	10
TEAP						6							
Tota	Is	27	61	13	20	37	28	67	14	11	3	4	200
FG%		1st i	lalf: 14	1-28 .	500	2nd	Half:	13-33	.394	Gan	ie: .44	3	DEADBALL
F Th	row%	1st i	lalf: 8-	11 .7	27	2nd	Half:	5-9 .5	56	Gam	ie: .65	0	REBOUNDS 2
		Tot-					ounds		_			_	
##	Player	FG	FGA	FT	FTA	Tot	PF	TP	Α	TO	BLK	S	MIN
42	Keith Peterson *	1	6	3	6	5	1	5	1	0	0	0	32
40	Tony Brown *	4	6	4	5	9	4	12	10	1	0	3	40
44				6	10	12	2	18	1	5	1	1	40
	Scott Hastings *	6	14										
	U.S. Reed *	8	15	3	6	8	3	19	1	ō	Ó	1	35
24 34	U.S. Reed * Mike Young *	8	15	3	6	8	3	0	Ö	0	0	0	35 10
24 34 20	U.S. Reed * Mike Young * Darrell Walker	8 0 8	15 2 12	3 0 3	6 0 13	8 1 5	3 1 4	0	0	0 1 1	0	0	35 10 35
24 34 20 45	U.S. Reed * Mike Young * Darrell Walker Carey Kelly	8 0 8 0	15 2 12 1	3 0 3 0	6 0 13 0	8 1 5 0	3 1 4 1	0 19 0	0 1 1	0 1 1 0	0 0 0	0 2 0	35 10 35 3
24 34 20 45 43	U.S. Reed * Mike Young * Darrell Walker Carey Kelly Greg Skulman	8 0 8	15 2 12	3 0 3	6 0 13	8 1 5 0	3 1 4	0	0	0 1 1	0	0	35 10 35
24 34 20 45 43 TEAN	U.S. Reed * Mike Young * Darrell Walker Carey Kelly Greg Skulman	8 0 8 0	15 2 12 1	3 0 3 0 0	6 0 13 0	8 1 5 0 1 3	3 1 4 1 3	0 19 0 0	0 1 1 0	0 1 1 0	0 0 0 0	0 2 0 1	35 10 35 3 3
24 34 20 45 43 TEAN	U.S. Reed * Mike Young * Darrell Walker Carey Kelly Greg Skulman	8 0 8 0	15 2 12 1	3 0 3 0	6 0 13 0	8 1 5 0	3 1 4 1	0 19 0	0 1 1	0 1 1 0	0 0 0	0 2 0	35 10 35 3
24 34 20 45 43 TEA! Tota	U.S. Reed * Mike Young * Darrell Walker Carey Kelly Greg Skulman W	8 0 8 0 0 27	15 2 12 1 1 1 57	3 0 3 0 0 <b>19</b>	6 0 13 0 0 40	8 1 5 0 1 3 44 2nd	3 1 4 1 3 19	0 19 0 0 73	0 1 1 0 <b>15</b>	0 1 1 0 1 9	0 0 0 0 0 1	0 2 0 1 8	35 10 35 3 5 200
24 34 20 45 43 TEA! Tota	U.S. Reed * Mike Young * Darrell Walker Carey Kelly Greg Skulman M	8 0 8 0 0 27	15 2 12 1 1 1	3 0 3 0 0 <b>19</b>	6 0 13 0 0 40	8 1 5 0 1 3 44 2nd	3 1 4 1 3 19	0 19 0 0	0 1 1 0 <b>15</b>	0 1 1 0 1 9	0 0 0 0 0	0 2 0 1 8	35 10 35 3 5 200

#### Arkansas 74, Louisville 73 Midwest Regional > Second Round > March 14, 1981 Frank Erwin Center > Austin, Texas > Att.: 8,523

		Tot-	FG			Reb	ounds						
##	Player	FG	FGA	FT	FTA	Tot	PF	TP	A	TO.	BLK	S	MIN
40	Tony Brown*	1	3	0	0	2	5	2	0	2	0	1	13
42	Keith Peterson *	2	4	4	6	6	3	8	Ó	2	0	1	39
44	Scott Hastings *	2	8	8	8	8	4	12	0	2	0	0	22
20	Darrell Walker *	9	15	5	7	4	3	23	3	1	0	2	40
24	U.S. Reed*	7	14	5	6	6	3	19	6	5	1	3	40
43	Greg Skulman	0	0	0	0	0	0	0	1	2	0	0	4
34	Mike Young	4	7	2	2	0	2	10	1	5	0	0	25
45	Carey Kelly	0	1	0	1	1	3	0	0	1	0	0	13
12	Brad Friess	0	0	0	0	0	0	0	0	0	0	0	4
TEA	M					7							
Tota	nis	25	52	24	30	34	23	74	11	20	1	7	200
FG%		1st	Half: 15	5-34	441	2nd	Half:	10-18	.555	Gam	ne: .48	0	DEADBAL
F Th	row%	1st	Half: 7-	-8 .87	5	2nd	Half:	17-22	.727	Gam	e: .80	Ó	REBOUND
													0
No.	. 4 Louisville	Tot.	EC			Roh	nunde						
		Tot-		ET	ETA		ounds	то		<b>TO</b>	DIV		MIN
##	Player	FG	FGA		FTA	Tot	PF	<b>TP</b>	A	<b>TO</b>	BLK 1		MIN 35
## 43	Player Derek Smith *	<b>FG</b>	FGA 9	0	0	Tot 7	PF 4	10	5	6	1	1	35
## 43 22	Player Derek Smith * Rodney McCray *	<b>FG</b> 5	<b>FGA</b> 9 4	0	0	Tot 7 5	<b>PF</b> 4 5	10 11	5	6	1	1	35 25
## 43 22 33	Player Derek Smith * Rodney McCray * Charles Jones *	<b>FG</b> 5 4 4	<b>FGA</b> 9 4 4	0 3 2	0 5 4	<b>Tot</b> 7 5 3	<b>PF</b> 4 5 3	10 11 10	5 2 0	6	1 0 4	1 3 0	35 25 31
## 43 22 33 4	Player Derek Smith * Rodney McCray * Charles Jones * Lancaster Gordon *	FG 5 4 4 3	FGA 9 4 4 6	0 3 2 2	0 5 4 3	7 5 3 4	PF 4 5 3 2	10 11 10 8	5 2 0 1	6 1 1 2	1 0 4 1	1 3 0 1	35 25 31 30
## 43 22 33 4 5	Player Derek Smith * Rodney McCray * Charles Jones * Lancaster Gordon * Jerry Eaves *	FG 5 4 4 3 3	FGA 9 4 4 6 11	0 3 2 2 3	0 5 4 3 5	<b>Tot</b> 7 5 3	PF 4 5 3 2 2	10 11 10 8 9	5 2 0 1	6 1 1 2 8	1 0 4 1	1 3 0 1	35 25 31 30 35
## 43 22 33 4 5	Player Derek Smith * Rodney McCray * Charles Jones * Lancaster Gordon * Jerry Eaves * Scooter McCray	FG 5 4 4 3 3 5	FGA 9 4 4 6 11	0 3 2 2 3 1	0 5 4 3 5 4	Tot 7 5 3 4 4	PF 4 5 3 2 2 4	10 11 10 8 9	5 2 0 1 3	6 1 1 2 8 0	1 0 4 1 0 2	1 3 0 1 1 2	35 25 31 30 35 23
## 43 22 33 4 5 21 34	Player Derek Smith * Rodney McCray * Charles Jones * Lancaster Gordon * Jerry Eaves * Scooter McCray Roger Burkman	FG 5 4 4 5 3 3 5 0	FGA 9 4 4 6 11 9	0 3 2 2 3 1 4	0 5 4 3 5 4	Tot 7 5 3 4 4 4 4	PF 4 5 3 2 2 4 5	10 11 10 8 9 11	5 2 0 1 3 0	6 1 1 2 8 0	1 0 4 1 0 2	1 3 0 1 1 2 0	35 25 31 30 35 23
## 43 22 33 4 5 21 34 44	Player Derek Smith * Rodney McCray * Charles Jones * Lancaster Gordon * Jerry Eaves * Scooter McCray Roger Burkman Poncho Wright	FG 5 4 4 3 3 5 0 2	FGA 9 4 4 6 11 9 0 5	0 3 2 2 3 1 4 6	0 5 4 3 5 4 4	Tot 7 5 3 4 4 4 1 0	PF 4 5 3 2 2 4 5 1	10 11 10 8 9 11 4	5 2 0 1 3 0 0	6 1 1 2 8 0	1 0 4 1 0 2 0	1 3 0 1 1 2 0 2	35 25 31 30 35 23 8
## 43 22 33 4 5 21 34 44 14	Player Derek Smith * Rodney McCray * Charles Jones * Lancaster Gordon * Jerry Eaves * Scooter McCray Rodney Burkman Poncho Wright Greg Deuser	FG 5 4 4 5 3 3 5 0	FGA 9 4 4 6 11 9	0 3 2 2 3 1 4	0 5 4 3 5 4	Tot 7 5 3 4 4 4 1 1	PF 4 5 3 2 2 4 5	10 11 10 8 9 11	5 2 0 1 3 0	6 1 1 2 8 0 0	1 0 4 1 0 2	1 3 0 1 1 2 0	35 25 31 30 35 23
## 43 22 33 4 5 21 34 44	Player Derek Smith * Rodney McCray * Charles Jones * Lancaster Gordon * Jerry Eaves * Scooter McCray Roger Burkman Poncho Wright Greg Deuser M	FG 5 4 4 3 3 5 0 2	FGA 9 4 4 6 11 9 0 5	0 3 2 2 3 1 4 6	0 5 4 3 5 4 4	Tot 7 5 3 4 4 4 1 0 0 0	PF 4 5 3 2 2 4 5 1	10 11 10 8 9 11 4	5 2 0 1 3 0 0	6 1 1 2 8 0 0	1 0 4 1 0 2 0	1 3 0 1 1 2 0 2	35 25 31 30 35 23 8
## 43 22 33 4 5 21 34 44 14 TEA Tota	Player Derek Smith * Rodney McCray * Charles Jones * Lancaster Gordon * Lancaster Gordon * Scooter McCray Roger Burkman Poncho Wright Grep Deuser M Ils	FG 5 4 4 3 3 5 0 2 0 26	FGA 9 4 4 6 11 9 0 5 1	0 3 2 2 3 1 4 6 0	0 5 4 3 5 4 4 6 0	Tot 7 5 3 4 4 4 1 0 0 1 29	PF 4 5 3 2 2 4 5 1 0 26	10 11 10 8 9 11 4 10	5 2 0 1 3 0 0 1 1	6 1 1 2 8 0 0 1 1	1 0 4 1 0 2 0 0	1 3 0 1 1 2 0 2 0	35 25 31 30 35 23 8 10 3
## 43 22 33 4 5 21 34 44 14 TEAL Tota	Player Derek Smith * Rodney McCray * Charles Jones * Lancaster Gordon * Lancaster Gordon * Scooter McCray Roger Burkman Poncho Wright Grep Deuser M Ils	FG 5 4 4 3 3 5 0 2 0 26 1st	FGA 9 4 4 6 11 9 0 5 1	0 3 2 2 3 1 4 6 0 <b>21</b>	0 5 4 3 5 4 4 6 0 <b>31</b>	Tot 7 5 3 4 4 4 1 0 0 1 29 2nd	PF 4 5 3 2 2 4 5 1 0 26 Half:	10 11 10 8 9 11 4 10 0	5 2 0 1 3 0 0 1 1 1 1 13	6 1 1 2 8 0 0 1 1 1 <b>20</b>	1 0 4 1 0 2 0 0 0	1 3 0 1 1 2 0 2 0	35 25 31 30 35 23 8 10 3

Score by Period No. 5 Arkansas No. 4 Louisville

#### LSU 72, Arkansas 56 Midwest Regional > Sweet 16 > March 20, 1981 Louisiana Superdome > New Orleans, La. > Att.: 34,036

No	o. 5 Arkansas												
		Tot-	FG			Reb	ounds						
##	Player	FG	FGA	FT	FTA	Tot	PF	TP	A	TO	BLK	S	MIN
40	Tony Brown*	4	7	0	0	4	4	8	2	5	1	2	34
42	Keith Peterson *	4	11	1	2	2	2	9	1	2	0	1	27
44	Scott Hastings *	6	12	2	2	7	5	14	0	3	0	0	27
20	Darrell Walker *	6	14	0	1	4	4	12	4	5	0	4	31
24	U.S. Reed*	4	10	2	4	5	0	10	1	1	2	2	40
12	Brad Friess	1	2	0	0	0	2	2	0	1	0	1	19
14	Ricky Norton	0	0	0	0	0	1	0	3	0	0	0	3
34	Mike Young	0	1	0	0	0	2	0	0	3	0	0	7
43	Greg Skulman	0	1	0	0	1	0	0	0	0	0	0	6
45	Carey Kelly	0	1	1	2	1	1	1	0	1	0	1	6
TE	AM .					7							
Tot	als	25	59	6	11	31	21	56	11	21	3	11	200

85



#### 1981> Sweet 16

Front row, L to R: Manager Mike Robinson, manager Keith Jones, manager Jimmy Dykes, Ricky Norton, Leroy Sutton, U.S. Reed, Mike Young, John Snively, Darrell Walker, Eugene Nash, manager Mike Shassere, manager Doc Sadler, manager Boo Roth. Second row, L to R: Part-time assistant coach Fred Trenkle, assistant coach Bill Brown, Tony Brown, Keith Peterson, Craig Olson, Scott Hastings, Brad Friess, David Richardson, Greg Skulman, assistant coach Jim Counce, head coach Eddie Sutton.

F Throw%		iait: 8					17-34 4-7 .57			ie: .42 ie: .54		REBOUNDS 1
No. 1 LSU	Tot-	E0			Dob	nunds						
## Player	FG	FGA	FT	FTA	Tot	PF	TP	А	TO	BLK	s	MIN
24 Leonard Mitchell *	4	8	2	3	7	4	10	2	5	2	4	40
40 Durand Macklin *	6	13	3	8	9	1	15	ĩ	4	ō	ò	37
43 Greg Cook *	4	7	4	4	7	5	12	Ô	3	ō	1	22
21 Ethan Martin *	5	8	6	6	3	5	16	8	3	0	2	30
32 Howard Carter *	4	13	ō	1	3	2	8	2	2	ō	ō	40
10 Willie Sims	4	4	1	1	5	0	9	2	2	ō	ō	19
12 Johnny Jones	1	3	0	1	3	0	2	1	0	0	1	11
20 John Tudor	0	1	0	0	Ó	0	0	1	Ó	Ó	0	1
TEAM					4							
Totals	28	57	16	24	41	17	72	17	19	2	8	200
FG%		laif: 1					14-27			ne: .49		DEADBALL
F Throw%	1st	lalf: 6	-10 .6	00	2nd	Half:	10-14	.714	Gan	ie: .66	7	REBOUNDS
Officials: Hank Nicholls Technical fouls: Arkan Attendance: 34,036						kin						3
Score by Periods	1st		2nd		Tota	ıl						
No. 5 Arkansas	18		38		56							
No. 1 LSU	34		38		72							

#### 1982

#### Kansas St. 65, Arkansas 64 Midwest Regional > Second Round > March 14, 1982 Reunion Arena > Dallas, Texas > Att.: 13,500

MIN 39
39
33
33
37
38
3
200
DEADBALL Rebounds 2
27 39
40 40
40 24
3
200
DEADBALL
REBOUNDS
·

#### 1983

#### Arkansas 78, Purdue 68 Midwest Regional > Second Round > March 19, 1983 Sun Dome > Tampa, Fla. > Att.: 10,146

15 41 40 21 33 11 20 22 25 44 45 TEA		6 6 10 1 2 0 0 0 2 0 2	10 8 13 3 4 1 0 0 4 0 3	0 0 2 0 0 0 0 0 8 0	0 1 7 0 0 0 0 0 8 0	3 5 9 1 1 1 0 0 1 1 1 2 25	2 1 2 2 1 2 0 0 5 5	12 12 22 2 4 0 0 0 12 0 4	0 1 4 3 0 3 0 1 9 0 2	4 1 3 3 2 3 0 1 5 0 1	1 0 1 0 0 0 0 0 0	0 0 0 0 0 0 0 0	37 26 35 17 6 10 7 7 30 1 24
	% hrow% . 4 Arkansas		laif: 1 laif: 3					18-24 7-9 .7			ie: .63 ie: .62		DEADBAI Rebound 5
		Tot-	FG			Reb	ounds						
## 20 33 35 21 14 10 22 24 25 42	Player Darrell Walker * Leroy Sutton * Joe Kleine * Alvin Robertson * Ricky Norton * Willie Cutts Robert Kitchen Charles Balentine John Snively Robert Brannon	FG 8 2 6 10 1 0 0 0 2 0	FGA 13 3 7 19 3 0 0 4 4 0	7 0 0 6 3 0 0 4 0	14 0 0 7 4 0 0 0 4	Tot 6 2 2 6 0 1 0 0 1 0	PF 4 4 3 3 2 3 0 0 0	TP 23 4 12 26 5 0 0 8 0	5 2 0 1 2 0 0 0 0 2	6 2 2 4 1 0 0 0	BLK 0 0 0 1 0 0 0 0	\$ 0 0 8 1 0 0 0 0	MIN 40 36 36 40 24 3 1 7 10

FG% F Throw%			5-26 .5 -7 .428		2nd Ha 2nd Ha				lame: lame:			DBALL OUNDS
TEAM Totals	29	51	20	29	19	19	78	13	15	1	12	200
45 Carey Kell 54 Darryl Bed		0	0	0	0	0	0	1	0	0	0	1

Officials: Dale Kelly, Jim McDaniel, Jimmy Clark Technical fouls: None Attendance: 10, 146

 Score by Periods
 1st
 2nd
 To

 No. 5 Purdue
 25
 43
 68

 No. 4 Arkansas
 33
 45
 78

#### Louisville 65, Arkansas 63 Midwest Regional > Sweet 16 > March 24, 1983 Stokely Center > Knoxville, Tenn. > Att.: 12,489

		Tot-	ru			Rebo	ounds						
##	Player	FG	FGA		FTA	Tot	PF	TP	A	TO	BLK	S	MIN
24		3	6	1	3	3	1	7	0	2	0	1	29
33		5	5	2	2	1	3	12	0	5	1	0	35
35	Joe Kleine *	8	13	5	6	7	4	21	0	2	0	0	38
	Darrell Walker *	5	11	5	7	8	3	15	2	6	0	0	38
	Alvin Robertson *	2	8	0	3	3	4	4	7	6	0	5	35
	Ricky Norton	0	1	0	0	0	0	0	0	0	0	0	9
25		0	2	0	0	0	0	0	0	0	0	0	2
	Carey Kelly	2	3	0	0	7	1	4	1	1	1	0	14
TEA						2							
Tota	als	25	49	13	21	31	16	63	10	22	2	6	200
FG%	6	1st	Half: 14	4-27 .	510	2nd	Half:	11-21	.524	Gam	ie: .52	1	DEADBALL
F TI	row%	1st	Half: 9-	12 .7	50	2nd	Half:	4-9 .44	14	Gam	ie: .61	9	REBOUNDS
													4
No	. 1 Louisville	Tot.	EC			Rohr	nunde						
		Tot-			ETA		ounds	TD		70	DIV		мш
##	Player	FG	FGA		FTA	Tot	PF	<b>TP</b>	A 1	<b>TO</b>	BLK		MIN
##	Player Scooter McCray *	<b>FG</b> 7	FGA 12	3	5	Tot 4	PF 3	17	1	2	2	0	36
## 21 22	Player Scooter McCray * Rodney McCray *	FG 7 2	FGA 12 5	3	5	Tot 4 5	<b>PF</b> 3 4	17 5	1 2	2	2	0	36 33
## 21 22 33	Player Scooter McCray * Rodney McCray * Charles Jones *	FG 7 2 3	FGA 12 5 4	3 1 0	5 2 1	Tot 4 5	<b>PF</b> 3 4 4	17 5 6	1 2 3	1 2	0	0 1 3	36 33 29
## 21 22 33 4	Player Scooter McCray * Rodney McCray * Charles Jones * Lancaster Gordon *	FG 7 2 3 9	FGA 12 5 4 12	3 1 0 1	5 2 1 2	Tot 4 5 2 4	PF 3 4 4	17 5 6 19	1 2 3 0	2 1 2 6	2	0 1 3 4	36 33 29 34
## 21 22 33 4 20	Player Scooter McCray * Rodney McCray * Charles Jones * Lancaster Gordon * Milt Wagner *	FG 7 2 3 9 5	FGA 12 5 4 12 12	3 1 0 1 0	5 2 1 2	Tot 4 5 2 4 1	PF 3 4 4 1 3	17 5 6 19	1 2 3 0 6	2 1 2 6 3	2 0 0 0	0 1 3 4 1	36 33 29 34 35
## 21 22 33 4 20 42	Player Scooter McCray * Rodney McCray * Charles Jones * Lancaster Gordon * Milt Wagner * Jeff Hall	FG 7 2 3 9 5 1	FGA 12 5 4 12 12 3	3 1 0 1 0 0	5 2 1 2 0	Tot 4 5 2 4 1	PF 3 4 4 1 3	17 5 6 19 10 2	1 2 3 0 6	2 1 2 6	2 0 0	0 1 3 4	36 33 29 34 35
## 21 22 33 4 20 42	Player Scooter McCray * Rodney McCray * Charles Jones * Lancaster Gordon * Milt Wagner * Jeff Hall Billy Thompson	FG 7 2 3 9 5	FGA 12 5 4 12 12	3 1 0 1 0	5 2 1 2	Tot 4 5 2 4 1	PF 3 4 4 1 3	17 5 6 19	1 2 3 0 6	2 1 2 6 3	2 0 0 0 1	0 1 3 4 1	36 33 29 34 35
## 21 22 33 4 20 42 55	Player Scooter McCray * Rodney McCray * Charles Jones * Lancaster Gordon * Milt Wagner * Jeff Hall Billy Thompson M	FG 7 2 3 9 5 1	FGA 12 5 4 12 12 3	3 1 0 1 0 0	5 2 1 2 0	Tot 4 5 2 4 1 0 4	PF 3 4 4 1 3	17 5 6 19 10 2	1 2 3 0 6	2 1 2 6 3	2 0 0 0 1	0 1 3 4 1	36 33 29 34 35
## 21 22 33 4 20 42 55 TEA	Player Scooter McCray * Rodney McCray * Charles Jones * Lancaster Gordon * Milt Wagner * Jeff Hall Billy Thompson M	FG 7 2 3 9 5 1 3	FGA 12 5 4 12 12 12 3 6	3 1 0 1 0 0 0	5 2 1 2 0 0 0	Tot 4 5 2 4 1 0 4 4 4 24	PF 3 4 4 1 3 1 3 1 3	17 5 6 19 10 2 6	1 2 3 0 6 0 1	2 1 2 6 3 2 1	2 0 0 0 1 0	0 1 3 4 1 0 1	36 33 29 34 35 11 22

Score by Periods 1st 2nd

#### 1984

Virginia 53, Arkansas 51 (OT) East Regional > Second Round > March 18, 1984 Meadowlands Arena > East Rutherford, N.J. > Att.: 19,572

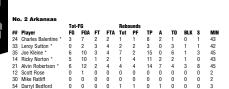
	. 7 Virginia	Tot-	FG			Reb	ounds						
##	Player	FG	FGA	FT	FTA	Tot	PF	TP	Α	TO	BLK	S	MIN
4	Jim Miller *	4	5	1	2	0	4	9	0	2	0	0	29
30	Kenton Edelin *	4	4	0	0	6	1	8	1	1	2	2	41
24	Olden Polynice *	2	4	1	2	4	4	5	0	2	0	0	38
11	Othell Wilson *	6	14	1	2	2	2	13	3	3	1	4	41
34	Rick Carlisle *	6	10	0	0	6	0	12	7	6	0	0	36
15	Ricky Stokes	2	4	0	0	0	3	4	2	0	0	1	24
22	Tom Sheehey	1	1	0	0	0	1	2	0	2	0	1	6
51	Dan Merrifield	0	0	0	0	0	0	0	0	1	0	0	8
TEA	AM.					3							
Tot	als	25	42	3	5	21	15	53	13	17	3	8	225
FG°	% hrow%		Half: 1					15-23 2-4 .5			ne: .59 ne: .50		DEADBALL REBOUNDS
					-							-	2



#### 1983> Sweet 16

Front row, L to R: Robert Brannon, Leroy Sutton, Jimmy Dykes, Carey Kelly, Robert Kitchen, Alvin Robertson, Ricky Norton, John Snively, Darrell Walker, Charles Balentine. Back row, L to R: Assistant coach James Dickey, assistant coach Fred Trenkle, assistant coach Bill Brown, head coach Eddie Sutton, Willie Cutts, Eric Poerschke, Joe Kleine, Shaheed Ali, Mike Ratliff, Kennan DeBose, Scott Rose, manager Doc Sadler, manager Boo Roth, manager Keith Jones, manager Dudley Dawson, manager Lance Montgomery. Not pictured: Darryl Bedford.

86



#### 1985

Arkansas 63, Iowa 54 West Regional > First Round > March 14, 1985 Huntsman Center > Salt Lake City, Utah > Att.: 6,928

	0.4-1												
NO	. 9 Arkansas	Tot-l	FR			Rehi	ounds						
##	Player	FG	FGA	FT	FTA	Tot	PF	TP	Α	TO	BLK	s	MIN
5	William Mills *	2	6	6	8	3	4	10	5	7	0	1	27
24	Charles Balentine *	6	7	2	2	8	4	14	3	1	ō	3	39
35	Joe Kleine *	10	17	5	8	14	3	25	0	3	0	2	38
4	Kenny Hutchinson *	• 0	3	4	7	3	3	4	5	3	ō	2	38
11	Allie Freeman *	3	5	Ó	0	4	ō	6	2	2	ō	1	28
20	Kevin Rehl	1	2	0	0	0	2	2	1	0	0	0	6
21	Byron Irvin	1	6	ō	ō	1	0	2	Ó	ō	ō	ō	14
33	Stephan Moore	Ó	ō	ō	ō	1	ō	0	ō	ō	ō	ō	9
50	Andrew Land	0	0	0	2	0	2	0	0	1	1	0	8
52		ō	ō	ō	0	ō	0	ō	ō	Ô	ò	1	1
TEA	M					5							
Tot	als	23	46	17	27	39	18	63	16	17	1	10	200
FG°	,		lalf: 13					10-19					DEADBALL
	% hrow%		tait: 12 tait: 0-					10-19 . 17-27 .			e: .50 e: .62		REBOUNDS
FI	nrow%	1St F	iait: U-	.00	U	2na	наіт:	1/-2/	.629	Gam	e: .62	9	REBUUNDS 2
													2
No	. 8 Iowa												
	. o lowa	Tot-	FG			Rehi	nunds						
##	Player	FG	FGA	FT	FTA	Tot	PF	TP	Α	TO	BLK	S	MIN
42	Michael Payne*	1	4	0	0	4	2	2	1	2	1	3	33
44	Al Lorenzen*	1	3	0	2	3	3	2	0	2	0	1	21
41	Greg Stokes*	6	12	2	2	8	5	14	2	5	0	0	32
4	Andre Banks*	3	8	0	1	5	3	6	6	3	0	2	35
25	Todd Berkenpas*	8	17	0	1	2	3	16	2	0	0	4	31
3	Gerry Wright	5	7	4	7	5	3	14	2	3	0	1	25
10	Michael Reaves	0	2	0	0	0	1	0	1	0	0	1	8
14	Clarence Jones	0	1	0	2	1	2	0	1	0	0	0	3
20	Jeff Moe	0	2	0	0	0	0	0	2	0	0	0	7
24	Michael Morgan	0	1	0	0	0	0	0	0	1	0	0	1
32	Dave Snedeker	0	0	0	0	1	1	0	0	0	0	0	3
	Kent Hill	0	0	0	0	0	1	0	1	0	0	0	1
TEA						4							
Tot	als	24	57	6	15	33	24	54	18	16	1	12	200
FG°	6	1st i	laif: 14	4-25	560	2nd	Half:	10-32	312	Gam	e: .42	1	DEADBALL
	hrow%		lalf: 5					1-6 .16			e: .40		REBOUNDS
					-								1
Tec	icials: Don Shea, Jar hnical fouls: None endance: 6.928	nes Bi	urch, R	talph F	Pickett								

#### St. John's 68, Arkansas 65 West Regional > Second Round > March 16, 1985 Huntsman Center > Salt Lake City, Utah > Att.: 8,648

		Tot-	FG			Reb	ounds						
##	Player	FG	FGA		FTA	Tot	PF	TP	Α	TO	BLK	S	MIN
5	William Mills *	6	15	0	0	0	3	12	4	3	0	3	30
24	Charles Balentine *	4	8	0	1	5	3	8	4	3	0	1	40
35	Joe Kleine *	7	15	9	10	11	4	23	1	2	0	0	40
4	Kenny Hutchinson		3	0	0	3	5	4	3	2	0	2	25
11	Allie Freeman *	5	7	1	2	1	5	11	0	1	0	1	34
12	Scott Rose	0	0	0	0	0	1	0	1	0	0	0	2
20	Kevin Rehl	1	1	0	0	0	1	2	0	0	0	0	1
21	Byron Irvin	2	6	1	2	3	2	5	4	1	0	1	18
50	Andrew Lang	0	0	0	0	1	0	0	0	0	0	0	6
	Eric Poerschke	0	1	0	0	1	0	0	0	0	0	0	4
TEA						0							
Tota	als	27	56	11	15	27	24	65	17	12	0	8	200
			laif: 11	1-27				16-29			ne: .48		DEADBA
FG%											ne: .73		REBOUN
FTI	% hrow% . 1 St. John's	1st I	laif: 4-	7 .57	1	2nd		7-8 .8	75	ьап	1673	•	2
FTI	irow%		laif: 4-	7 .57	1		Hair: ounds	7-8 .8	75	uan	1673	•	
F TI	nrow% . 1 St. John's Player	1st I	Half: 4- FG FGA	FT	FTA	Reb Tot	ounds PF	7-8 .8: TP	/5 A	TO	BLK		2 MIN
No ## 21	nrow%  . 1 St. John's  Player  Walter Berry *	Tot-	Half: 4- FG FGA 11	<b>FT</b> 4	FTA 5	Reb Tot	ounds PF 3	<b>TP</b> 16	<b>A</b> 0	TO 4	BLK 2	<b>S</b> 0	2 MIN 40
No ## 21 30	rrow%  . 1 St. John's  Player Walter Berry * Willie Glass *	Tot- FG 6	FG FGA 11 5	<b>FT</b> 4	<b>FTA</b> 5 2	Reb Tot 6	ounds PF 3 2	<b>TP</b> 16 9	<b>A</b> 0 2	<b>TO</b> 4 2	<b>BLK</b> 2 0	<b>S</b> 0 0	MIN 40 32
No ## 21 30 23	rrow%  . 1 St. John's  Player  Walter Berry *  Willie Glass *  Bill Wennington *	Tot- FG 6 4 3	FG FGA 11 5	<b>FT</b> 4 1 1	FTA 5 2 2 2	Reb Tot 6 4	ounds PF 3 2	<b>TP</b> 16 9 7	<b>A</b> 0 2 0	T0 4 2 3	<b>BLK</b> 2 0 1	<b>S</b> 0 0 1	MIN 40 32 33
No ## 21 30 23 20	rrow%  . 1 St. John's  Player Walter Berry * Willie Glass * Bill Wennington * Chris Mullin *	Tot- FG 6 4 3 8	FG FGA 11 5 4 15	<b>FT</b> 4 1 1 10	FTA 5 2 2 10	Reb Tot 6 4 9	ounds PF 3 2 3	TP 16 9 7 26	<b>A</b> 0 2 0 4	<b>TO</b> 4 2 3 6	<b>BLK</b> 2 0 1 0	<b>S</b> 0 0 1 3	MIN 40 32 33 40
No ## 21 30 23 20 24	rrow%  . 1 St. John's  Player  Walter Berry *  Willie Glass *  Bill Wennington *  Chris Mullin *  Mike Moses *	Tot- FG 6 4 3 8 2	FG FGA 11 5 4 15 4	FT 4 1 1 10 4	FTA 5 2 2 10 5	Reb Tot 6 4 9 5	ounds PF 3 2 3 4	TP 16 9 7 26 8	<b>A</b> 0 2 0 4 5	<b>TO</b> 4 2 3 6 3	<b>BLK</b> 2 0 1 0 0	<b>S</b> 0 0 1 3 1	MIN 40 32 33 40 32
F TI No ## 21 30 23 20 24 13	rrow%  . 1 St. John's  Player Walter Berry * Willie Glass * Bill Wennington * Chris Mullin * Mike Moses * Mark Jackson	Tot- FG 6 4 3 8 2	FG FGA 11 5 4 15 4 0	FT 4 1 1 10 4 2	FTA 5 2 2 10 5 4	Reb Tot 6 4 9 5 2	ounds PF 3 2 3 4 1	TP 16 9 7 26 8 2	<b>A</b> 0 2 0 4 5	T0 4 2 3 6 3 0	<b>BLK</b> 2 0 1 0 0 0	<b>S</b> 0 0 1 3 1 0	MIN 40 32 33 40 32 8
FTI No ## 21 30 23 20 24 13 31	rrow%  . 1 St. John's  Player  Walter Berry *  Willie Glass *  Willie Glass *  Chris Mullin *  Mike Moses *  Mark Jackson  Shelton Jones	Tot- FG 6 4 3 8 2 0	FG FGA 11 5 4 15 4 0 0	FT 4 1 1 10 4 2 0	FTA 5 2 2 10 5 4 0	Reb Tot 6 4 9 5 2 0	ounds PF 3 2 3 4 1 0	TP 16 9 7 26 8 2	<b>A</b> 0 2 0 4 5 1	TO 4 2 3 6 3 0 0	<b>BLK</b> 2 0 1 0 0 0	<b>S</b> 0 0 1 3 1 0 0	MIN 40 32 33 40 32 8
FTI No ## 21 30 23 20 24 13 31 33	rrow%  1 St. John's  Player Walter Berry * Willie Glass * Bill Wennington * Chris Mullin * Mike Moses * Mark Jackson Shelton Jones Ron Stewart	Tot- FG 6 4 3 8 2	FG FGA 11 5 4 15 4 0	FT 4 1 1 10 4 2	FTA 5 2 2 10 5 4	Reb Tot 6 4 9 5 2 0 0	ounds PF 3 2 3 4 1	TP 16 9 7 26 8 2	<b>A</b> 0 2 0 4 5	T0 4 2 3 6 3 0	<b>BLK</b> 2 0 1 0 0 0	<b>S</b> 0 0 1 3 1 0	MIN 40 32 33 40 32 8
FTI No ## 21 30 23 20 24 13 31 33 TEA	row%  1 St. John's  Player Walter Berry * Willie Glass * Bill Wennington * Chris Mullin * Misses * Mark Jackson Shelton Jones Ron Stewart M	Tot- FG 6 4 3 8 2 0 0	FG FGA 11 5 4 15 4 0 0 0	FT 4 1 1 10 4 2 0 0	FTA 5 2 2 10 5 4 0 0	Reb Tot 6 4 9 5 2 0 0	ounds PF 3 2 3 4 1 0 1	TP 16 9 7 26 8 2 0	<b>A</b> 0 2 0 4 5 1 1 0	TO 4 2 3 6 3 0 0 0	<b>BLK</b> 2 0 1 0 0 0 0	\$ 0 0 1 3 1 0 0 0 0	MIN 40 32 33 40 32 8 8 8 7
F TI No ## 21 30 23	row%  1 St. John's  Player Walter Berry * Willie Glass * Bill Wennington * Chris Mullin * Misses * Mark Jackson Shelton Jones Ron Stewart M	Tot- FG 6 4 3 8 2 0	FG FGA 11 5 4 15 4 0 0	FT 4 1 1 10 4 2 0	FTA 5 2 2 10 5 4 0	Reb Tot 6 4 9 5 2 0 0	ounds PF 3 2 3 4 1 0	TP 16 9 7 26 8 2	<b>A</b> 0 2 0 4 5 1	TO 4 2 3 6 3 0 0	<b>BLK</b> 2 0 1 0 0 0	<b>S</b> 0 0 1 3 1 0 0	MIN 40 32 33 40 32 8
F TI No ## 21 30 23 20 24 13 31 33 TEA Tot:	row%  1 St. John's  Player  Walter Berry  Willie Glass  Bill Wennington  Chris Mullin  Mike Moses  Mark Jackson  Shelton Jones  Ron Stewart  M  als	1st I  Tot- FG 6 4 3 8 2 0 0 0 23	FG FGA 11 5 4 15 4 0 0 0	FT 4 1 1 10 4 2 0 0 0 22	FTA 5 2 2 10 5 4 0 0 28 545	Reb Tot 6 4 9 5 2 0 0 0 1 28	ounds PF 3 2 3 4 1 0 1 1 15	TP 16 9 7 26 8 2 0	A 0 2 0 4 5 1 1 0 13 .647	TO 4 2 3 6 3 0 0 0 18 Gam	<b>BLK</b> 2 0 1 0 0 0 0	\$ 0 0 1 3 1 0 0 0 5 5 9	MIN 40 32 33 40 32 8 8 8 7



#### 1990> Final Four

Front row, L to R: Manager Dave Schlesinger, Ernie Murry, Warren Linn, Cannon Whitby, Arlyn Bowers, Ron Huery, Lee Mayberry, Todd Day, Antonio Dennis. **Second row, L to R:** Student trainer Kevin Pitts, student assistant Clark Morris, assistant coach Wayne Stehlik, assistant coach Scott Edgar, head coach Nolan Richardson, assistant coach Mike Anderson, assistant coach Ron Cottrell, manager Matt Zimmerman, manager Mike Hackbart, manager Price Ransom. **Third row, L to R:** Roosevelt Wallace, Clyde Fletcher, Darrell Hawkins, Larry Marks, Shawn Davis, Mario Credit, Oliver Miller, Michael Hogue, Lenzie Howell, Lonnie Jordan.

#### 1988

						32,										
Southeast																
Riverfront		IIS	eu	m :	> C	inc	ını	naı	(I, Y	υn	10	> A	π.:	16	,5	62
No. 11 Arkansa	s Tnt-	EC	3-P				Rol	oounc	le							
## Player 31 Ron Huery * 55 Mario Credit * 3 Andrew Lang * 11 Allie Freeman * 12 Keith Wilson * 25 Tim Scott	FG 7 4 5 3 3 3 3			FG/ 11 0 0 3 4 5	2 5 0 0 0 3	FTA 4 6 0 0 0		DE 5 6 3 0 3 0	Tot 5 9 8 0 4 1	PF 1 3 4 3 5	TP 21 13 10 6 7 10	A 0 0 0 2 1	<b>TO</b> 2 5 0 2 0 1	BLK 1 1 2 0 0	\$ 1 0 1 0 1	37 32 22 34 33 20
42 Larry Marks 22 Cannon Whitby TEAM	1	7	0	1	0	0	1 0 2	0	2 0 2	4	3	0	3 0	0	0	18 4
Totals	28	69	7	24	11	17	13	18	31	25	74	3	13	5	4	200
FG% 3-Pt. FG% F Throw%	1st	Half: Half: Half:	3-11	.273		2nd	Half	14-3 4-13 9-13	.308	3	Gan	ne: .4 ne: 29 ne: .6	2	DEAI REB		
No. 6 Villanova																
## Player 31 Mark Plansky * 35 Rodney Taylor * 38 Tom Greis * 3 Kenny Wilson * 42 Doug West * 42 Day Massey 10 Pat Enright 34 Barry Bekkedam TEAM Totals	Tot- FG 3 5 5 4 8 1 0 0		3-P FG 1 0 0 1 3 0 0	FG# 2 0 0 4 6 0 0	5 2 5 8 3 0 2 0 2 5 0 25	FTA 6 4 5 8 5 1 2 0		DE 2 7 6 5 5 2 1 1 1 30	Fot 2 9 8 5 5 2 1 1 1 34	PF 5 3 3 2 1 1 0	TP 12 12 15 17 22 2 2 0	A 0 1 0 6 1 2 0 0	TO 3 3 3 5 2 3 0 0	BLK 0 1 2 0 0 0 0 0 0	0 0 0 2 0 0	MIN 22 32 38 39 35 27 4 3
FG% 3-Pt. FG% F Throw%	1st	Half: Half: Half:	2-6 .	333		2nd	Half	: 13-2 : 3-6 : 13-1	.500		Gan	1e: .5 1e: .4 1e: .8	17	DEAI REB 3		
Officials: Jim Bain, F Technical fouls: Nor Attendance: 16,562		Herri	ng, To	om Fi	incker	1										
Score by Periods No. 11 Arkansas No. 6 Villanova	1 <b>st</b> 33 40		<b>2nd</b> 41 42	l	<b>Tot</b> : 74 82	al										
A ult				20		98							40-	•		

Arkansas 120, Loyola-Marymount 101 Midwest Regional > First Round > March 16, 1989 Hoosier Dome > Indianapolis, Ind. Att.: 37,232 (1st round record)

		Tot-	FG	3-Pt				Ret	ounc	İs							
##	Player	FG	FGA	FG	FGA	FT	FTA	0F	DE	Tot	PF	TP	A	TO	BLK	S	MIN
4	Per Stumber *	2	7	1	3	1	2	3	5	8	4	6	1	4	0	0	32
30	Bo Kimble *	7	23	2	11	8	9	5	5	10	4	24	3	3	1	0	35
44	Hank Gathers *	12	24	0	0	4	11	8	9	17	4	28	1	3	0	2	38
11	Tom Peabody *	1	4	0	1	0	1	2	2	4	1	2	4	3	0	2	26
21	Jeff Fryer *	7	28	5	22	5	5	2	6	8	5	24	1	2	1	1	32
3	Terry Mister	0	0	0	0	2	2	0	0	0	3	2	1	1	0	0	6
14	John O'Connell	1	2	0	0	0	0	2	0	2	2	2	1	1	0	0	3
20	Terrell Lowery	2	3	1	2	2	2	2	0	2	5	7	1	2	0	0	13
42	John Veargason	3	7	0	0	0	0	4	3	7	5	6	0	1	0	0	15
TEA	M									7							
Tot	als	35	98	9	39	22	32	28	30	65	33	101	13	20	2	3	200
FG°			Half: 1			1				18 .35			e: .3		DEA		
3-P	t. FG%	1st	Half: 5	5-19	.263		2nd	Half:	4-20	.200	ï	Gam	e: .21	31	REB		
3-P		1st		5-19	.263		2nd	Half:	4-20		ï	Gam		31			
3-P F T	t. FG%	1st	Half: 5	5-19	.263		2nd	Half:	4-20	.200	ï	Gam	e: .21	31	REB		
3-P F T	t. FG% hrow%	1st	Half: (	5-19	.263 7.706		2nd	Half: Half:	4-20	.200 15 .66	ï	Gam	e: .21	31	REB		
3-P F Ti	t. FG% hrow%	1st 1st	Half: (	5-19 12-17 3-Pt	.263 7.706	1	2nd	Half: Half:	4-20 10-1	.200 15 .66	i i7	Gam	e: .21	31	REB	OUN	
3-P F T	t. FG% hrow% 5 Arkansas	1st 1st	Half: 5 Half: 1 FG	5-19 12-17 3-Pt	.263 7 .706	1	2nd 2nd	Half: Half: Ret	4-20 10-1	) .200 15 .66	i i7	Gam Gam	e: .21 e: .61	TO 2	REBI 2	OUN	IDS
3-P F Ti No	t. FG% hrow% 5 Arkansas Player	1st 1st Tot- FG	Half: ! Half: 1 FG FGA	5-19 12-17 3-Pt FG	.263 7 .706 FGA	FT	2nd 2nd FTA	Haif: Haif: Ret OF	4-20 10-1	) .200 15 .66 Is Tot	PF	Gam Gam	e: .21 e: .61	31 38 TO	REBI 2 BLK	S	IDS MIN
3-P F Ti No ## 10	t. FG% hrow% . 5 Arkansas Player Todd Day *	1st 1st Tot- FG 7	Half: 9 Half: 1 FG FGA 12	3-Pt FG	.263 7 .706 FGA	FT 5 7 6	2nd 2nd FTA 6 11 9	Half: Half: Ret OF	4-20 10-1 00und DE 2 10	) .200 15 .66 Is Tot	PF 5	Gam Gam TP 20	e: .21 e: .61 A 4	TO 2 3 2	REB 2 BLK 0	<b>S</b> 2	MIN 22
3-P F Ti No ## 10 24	t. FG% hrow% 5. S Arkansas Player Todd Day * Lenzie Howell *	1st 1st Tot- FG 7 10	Half: 1 Half: 1 FG FGA 12	3-Pt FG 1	.263 7 .706 FGA 3	<b>FT</b> 5 7	2nd 2nd FTA 6 11 9 6	Half: Half: OF 0 2 4	4-20 10-1 00und DE 2 10	3.200 15.66 Is Tot 2	PF 5 5 5	Gam Gam TP 20 27	e: .21 e: .61 A 4 0	TO 2 3	REBI 2 BLK 0	<b>S</b> 2 1	MIN 22 35
3-P F T No ## 10 24 55 11	t. FG% hrow% . 5 Arkansas Player Todd Day * Lenzie Howell * Mario Credit *	1st 1st 7 10 14	FG FGA 12 11 21 14 13	3-Pt FG 1 0	.263 7 .706 FGA 3 0 0 1 2	FT 5 7 6	2nd 2nd FTA 6 11 9	Half: Half: Ret OF 0 2 4	4-20 10-1 00und DE 2 10	15 .66 Is Tot 2 12	PF 5 5 4	Gam Gam TP 20 27 34	A 4 0 0	TO 2 3 2	REBI 2 BLK 0 0 2	<b>S</b> 2 1 0	MIN 22 35 29
3-P F Ti No ## 10 24 55	t. FG% hrow% . 5 Arkansas Player Todd Day * Lenzie Howell * Mario Credit * Lee Mayberry *	1st 1st 7 10 14 8	Half: 5 Half: 1 FG FGA 12 11 21 14	3-Pt FG 1 0 0	.263 7 .706 FGA 3 0 0	FT 5 7 6 2	2nd 2nd FTA 6 11 9 6	Half: Half: OF 0 2 4	4-20 10-1 00und DE 2 10 9	15 .66 Is Tot 2 12 13 2	PF 5 5 4 0	Gam Gam TP 20 27 34 19	A 4 0 0 8	TO 2 3 2 1	<b>BLK</b> 0 0 2 0	<b>S</b> 2 1 0 3	MIN 22 35 29 36

	i. FG% Irow%	1st	Half: Half: Half:	2-5	400	-	2nd	Half Half Half	0-4	.000		Gam	e: .5 e: .2 e: .5	22		DBA OUN	
Tota	nis	47	81	2	9	24	41	12	36	54	26	120	30	13	4	12	20
TEA	M									6							
44	Shawn Davis	0	0	0	0	0	0	0	0	0	0	0	2	2	0	0	
25	Oliver Miller	0	0	0	0	0	2	0	5	5	4	0	0	0	0	0	1
22	Cannon Whitby	1	2	0	1	0	0	0	1	1	0	2	1	0	0	0	

Officials: Larry Centrol, Nick Gaeutin, Nobert Dorinato
Technical Foulis: Loyola-Marymount - Bench. Arkansas - Wilson
Attendance: 37,232 (1st round tournament record)

Score by Periods 1st 2nd Total

Score by Periods	1st	2nd	Total
No. 12 Loyola-Marymount	53	48	101
No. 5 Arkansas	68	52	120

#### Louisville 93, Arkansas 84 Midwest Regional > Second Round > March 18, 1989 Hoosier Dome > Indianapolis, Ind. Att.: 37,444 (2nd round record)

		Tot-		3-P					ound								
##	Player	FG			FGA		FTA			Tot		TP	Α	TO	BLK		
	Todd Day *	7	20	1	6	5	6	3	2	5	4	20	0	1	0	1	2
24	Lenzie Howell *	8	20	0	2	2	4	4	5	9	4	18	0	2	0	1	34
55	Mario Credit *	3	5	0	0	3	8	2	8	10	4	9	0	2	1	1	27
11		7	20	1	2	4	4	5	0	5	2	19	5	3	0	1	36
12	Keith Wilson *	3	6	0	1	0	0	2	3	5	5	6	4	2	0	3	27
	Arlyn Bowers	2	9	2	5	0	0	0	1	1	1	6	3	1	0	1	20
21	Darrell Hawkins	1	2	0	0	0	0	1	0	1	0	2	1	1	0	0	4
22		0	1	0	1	0	0	0	0	0	2	0	0	0	0	0	4
25	Oliver Miller	1	5	0	0	2	3	1	4	5	4	4	2	3	1	1	2
44	Shawn Davis	0	0	0	0	0	0	0	0	0	0	0	0	0	0	0	1
TEA	M									8							
Tot	als	35	98	9	39	22	32	28	30	65	33	101	13	20	2	3	20
			Unife '	7-14	.500		2nd	Half:	9-11	.818	3	Gam	e: .6	40	4		
	hrow% . 4 Louisville	1ST	naii.														
	. 4 Louisville	Tot-	FG	3-P					ound								
No	. 4 Louisville Player	Tot-	FG FGA	3-P FG	FGA		FTA	OF	DE	Tot		TP	A	TO	BLK		
<b>No</b> ## 21	. 4 Louisville Player Kenny Payne *	Tot- FG 5	FG FGA 8	3-P FG 0	FGA 0	2	2	<b>OF</b>	DE 2	Tot 3	4	12	1	2	0	ō	15
<b>No</b> ## 21 44	• 4 Louisville  Player  Kenny Payne * Tony Kimbro *	Tot- FG 5	FG FGA 8 6	3-P FG 0	<b>FGA</b> 0	2	2	<b>OF</b> 1	<b>DE</b> 2 3	<b>Tot</b> 3 4	4	12	1	0	0	0	15
## 21 44 42	Player Kenny Payne * Tony Kimbro * Pervis Ellison *	Tot- FG 5 1	FG FGA 8 6 11	3-P FG 0 0	<b>FGA</b> 0 1	2 1 5	2 4 6	<b>OF</b> 1 1 4	<b>DE</b> 2 3 11	Tot 3 4 15	4 3 5	12 3 21	1 2 8	2 0 4	3	0 0	15 28 29
## 21 44 42 3	Player Kenny Payne * Tony Kimbro * Pervis Ellison * Keith Williams *	Tot- FG 5 1 8	FG FGA 8 6 11 9	3-P FG 0 0 0	FGA 0 1 0 1	2 1 5 0	2 4 6	OF 1 1 4 1	DE 2 3 11 3	Tot 3 4 15 4	4 3 5 2	12 3 21 8	1 2 8 5	2 0 4 2	0 3 3 0	0 0 1 0	15 28 29 35
## 21 44 42 3 23	Player Kenny Payne * Tony Kimbro * Pervis Ellison * Keith Williams * LaBradford Smith *	Tot- FG 5 1 8 4	FG FGA 8 6 11 9 15	3-P FG 0 0 0	FGA 0 1 0 1 3	2 1 5 0 9	2 4 6 1	OF 1 1 4 1 0	DE 2 3 11 3 4	Tot 3 4 15 4 4	4 3 5 2 0	12 3 21 8 26	1 2 8 5	2 0 4 2 2	0 3 3 0 0	0 0 1 0 3	15 28 29 35 35
## 21 44 42 3 23	Player Kenny Payne * Tony Kimbro * Pervis Ellison * Keith Williams * LaBradford Smith * James Brewer	Tot- FG 5 1 8 4 8 1	FG FGA 8 6 11 9 15 2	3-P FG 0 0 0 0	FGA 0 1 0 1 3 0	2 1 5 0 9	2 4 6 1 10 0	OF 1 1 4 1 0 0	DE 2 3 11 3 4 0	Tot 3 4 15 4 4 0	4 3 5 2 0	12 3 21 8 26 2	1 2 8 5 8	2 0 4 2 2	0 3 3 0 0	0 0 1 0 3 0	15 28 29 35 35
## 21 44 42 3 23 11	Player Kenny Payne * Tony Kimbro * Pervis Ellison * Keith Williams * LaBradford Smith * James Brewer Craig Hawley	Tot- FG 5 1 8 4 8 1	FGA 8 6 11 9 15 2	3-P FG 0 0 0 1	FGA 0 1 0 1 3 0	2 1 5 0 9 0	2 4 6 1 10 0	OF 1 1 4 1 0 0	DE 2 3 11 3 4 0 0	Tot 3 4 15 4 4 0 0	4 3 5 2 0 0	12 3 21 8 26 2	1 2 8 5 8 0 0	2 0 4 2 2 0 0	0 3 3 0 0 0	0 0 1 0 3 0 0	15 28 29 35 35
## 21 44 42 3 23 11 12 15	Player Kenny Payne * Tony Kimbro * Pervis Ellison * Keith Williams * LaBradford Smith * James Brewer Craig Hawley Shannon Fraley	Tot- FG 5 1 8 4 8 1 0 0	FG FGA 8 6 11 9 15 2 0 0	3-P FG 0 0 0 0 1 0	FGA 0 1 0 1 3 0 0	2 1 5 0 9 0	2 4 6 1 10 0 0	0F 1 1 4 1 0 0 0	DE 2 3 11 3 4 0 0 0 0	Tot 3 4 15 4 0 0	4 3 5 2 0 0 0	12 3 21 8 26 2 0	1 2 8 5 8 0 0	2 0 4 2 2 0 0	0 3 3 0 0 0	0 0 1 0 3 0 0	15 28 29 35 35
## 21 44 42 3 23 11 12 15 30	Player Kenny Payne * Tony Kimbro * Pervis Ellison * Keith Williams * LaBradford Smith * James Brewer Craig Hawley Shannon Fraley Cornelius Holden	Tot- FG 5 1 8 4 8 1 0 0 2	FG FGA 8 6 11 9 15 2 0 0 3	3-P FG 0 0 0 1 0 0	FGA 0 1 0 1 3 0 0 0	2 1 5 0 9 0 0 4	2 4 6 1 10 0 0 0	0F 1 1 4 1 0 0 0 0	DE 2 3 11 3 4 0 0 0 4	Tot 3 4 15 4 4 0 0 0	4 3 5 2 0 0 0	12 3 21 8 26 2 0 0	1 2 8 5 8 0 0 0	2 0 4 2 2 0 0 0	0 3 3 0 0 0 0	0 0 1 0 3 0 0 1	1: 2: 2: 3: 3:
## 21 44 42 3 23 11 12 15 30 34	Player Kenny Payne * Kenny Kimbro * Pervis Ellison * Keith Williams * LaBradford Smith * James Brewer Craig Hawley Shannon Fraley Cornelius Holden Everick Sullivan	Tot- FG 5 1 8 4 8 1 0 0 2 2	FG 8 6 11 9 15 2 0 0 3 5	3-P FG 0 0 0 0 1 0 0 0	FGA 0 1 0 1 3 0 0 0 0 0 0 0	2 1 5 0 9 0 0 4 0	2 4 6 1 10 0 0 0 10	0F 1 1 4 1 0 0 0 0 1	DE 2 3 11 3 4 0 0 0 4 2	Tot 3 4 15 4 4 0 0 0 4 3	4 3 5 2 0 0 0 1 3	12 3 21 8 26 2 0 0 8 4	1 2 8 5 8 0 0 0 4	2 0 4 2 2 0 0 0 5	0 3 3 0 0 0 0 0	0 0 1 0 3 0 0 0 1 1	15 28 29 35 35 35 11 11 20
## 21 44 42 3 23 11 12 15 30 34 50	. 4 Louisville  Player Kenny Payne * Tony Kimbro * Pervis Ellison * Keith Williams * LaBradford Smith * James Brewer Craig Hawley Shannon Fraley Cornelius Holden Everick Sullivan Felton Spencer	Tot- FG 5 1 8 4 8 1 0 0 2	FG FGA 8 6 11 9 15 2 0 0 3	3-P FG 0 0 0 1 0 0	FGA 0 1 0 1 3 0 0 0	2 1 5 0 9 0 0 4	2 4 6 1 10 0 0 0	0F 1 1 4 1 0 0 0 0	DE 2 3 11 3 4 0 0 0 4	Tot 3 4 15 4 4 0 0 0 4 3 6	4 3 5 2 0 0 0	12 3 21 8 26 2 0 0	1 2 8 5 8 0 0 0	2 0 4 2 2 0 0 0	0 3 3 0 0 0 0	0 0 1 0 3 0 0 1	MIN 15 28 25 35 35 4 1 1 1 1 20 21
## 21 44 42 3 23 11 12 15 30 34 50 TEA	Player Kenny Payne * Tony Kimbro * Pervis Ellison * Keith Williams * James Brewer Craig Hawley Shannon Fraley Cornelius Holden Everick Sullivan Felton Spencer M	Tot-FG 5 1 8 4 8 1 0 0 2 2 3	FG 8 6 11 9 15 2 0 0 3 5 4	3-P FG 0 0 0 0 1 0 0 0	FGA 0 1 0 1 3 0 0 0 0 0	2 1 5 0 9 0 0 4 0 3	2 4 6 1 10 0 0 0 10 1 3	0F 1 1 4 1 0 0 0 0 0 1	DE 2 3 11 3 4 0 0 0 4 2 6	Tot 3 4 15 4 4 0 0 0 4 3 6 4	4 3 5 2 0 0 0 1 3 2	12 3 21 8 26 2 0 0 8 4	1 2 8 5 8 0 0 0 0 4 0	2 0 4 2 2 0 0 0 5	0 3 3 0 0 0 0 0 1	0 0 1 0 3 0 0 0 1 1 0	15 28 29 35 35 35 11 11 20 21
## 21 44 42 3 23 11 12 15 30 34 50	Player Kenny Payne * Tony Kimbro * Pervis Ellison * Keith Williams * James Brewer Craig Hawley Shannon Fraley Cornelius Holden Everick Sullivan Felton Spencer M	Tot- FG 5 1 8 4 8 1 0 0 2 2	FG 8 6 11 9 15 2 0 0 3 5	3-P FG 0 0 0 0 1 0 0 0	FGA 0 1 0 1 3 0 0 0 0 0 0 0	2 1 5 0 9 0 0 4 0	2 4 6 1 10 0 0 0 10	0F 1 1 4 1 0 0 0 0 1	DE 2 3 11 3 4 0 0 0 4 2	Tot 3 4 15 4 4 0 0 0 4 3 6	4 3 5 2 0 0 0 1 3	12 3 21 8 26 2 0 0 8 4	1 2 8 5 8 0 0 0 4	2 0 4 2 2 0 0 0 5	0 3 3 0 0 0 0 0	0 0 1 0 3 0 0 0 1 1	1: 2: 3: 3: 3:

Officials: Larry Lembo, Tom Lopes, Larry Rose
Technical fouls: Louisville - Holden
Attendance: 37 444 (2nd, round tournament record

Attendance: 37,444	(2110 10	una tournai	Helit record
Score by Periods	1st	2nd	Total
No. 5 Arkansas	42	42	84
No. 4 Louisville	49	44	93

#### 1990

Arkansas 68, Princeton 64
Midwest Regional > First Round > March 15, 1990
Frank Erwin Center > Austin, Texas > Att.: 11,578

No.	13	Princeto	n

##	Player	FG	FGA	FG	FGA	FT	FTA	0F	DE	Tot	PF	TP	Α	TO	BLK	S	MIN
33	Matt Lapin *	3	8	1	5	0	0	4	3	7	5	7	2	0	0	0	29
55	Matt Eastwick *	5	8	3	4	4	6	1	3	4	2	17	1	3	0	1	40
00	Kit Mueller *	8	12	0	0	3	4	1	5	6	4	19	8	5	0	0	40
11	Sean Jackson *	2	8	2	7	3	5	1	2	3	4	9	1	3	0	1	40
22	George Leftwich *	4	4	1	1	1	3	0	2	2	4	10	1	4	0	1	40
35	Matt Henshon	1	2	0	1	0	0	0	0	0	1	2	1	0	0	0	11

UA BASKETBALL // NCAA BOX SCORES

## Player
10 Todd Day \*
24 Lenzie Howell
55 Mario Credit \*
11 Lee Mayberry
20 Arlyn Bowers \*
14 Ernie Murry
21 Darrell Hawkin
25 Oliver Miller
31 Ron Huery
TEAM

Score by Periods No. 13 Princeton No. 4 Arkansas

No. 12 Dayton

1 2 3 23 42 7 17 11 18 8 17 25 20 64 14 15 0 3 200

		Tot-	-FG	3-P	t			Rei	oun	is							
##	Player	FG	FGA	FG	FGA	FT	FTA	0F	DE	Tot	PF	TP	Α	TO.	BLK	S	MIN
20	Anthony Corbitt '	8	15	0	0	2	3	3	3	6	4	18	1	4	0	0	32
35	Noland Robinson *	9	14	0	3	2	4	4	6	10	2	20	1	2	0	1	24
52	Wes Coffee *	2	2	0	0	2	6	2	3	5	2	6	1	1	3	0	18
-11	Ray Springer *	7	12	3	6	0	0	0	4	4	3	17	3	3	0	2	36
32	Negele Knight *	3	12	2	5	8	10	0	3	3	1	16	10	5	0	1	38
3	David Bradds	1	2	0	0	0	0	0	0	0	0	2	0	0	0	1	5
21	Bill Uhl	0	2	0	2	0	0	0	1	1	3	0	0	2	1	0	16
24	Alex Robertson	1	6	1	2	0	0	2	3	5	0	3	3	1	0	0	17
42	Sam Howard	1	4	0	1	0	0	3	0	3	0	2	1	2	0	0	14
TEA	MA							0	5	5							
Tot	als	32	69	6	19	14	23	14	28	42	15	84	20	20	4	5	200
FG	% t. FG%		Half:			3				34 .50			1e: .4		DEA		
	t. ru%		Half:						4-14	1 .28	,	Gan		10	HED	JUN	пэ

FΤ	hrow%	1st	Half:	10-1	4 .714	1	2nd	Half	4-9	.444		Gan	ne: .6	08	4		
No	. 4 Arkansas																
		Tot-	-FG	3-P	t			Rei	ound	is							
##	Player	FG	FGA	FG	FGA	FT	FTA	0F	DE	Tot	PF	TP	Α	TO.	BLK	S	MIN
10	Todd Day *	11	17	2	4	1	1	3	6	9	3	25	2	6	0	2	33
24	Lenzie Howell *	7	12	2	3	7	8	1	4	5	2	23	3	2	1	1	34
55	Mario Credit *	4	10	0	0	4	5	4	2	6	2	12	1	0	1	2	17
11	Lee Mayberry *	2	10	0	5	0	0	0	2	2	0	4	1	2	0	4	34
20	Arlyn Bowers *	0	3	0	0	0	0	0	0	0	3	0	1	1	0	1	19
14	Ernie Murry	2	4	0	2	0	1	0	2	2	1	4	2	1	1	0	14
21	Darrell Hawkins	1	2	0	0	1	2	2	3	5	2	3	0	2	0	1	-11
25	Oliver Miller	3	7	0	0	1	1	1	6	7	4	7	2	4	3	2	22
31	Ron Huery	3	10	1	4	1	1	3	3	6	2	8	4	1	1	0	16
TEA	M							2	0	2							
Tot	als	33	75	5	18	15	19	16	28	44	19	86	16	19	7	13	200
FG	6	1st	Half:	16-4	2 .381	1	2nd	Half	17-	33 .5	15	Gan	ne: .4	40	DEAL	DBA	LL
	t. FG%		Half:							.167			1e: .2		REBO	JUN	DS

ficials: Richard Paparo, Rusty Herring, David Bair

#### Arkansas 96, North Carolina 73 Midwest Regional > Sweet 16 > March 22, 1990 Reunion Arena > Dallas, Texas > Att.: 16,413

		Tot-	a FG	3-P				Reh	ound	le							
##	Plaver	FG	FGA		FGA	ET	FTA		DE	Tot	DE	TP	А	TO	BLK	•	мі
32	Pete Chilcutt *	5	10	1	3	0	0	3	8	11	1	11	3	2	0	0	3
44	Rick Fox *	4	10	i	5	0	0	3	5	8	4	9	3	3	0	0	3
42	Scott Williams *	6	15	ò	1	8	8	4	4	8	4	20	0	5	2	2	2
5	Henrik Rodl *	0	2	n	ò	0	2	0	1	1	0	0	n	1	0	1	1
21	King Rice *	3	5	1	2	3	6	1	3	4	4	10	5	3	0	i	ŝ
34	George Lynch	3	4	ò	0	4	7	'n	3	3	2	10	1	2	0	'n	1
40	Hubert Davis	4	12	2	4	1	,	2	1	3	2	11	'n	ō	o o	0	5
3	Jeff Denny	'n	3	n	2	ò	0	ī	ò	1	0	0	n	2	0	0	-
4	Kenny Harris	1	1	0	0	0	0	'n	0	ó	0	2	n	1	0	1	
55	Matt Wenstrom	ò	'n	n	ñ	n	n	n	ñ	0	n	ñ	ñ	'n	n	ò	
54	John Greene	n	0	0	0	0	0	0	n	0	0	0	n	n	0	n	
TFA		0		0	U	0			0	1		0		0	0		
Tota		26	62	5	17	16	25	14	25	40	17	73	12	19	2	5	20
FG%			Half:			2				6 .38			1e: .4		DEAL		
	t. FG% hrow%		Half: ' Half: !							.636			1e: .2 1e: .6		REB(	JUN	ID2
- "	II UW /6	191	пан.	3-14	.043		Ziiu	пан.	/	.030	•	uan	160	40	3		
No	. 4 Arkansas																
	Plause	Tot-		3-P		ET	ETA		ound		DE	тв		то.	DIV		841
##	Player	FG	FGA	FG	FGA		FTA	OF	DE	Tot		<b>TP</b>	A	TO	BLK 0		
10	Todd Day *	<b>FG</b>	FGA 13	<b>FG</b>	FGA 6	3	4	OF 1	DE 3	Tot 4	3	18	3	2	0	2	2
10	Todd Day * Lenzie Howell *	<b>FG</b> 6 12	FGA 13 18	<b>FG</b> 3	<b>FGA</b> 6	3	4	<b>OF</b> 1 5	<b>DE</b> 3	Tot 4 8	3	18 25	3	2	0	2	2
10 24 55	Todd Day * Lenzie Howell * Mario Credit *	<b>FG</b> 6 12 0	FGA 13 18 0	<b>FG</b> 3 1	<b>FGA</b> 6 1	3 0 2	4 0 2	<b>OF</b> 1 5 0	<b>DE</b> 3 3 3	Tot 4 8 3	3 4	18 25 2	3 0 0	2 1 0	0	2 2	3
10 24 55	Todd Day * Lenzie Howell * Mario Credit * Lee Mayberry *	FG 6 12 0 7	FGA 13 18 0 14	FG 3 1 0 4	FGA 6 1 0 7	3 0 2 1	4 0 2 2	<b>OF</b> 1 5 0 1	<b>DE</b> 3 3 3 5	Tot 4 8 3 6	3 3 4 3	18 25 2 19	3 0 0 7	2 1 0 2	0 0 0	2 0 3	3
10 24 55 11	Todd Day * Lenzie Howell * Mario Credit * Lee Mayberry * Arlyn Bowers *	FG 6 12 0 7	FGA 13 18 0 14 5	FG 3 1 0 4 0	FGA 6 1 0 7 2	3 0 2 1	4 0 2 2	OF 1 5 0 1 0	DE 3 3 3 5 0	Tot 4 8 3 6 0	3 4 3 1	18 25 2 19 4	3 0 0 7 3	2 1 0 2 1	0 0 0 0	2 0 3 2	3 1 3
10 24 55 11 20 31	Todd Day * Lenzie Howell * Mario Credit * Lee Mayberry * Arlyn Bowers * Ron Huery	FG 6 12 0 7 1 2	FGA 13 18 0 14 5 8	FG 3 1 0 4 0 0 0	FGA 6 1 0 7 2 0	3 0 2 1 2	4 0 2 2 2 0	OF 1 5 0 1 0 2	DE 3 3 3 5 0 4	Tot 4 8 3 6 0 6	3 4 3 1 3	18 25 2 19 4 4	3 0 0 7 3 3	2 1 0 2 1 2	0 0 0 0 0	2 0 3 2 1	3 1 3 3
10 24 55 11 20 31 25	Todd Day * Lenzie Howell * Mario Credit * Lee Mayberry * Arlyn Bowers * Ron Huery Oliver Miller	FG 6 12 0 7 1 2 7	FGA 13 18 0 14 5 8 7	FG 3 1 0 4 0 0 0 0	FGA 6 1 0 7 2 0	3 0 2 1 2 0 5	4 0 2 2 2 0 5	0F 1 5 0 1 0 2 0	DE 3 3 5 0 4 4	Tot 4 8 3 6 0 6 4	3 4 3 1 3 4	18 25 2 19 4 4 19	3 0 0 7 3 3	2 1 0 2 1 2 3	0 0 0 0 0 0	2 2 0 3 2 1	3 1 3 3
10 24 55 11 20 31 25	Todd Day * Lenzie Howell * Mario Credit * Lee Mayberry * Arlyn Bowers * Ron Huery Oliver Miller Ernie Murry	FG 6 12 0 7 1 2 7 0	FGA 13 18 0 14 5 8 7 2	FG 3 1 0 4 0 0 0 0 0	FGA 6 1 0 7 2 0 0	3 0 2 1 2 0 5	4 0 2 2 2 0 5	0F 1 5 0 1 0 2 0	DE 3 3 5 0 4 4 0	Tot 4 8 3 6 0 6 4 0	3 4 3 1 3 4 0	18 25 2 19 4 4 19 0	3 0 0 7 3 3 1	2 1 0 2 1 2 3 1	0 0 0 0 0 0 1	2 2 0 3 2 1 0 0	3 3 2 2
10 24 55 11 20 31 25 14	Todd Day * Lenzie Howell * Mario Credit * Lee Mayberry * Arlyn Bowers * Ron Huery Oliver Miller Ernie Murry Darrell Hawkins	FG 6 12 0 7 1 2 7 0 1	FGA 13 18 0 14 5 8 7 2	FG 3 1 0 4 0 0 0 0 0 0 0	FGA 6 1 0 7 2 0 0 1	3 0 2 1 2 0 5 0	4 0 2 2 2 0 5 0	0F 1 5 0 1 0 2 0 0	DE 3 3 5 0 4 4 0 2	Tot 4 8 3 6 0 6 4 0 2	3 4 3 1 3 4 0	18 25 2 19 4 4 19 0	3 0 0 7 3 3 1 0 3	2 1 0 2 1 2 3 1 0	0 0 0 0 0 0 0	2 0 3 2 1 0 0	3 3 2 2
10 24 55 11 20 31 25 14 21	Todd Day * Lenzie Howell * Mario Credit * Lee Mayberry * Arlyn Bowers * Ron Huery Oliver Miller Ernie Murry Darrell Hawkins Cannon Whitby	FG 6 12 0 7 1 2 7 0 1 0	FGA 13 18 0 14 5 8 7 2 2	FG 3 1 0 4 0 0 0 0 0 0 0 0	FGA 6 1 0 7 2 0 0 1 0	3 0 2 1 2 0 5 0 0	4 0 2 2 2 0 5 0 0	0F 1 5 0 1 0 2 0 0 0	DE 3 3 5 0 4 4 0 2	Tot 4 8 3 6 0 6 4 0 2 0	3 4 3 1 3 4 0 0	18 25 2 19 4 4 19 0 2	3 0 0 7 3 3 1 0 3 0	2 1 0 2 1 2 3 1 0 0	0 0 0 0 0 0 1	2 2 0 3 2 1 0 0 0 0	3 3 2 2
10 24 55 11 20 31 25 14 21 22 33	Todd Day * Lenzie Howell * Mario Credit * Lee Mayberry * Arlyn Bowers * Ron Huery Oliver Miller Ernie Murry Darrell Hawkins Cannon Whitby Warren Linn	FG 6 12 0 7 1 2 7 0 1 0 1	FGA 13 18 0 14 5 8 7 2 2 2	FG 3 1 0 4 0 0 0 0 0 0 0 0 0	FGA 6 1 0 7 2 0 0 1 0	3 0 2 1 2 0 5 0 0 1	4 0 2 2 2 2 0 5 0 0 2	0F 1 5 0 1 0 2 0 0 0 0	DE 3 3 5 0 4 4 0 2 0	Tot 4 8 3 6 0 6 4 0 2 0 0	3 4 3 1 3 4 0 0	18 25 2 19 4 4 19 0 2 1	3 0 7 3 3 1 0 3 0	2 1 0 2 1 2 3 1 0 0 0	0 0 0 0 0 0 0 1 0	2 2 0 3 2 1 0 0 0 0	3 3 2 2
10 24 55 11 20 31 25 14 21 22 33	Todd Day * Lenzie Howell * Mario Credit * Lee Mayberry * Arlyn Bowers * Ron Huery Oliver Miller Ernie Murry Darrell Hawkins Cannon Whitby Warren Linn Larry Marks	FG 6 12 0 7 1 2 7 0 1 0	FGA 13 18 0 14 5 8 7 2 2	FG 3 1 0 4 0 0 0 0 0 0 0 0	FGA 6 1 0 7 2 0 0 1 0	3 0 2 1 2 0 5 0 0	4 0 2 2 2 0 5 0 0	0F 1 5 0 1 0 2 0 0 0	DE 3 3 5 0 4 4 0 2	Tot 4 8 3 6 0 6 4 0 2 0 0 0	3 4 3 1 3 4 0 0	18 25 2 19 4 4 19 0 2	3 0 0 7 3 3 1 0 3 0	2 1 0 2 1 2 3 1 0 0	0 0 0 0 0 0 1	2 2 0 3 2 1 0 0 0 0	3 3 2 2
10 24 55 11 20 31 25 14 21 22 3 42 TEA	Todd Day * Lenzie Howell * Mario Credit * Lee Mayberry * Arlyn Bowers * Ron Huery Oliver Miller Ernie Murry Darrell Hawkins Cannon Whitby Warren Linn Larry Marks M	FG 6 12 0 7 1 2 7 0 1 0 1 0	FGA 13 18 0 14 5 8 7 2 2 1 0	FG 3 1 0 4 0 0 0 0 0 0 0 0 0 0	FGA 6 1 0 7 2 0 0 1 0 1 0	3 0 2 1 2 0 5 0 0 1	4 0 2 2 2 0 5 0 0 2 0	0F 1 5 0 1 0 2 0 0 0 0	3 3 3 5 0 4 4 0 2 0 0	Tot 4 8 3 6 0 6 4 0 2 0 0 3	3 3 4 3 1 3 4 0 0 0	18 25 2 19 4 4 19 0 2 1 2	3 0 7 3 3 1 0 3 0 0	2 1 0 2 1 2 3 1 0 0 0	0 0 0 0 0 0 1 0 0 0	2 2 0 3 2 1 0 0 0 0 0	Mi 2 3 1 3 3 2 2 2
10 24 55 11 20 31 25 14 21 22 33	Todd Day * Lenzie Howell * Mario Credit * Lee Mayberry * Arlyn Bowers * Ron Huery Oliver Miller Ernie Murry Darrell Hawkins Cannon Whitby Warren Linn Larry Marks M	FG 6 12 0 7 1 2 7 0 1 0 1	FGA 13 18 0 14 5 8 7 2 2 2	FG 3 1 0 4 0 0 0 0 0 0 0 0 0	FGA 6 1 0 7 2 0 0 1 0	3 0 2 1 2 0 5 0 0 1	4 0 2 2 2 2 0 5 0 0 2	0F 1 5 0 1 0 2 0 0 0 0	DE 3 3 5 0 4 4 0 2 0	Tot 4 8 3 6 0 6 4 0 2 0 0 0	3 4 3 1 3 4 0 0	18 25 2 19 4 4 19 0 2 1	3 0 7 3 3 1 0 3 0	2 1 0 2 1 2 3 1 0 0 0	0 0 0 0 0 0 0 1 0	2 2 0 3 2 1 0 0 0 0 0	2 3 3 3 3 2 2 2 2
10 24 55 11 20 31 25 14 21 22 TEA Tot:	Todd Day * Lenzie Howell * Mario Credit * Lee Mayberry * Arlyn Bowers * Ron Huery Oliver Miller Ernie Murry Darrell Hawkins Cannon Whitby Warren Linn Larry Marks M als	FG 6 12 0 7 1 2 7 0 1 0 1 0 37	FGA 13 18 0 14 5 8 7 2 2 1 0	FG 3 1 0 4 0 0 0 0 0 0 0 0 0 0 0 0 0 0 0 0 0	FGA 6 1 0 7 2 0 0 1 0 1 0 0 1 18	3 0 2 1 2 0 5 0 0 1 0 0	4 0 2 2 2 0 5 0 0 2 0 0	0F 1 5 0 1 0 2 0 0 0 0 0 0	DE 3 3 3 5 0 4 4 0 2 0 0 0	Tot 4 8 3 6 0 6 4 0 2 0 0 3	3 3 4 3 1 3 4 0 0 0 0	18 25 2 19 4 4 19 0 2 1 2 0	3 0 7 3 3 1 0 3 0 0	2 1 0 2 1 2 3 1 0 0 0 0	0 0 0 0 0 0 1 0 0 0 0	2 2 0 3 2 1 0 0 0 0 0	2 3 1 3 3 2 2 2
10 24 55 11 20 31 25 14 21 22 3 42 TEA Tot:	Todd Day * Lenzie Howell * Mario Credit * Lee Mayberry * Arfyn Bowers * Ron Huery Oliver Miller Ernie Murry Darrell Hawkins Cannon Whitby Warren Linn Larry Marks M als	FG 6 12 0 7 1 2 7 0 1 0 1 0 37 1st 1st	FGA 13 18 0 14 5 8 7 2 2 2 1 0	FG 3 1 0 4 0 0 0 0 0 0 0 0 0 0 8 16-3 4-8 .	FGA 6 1 0 7 2 0 0 1 0 1 0 0 1 0 0 1 1 0 0 1	3 0 2 1 2 0 5 0 0 1 0 0	4 0 2 2 2 2 0 5 0 0 2 0 0 17	0F 1 5 0 1 0 2 0 0 0 0 0 0 0 0	DE 3 3 3 5 0 4 4 0 2 0 0 0	Tot 4 8 3 6 0 6 4 0 2 0 0 3 3 36	3 3 4 3 1 3 4 0 0 0 0	18 25 2 19 4 4 19 0 2 1 2 0	3 0 0 7 3 3 1 0 3 0 0	2 1 0 2 1 2 3 1 0 0 0 0 0	0 0 0 0 0 0 1 0 0 0	2 2 0 3 2 1 0 0 0 0 0	2 3 1 3 3 2 2 2

Technical fouls: North Carolina - Bench Attendance: 16,413

#### Arkansas 88, Texas 85 Midwest Regional > Elite Eight > March 24, 1990 Reunion Arena > Dallas, Texas > Att.: 16,413

No	. 10 Texas																
		Tot-	FG	3-P	t			Rei	ounc	İs							
##	Player	FG	FGA	FG	FGA	FT	FTA	0F	DE	Tot	PF	TP	Α	TO	BLK	S	MIN
32	Lance Blanks *	4	12	3	6	6	6	2	4	6	1	17	4	4	0	2	40
42	Locksley Collie *	4	6	0	0	8	11	3	6	9	2	16	0	3	0	0	28
44	Guillermo Myers *	3	5	0	0	0	2	2	2	4	5	6	0	1	1	1	20
12	Joey Wright *	5	15	2	3	8	10	2	4	6	4	20	0	5	0	1	38
14	Travis Mays *	6	15	4	8	4	4	0	2	2	5	20	5	6	1	0	39
41	Hank Dudek	1	1	0	0	0	0	1	1	2	5	2	0	0	0	0	7
3	Benford Williams	1	2	0	0	0	1	0	6	6	2	2	2	3	0	0	20
55	George Muller	0	1	0	0	0	0	0	0	0	3	0	0	0	0	0	5
11	Courtney Jeans	0	2	0	0	0	0	0	0	0	1	0	0	0	0	0	- 1
24	Winn Shepard	1	1	0	0	0	0	1	0	1	0	2	0	0	0	0	- 1
33	Gerald Houston	0	0	0	0	0	0	0	0	0	0	0	0	0	0	0	- 1
TEA	M									4							
Tota	als	25	60	9	17	26	34	11	25	40	28	85	11	22	2	4	200
	% t. FG% hrow%	1st	Half: Half: Half:	4-10	.400		2nd	Half	5-7	28 .50 .714 21 .76	-	Gan	ne: .4 ne: .5 ne: .7	29	DEAI REBO 3		
No	. 4 Arkansas	Tot-															
				3-P	-				ound								
##	Player	FG	FGA		FGA		FTA	0F	DE	Tot		TP	A	TO	BLK		MIN
10	Todd Day *	5	17	0	4	7	5	3	3	6	4	12	1	3	1	4	34
24	Lenzie Howell *	7	13	0	2	1	10	5	4	9	4	21	2	3	0	2	25

	t. FG%	1st	Half: Half: Half:	0-7 .	000	2	2nd	Half	: 1-4	.250		Gan	10: .4 10: .0	91	DEAI REBO		
Tot	als	32	69	1	11	23	38	16	24	45	26	88	13	15	4	15	20
TEA										5							
42	Larry Marks	0	0	0	0	0	0	0	0	0	0	0	0	0	0	0	
14	Ernie Murry	0	2	0	1	0	0	0	0	0	0	0	0	0	0	0	
21	Darrell Hawkins	3	3	0	0	0	0	0	1	1	3	6	0	1	0	0	1
25	Oliver Miller	2	3	0	0	5	11	3	6	9	4	9	2	3	2	1	2
31	Ron Huery	2	3	0	0	2	2	0	2	2	0	6	1	1	0	2	1
20	Arlyn Bowers *	0	5	0	2	2	3	1	2	3	4	2	0	0	0	0	2
11	Lee Mayberry *	8	15	1	2	1	2	2	3	5	2	18	7	1	0	4	3
55	Mario Credit *	5	8	0	0	4	5	2	3	5	5	14	0	3	1	2	2
24	Lenzie Howell *	7	13	0	2	7	10	5	4	9	4	21	2	3	0	2	2
10	Todd Day *	5	17	0	4	2	5	3	3	6	4	12	1	3	1	4	3

Officials: Tim Higgins, Mickey Crowley, Frank Bosone Technical fouls: None Attendance: 16,413

Score by Periods	1st	2nd	Tota
No. 10 Texas	36	49	85
No. 4 Arkansas	43	45	88

#### Duke 97. Arkansas 83 Final Four > Semifinal > March 31, 1990 McNichols Arena > Denver, Colo. > Att.: 17,675

No	. 4 Arkansas																
		Tot-	FG	3-P	t			Rei	ound	İs							
##	Player	FG	FGA	FG	FGA	FT	FTA	0F	DE	Tot	PF	TP	Α	TO	BLK	S	MIN
10	Todd Day *	8	17	4	8	7	7	3	4	7	4	27	1	4	0	0	30
24	Lenzie Howell *	5	9	1	2	7	8	3	3	6	3	18	0	2	0	1	30
55	Mario Credit *	2	3	0	0	1	4	1	2	3	5	5	0	0	0	1	29
- 11	Lee Mayberry *	6	18	0	4	0	0	2	0	2	1	12	6	4	0	3	33
20	Arlyn Bowers *	1	6	0	1	0	0	1	1	2	0	2	2	0	0	0	20
21	Darrell Hawkins	2	4	0	0	2	2	0	2	2	1	6	0	1	1	0	15
31	Ron Huery	2	5	0	1	1	3	1	2	3	1	5	3	1	0	1	16
25	Oliver Miller	1	3	0	0	1	2	0	6	6	5	5	3	1	0	1	16
14	Ernie Murry	2	5	1	3	0	0	1	0	1	3	5	1	0	0	0	11
42	Larry Marks	0	0	0	0	0	0	0	1	1	2	0	0	0	0	0	3
22	Cannon Whitby	0	2	0	2	0	0	0	0	0	0	0	0	0	0	0	2
3	Warren Linn	0	1	0	0	0	0	0	0	0	0	0	0	0	0	0	- 1
TEA	MA							3	1	4							
Tot	als	29	73	6	21	19	26	15	22	37	25	83	14	14	4	7	200
	% t. FG% hrow%	1st	Half: Half: : Half: :	3-8.	375		2nd	Half		39 .38 3 .231 .875	-	Gan	1e: .3 1e: .2 1e: .7	86	DEAI REB		

No	. 3 Duke																
		Tot	-FG	3-P	t			Ret	oun	ds							
##	Player	FG	FGA	FG	FGA	FT	FTA	0F	DE	Tot	PF	TP	Α	TO	BLK	S	MIN
21	Robert Brickey*	8	10	0	0	1	3	4	7	11	3	17	3	0	0	1	24
32	Christian Laettner*	5	7	0	0	9	12	4	10	14	4	19	1	3	1	2	32
30	Alaa Abdelnaby*	8	12	0	0	4	5	0	5	5	3	20	0	2	1	3	27
3	Phil Henderson*	10	21	3	7	5	5	3	5	8	2	28	3	4	1	1	37
11	Bobby Hurley*	0	2	0	1	3	6	0	1	1	0	3	6	6	0	1	36
23	Brian Davis	1	4	0	0	3	4	2	2	4	3	5	2	0	0	0	23
25	Thomas Hill	0	0	0	0	0	0	0	1	1	1	0	0	0	0	0	4
5	Bill McCaffrey	0	1	0	0	3	4	0	0	0	1	3	1	1	0	1	5
22	Greg Koubek	1	4	0	1	0	0	0	0	0	2	2	0	1	0	0	10
45	Clay Buckley	0	0	0	0	0	0	0	0	0	0	0	0	0	0	0	- 1
ΤΕΑ	.M							1	1	2							
Tat.	olo	22	61	•		20	20	14	22	AC.	10	07	16	17	•	0	000

2nd Half: 18-32 .563 Game: .541 2nd Half: 2-5 .400 Game: .333 2nd Half: 13-16 .813 Game: .718 1st Half: 1-4 .250 1st Half: 15-23 .652

Score by Periods No. 4 Arkansas No. 3 Duke

1et Half: 15-29 517

#### 1991

#### Arkansas 117, Georgia St. 76 Southeast Regional > First Round > March 15, 1991 The Omni > Atlanta, Ga. > Att.: 15,224

		Tot-			t			Rel									
##	Player	FG	FGA		FGA		FTA		DE	Tot		TP	Α	TO	BLK		
20	Chris Collier *	9	16	0	0	4	7	4	9	13	3	22	0	5	1	2	
32			16	0	4	4	6	3	1	4	3	16	3	8	0	2	
34		5	10	0	0	4	9	6	3	9	5	14	2	3	6	3	
15		2	11	2	5	1	2	0	1	1	4	7	2	3	0	0	
	Garrett Coley *	2	5	0	1	0	0	4	5	9	5	4	1	4	0	0	
	Corey Gauff	2	7	0	0	2	4	0	2	2	3	6	5	3	0	3	
21		1	3	0	0	1	2	3	1	4	2	3	0	4	0	0	
51	Arte Cole	1	1	0	0	0	0	1	0	1	2	2	0	0	0	0	
	Matt O'Brien	0	4	0	0	0	0	1	0	1	0	0	3	0	0	0	
3	Courtney Brooks		1	0	1	0	0	0	0	0	1	0	0	1	0	0	
	Esell Monroe	1	1	0	0	0	0	0	0	0	0	2	0	0	0	0	
TEA								2	2	4							
Tot	als	29	75	2	11	16	30	24	24	48	28	76	16	32	7	10	)2
	% t. FG% hrow%		Half: Half:			5				.200 1 .429	9		ie: .1 ie: .5		REB 3	OUN	
3-P F T	t. FG% hrow%	1st				5					)					OUN	ID
3-P F T	t. FG% hrow% b. 1 Arkansas	1st 1st	Half:	10-10 3-P	5 .625		2nd	Half Rei	6-14	1 .429 Is		Gam		33	3		ID
3-P F Ti No	t. FG% hrow% b. 1 Arkansas	1st 1st Tot- FG	Half: FG FGA	3-P FG	5 .625 t FGA	FT	2nd FTA	Half Rel OF	6-14	l .429	PF	Gam	ie: .5	33 TO	3 BLK	s	ID.
3-P F Ti No ## 10	t. FG% hrow% •. 1 Arkansas Player Todd Day *	1st 1st Tot- FG	FG FGA 9	3-P FG 2	5 .625 t FGA 4	FT 4	2nd FTA	Haif Rei OF	oound DE 3	I .429	PF 4	Gan	A 2	33 TO 4	3 BLK 1	<b>S</b> 4	ID
3-P F T No ## 10 35	t. FG% hrow% b. 1 Arkansas Player Todd Day * Isaiah Morris *	1st 1st Tot- FG 3 2	FG FGA 9	3-P FG 2	t FGA 4 0	<b>FT</b> 4 0	2nd FTA 4 0	Rei OF 1	00uni DE 3	I .429	<b>PF</b> 4 4	<b>TP</b> 12 4	A 2 0	TO 4 2	3 BLK 1 0	<b>S</b> 4 0	ID
3-P F T No ## 10 35 25	t. FG% hrow% . 1 Arkansas Player Todd Day * Isaiah Morris * Oliver Miller *	1st 1st Tot- FG 3 2 7	FG FGA 9 6	3-P FG 2 0	t FGA 4 0	<b>FT</b> 4 0 6	2nd FTA 4 0 9	Rei OF 1 3	00uni DE 3 1	I .429	<b>PF</b> 4 4 3	TP 12 4 20	A 2 0	TO 4 2 2	3 BLK 1 0 1	<b>S</b> 4 0 2	N
3-P F T No ## 10 35 25 11	t. FG% hrow% b. 1 Arkansas Player Todd Day * Isaiah Morris * Oliver Miller * Lee Mayberry *	1st 1st 7ot- FG 3 2 7 8	FG FGA 9 6 9	3-P FG 2 0 0	FGA 4 0 1	FT 4 0 6 0	2nd FTA 4 0 9	Rei OF 1 3 1	00uno DE 3 1 4 2	Is Tot 4 4 5	<b>PF</b> 4 4 3 0	TP 12 4 20 18	A 2 0 1 5	TO 4 2 2 3	3 BLK 1 0 1	<b>S</b> 4 0 2 0	ID
3-P F Ti No 10 35 25 11 20	t. FG% hrow% b. 1 Arkansas Player Todd Day * Isaiah Morris * Oliver Miller * Lee Mayberry * Arlyn Bowers *	1st 1st 1st 7 3 2 7 8 4	FG FGA 9 6 9 12 10	3-P FG 2 0 0 2	FGA 4 0 1 4 3	FT 4 0 6 0 6	2nd FTA 4 0 9 0 7	Rei OF 1 3 1 1	00uni DE 3 1 4 2	is Tot 4 4 5 3	PF 4 4 3 0 2	TP 12 4 20 18 14	A 2 0 1 5 6	TO 4 2 2 3 1	3 BLK 1 0 1 0 0	<b>S</b> 4 0 2 0 3	N
3-P F Ti No ## 10 35 25 11 20 34	t. FG% hrow%  1 Arkansas  Player Todd Day * Isaiah Morris * Oliver Miller * Lee Mayberry * Arlyn Bowers * Roosevelt Wallace	1st 1st 1st 7 8 4 2	FG FGA 9 6 9 12 10 9	3-P FG 2 0 0 2	FGA 4 0 1 4 3 3	FT 4 0 6 0 6 6	2nd FTA 4 0 9 0 7 6	Rei OF 1 3 1 1 4	3 1 4 2 1 10	Is Tot 4 4 5 3 2 14	PF 4 4 3 0 2 2	TP 12 4 20 18 14 12	A 2 0 1 5 6	TO 4 2 2 3 1 3	3 BLK 1 0 1 0 0	<b>S</b> 4 0 2 0 3 1	N
3-P F Ti No ## 10 35 25 11 20 34 31	t. F6% hrow%  1. 1 Arkansas  Player Todd Day * Isaiah Morris * Oliver Miller * Lee Mayberry * Arlyn Bowers * Roosevelt Wallace Ron Huery	1st 1st 1st 7 8 4 2 8	FG FGA 9 6 9 12 10 9 12	3-P FG 2 0 0 2 0 2	FGA 4 0 1 4 3 3	FT 4 0 6 0 6 6 5	2nd FTA 4 0 9 0 7 6 6	Rei 0F 1 3 1 1 4 4	3 1 4 2 1 10 2	Is Tot 4 4 5 3 2 14 6	PF 4 4 3 0 2 2 3	TP 12 4 20 18 14 12 21	A 2 0 1 5 6 2 4	TO 4 2 2 3 1 3 4	3 BLK 1 0 1 0 0 0 4	\$ 4 0 2 0 3 1	ID
3-P F Ti No 35 25 11 20 34 31 14	t. F6% hrow%  D. 1 Arkansas  Player  Todd Day * Isaiah Morris * Oliver Miller * Lee Mayberry * Arlyn Bowers * Roosevelt Wallace Ron Huery Ernie Murry	1st 1st 1st 7 3 2 7 8 4 2 8 1	FG FGA 9 6 9 12 10 9 12 2	3-P FG 2 0 0 2 0 2 0 0	FGA 4 0 1 4 3 3 2	FT 4 0 6 0 6 6 5 0	2nd FTA 4 0 9 0 7 6 6 2	Rei OF 1 3 1 1 4 4 2	00uno DE 3 1 4 2 1 10 2	Is Tot 4 4 5 3 2 14 6 3	PF 4 4 3 0 2 2 3 0	TP 12 4 20 18 14 12 21 21	A 2 0 1 5 6 2 4 11	TO 4 2 2 3 1 3 4 1	3 BLK 1 0 1 0 0 0 4 0	<b>S</b> 4 0 2 0 3 1 0 2	N
3-P F Ti No ## 10 35 25 11 20 34 31 14 33	1. F6% hrow%  1. 1 Arkansas  Player Todd Day * Isaiah Morris * Oliver Miller * Lee Mayberry * Arfyn Bowers * Arfyn Bowers * Roosevelt Wallace Ron Huery Ernie Murry Clyde Fletcher	1st 1st 1st 7 8 4 2 8 1 3	FG FGA 9 6 9 12 10 9 12 2 7	3-P FG 2 0 2 0 2 0 2 0 0	FGA 4 0 1 4 3 3 2 1 0	FT 4 0 6 0 6 5 0 0	2nd FTA 4 0 9 0 7 6 6 2 0	Rei 0F 1 3 1 1 4 4 2 2	3 1 4 2 1 10 2 1	I .429 Is Tot 4 4 5 3 2 14 6 3 3	PF 4 4 3 0 2 2 3 0 2	TP 12 4 20 18 14 12 21 2 6	A 2 0 1 5 6 2 4 11 1	TO 4 2 2 3 1 3 4 1 0	3 BLK 1 0 1 0 0 0 4 0	\$ 4 0 2 0 3 1 0 2 3	N
3-P F Ti No ## 10 35 25 11 20 34 31 14 33 44	t. F6% hrow%  1. 1 Arkansas  Player  Todd Day * Isaiah Morris * Oliver Miller * Lee Mayberry * Arfyn Bowers * Roosevelt Wallace Ron Huery Ernie Murry Clyde Fletcher Shawn Davis	1st 1st 1st 2 2 7 8 4 2 8 1 3 1	FG FGA 9 6 9 12 10 9 12 2 7 4	3-P FG 2 0 0 2 0 2 0 0 0	FGA 4 0 1 4 3 3 2 1 0 0	FT 4 0 6 0 6 5 0 0 2	2nd FTA 4 0 9 0 7 6 6 2 0 4	Rei OF 1 3 1 1 4 4 2 2 2	3 1 4 2 1 10 2 1 1	1.429 Is Tot 4 4 5 3 2 14 6 3 3 3	PF 4 4 3 0 2 2 3 0 2 1	TP 12 4 20 18 14 12 21 2 6 4	A 2 0 1 5 6 2 4 11 1 0	TO 4 2 2 3 1 3 4 1 0 1	3 BLK 1 0 1 0 0 0 4 0 0 2	\$ 4 0 2 0 3 1 0 2 3 0	N
3-P F Ti No ## 10 35 25 11 20 34 31 14 33 44 23	1. F8% hrow% 2. 1 Arkansas Player Todd Day 1. Isaiah Morris Oliver Miller 1. Lee Mayberry 1. Arlyn Bowers 1. Roosevelt Wallace 1. Ron Huery 1. Ernie Murry 1. Clyde Fletcher 1. Shawn Davis 1. Ken Biley 1. Shawn Davis 1. Ken Biley 1. Shawn Davis	1st 1st 1st 7 8 4 2 8 1 3	FG FGA 9 6 9 12 10 9 12 2 7	3-P FG 2 0 2 0 2 0 2 0 0	FGA 4 0 1 4 3 3 2 1 0	FT 4 0 6 0 6 5 0 0	2nd FTA 4 0 9 0 7 6 6 2 0	Rei OF 1 3 1 1 4 4 2 2 2 2	3 1 4 2 1 10 2 1 1 4 4 2 1 1 4 4 4 4 4 4 4 4 4 4 4 4	1.425 Is Tot 4 4 5 3 2 14 6 3 3 3 6	PF 4 4 3 0 2 2 3 0 2	TP 12 4 20 18 14 12 21 2 6	A 2 0 1 5 6 2 4 11 1	TO 4 2 2 3 1 3 4 1 0	3 BLK 1 0 1 0 0 0 4 0	\$ 4 0 2 0 3 1 0 2 3	N
3-P F TI No ## 10 35 25 11 20 34 31 14 33 44 23 TEA	1. F6% hrow% b. 1 Arkansas Player Todd Day " Isaiah Morris " Oliver Miller " Lee Mayberry " Arlyn Bowers " Roosewett Walface Ron Huery Ernie Murry Clyde Fletcher Shawn Davis Ken Biley MM	1st 1st 1st 2 2 7 8 4 2 8 1 3 1 1	FG FGA 9 6 9 12 10 9 12 2 7 4 2	3-P FG 2 0 0 2 0 2 0 0 0	FGA 4 0 1 4 3 3 2 1 0 0 1 1	FT 4 0 6 0 6 6 5 0 0 2 2	2nd FTA 4 0 9 0 7 6 6 2 0 4 4	Rei OF 1 3 1 1 4 4 2 2 2 2 1	00uni DE 3 1 4 2 1 10 2 1 1 1 4 0	1.425 Is Tot 4 4 5 3 2 14 6 3 3 6 1	PF 4 4 3 0 2 2 3 0 2 1 3	TP 12 4 20 18 14 12 21 2 6 4 4	A 2 0 1 5 6 2 4 11 1 0 0	TO 4 2 2 3 1 3 4 1 0 0 1 1	3 BLK 1 0 1 0 0 0 4 0 0 2 0	\$ 4 0 2 0 3 1 0 2 3 0 1	N
3-P F Ti No ## 10 35 25 11 20 34 31 14 33 44 23	1. F6% hrow% b. 1 Arkansas Player Todd Day " Isaiah Morris " Oliver Miller " Lee Mayberry " Arlyn Bowers " Roosewett Walface Ron Huery Ernie Murry Clyde Fletcher Shawn Davis Ken Biley MM	1st 1st 1st 2 2 7 8 4 2 8 1 3 1	FG FGA 9 6 9 12 10 9 12 2 7 4	3-P FG 2 0 0 2 0 2 0 0 0	FGA 4 0 1 4 3 3 2 1 0 0	FT 4 0 6 0 6 5 0 0 2	2nd FTA 4 0 9 0 7 6 6 2 0 4	Rei OF 1 3 1 1 4 4 2 2 2 2	3 1 4 2 1 10 2 1 1 4 4 2 1 1 4 4 4 4 4 4 4 4 4 4 4 4	1.425 Is Tot 4 4 5 3 2 14 6 3 3 3 6	PF 4 4 3 0 2 2 3 0 2 1	TP 12 4 20 18 14 12 21 2 6 4	A 2 0 1 5 6 2 4 11 1 0 0	TO 4 2 2 3 1 3 4 1 0 1	3 BLK 1 0 1 0 0 0 4 0 0 2	\$ 4 0 2 0 3 1 0 2 3 0 1	ID
3-P F TI No ## 10 35 25 11 20 34 31 14 33 44 23 TEA	1. F6% hrow% . 1 Arkansas Player Todd Day "Isaiah Morris" Oliver Miller "Lee Mayberry "Arfyn Bowers" Arfyn Bowers "Roosevelt Wallace Ron Huery Ernie Murry Clyde Fletcher Shawn Davis Ken Biley MM	1st 1st 1st Tot-FG 3 2 7 8 4 2 8 1 3 1 1	FG FGA 9 6 9 12 10 9 12 2 7 4 2	3-P FG 2 0 2 0 2 0 0 0 0 0 0	t FGA 4 0 1 4 3 3 2 1 0 0 1 1 19	FT 4 0 6 0 6 6 5 0 0 2 2 2 31	2nd  FTA 4 0 9 0 7 6 6 2 0 4 4 4 42	Rei OF 1 3 1 1 4 4 2 2 2 2 1 24	3 1 4 2 1 10 2 1 1 4 0 30	1.425 Is Tot 4 4 5 3 2 14 6 3 3 6 1	PF 4 4 3 0 2 2 3 0 2 1 3 24	TP 12 4 20 18 14 12 21 2 6 4 4	A 2 0 1 5 6 2 4 11 1 0 0	TO 4 2 2 3 1 1 3 4 1 0 0 1 1 1	3 BLK 1 0 1 0 0 0 4 0 0 2 0	\$ 4 0 2 0 3 1 0 2 3 0 1	N S 2

Officials: Bob Barnett, Steve Welmer, Augdon Technical fouls: None Attendance: 15,224 
 Score by Periods
 1st

 No. 16 Georgia St.
 35

 No. 1 Arkansas
 52



#### 1991> Elite Eight

Front row, L to R: Lee Mayberry, Ron Huery, Davor Rimac, Warren Linn, Arlyn Bowers, Ernie Murry, Darrell Hawkins, Shawn Perceful. Second row, L to R: Manager Mike Van Pelt, manager Marc Bryant, manager David Schlesinger, manager Mike Hackbart, assistant coach Wayne Stehlik, assistant coach Scott Edgar, head coach Nolan Richardson, assistant coach Mike Anderson, assistant coach Clark Morris, manager Ben Daggett, manager Richie Nickell, trainer Kevin Pitts. Third row, L to R: Ken Biley, Clyde Fletcher, Roosevelt Wallace, Oliver Miller, Shawn Davis, Isaiah Morris, Elmer Martin, Ray Biggers, Todd Day.





TEAM

88



#### 1993> Sweet 16

Front row, L to R: Mike Van Pelt, Shane Slater, Ryan Hogue, trainer Kevin Pitts, assistant coach Nolan Richardson III, administrative assistant Wayne Stehlik, assistant coach Mike Anderson, assistant coach Brad Dunn, Ben Daggett, Kirk Dodd, Jeremy Rose, Mark Murray. Second row, L to R: Reggie Merritt, Ray Canode, Craig Tyson, Corey Beck, Scotty Thurman, Ken Biley, Davor Rimac, Dwight Stewart, head coach Nolan Richardson, Elmer Martin, Ray Biggers, Corliss Williamson, Darrell Hawkins, Warren Linn, Roger Crawford, Clint McDaniel, Robert Shepherd.

#### Arkansas 97, Arizona St. 90 Southeast Regional > Second Round > March 17, 1991 The Omni > Atlanta, Ga. > Att.: 15,224

		Tot-	FG	3-P	t			Ret	ound	is							
##	Player	FG	FGA	FG	FGA	FT	FTA	0F	DE	Tot	PF	TP	Α	TO.	BLK	S	MIN
31	Dwayne Fontana *	6	12	0	0	6	7	3	3	6	1	18	1	2	0	0	31
35	Jamal Faulkner *	11	23	0	2	7	9	3	5	8	4	29	3	1	1	0	36
50	Isaac Austin *	5	9	0	0	3	5	1	9	10	3	13	1	5	0	2	29
20	Lynn Collins *	1	5	0	0	0	1	3	3	6	1	2	5	1	0	1	28
32	Tarence Wheeler *	3	12	2	7	4	4	0	2	2	4	12	5	1	0	1	32
44	Stevin Smith	4	8	3	4	0	1	0	2	2	5	11	7	2	0	2	27
33	Emory Lewis	0	1	0	0	2	2	1	0	1	1	2	1	1	0	0	11
22	Matt Anderson	1	2	1	1	0	0	1	0	1	2	3	0	1	0	0	5
42	Brian Camper	0	0	0	0	0	0	0	0	0	0	0	0	0	0	0	1
TEA								5	1	6							
Tot	als	31	72	6	14	22	29	17	25	42	21	90	23	14	1	6	200
FG°	4	101	Half:	10.35	5.541		2nd	Half-	12.1	37 .32		Com	ie: .3	27	DEAD	1RA	
	t. FG%		Half:			,				.250	•		ie: .1		REBO		
	hrow%		Half:			,				15 .61	37		e: .5		3		
	/o	100	iiaii.	12-1-	.00		Liiu				,,	uan			•		
No	. 1 Arkansas																
	No. 1 Arkansas Tot-FG 3-							Ret	ound	is							
##	Player	FG	FGA		FGA		FTA		DE	Tot		TP	Α	TO	BLK		MIN
10	Todd Day *	6	14	2	6	3	5	4	4	8	4	17	1	3	0	3	30
35	Isaiah Morris *	1	2	0	0	0	0	1	1	2	1	2	3	1	0	0	16
25	Oliver Miller *	8	12	0	0	3	6	2	8	10	3	19	4	2	4	0	32
11	Lee Mayberry *	5	10	2	4	2	7	1	8	9	3	14	4	2	0	0	38
20	Arlyn Bowers *	5	8	2	3	2	2	1	0	1	3	14	5	2	0	2	31
14	Ernie Murry	4	9	3	5	1	1	1	0	1	1	12	0	2	0	1	20
34	Roosevelt Wallac		9	0	1	2	2	4	3	7	2	6	3	0	0	1	14
31	Ron Huery	5	7	1	1	2	3	1	2	3	5	13	4	0	1	0	18
33	Clyde Fletcher	0	0	0	0	0	0	0	0	0	1	0	0	1	0	0	1
TEA								0	1	1							
Tot	als	36	71	10	20	15	26	15	27	42	23	97	24	13	5	7	200
FG	6	1st	Half:	23-39	.590	)	2nd	Half:	13-2	32 .40	16	Gam	ie: .51	07	DEAD	DBA	LL
3-P	t. FG%	1st	Half:	7-12	.583		2nd	Half:	3-8	.375		Gam	ie: .51	00	REB(	DUN	DS
FΤ	hrow%	1st	Half:	5-8 .	525		2nd	Half:	10-1	18 .55	56	Gam	ie: .5	77	6		
					-												
	icials: Larry Lemb hnical fouls: Non		ry ma	rcum	i, Ion	n Glar	К										
	endance: 15.224	е															
	re by Periods	1st		2nd		Tota	ıl										
	8 Arizona St.	54		36		90											
No.	1 Arkansas	58		39		97											

#### Arkansas 93, Alabama 70 Southeast Regional > Sweet 16 > March 21, 1991 Charlotte Coliseum > Charlotte, N.C. > Att.: 22,717

		101-		3-P					ounc	IS							
##		FG	FGA	FG	FGA	FT	FTA	0F	DE	Tot	PF	TP	Α	TO	BLK	S	MII
42	Latrell Spreewell	*5	11	0	0	0	0	1	3	4	3	10	4	6	2	0	3
44	Melvin Cheatum '	6	11	0	0	1	1	0	12	12	1	13	0	2	0	3	3
25	Robert Horry *	7	15	1	3	3	4	6	5	11	2	18	1	5	3	1	3
12	Gary Waites *	1	4	0	1	0	0	0	3	3	2	2	4	5	0	1	3
21	Bryant Lancaster	*0	1	0	1	0	0	0	1	1	0	0	1	0	0	0	
20		1	1	0	0	0	0	0	0	0	2	2	2	2	0	0	
31	James Robinson	7	15	3	5	4	6	1	1	2	1	21	0	4	1	0	3
32	Marcus Campbel	10	0	0	0	0	0	0	1	1	0	0	1	0	0	0	
54		2	4	0	0	0	1	2	0	2	3	4	0	2	0	0	
TE	AM							1	2	3							
To	tals	29	62	4	10	8	13	11	28	39	14	70	13	26	6	5	20
FG	1%	1st	Half:	16-35	.457	,	2nd	Half:	13-2	27 .48	31	Gam	e: .4	68	DEAL	DBA	LL
3-	Pt. FG%	1st	Half:	2-7 .:	286		2nd	Half:	2-3	.667		Gam	ie: .4	00	REBO	DUN	DS
F.	Throw%	1st	Half:	3-7 .	129		2nd	Half:	5-6	.833		Gam	e: .6	11	1		
N	o. 1 Arkansas																
		Tot-		3-P					ound								
##		FG	FGA		FGA	FT	FTA	0F	DE	Tot	PF	TP	Α	TO	BLK	S	MII
10		14	24	2	5	1	1	2	5	7	1	31	1	0	0	2	3
35		2	7	0	0	0	0	3	4	7	1	4	0	0	0	0	2
25		7	9	0	0	1	2	3	4	7	2	15	0	4	2	1	1
11		6	12	3	7	1	2	0	3	3	1	16	4	0	0	4	3
20	Arlyn Bowers *	1	8	1	4	4	4	0	0	0	3	7	6	3	0	1	2
14																	
		0	3	0	2	0	0	1	3	4	0	0	3	2	Ō	0	1
31		4	8	0	2	0	0	0	2	2	0	9	2	2	0	2	2

										_						
FG% 3-Pt. FG% F Throw%	1st	Half: Half: ! Half: !	3-12	.250	ı	2nd	Half	23-4 5-8 2-3		35	Gan	ne: .4 ne: .4 ne: .7	00	DEAI REB		
Officials: Richard Pa Technical fouls: Ark Attendance: 22,717				ıald, l	arry I	Rose										
Score by Periods No. 4 Alabama No. 1 Arkansas	1 <b>st</b> 37 40		2nd 33 53		<b>Tota</b> 70 93	ı										
Southeast		egi	on		> E	lit	e I	Eig	ht	>	Ма					
Charlotte No. 3 Kansas					۰ د	na				v.C	<i>.</i> . >	• А	ττ.:	22	, /	17
## Player	Tot-		3-P	t Fga	ET	FTA		ound DE	is Tot	DE	TP	А	TO	BLK		MIN
24 Alonzo Jamison		14	1	1	3	5	4	5	9	3	26	2	1	0	1	28
32 Mike Maddox *	3	4	0	0	2	2	2	2	4	2	8	1	1	0	0	22
42 Mark Randall * 3 Terry Brown *	4 5	5 12	0	0 5	2	0	1	1	2	4	10 11	3	1	0	1 2	27 26
30 Adonis Jordan *	3	9	ò	3	8	10	2	4	6	3	14	3	4	Ö	ī	34
12 Patrick Richey	0	1	0	0	0	0	1	0	1	0	0	0	0	0	0	5
<ol> <li>Steve Woodberry</li> <li>Sean Tunstall</li> </ol>	/ 1 3	4 7	0	0	4	4	0	4	4	0	6 11	1	0	1	1	16 18
31 Kirk Wagner	1	1	0	0	2	2	0	0	0	0	4	0	'n	0	0	5
34 Richard Scott	1	5	Ō	Ō	1	2	3	Ō	3	2	3	0	1	ō	ō	16
54 David Johanning	0	0	0	0	0	0	0	0	0	0	0	0	0	0	0	3
TEAM Totals	32	62	3	12	26	33	1 16	5 <b>25</b>	6 <b>41</b>	18	93	12	14	1	6	200
FG% 3-Pt. FG% F Throw%	1st	Half: Half: Half:	1-4 .	250	5	2nd	Half	2-8	29 .58 .250 80 .80		Gan	ne: .5 ne: .2 ne: .7	50	DEAI REB		
No. 1 Arkansas	Tot-	-FG	3-P	t			Rei	ounc	Is							
## Player	FG			FGA		FTA			Tot		TP	A	TO	BLK		MIN
10 Todd Day * 35 Isaiah Morris *	8 5	19 6	4 0	8	6	7	3	1	4 5	4	26 11	1	3	3	2	34 15
25 Oliver Miller *	7	11	0	0	2	3	5	4	9	3	16	1	3	2	Ó	34
11 Lee Mayberry *	3	9	0	4	1	2	0	6	6	3	7	4	1	0	0	38
20 Arlyn Bowers * 14 Ernie Murry	1	13	1	1	0	0	3	0	0	5	3 14	3	2	0	0	20 25
31 Ron Huery	1	7	0	0	0	0	1	ò	1	2	2	4	2	ò	0	18
33 Clyde Fletcher	0	1	Ō	Ō	0	0	0	0	0	0	0	Ö	0	0	0	5
34 Roosevelt Wallac	е1	3	0	1	0	0	2	0	2	2	2	1	2	0	0	11
TEAM Totals	32	73	7	19	10	15	3 <b>20</b>	18	38	25	81	16	16	6	4	200
FG%		Half:			2				37 .40	)5		ne: .4		DEA		
3-Pt. FG% F Throw%		Half: (						1-8 3-7				ne: .3 ne: .6		REBI	)UN	IDS
Officials: Crowley, P. Technical fouls: Ark Attendance: 22,717	ansas															
Score by Periods	1st		2nd		Tota	ı										

#### 1992

Arkansas 80, Murray St. 69 Midwest Regional > First Round > March 19, 1992 Bradley Center > Milwaukee, Wis. > Att.: 18,333

ı			Tot-	-FG	3-P	t			Rei	oun	is							
ı	##	Player	FG	FGA	FG	FGA	FT	FTA	0F	DE	Tot	PF	TP	Α	TO.	BLK	S	MIN
ı	24	Maurice Cannon	*2	6	2	4	2	5	0	2	2	0	8	5	4	0	2	39
ı	43	Scott Sivills *	1	4	0	0	0	0	2	1	3	0	2	0	0	0	0	16
ı	54	Popeye Jones *	8	19	0	1	1	2	5	10	15	4	17	3	4	0	1	39
ı	4	Cedric Gumm *	2	4	1	2	1	4	0	5	5	2	6	2	2	0	0	26
ı	33	Frank Allen *	9	17	6	9	1	2	0	1	1	2	25	5	3	1	0	38
ı	14	Jerry Wilson	1	1	0	0	3	6	0	1	1	0	5	1	0	0	0	8
ı	22	Jamal Evans	0	1	0	0	0	0	0	0	0	0	0	0	0	0	0	- 1
ı	25	Michael Hunt	0	0	0	0	0	0	0	0	0	0	0	0	0	0	0	- 1
ı	34	Scott Adams	3	4	0	0	0	1	0	0	0	5	6	1	0	0	0	17
1	50	Bo Walden	0	0	0	0	0	0	0	0	0	1	0	0	2	0	0	15

Tota	als	26	56	9	16	8	20	8	22	30	14	69	17	15	1	3	200
	6 t. FG% hrow%	1st	Half: Half: Half:	4-8 .	500	!	2nd	Half	5-8	.625 .200	10	Gam	ie: .4 ie: .5 ie: .4	63	DEAI REB 10		
No	. 3 Arkansas																
		Tot-		3-P					ound				_			_	
##	Player	FG	FGA		FGA		FTA	0F	DE	Tot		TP	A	TO	BLK		MIN
10 35	Todd Day * Isaiah Morris *	7	7	0	2	5	6	3	6	5 8	4	9 16	5	2	1	2	25
35 25	Oliver Miller *		13	0	-	1	3	0	6	6	4	21	3	0	3	-	
25 11	Lee Mayberry *	10 6	15	1	6	0	0	2	1	3	0	13	9	0	1	0	35
20	Robert Shepherd *	5	9	2	2	0	1	1	5	6	2	12	2	1	0	1	25
3	Warren Linn	1	6	1	6	0	0	0	1	1	1	3	2	0	0	1	12
ა 21	Darrell Hawkins	i	3	0	0	0	0	1	2	3	i	2	1	0	0	0	13
21	Darrell nawkills Davor Rimac	i	2	0	1	0	0	1	1	2	i	2	0	1	0	0	6
22	Ken Bilev	0	1	0	'n	0	0	0	1	1	1	0	1	0	0	0	6
23 24	Ray Biggers	0	0	0	0	0	0	0	1	1	i	0	0	0	0	0	2
34	Roosevelt Wallace		5	0	n	0	n	0	1	i	i	2	0	2	1	1	9
44	Shawn Davis	0	0	0	0	0	0	0	0	0	i	0	1	0	ò	0	3
TEA		U	U	U	U	U	U	2	0	2		U		U	U	U	٥
Tot:		34	72	4	17	8	12	12	27	39	20	80	26	8	6	10	200
	110	34	"-	-	"	۰				00	20	00	20	۰	٠		200
FG9 3-P	6 t. FG% 1row%	1st	Half: ' Half: ' Half: '	3-13	.231	1	2nd	Half		.250 .250	2	Gan	ie: .4 ie: .2 ie: .6	35	DEA! REB!		

1 2 3

#### Memphis 82, Arkansas 80 Midwest Regional > Second Round > March 21, 1992 Bradley Center > Milwaukee, Wis. > Att.: 18,333

		Tot-		3-P					ound								
##	Player	FG	FGA		FGA		FTA		DE	Tot		TP	Α	TO	BLK		
5	Anfernee Hardaway		9	3	4	3	5	1	5	6	5	14 26	5	6	3	2	3
50	David Vaughn *	11	15	0	0		5		5	8	2		0	2	3		3
	Anthony Douglas *	5	8	0	0	2	8	1	2	6	5	12 7	4	2	0	1	2
10	Tony Madlock * Billy Smith *	4	8	2	4	0	0	1	0	1	4	10	0	1	0	0	2
13	Tim Duncan	0	0	0	0	0	0	0	0	0	0	0	0	0	0	0	
15	Marcus Nolan	0	0	0	0	0	0	0	0	0	0	0	0	0	0	0	
23	Frnest Smith	3	5	1	1	2	4	1	2	3	2	9	4	8	0	1	2
	Kelvin Allen	2	2	0	0	0	0	2	0	2	0	4	0	0	0	0	-
IFA		2	2	U	U	U	U	2	0	2	U	4	U	U	U	U	
	als	30	53	6	9	16	24	10	20	30	20	82	17	23	6	7	20
	uio	50	33	۰	•		2-4		20	50	20	U.	.,	20	٠	•	20
G					.560	1				28 .57			1e: .5		DEA		
	t. FG%		Half:							1.000			1e: .6		REB	DUN	IDS
FT	hrow%	1st	Half:	5-8 .	625		2nd	Half:	11-1	16 .68	8	Gan	1e: .6	67	4		
No	. 3 Arkansas																
		Tot-		3-P					ound								
##	Player	FG	FGA		FGA		FTA		DE	Tot		TP	A	TO	BLK		MII
10	Todd Day *	5	11	3	6	1	2	1	5	6	5	14	3	5	0	2	2
35	Isaiah Morris *	6	12	0	0	3	4	7	2	9	2	15	0	5	0	1	2
25	Oliver Miller *	7	11 13	0	6	0	0	2	6	8	3	14	3	2	3	1	3
11	Lee Mayberry *											5	5				
20	Robert Shepherd * Warren Linn	2	5	0	1	1	2	2	2	4	3	0	0	2	0	1	1
12	Clint McDaniel	1	6	0	1	0	0	0	0	0	2	2	0	1	0	0	1
21	Darrell Hawkins	5	6	0	'n	12	13	1	1	2	4	22	5	1	0	1	2:
21	Darrell Hawkills	0	0	0	0	0	0	0	1	1	0	0	0	0	0	0	2
23	Ken Bilev	0	0	0	0	0	0	0	i	1	0	0	1	0	0	0	
24	Ray Biggers	0	n	0	n	n	0	0	i	i	1	0	ò	0	0	0	
34	Roosevelt Wallace		2	0	0	0	0	1	ò	i	ò	0	1	1	0	1	
44	Shawn Davis	0	0	0	n	ñ	ñ	ò	0	ò	ñ	ñ	ò	ò	ñ	ò	
TFA	M	-	-	-	-	-	-	3	0	3	-	-	-	-	-	-	
	als	29	66	3	14	19	24	17	19	36	19	80	23	18	3	10	20
			Half-	17.3/	1 .500		2nd	Half-	19.5	32 .37	15	Con	ne: .4	30	DEA	ne/	
Tot	4								12.							,,,,	
Tot FG°					120		2nd	Half-	0.7	nnn		Con	10. 2	14	DER	NIII	
Tot FG°	% t. FG% hrow%	1st	Half: 1 Half: 1	3-7 .					0-7	.000 16 .7!	0		1e: .2 1e: .7		REB	OUN	IDS

#### 1993

Attendance: 18,333
Score by Periods

Arkansas 94, Holy Cross 64 East Regional > First Round > March 18, 1993 Lawrence Joel Veterans Memorial Coliseum Winston-Salem, N.C. > Att.: 14,366

		Tot-	FG	3-P	t			Reb	ound	İs							
##	Player	FG	FGA	FG	FGA	FT	FTA	0F	DE	Tot	PF	TP	Α	TO	BLK	s	MIN
24	Rob Feaster *	9	22	0	1	5	6	4	2	6	2	23	0	4	0	2	33
34	Rick Mashburn *	4	7	2	2	5	8	1	10	11	4	15	2	6	0	0	31
21	John Young *	0	1	0	0	2	4	1	3	4	3	2	0	3	0	0	22
12	Roger Breslin *	1	3	0	0	0	0	0	1	1	4	2	4	4	0	2	29
32	Bill Walker *	3	11	1	3	0	0	1	2	3	2	7	1	3	0	1	30
42	Frank Powell	4	11	0	4	3	3	5	3	8	3	11	1	3	0	0	25
30	Derek Farkas	1	3	0	0	Ó	Ó	0	0	0	1	2	1	1	0	1	10
44	Carlos Clark	0	0	0	0	0	2	0	0	0	0	0	0	2	0	0	6
11	Ted Bettencourt	0	2	0	0	0	0	0	0	0	0	0	0	0	0	1	2
20	Tim Payne	0	1	0	0	0	0	0	0	0	0	0	0	0	0	0	1
22	Gordon Hamilton	0	1	0	0	0	0	0	0	0	3	0	2	4	0	1	9
45	Reece Horton	0	0	0	0	2	2	0	1	1	0	2	0	0	0	0	2
TEA	M							6	1	7							
Tota	als	22	63	3	10	17	25	18	23	41	22	64	11	31	0	8	200
		4															
3-P1	% t. FG% hrow%	1st	Half: 1 Half: 2 Half: 6	2-6 .		1	2nd	Half:	10-2 1-4 11-1		-	Gan	ie: .3 ie: .3 ie: .6	00	DEAI REB( 3		
3-Pi	t. FG%	1st 1st	Half: A	2-6 . 6-10	333 .600	1	2nd	Half: Half:	1-4 11-1	.250 5 .73	-	Gan	ie: .3	00	REB		
3-Pi F Ti No	t. FG% hrow% . 4 Arkansas	1st 1st	Half: 1 Half: 6	2-6 .: 6-10 3-P	333 .600		2nd 2nd	Half: Half: Ret	1-4 11-1	.250  5 .73	13	Gan Gan	ie: .3i	00 80	REB(	DUN	DS
3-Pi F Ti No	t. FG% hrow% . 4 Arkansas	1st 1st Tot- FG	Half: 6 Half: 6 FG FGA	2-6 . 6-10 3-P FG	333 .600 t FGA	FT	2nd 2nd FTA	Half: Half: Ret OF	1-4 11-1 ound DE	.250  5 .73  s   Tot	13 PF	Gam Gam	ne: .3i ne: .6i	00 80 TO	REBI 3 BLK	S	MIN
3-P1 F Th No ## 21	t. FG% hrow% . 4 Arkansas Player Darrell Hawkins *	1st 1st Tot- FG	Half: 6 Half: 6 FG FGA 12	2-6 . 6-10 3-P FG	333 .600 t FGA	<b>FT</b> 5	2nd 2nd FTA 5	Half: Half: Ret OF 4	1-4 11-1 ound DE 7	.250  5 .73  s   Tot  11	13 PF 4	Gam Gam	ne: .3 ne: .6 A	00 80 <b>TO</b>	REBO 3 BLK	S 8	MIN 26
3-Pi F Ti No ## 21 30	t. FG% hrow% . 4 Arkansas Player Darrell Hawkins * Scotty Thurman *	1st 1st Tot- FG 2	Half: 6 Half: 6 FG FGA 12 13	2-6 .: 5-10 3-P FG 0	333 .600 t FGA 3	<b>FT</b> 5 2	2nd 2nd FTA 5	Half: Half: Ret OF 4	1-4 11-1 100000 DE 7 4	.250  5 .73  s  s   Tot  11  6	PF 4 2	Gam Gam TP 9	A 1 1	TO 1 1	REBO 3 BLK 1 3	<b>S</b> 8 1	MIN 26 26
3-Pi F Ti No ## 21 30 15	t. FG% hrow% . 4 Arkansas Player Darrell Hawkins * Scotty Thurman ' Dwight Stewart *	1st 1st Tot- FG 2	Half: 6 Half: 6 FGA 12 13 4	3-P FG 0 1	333 .600 t FGA 3 4 0	FT 5 2 0	2nd 2nd FTA 5 2	Half: Half: Ret OF 4 2	1-4 11-1 10und DE 7 4	.250  5 .73  s   Tot   11   6   4	PF 4 2 1	Gam Gam TP 9 13 4	A 1 1 0	TO 1 1 3	<b>BLK</b> 1 3 0	<b>S</b> 8 1 0	MIN 26 26
3-PI F TI No. ## 21 30 15 14	t. FG% hrow% . 4 Arkansas Player Darrell Hawkins * Scotty Thurman * Dwight Stewart * Corey Beck *	1st 1st Tot- FG 2 5 2 5	FG FGA 12 13 4 8	3-P FG 0 1 0	333 .600 t FGA 3 4 0	FT 5 2 0 0	2nd 2nd FTA 5 2 2	Half: Half: Ret OF 4 2 2	1-4 11-1 DE 7 4 2 4	.250  5 .73  s Tot  11  6  4  5	PF 4 2 1 3	<b>Garr Garr TP</b> 9 13 4 10	A 1 1 0 4	TO 1 1 3 2	<b>BLK</b> 1 3 0 0	<b>S</b> 8 1 0 2	MIN 26 26 10 26
3-PI F TI No ## 21 30 15 14 20	L. FG% hrow% . 4 Arkansas Player Darrell Hawkins * Scotty Thurman * Corey Beck * Robert Shepherd *	1st 1st 7ot- FG 2 5 2 5 2	FG FGA 12 13 4 8 3	3-P FG 0 1 0 1	333 .600 t FGA 3 4 0 1 2	FT 5 2 0 0 0	2nd 2nd FTA 5 2 2 1	Half: Half: OF 4 2 2 1	11-1 11-1 00unc DE 7 4 2 4	.250  5 .73  s Tot  11  6  4  5  1	PF 4 2 1 3 4	Garr Garr TP 9 13 4 10 5	A 1 1 0 4	TO 1 1 3 2 2 2	<b>BLK</b> 1 3 0 0	<b>S</b> 8 1 0 2 2	MIN 26 26 10 26 23
F Th	t. FG% hrow% . 4 Arkansas Player Darrell Hawkins * Scotty Thurman * Dwight Stewart * Corey Beck *	1st 1st Tot- FG 2 5 2 5	FG FGA 12 13 4 8	3-P FG 0 1 0	333 .600 t FGA 3 4 0	FT 5 2 0 0	2nd 2nd FTA 5 2 2	Half: Half: Ret OF 4 2 2	1-4 11-1 DE 7 4 2 4	.250  5 .73  s Tot  11  6  4  5	PF 4 2 1 3	<b>Garr Garr TP</b> 9 13 4 10	A 1 1 0 4	TO 1 1 3 2	<b>BLK</b> 1 3 0 0	<b>S</b> 8 1 0 2	MIN 26 26 10 26

Officials: Ted Valentine, Tom Grzywinski, Paul Kaste Technical fouls: None

 Score by Periods
 1st
 2nd
 Total

 No. 13 Holy Cross
 32
 32
 64

 No. 4 Arkansas
 45
 49
 94

Arkansas 80, St. John's 74
East Regional > Second Round > March 20, 1993
Lawrence Joel Veterans Memorial Coliseum
Winston-Salem, N.C. > Att.: 14,366

##	Player	Ρü	FGA		FUA		FIA	UF	DE	IOT		IP	А	10	RLK	8	MIN
31	Lamont Middleton		3	0	0	5	6	1	2	3	4	9	1	0	1	0	30
44	Fred Lyson *	2	4	2	3	0	0	0	0	0	0	6	1	0	0	0	18
42	Shawnelle Scott	*3	7	0	0	1	4	2	8	10	4	7	1	2	0	0	22
11	David Cain *	6	10	0	0	7	8	2	1	3	4	19	3	7	0	2	33
23	Derek Brown *	3	9	0	2	3	3	2	2	4	2	9	2	1	2	1	38
15	Mitchell Foster	2	3	0	0	2	2	2	8	10	3	6	0	1	0	0	15
13	Lee Green	0	0	0	0	0	0	0	0	0	0	0	1	1	0	0	5
34	Charles Minlend	2	5	0	0	4	6	3	1	4	2	8	0	3	0	1	13
30	Carl Beckett	0	1	0	0	5	6	1	2	3	0	5	0	1	0	1	-11
3	Sergio Luyk	1	3	0	1	0	0	1	0	1	0	2	0	0	0	0	8
5	Maurice Brown	1	1	0	0	1	2	0	0	0	1	3	0	3	0	0	7
TEA	M							1	1	2							
Tot	als	22	46	2	6	28	37	15	25	40	20	74	9	19	3	5	200
No	. 4 Arkansas	Tot-		3-P				n-1	ound								
		FG	FGA		FGA				DE	IS Tot		TP		TO	BLK		MIN
## 21	Player Darrell Hawkins 1		11	2	7tiA	0	FTA 0	2	4	10t	2	20	A 1	2	O BLK	0	MIN 28
30	Scotty Thurman		17	2	5	3	5	3	4	7	1	19	4	2	1	2	31
15	Dwight Stewart *		5	0	1	0	0	1	0	1	4	4	0	0	0	0	11
14	Corey Beck *	0	3	0	'n	2	4	4	0	4	3	2	5	0	0	2	34
20	Robert Shepherd		9	0	4	3	4	3	1	4	1	3	2	0	0	0	23
12	Clint McDaniel	5	8	2	4	2	2	0	0	0	2	14	1	0	0	4	21
31	Roger Crawford	1	3	0	1	0	0	0	2	2	1	2	1	1	0	0	10
34	Corliss Williamsor		6	n	'n	5	10	n	1	1	3	13	2	1	0	0	26
	Filmer Martin	0	0	0	n	n	0	0	0	0	4	0	1	0	0	0	6
									ō	-	2		4			4	
3	Warren Linn	1	2	1	2	0	ō	1	2	3	2	3	1	ō	ō	1	9
3 24	Warren Linn Ray Biggers							1	0	Ō	2 0	3	1			1	
40 3 24 TEA	Warren Linn Ray Biggers M	1	2	1	2	0	ō	1						ō	ō		9

Score by Periods No. 5 St. John's No. 4 Arkansas	1 <b>st</b> 47 39		2nd 27 41		<b>Total</b> 74 80	ı										
East Mead	Reg	ion	al	> S Are	ena	eet	E a	6 : ast	R	laı	ch	26	, 1			
No. 4 Arkans	as			A	tt.:	: 1	9,7	761	I							
	Tot	-FG	3-P	t			Ret	oun	İs							
## Player	FG			FGA		FTA		DE	Tot		TP	A	TO	BLK		
21 Darrell Hawk		10	1	4	0	0	2	2	4	2	5	2	0	0	0	2
30 Scotty Thurn		12	2	5	0	0	0	0	0	1	12	1	1	0	2	2
15 Dwight Steward Corev Beck *		3	1	1	0	0	0	1	1	3	5	1 5	1	0	0	13
20 Robert Sheph		8	3	4	0	0	2	1	3	0	13	2	6	1	2	2
3 Warren Linn	0	1	0	1	0	0	Ô	i	1	0	0	0	1	ò	0	
12 Clint McDani	el 3	12	3	8	3	4	4	2	6	4	12	1	1	1	ō	2
31 Roger Crawfo	ord 1	2	1	1	1	2	1	0	1	1	4	3	1	0	1	1
34 Corliss Willian	nson 7	7	0	0	2	3	0	2	2	3	16	1	0	2	1	31
40 Elmer Martin	2	4	0	0	3	4	1	4	5	2	7	5	0	2	0	1
TEAM Totals	27	61	11	24	9	13	2 13	4 18	6 31	20	74	21	12	6	6	
Totals	21	01	"	24	9	13	13	10	31	20	14	21	12	0	•	20
FG%		Half:			ı				25 .44	14		ne: .4		DEA		
3-Pt. FG%		Half:				2nd						1e: .4		REB	DUN	IDS
	1st	Half:	5-7 .	/14		2nd	Half:	4-6	.667		Gan	1e: .6	92	1		
F Inrow%																
F Throw% No. 1 North (								ound	is							
No. 1 North (	Tot	-FG	3-P													
No. 1 North (	Tot FG	-FG FGA	FG	FGA		FTA	OF	DE	Tot		TP 12	A	TO	BLK		
No. 1 North ( ## Player 31 Brian Reese	Tot FG 5	-FG FGA	<b>FG</b>	FGA 1	3	6	<b>OF</b> 5	3	8	1	13	4	1	0	0	3
No. 1 North ( ## Player 31 Brian Reese 34 George Lynci	Tot FG 5	-FG FGA	FG	FGA	3	6 7	OF		8					0		3
No. 1 North ( ## Player 31 Brian Reese 34 George Lyncl 00 Eric Montros	Tot FG 5 n * 9 s * 6	-FG FGA 11 13	<b>FG</b> 0	<b>FGA</b> 1 0	3	6	<b>OF</b> 5	3	8	1	13 23	4	1	0	0	3:
Mo. 1 North ( ## Player 31 Brian Reese 34 George Lyncl 00 Eric Montros 14 Derrick Phelp	Tot FG 5 1 * 9 5 * 6	-FG FGA 11 13 8	<b>FG</b> 0 0	<b>FGA</b> 1 0 0	3 5 3	6 7 6	<b>OF</b> 5 5 4	3 5 4	8 10 8	1 4 2	13 23 15	2	1 3 1	0 0 2	1	3:
Player Striam Reese George Lyncl Derrick Phelp Donald William Pat Sullivan	Tot FG 5 1 * 9 5 * 6	-FG FGA 11 13 8 5	FG 0 0 0 1 3 0	FGA 1 0 0 1 9 0	3 5 3 0 5	6 7 6 1 6 0	OF 5 5 4 2 1 2	3 5 4 5	8 10 8 7 1 2	1 4 2 1 3 0	13 23 15 5 22 2	4 2 1 7 3 0	1 3 1 1 2	0 0 2 0	0 1 1 2 0 0	3: 3: 3: 3: 3: 3:
Player 31 Brian Reese 34 George Lyncl 00 Eric Montros 14 Derrick Phelp 15 Donald William 3 Pat Sullivan 4 Henrik Rodl	Tot FG 5 5 9 5 6 0 5 7 1 0	-FG FGA 11 13 8 5 19 4 1	FG 0 0 0 1 3 0 0	FGA 1 0 0 1 9 0	3 5 3 0 5 0	6 7 6 1 6 0	0F 5 5 4 2 1 2	3 5 4 5 0 0	8 10 8 7 1 2	1 4 2 1 3 0	13 23 15 5 22 2 0	4 2 1 7 3 0 2	1 3 1 1 2 1 0	0 0 2 0 0 0	0 1 1 2 0 0 1	3: 3: 3: 3: 1:
Wo. 1 North ( ## Player 31 Brian Reese 34 George Lynci 00 Eric Montros 14 Derrick Phelp 21 Donald Willian 3 Pat Sullivan 5 Henrik Rodl 11 Scott Cherry	Tot FG * 5 n * 9 s * 6 is * 2 ns * 7 1 0	-FG FGA 11 13 8 5 19 4 1 0	FG 0 0 0 1 3 0 0 0 0	FGA 1 0 0 1 9 0 1	3 5 3 0 5 0 0	6 7 6 1 6 0 0	0F 5 5 4 2 1 2 0	3 5 4 5 0 0 1	8 10 8 7 1 2 1 0	1 4 2 1 3 0 1 0	13 23 15 5 22 2 0	4 2 1 7 3 0 2	1 3 1 1 2 1 0 2	0 0 2 0 0 0 1	0 1 1 2 0 0 1 0	3 3 3 3 3 1 1
West Player  31 Brian Reese 34 George Lyncl 00 Eric Montros 14 Derrick Phelp 21 Donald Willian 3 Pat Sullivan Henrik Rodl 11 Scott Cherry 33 Kevin Salvad	Tot FG * 5 n * 9 s * 6 is * 2 ns * 7 1 0	-FG FGA 11 13 8 5 19 4 1	FG 0 0 0 1 3 0 0	FGA 1 0 0 1 9 0	3 5 3 0 5 0	6 7 6 1 6 0	0F 5 5 4 2 1 2 0 0	3 5 4 5 0 0 1 0 2	8 10 8 7 1 2 1 0 2	1 4 2 1 3 0	13 23 15 5 22 2 0	4 2 1 7 3 0 2	1 3 1 1 2 1 0	0 0 2 0 0 0	0 1 1 2 0 0 1	3 3 3 3 3 1 1
Player Heart Player Brian Reese Frian Rees	Tot FG 5 5 5 6 5 6 18 2 18 7 1 0 0	-FG FGA 11 13 8 5 19 4 1 0 1	FG 0 0 0 1 3 0 0 0 0 0	FGA 1 0 1 9 0 1 0 0 1 0 0 0 0 0 0 0 0	3 5 3 0 5 0 0 0	6 7 6 1 6 0 0	0F 5 5 4 2 1 2 0 0 0	3 5 4 5 0 0 1 0 2 4	8 10 8 7 1 2 1 0 2 6	1 4 2 1 3 0 1 0	13 23 15 5 22 2 0 0	4 2 1 7 3 0 2 0	1 3 1 1 2 1 0 2 0	0 0 2 0 0 0 1	0 1 1 2 0 0 1 0 0	3 3 3 3 3 1 1
Player Heart Player Brian Reese Frian Rees	Tot FG * 5 n * 9 s * 6 is * 2 ns * 7 1 0	-FG FGA 11 13 8 5 19 4 1 0	FG 0 0 0 1 3 0 0 0 0	FGA 1 0 0 1 9 0 1	3 5 3 0 5 0 0	6 7 6 1 6 0 0	0F 5 5 4 2 1 2 0 0	3 5 4 5 0 0 1 0 2	8 10 8 7 1 2 1 0 2	1 4 2 1 3 0 1 0	13 23 15 5 22 2 0	4 2 1 7 3 0 2	1 3 1 1 2 1 0 2	0 0 2 0 0 0 1	0 1 1 2 0 0 1 0 0	3 3 3 3 3 1 1
No. 1 North ( ## Player 31 Brian Reese 34 George Lyncl 00 Eric Montros 14 Derrick Phelp 21 Donald Willian 3 Pat Sullivan 5 Henrik Rodl 11 Scott Cherry 33 Kevin Salvad TEAM Totals F6%	Tot FG * 5 n * 9 s * 6 ns * 2 ns * 7 1 0 opri 0	FG FGA 11 13 8 5 19 4 1 0 1 1 62 Half:	FG 0 0 0 1 3 0 0 0 0 4 4 17-3:	FGA 1 0 0 1 9 0 1 0 0 1 2	3 5 3 0 5 0 0 0 0	6 7 6 1 6 0 0 0 2 26	0F 5 5 4 2 1 2 0 0 0 2 21	3 5 4 5 0 0 1 0 2 4 24	8 10 8 7 1 2 1 0 2 6 <b>45</b>	1 4 2 1 3 0 1 0 1	13 23 15 5 22 2 0 0 0	4 2 1 7 3 0 2 0 0 19	1 3 1 1 2 1 0 2 0 12	0 0 2 0 0 0 1 0 0 3	0 1 2 0 0 1 0 0 5	3 3 3 3 3 1 1 1 20
No. 1 North ( ## Player 31 Brian Reese 34 George Lyncl 00 15 Fic Montros 10 Derrick Phelp 11 Donald William 15 Henrik Rodl 11 Scott Cherry 13 Kevin Salvad TEAM Totals 3-PL F8%	Tot FG 5 1 * 9 s * 6 ls * 2 ls * 7 1 0 o ori 0	FG FGA 11 13 8 5 19 4 1 0 1 1 62 Half: Half:	FG 0 0 0 1 3 0 0 0 4 4 17-3:	FGA 1 0 0 1 9 0 1 0 0 1 2 .531	3 5 3 0 5 0 0 0 0	6 7 6 1 6 0 0 0 0 26 2nd 2nd	0F 5 5 4 2 1 2 0 0 0 2 21 Half:	3 5 4 5 0 0 1 0 2 4 24 24	8 10 8 7 1 2 1 0 2 6 <b>45</b>	1 4 2 1 3 0 1 0 1 1 13	13 23 15 5 22 2 0 0 0 80 Gan	4 2 1 7 3 0 2 0 0 19 ne: .4	1 3 1 1 2 1 0 2 0 12 84 33	0 0 2 0 0 0 1 0 0 0	0 1 2 0 0 1 0 0 5	3 3 3 3 3 1 1 1 20
## Player 31 Brian Reese 34 George Lyncl 00 Eric Montros 14 Derrick Phelp 21 Donald William 3 Pat Sullivan 5 Henrik Rodl	Tot FG 5 1 * 9 s * 6 ls * 2 ls * 7 1 0 o ori 0	FG FGA 11 13 8 5 19 4 1 0 1 1 62 Half:	FG 0 0 0 1 3 0 0 0 4 4 17-3:	FGA 1 0 0 1 9 0 1 0 0 1 2 .531	3 5 3 0 5 0 0 0 0	6 7 6 1 6 0 0 0 0 26 2nd 2nd	0F 5 5 4 2 1 2 0 0 0 2 21 Half:	3 5 4 5 0 0 1 0 2 4 24 24	8 10 8 7 1 2 1 0 2 6 <b>45</b>	1 4 2 1 3 0 1 0 1 1 13	13 23 15 5 22 2 0 0 0 80 Gan	4 2 1 7 3 0 2 0 0 19	1 3 1 1 2 1 0 2 0 12 84 33	0 0 2 0 0 0 1 0 0 3	0 1 2 0 0 1 0 0 5	3 3 3 3 1 1



#### 1994> Final Four - National Champion

First row, L to R: Ken Biley, Darnell Robinson, head coach Nolan Richardson, Corliss Williamson, Lee Wilson, Scotty Thurman. Second row, L to R: Ray Biggers, Reggie Garrett, Elmer Martin, John Engskov, Craig Tyson, Davor Rimac. Third row, L to R: Clint McDaniel, Al Dillard, Roger Crawford, Corey Beck, Reggie Merritt, Dwight Stewart. Fourth row, L to R: Ryan Hogue, Jeremy Rose, Erick Tangness, Tim Ezell, Shane Slater, Ben Daggett. Fifth row, L to R: Trainer Dave England, administrative assistant Wayne Stehlik, assistant coach Nolan Richardson III, assistant coach Brad Dunn, assistant coach Mike Anderson, Billy Sheofee, Mark Murray.

		Tot-	FG	3-P	t			Ret	ound	İs							
##	Player	FG	FGA	FG	FGA	FT	FTA	0F	DE	Tot	PF	TP	Α	TO	BLK	S	MIN
32	John Floyd *	1	6	0	2	2	2	2	8	10	1	4	0	3	0	3	30
34	Joe Bunn *	5	10	0	0	10	11	5	7	12	3	20	1	2	0	1	29
25	Thad Young *	2	10	0	0	5	6	4	3	7	2	9	1	2	0	2	26
5	Tyrone Brice *	6	13	4	7	4	4	1	2	3	2	20	5	2	0	2	35
12	Phillip Allen *	7	22	5	19	0	0	0	4	4	2	19	4	4	0	4	37
24	Anthony Jones	2	4	0	0	1	2	1	1	2	1	5	2	5	0	2	26
20	Kenny O'Neal	0	1	0	1	0	0	1	0	1	0	0	0	1	0	0	4
11	Brian Seagraves	1	2	0	1	0	0	0	0	0	0	2	1	0	0	1	6
54	Chris Johnson	0	1	0	0	0	0	2	1	3	1	0	0	1	0	0	- 2
42	Monte Key	0	0	0	0	0	1	0	0	0	0	0	0	0	0	0	2
10	Tarik Beasley	0	1	0	1	0	0	0	0	0	0	0	0	0	0	0	1
23	Terry Cooper	0	0	0	0	0	0	1	0	1	0	0	0	0	0	0	1
TEA	M							2	0	2							
Tot	als	24	70	9	31	22	26	19	26	45	12	79	14	20	0	16	200

	% t. FG% hrow%	1st	Half: Half: Half:	4-14	.286		2nd	Half	5-17	38 .34 7 .294 3 .900	1	Gan	10: .3 10: .2 10: .8	290	DEAI REBI		
No	. 1 Arkansas																
		Tot-	-FG	3-P	t			Rei	oun	is							
##	Player	FG	FGA	FG	FGA	FT	FTA	0F	DE	Tot	PF	TP	Α	TO	BLK	s	MI
30	Scotty Thurman	*7	14	3	8	2	2	0	5	5	2	19	9	3	0	0	3
34	Corliss Williamson	•10	13	0	0	4	5	3	4	7	2	24	2	4	2	3	3
15	Dwight Stewart *	3	7	2	4	0	0	1	4	5	2	8	3	0	2	0	- 1
14	Corey Beck *	3	3	0	0	3	3	0	6	6	3	9	6	2	0	5	2
22	Davor Rimac *	3	7	1	5	1	1	0	1	1	3	8	0	0	0	0	1
44	Darnell Robinson	4	6	0	0	0	0	0	3	3	2	8	1	1	0	1	1
31	Roger Crawford	1	3	1	2	0	0	0	1	1	1	3	0	3	0	0	1
12	Clint McDaniel	0	2	0	2	0	0	0	1	1	4	0	1	1	1	1	
33	Lee Wilson	n	Π	n	Λ	n	n	n	Λ	n	Λ	n	Λ	2	Π	1	

iviais	30 00 10 20 12	14 5 25 34 21	34 23 20	3 1220
FG%	1st Half: 18-35 .514	2nd Half: 18-31 .581	Game: .545	DEADBALL
3-Pt. FG%	1st Half: 5-16 .313	2nd Half: 5-12 .417	Game: .357	REBOUNDS
F Throw%	1st Half: 2-3 .667	2nd Half: 10-11 .909	Game: .857	1
Officials: Dick P Technical fouls: Attendance: 13,		Watts		

 Score by Periods
 1st
 2nd
 Total

 No. 16 North Carolina A&T
 39
 40
 79

 No. 1 Arkansas
 43
 51
 94

#### Arkansas 85, Georgetown 73 Midwest Regional > Second Round > March 20, 1994 Myraid Convention Center > Oklahoma City, Okla. Att.: 13,376

	. 9 Georgeto	Tot-	FG	3-P	t			Rel	ound	İs							
##	Player	FG	FGA	FG	FGA	FT	FTA	0F	DE	Tot	PF	TP	Α	TO	BLK	S	MIN
22	Robert Churchwell	*2	7	0	2	3	3	1	4	5	4	7	1	1	0	1	25
52	Don Reid *	1	1	0	0	0	0	1	1	2	2	2	2	2	0	0	11
50	Othella Harrington	* 2	6	0	0	5	6	2	1	3	5	9	0	1	0	1	20
10	Joey Brown *	4	9	2	5	3	7	2	2	4	5	13	5	4	0	0	30
30	George Butler *	4	14	1	2	1	3	0	0	0	3	10	1	3	0	1	31
40	Duane Spencer	2	4	0	0	3	5	3	4	7	1	7	1	6	0	0	23
4	John Jacques	2	6	0	2	3	4	2	0	2	1	7	0	0	1	1	21
12	Eric Micoud	2	3	2	3	0	0	0	2	2	1	6	0	0	0	0	9
34	Lamont Morgan	0	0	0	0	0	0	0	0	0	1	0	0	0	0	0	3
44	Ya Ya Dia	2	4	0	0	1	1	1	1	2	1	5	0	2	0	0	11
11	Irvin Church	3	4	1	2	0	0	0	0	0	2	7	0	0	0	1	- 11
32	Kevin Millen	0	1	0	1	0	0	0	0	0	1	0	0	0	0	0	5
TEA	M							4	1	5							
Tota	als	24	59	6	17	19	29	16	16	32	27	73	10	19	1	5	200
FG%	6 t. FG%		Half: '			1				.30 .33	33		1e: .4 1e: .3		DEAI REBO		

		Tot-	FG	3-P	t			Ret	ound	İs							
##	Player	FG	FGA	FG	FGA	FT	FTA	0F	DE	Tot	PF	TP	Α	TO	BLK	S	MIN
30	Scotty Thurman	*1	4	1	3	5	6	1	0	1	2	8	0	2	0	0	12
34	Corliss Williamson	*8	11	0	0	5	6	1	5	6	2	21	5	5	4	1	37
44	Darnell Robinson *	5	6	0	0	3	3	0	4	4	4	13	2	2	0	0	25
14	Corey Beck *	2	5	0	0	6	9	0	8	8	3	10	2	6	1	1	34
22	Davor Rimac *	0	0	0	0	0	0	0	0	0	0	0	1	2	0	0	10
12	Clint McDaniel	1	2	0	1	4	4	2	1	3	5	6	0	0	0	5	22
40	Elmer Martin	0	0	0	0	0	0	0	0	0	0	0	0	1	0	0	3
15	Dwight Stewart	6	7	4	4	0	1	2	5	7	3	16	2	2	1	1	29
31	Roger Crawford	1	2	0	0	0	1	0	0	0	1	2	2	0	0	1	11
3	Al Dillard	2	3	1	2	0	0	0	0	0	0	5	0	1	0	1	9
24	Ray Biggers	0	0	0	0	0	0	0	0	0	0	0	0	0	1	0	1
33	Lee Wilson	1	4	0	0	2	3	0	1	1	5	4	0	0	0	0	7
TEA	M							1	1	2							
Tot	als	27	44	6	10	25	33	7	25	32	26	85	14	21	7	10	200

F6% 1st Half: 12-22 .545 2nd Half: 15-22 .682 Game 3-Pt. F6% 1st Half: 5-9.556 2nd Half: 11-10.000 Game Throw% 1st Half: 14-16.675 2nd Half: 11-17 .647 Game Officials: Tim Higgins, Dick Paparo, Tom Lopes Technical fouls: Arkansas - McDaniel

 Score by Periods
 1st
 2nd
 Total

 No. 9 Georgetown
 39
 34
 73

 No. 1 Arkansas
 43
 42
 85

#### Arkansas 103, Tulsa 84 Midwest Regional > Sweet 16 > March 25, 1994 Reunion Arena > Dallas, Texas > Att.: 16,297

		Tot-	FG	3-P	t			Ret	ound	İs							
##	Player	FG	FGA	FG	FGA	FT	FTA	0F	DE	Tot	PF	TP	Α	TO	BLK	S	MI
21	Shea Seals *	4	17	2	10	9	9	3	8	11	3	19	6	2	0	2	3
34	Gary Collier *	12	26	6	13	5	5	3	3	6	1	35	1	2	1	0	3
42	J.R. Rollo *	0	3	0	0	0	2	1	0	1	2	0	1	1	1	0	1
11	Alvin Williamson *	2	10	2	8	0	0	0	1	1	2	6	5	1	0	4	3
44	Lou Dawkins *	6	8	0	2	2	5	4	2	6	3	14	3	3	0	2	2
50	Rafael Maldonade	o0	1	0	0	0	0	0	0	0	1	0	0	0	0	2	



90





Front row, L to R: Guy Whitney, Clint McDaniel, Corey Beck, Kareem Reid, Al Dillard, Reggie Merritt, John Engskov. Second row, L to R: Assistant coach Brad Dunn, Landis Williams, Reggie Garrett, Davor Rimac, Corliss Williamson, Darnell Robinson, Scotty Thurman, Lee Wilson, Dwight Stewart, Elmer Martin, assistant coach Mike Anderson. Third row, L to R: Head coach Nolan Richardson, administrative assistant Wayne Stehlik, strength coach Don Decker, Jeremy Rose, Ryan Hogue, Mark Murray, Erick Tangness, Mark Campbell, Tim Ezell, Ben Daggett, assistant coach Nolan Richardson III, trainer Dave England.

24	Keviii Grawer	U	3	U	٥	۷.	2	U	U	U		~	U	U	U	U	0	
14	Jav Malham	0	0	0	0	0	0	0	0	0	0	0	0	0	0	0	1	1 8
TEA	M							4	0	4								1
Tota	als	26	74	10	36	22	27	21	14	35	16	84	20	11	2	12	200	1
FG%	6	1st	Half:	11-3	.306	6	2nd	Half:	: 15-8	88.39	95	Gam	e: .3	51	DEAL	DBA	LL	
3-P	t. FG%	1st	Half:	3-16	.188		2nd	Half:	7-20	.350	)	Gam	e: .2	78	REBO	JUN	IDS	
F TI	hrow%	1st	Half:	4-4 1	.000		2nd	Half:	18-2	23 .78	33	Gam	e: .8	15	2			
No	. 1 Arkansas																	١.
		Tot-	FG	3-P	t			Ret	ounc	İs								
##	Player	FG	FGA	FG	FGA	FT	FTA	0F	DE	Tot	PF	TP	A	TO.	BLK	S	MIN	1
15	Dwight Stewart *	2	3	2	2	2	2	0	4	4	4	8	4	1	0	0	25	1
34	Corliss Williamson	•10	13	0	0	1	1	1	8	9	3	21	2	2	5	2	30	1 4
44	Darnell Robinson 1	* 2	4	0	1	2	4	1	3	4	2	6	2	4	1	2	18	1 2
14	Corey Beck *	4	7	0	1	5	7	2	2	4	4	13	7	2	0	0	31	1 4
30	Scotty Thurman		13	3	5	0	0	0	0	0	1	21	5	1	1	2	29	1 5
12	Clint McDaniel	8	9	3	4	0	0	0	6	6	0	19	2	3	0	0	23	1 3
33	Lee Wilson	4	7	0	0	0	1	1	7	8	1	8	1	2	0	0	14	1 2
22	Davor Rimac	1	3	1	3	2	2	0	0	0	2	5	3	0	0	0	11	1 5
3	Al Dillard	0	2	0	0	0	0	0	0	0	1	0	4	0	0	0	9	1 1
40	Elmer Martin	0	0	0	0	0	0	1	0	1	1	0	0	2	0	0	4	1 2
23	Ken Biley	1	1	0	0	0	0	0	0	0	1	2	1	0	0	0	3	1 1
24	Ray Biggers	0	0	0	0	0	0	0	0	0	1	0	0	1	0	0	3	1 1
TEA								3	0	3								1 2
Tota	als	41	62	9	16	12	17	9	30	39	21	103	31	18	7	6	200	1 4

2nd Half: 21-29 .724

Score by Periods No. 12 Tulsa No. 1 Arkansas

ance: 16.297

#### Arkansas 76, Michigan 68 Midwest Regional > Elite Eight > March 27, 1994 Reunion Arena > Dallas, Texas > Att.: 16,297

		Tot-	FG	3-P	t			Ret	ound	is								
ř	Player	FG	FGA	FG	FGA	FT	FTA		DE	Tot	PF	TP	Α	TO	BLK	S	MIN	
1	Ray Jackson *	6	8	0	0	0	0	2	3	5	4	12	2	3	0	1	33	
4	Jimmy King *	2	7	1	2	0	0	1	4	5	5	5	4	3	1	1	32	
5	Juwan Howard *	11	17	0	0	8	11	5	8	13	3	30	0	1	0	1	37	
	Jalen Rose *	5	19	1	7	2	5	4	4	8	4	13	1	3	0	1	39	
1	Dugan Fife *	1	8	0	6	2	2	1	2	3	1	4	7	3	0	3	37	
	Makhtar Ndiye	0	2	0	1	0	0	1	1	2	2	0	0	2	0	0	8	
0	Oliver Saint-Jean	1	3	1	1	1	2	0	3	3	2	4	0	1	1	1	11	
1	Leon Derricks	0	0	0	0	0	0	0	0	0	0	0	0	0	0	0	2	
1	Bobby Crawford	0	0	0	0	0	0	0	0	0	1	0	0	0	0	0	1	
EΑ	M							2	2	4								
ot	als	26	64	3	17	13	20	16	27	43	22	68	14	16	2	8	200	
	6 t. FG% hrow%	1st i	laif: laif: i	D-5 .			2nd	Half:		31 .45 2 .250 .750		Gan	ne: .4 ne: .1 ne: .6	76	DEAL REBO			
lo #	. 1 Arkansas Player	Tot-l	FG FGA	3-P	t FGA	ET	FTA		ound	ls Tot	DE	TP	A	то	BLK		MIN	
5	Dwight Stewart *		4	1	2	2	4	0	3	3	5	7	2	1	0	0	22	
4	Corliss Williamson		10	ò	0	0	2	2	4	6	1	12	3	3	0	1	40	
4	Darnell Robinson *	6	13	n	0	2	3	3	1	4	2	14	1	1	0	ò	28	
4	Corev Beck *	1	4	0	0	2	2	0	2	,	2	4	5	,	0	2	28	
'n	Scotty Thurman '		13	4	8	2	2	n	2	2	3	20	1	1	n	1	31	
,	Clint McDaniel	3	7	3	6	3	4	ō	7	7	3	12	Ó	1	ō	0	31	
3	Lee Wilson	0	0	0	0	0	0	1	1	2	1	0	0	Ô	1	0	7	
	Al Dillard	2	6	2	5	ō	0	ò	1	1	Ô	6	3	1	Ó	0	7	
2	Davor Rimac	0	ō	0	ō	ō	ō	ō	Ó	ò	ō	ō	ō	1	ō	ō	2	
n	Elmer Martin	0	0	0	0	1	2	0	0	0	0	1	0	0	1	0	3	
4	Ray Biggers	ō	ō	ō	ō	ò	0	ō	ō	ō	ō	ò	ō	ō	Ó	ō	1	
EΑ	M							0	5	5								
ot	als	27	57	10	21	12	19	6	26	32	17	76	15	11	2	4	200	
G%	6	1st i	lalf:	14-31	.467		2nd	Half:	13-2	27 .48	31	Gan	ne: .4	74	DEAL	)B/	<b>LL</b>	
D	ECO/	101	Jolf.	7.12	E02		2nd	Ualf.	2.0	222		Com	#	76	DED		ine	

#### Arkansas 91, Arizona 82 Final Four > Semifinal > April 2, 1994 Charlotte Coliseum > Charlotte, N.C. > Att.: 23,674

		Tot-	-FG	3-P	t			Rel	ound	is							
##	Player	FG	FGA		FGA		FTA	0F	DE	Tot		TP	Α	T0	BLK	S	MIN
22	Ray Owes *	7	15	0	1	2	2	4	8	12	5	16	0	1	0	0	35
44	Reggie Geary *	2	6	0	3	0	0	2	2	4	4	4	6	1	1	4	36
50	Joseph Blair *	4	7	0	0	0	1	6	8	14	3	8	1	2	0	3	36
3	Khalid Reeves *	6	19	0	9	8	9	2	2	4	4	20	4	6	0	0	34
20	Damon Stoudamire	• 5	24	2	13	4	4	3	5	8	4	16	6	3	0	1	37
51	Kevin Flanagan	1	1	0	0	0	0	0	0	0	1	2	0	0	0	0	4
15	Joe McLean	1	1	0	0	0	0	0	0	0	2	2	0	1	0	0	2
33	Corey Williams	5	7	4	6	0	0	2	4	6	0	14	1	1	0	1	12
11	Dylan Rigdon	0	0	0	0	0	0	0	0	0	0	0	0	0	0	0	- 1
10	Jason Richey	0	0	0	0	0	0	0	0	0	0	0	0	0	0	0	- 1
21	Andy Brown	0	0	0	0	0	0	0	0	0	0	0	0	0	0	0	- 1
40	Jarvis Kelley	0	0	0	0	0	0	0	0	0	0	0	0	0	0	0	- 1
TEA	.M							1	1	2							
Tot	als	31	80	6	32	14	16	20	30	50	23	82	18	15	1	9	200
FG			Half:			1				37 .35			ie: .3		DEA		
3-P	t. FG%	1st	Half:	2-16	.125		2nd	Half	4-16	.250	)	Gan	ie: .1	88	REB	JUN	IDS
FΤ	hrow%	1st	Half:	3-3 1	.000		2nd	Half	11-1	13 .84	16	Gam	e: .8	75	1		
	. 1 Arkansas																
NO	. 1 Arkansas	Tot	-FG	3-P	t			Rel	ound	is							
##	Plaver	FG	FGA	FG	FGA	FT	FTA	OF	DE	Tot	PF	TP	Α	TO	BLK	s	MIN
15	Dwight Stewart *	2	5	2	3	1	2	1	4	5	5	7	0	Ö	0	1	23
34	Corliss Williamson	-11	18	0	0	7	9	7	6	13	0	29	5	1	1	2	37
44	Darnell Robinson *	5	9	ō	1	2	3	ò	1	1	2	12	2	3	3	0	26
14	Corev Beck *	2	5	1	1	4	8	1	3	4	4	9	4	6	ō	ō	27
				_	_			_	-	_	_		- 2	- 2	-	_	

FG9	6	1st	Half:	17-3	5 .48	6	2nd	Half	15-3	35 .4	29	Gan	ne: .4	57	DEA	DBA	LL
Tota	als	32	70	7	24	20	32	16	30	46	16	91	19	14	5	4	200
TEA								1	3	4							
22	Davor Rimac	0	1	0	1	0	0	0	1	1	0	0	0	0	0	0	5
33	Lee Wilson	1	2	0	0	0	2	4	0	4	0	2	0	0	0	0	6
3	Al Dillard	2	7	2	7	0	0	0	1	1	0	6	0	2	0	0	12
12	Clint McDaniel	4	10	2	6	2	2	0	5	5	3	12	3	0	0	1	28
30	Scotty Thurman	*5	13	0	5	4	6	2	6	8	2	14	5	2	1	0	36
14	Corey Beck *	2	5	1	1	4	8	1	3	4	4	9	4	6	0	0	27
44	Darnell Robinson *	5	9	0	1	2	3	0	1	1	2	12	2	3	3	0	26
34	COLLES MIIIIGILISOLI	1.1	10	U	U	- 1	9	- 1	U	10	U	23	J			~	01

3-Pt. FG% F Throw%

No. 1 Arkansas

Arkansas 76, Duke 72 Final Four > National Championship Game April 4, 1994

#### Charlotte Coliseum > Charlotte, N.C. > Att.: 23,674

No	. 2 Duke																
		Tot-	-FG	3-P	t			Rei	ounc	İs							
##	Player	FG	FGA	FG	FGA	FT	FTA	0F	DE	Tot	PF	TP	Α	TO	BLK	S	MIN
21	Antonio Lang *	6	9	0	0	3	3	3	2	5	5	15	3	5	1	0	34
33	Grant Hill *	4	11	1	4	3	5	1	13	14	3	12	6	9	3	3	38
44	Cherokee Parks	7	10	0	0	0	1	3	4	7	3	14	0	0	2	0	30
5	Jeff Capel *	6	16	2	6	0	0	1	4	5	3	14	4	6	0	1	35
20	Chris Collins *	4	11	4	8	0	0	0	0	0	1	12	1	1	1	1	34
3	Marty Clark	1	6	0	2	1	2	1	0	1	2	3	3	2	0	0	15
52	Erik Meek	1	2	0	0	0	0	3	4	7	1	2	0	0	0	0	14
TEA	M							2	3	5							
Tot	als	29	65	7	20	7	11	14	30	44	18	72	17	23	7	5	200
FG			Half:							34 .41			ne: .4		DEAL		
	t. FG%		Half:							.455	5		1e: .3		REB	JUN	IDS
FT	hrow%	1st	Half.	1-3	333		2nd	Half	6-8	750		Gan	ie. g	36	1		

		Tot-	FG	3-P	t			Ret	ound	İs							
##	Player	FG	FGA	FG	FGA	FT	FTA	0F	DE	Tot	PF	TP	Α	TO	BLK	S	MIN
23	Ken Biley *	0	0	0	0	0	0	0	0	0	1	0	0	0	0	0	3
34	Corliss Williamson	10	24	0	0	3	5	7	1	8	3	23	3	5	2	2	35
15	Dwight Stewart *	3	11	0	5	0	0	4	5	9	3	6	4	1	0	4	29
14	Corey Beck *	5	11	0	1	5	8	2	8	10	3	15	4	3	0	1	35
30	Scotty Thurman	6	13	3	5	0	0	1	4	5	2	15	1	0	0	1	36
12	Clint McDaniel	2	5	1	3	2	4	0	2	2	2	7	3	1	0	3	32
14	Darnell Robinson	1	5	0	0	0	0	1	1	2	1	2	0	1	0	0	12
3	Al Dillard	1	5	1	4	1	2	1	0	1	1	4	0	0	0	0	8
22	Davor Rimac	0	1	0	0	0	0	0	0	0	0	0	0	0	1	0	5
33	Lee Wilson	2	2	0	0	0	0	1	3	4	1	4	0	1	0	0	5
ΤEΑ	M							2	1	3							
Tota	als	30	77	5	18	11	19	19	25	44	17	76	15	12	3	11	200
	6 t. FG% hrow%	1st	Half: Half: 1 Half: 1	2-5 .	400		2nd	Half:	3-13	39 .35 3 .231	Ī	Gan	ie: .3 ie: .2 ie: .5	78	DEAI REBO		

ARENA

Officials: Jim Burr, Jody Silvester, Ted Valentine Technical fouls: None Attendance: 23,674

No. 2 Duke No. 1 Arkansas

#### 1995

Arkansas 79. Texas Southern 78 Midwest Regional > First Round > March 17, 1995

		Tot	FG	3-P	t			Ret	ound	İs							
##	Player	FG	FGA	FG	FGA	FT	FTA	0F	DE	Tot	PF	TP	Α	TO	BLK	s	MII
25	Anthony Jones *	6	12	4	7	0	0	2	8	10	3	16	0	4	0	1	3
55	Reggie Whittaker *	8	12	0	2	5	7	2	2	4	3	21	0	4	0	0	3
44	Aaron Warren *	1	3	0	0	0	2	2	6	8	4	2	2	2	0	2	2
10	Kevin Granger *	6	14	0	4	2	3	1	2	3	4	14	4	3	0	1	3
	Kevin Adams *	4	13	4	9	1	4	4	4	8	2	13	7	4	0	4	3
35	Marion Ray	0	2	0	0	4	4	2	2	4	2	4	0	0	0	0	13
11	Randy Bolden	2	4	1	3	3	4	1	1	2	0	8	2	3	0	0	1
42	Charles Brotherton	0	0	0	0	0	0	0	0	0	0	0	0	0	0	0	- 1
TEA								2	3	5							
Tot	als	29	65	7	20	7	11	14	30	44	18	72	17	23	7	5	20
FG°			Half: 1							84 .41			1e: .4		DEAL		
	t. FG%	1st	Half: 2	2-9 .:	222		2nd	Half:	5-11	.455	5	Gan	ne: .3	50	REBO		ne.
																JUN	PO
	hrow% . 2 Arkansas		Half: 1				2nd		6-8			Gan	1e: .6	36	1	JUN	
No		1st Tot- FG		3-P			2nd FTA	Ret	ound DE			Gan	ne: .6	36 TO	1 BLK		MII
No	. 2 Arkansas	Tot-	FG	3-P FG 0	t FGA	5		Ret	ounc	ls	<b>PF</b> 5			TO 4		<b>S</b>	MII 2
## 34 30	Player Corliss Williamson Scotty Thurman	Tot- FG •7	FG FGA 11 10	3-P FG 0 3	t FGA 0 9	5	FTA 7 0	Ret OF 1	DE 5	is Tot 6	5	<b>TP</b> 19 11	<b>A</b> 1	<b>TO</b> 4 2	<b>BLK</b> 0	<b>S</b> 1 1	MII 21 21
## 34 30 44	Player Corliss Williamson Scotty Thurman Darnell Robinson *	Tot- FG *7 *4	FG FGA 11 10 5	3-P FG 0 3	t <b>FGA</b> 0 9	5 0 2	FTA 7 0 4	Ret 0F 1 0 2	DOUNG DE 5 1	is Tot 6 1 6	5 4 1	TP 19 11 4	<b>A</b> 1 1 1	<b>TO</b> 4 2 1	<b>BLK</b> 0 0	<b>S</b> 1 1 2	MI 2 2 2 2
## 34 30 44 14	Player Corliss Williamson Scotty Thurman Darnell Robinson * Corey Beck *	Tot- FG *7 *4 1	FG FGA 11 10 5	3-P FG 0 3 0 2	t FGA 0 9 2 2	5 0 2 2	FTA 7 0 4 4	Ret 0F 1 0 2	5 1 4	Is Tot 6 1 6 4	5 4 1 4	TP 19 11 4 8	<b>A</b> 1 1 2	<b>TO</b> 4 2 1 2	<b>BLK</b> 0 0 1	<b>S</b> 1 1 2 2	MII 21 21 21 31
## 34 30 44 14	Player Corliss Williamson Scotty Thurman Darnell Robinson * Corey Beck * Clint McDaniel *	Tot- FG *7 *4 1 2	FG FGA 11 10 5 5 9	3-P FG 0 3 0 2	FGA 0 9 2 2	5 0 2 2	FTA 7 0 4 4 1	Ret 0F 1 0 2 0	5 1 4 4	Is Tot 6 1 6 4 5	5 4 1 4 3	TP 19 11 4 8	A 1 1 1 2 1	TO 4 2 1 2 3	<b>BLK</b> 0 0 1 0 0	<b>S</b> 1 1 2 2 2	MIII 21 21 21 31
## 34 30 44 14 12 22	Player Corliss Williamson Scotty Thurman Darnell Robinson * Corey Beck * Clint McDaniel * Davor Rimac	Tot- FG *7 *4 1 2 3	FG FGA 11 10 5 5 9 2	3-P FG 0 3 0 2	FGA 0 9 2 2 5	5 0 2 2 1	FTA 7 0 4 4 1 0	Ret 0F 1 0 2 0 1	5 1 4 4 4	Is Tot 6 1 6 4 5 1	5 4 1 4 3 0	TP 19 11 4 8 8	A 1 1 2 1 0	TO 4 2 1 2 3 0	BLK 0 0 1 0 0	<b>S</b> 1 1 2 2 2 0	MII 21 21 21 33
## 34 30 44 14 12 22 23	Player Corliss Williamson Scotty Thurman Darnell Robinson * Corey Beck * Clint McDaniel * Davor Rimac Reggie Garrett	Tot- FG *7 *4 1 2 3 1	FG FGA 11 10 5 5 9 2 3	3-P FG 0 3 0 2 1 0	t FGA 0 9 2 2 5 1 1	5 0 2 2 1 0	FTA 7 0 4 4 1 0 0 0	Ret 0F 1 0 2 0 1 0	5 1 4 4 4 1	Is Tot 6 1 6 4 5 1 0	5 4 1 4 3 0 2	TP 19 11 4 8 8 2 4	A 1 1 2 1 0 3	TO 4 2 1 2 3 0 0	BLK 0 0 1 0 0 0	\$ 1 1 2 2 2 0 1	MIII 21 21 33 34
## 34 30 44 12 22 23 33	Player Corliss Williamson Scotty Thurman Darnell Robinson * Corey Beck * Clint McDaniel * Davor Rimac Reggie Garrett Lee Wilson	Tot- FG *7 *4 1 2 3 1 2	FG FGA 11 10 5 5 9 2 3 0	3-P FG 0 3 0 2 1 0 0	FGA 0 9 2 2 5 1 1	5 0 2 2 1 0	FTA 7 0 4 4 1 0 0 1	Ret 0F 1 0 2 0 1 0 0 0	5 1 4 4 4 1 0	Is Tot 6 1 6 4 5 1 0 0	5 4 1 4 3 0 2	TP 19 11 4 8 8 2 4 0	A 1 1 2 1 0 3 0	TO 4 2 1 2 3 0 0 1	BLK 0 0 1 0 0 0	\$ 1 1 2 2 2 0 1 0	Mili 21 21 33 34
## 34 30 44 12 22 23 33 15	Player Corliss Williamson Scotty Thurman Damell Robinson* Corey Beck * Clint McDaniel * Davor Rimac Reggie Garrett Lee Wilson Dwight Stewart	Tot- FG *7 *4 1 2 3 1 2 0 7	FG FGA 11 10 5 5 9 2 3 0 10	3-P FG 0 3 0 2 1 0 0 7	FGA 0 9 2 2 5 1 1 0	5 0 2 2 1 0 0	FTA 7 0 4 4 1 0 0 1 0 0	Ret OF 1 0 2 0 1 0 0 0	5 1 4 4 4 1 0 0	1s Tot 6 1 6 4 5 1 0 0 3	5 4 1 4 3 0 2 0 2	TP 19 11 4 8 8 2 4 0 21	A 1 1 2 1 0 3 0 0	TO 4 2 1 2 3 0 0 1 1 1	BLK 0 0 1 0 0 0 0	\$ 1 1 2 2 2 0 1 0 1	MIII 21 21 33 34
## 34 30 44 14 12 22 23 33 15 3	Player Corliss Williamson Damell Robinson * Corey Beck * Clint McDaniel * Davor Rimac Reggie Garrett Lee Wilson Dwight Stewart Al Dillard	Tot- FG *7 *4 1 2 3 1 2 0 7 0	FG FGA 11 10 5 5 9 2 3 0 10 4	3-P FG 0 3 0 2 1 0 0 7	FGA 0 9 2 2 5 1 1 0 10 3	5 0 2 2 1 0 0 0	FTA 7 0 4 4 1 0 0 1 0 0 0	Ret 0F 1 0 2 0 1 0 0 0	5 1 4 4 1 0 0 2	Is Tot 6 1 6 4 5 1 0 0 3 1	5 4 1 4 3 0 2 0 2	TP 19 11 4 8 8 2 4 0 21 0	A 1 1 2 1 0 3 0 0 3	TO 4 2 1 2 3 0 0 1 1 1 1	BLK 0 0 1 0 0 0 0 0	\$ 1 1 2 2 2 0 1 0 1 0	MIII 21 21 33 34
## 34 30 44 12 22 23 33 15 3 40	Player Corliss Williamson Scotty Thurman Darnell Robinson * Corey Beck * Clint McDaniel * Davor Rimac Reggie Garrett Lee Wilson Dwight Stewart Al Dillard Elmer Martin	Tot- FG *7 *4 1 2 3 1 2 0 7	FG FGA 11 10 5 5 9 2 3 0 10	3-P FG 0 3 0 2 1 0 0 7	FGA 0 9 2 2 5 1 1 0	5 0 2 2 1 0 0	FTA 7 0 4 4 1 0 0 1 0 0	Ret 0F 1 0 2 0 1 0 0 0 1 0	DE 5 1 4 4 4 1 0 0 2 0 2	is Tot 6 1 6 4 5 1 0 0 3 1 2	5 4 1 4 3 0 2 0 2	TP 19 11 4 8 8 2 4 0 21	A 1 1 2 1 0 3 0 0	TO 4 2 1 2 3 0 0 1 1 1	BLK 0 0 1 0 0 0 0	\$ 1 1 2 2 2 0 1 0 1	MIII 21 21 33 34
## 34 30 44 12 22 23 33 15 3	Player Corliss Williamson Scotty Thurman Damell Robinson * Corey Beck * Clint McDaniel * Davor Rimac Reggie Garrett Lee Wilson Dwight Stewart Al Dillard Elmer Martin M	Tot- FG *7 *4 1 2 3 1 2 0 7 0	FG FGA 11 10 5 5 9 2 3 0 10 4	3-P FG 0 3 0 2 1 0 0 7	FGA 0 9 2 2 5 1 1 0 10 3	5 0 2 2 1 0 0 0	FTA 7 0 4 4 1 0 0 1 0 0 0	Ret 0F 1 0 2 0 1 0 0 0	5 1 4 4 1 0 0 2	Is Tot 6 1 6 4 5 1 0 0 3 1	5 4 1 4 3 0 2 0 2	TP 19 11 4 8 8 2 4 0 21 0	A 1 1 2 1 0 3 0 0 3	TO 4 2 1 2 3 0 0 1 1 1 1	BLK 0 0 1 0 0 0 0 0	\$ 1 1 2 2 2 0 1 0 1 0 1	MIII 21 21 33 34
## 34 30 44 12 22 33 33 15 3 40 TEA	Player Cortiss Williamson Scotty Thurman Darnell Robinson* Corey Beck * Clint McDaniel * Davor Rimac Reggie Garrett Lee Wilson Dwight Stewart Al Dillard Elmer Martin M als	Tot- FG *7 *4 1 2 3 1 2 0 7 0 1	FG FGA 11 10 5 5 9 2 3 0 10 4 1	3-P FG 0 3 0 2 1 0 0 0 7 0 0	FGA 0 9 2 2 5 1 1 0 10 3 0 33	5 0 2 2 1 0 0 0 0 0	FTA 7 0 4 4 1 1 0 0 1 0 0 0 0 17	Reti OF 1 0 2 0 1 0 0 0 1 1 0 2 8	5 1 4 4 4 1 0 0 2 0 2 1 24	5 Tot 6 1 6 4 5 1 0 0 3 1 2 3 32	5 4 1 4 3 0 2 0 2 0 2 2 2	TP 19 11 4 8 8 2 4 0 21 0 2	A 1 1 1 2 1 0 3 0 0 0 3 1 1 13	TO 4 2 1 2 3 0 0 1 1 1 1 0 T5	BLK 0 0 1 0 0 0 0 0 0 0	\$ 1 1 2 2 2 0 1 0 1 0 1 11	Mili 21 21 33 34 1
## 34 30 44 12 22 23 33 15 3 40 TEA Tot	Player Cortiss Williamson Scotty Thurman Darnell Robinson* Corey Beck * Clint McDaniel * Davor Rimac Reggie Garrett Lee Wilson Dwight Stewart Al Dillard Elmer Martin M als	Tot- FG *7 *4 1 2 3 1 2 0 7 0 1 28 1st	FG FGA 11 10 5 5 9 2 3 0 10 4 1	3-PFG 0 3 0 2 1 0 0 7 0 0 13	FGA 0 9 2 2 5 1 1 0 10 3 0	5 0 2 2 1 0 0 0 0 0	FTA 7 0 4 4 1 1 0 0 1 0 0 0 17 2nd	Ret 0F 1 0 2 0 1 0 0 0 1 1 0 2 8 8 Half:	DE 5 1 4 4 4 1 0 0 2 0 2 1 24 : 12-2	5 Tot 6 1 6 4 5 1 0 0 3 1 2 3	5 4 1 4 3 0 2 0 2 0 2 0 2 2 3	TP 19 11 4 8 8 2 4 0 21 0 2	A 1 1 1 2 1 0 3 0 0 0 3 1	TO 4 2 1 2 3 0 0 1 1 1 0 0 15	BLK 0 0 1 0 0 0 0 0 0	\$ 1 1 2 2 2 0 1 0 1 0 1 11 DBA	MII 2 2 2 3 3 3 2 2 1 20 LL

Attendance: 15,375

Score by Periods

#### Arkansas 96. Syracuse 94 (OT) Midwest Regional > Second Round > March 19, 1995 Frank Erwin Center > Austin, Texas > Att.: 15,375

No. 7 Syracuse	•															
	Tot-		3-P1	t				ound	İs							
## Player	FG	FGA	FG	FGA		FTA	0F	DE	Tot		TP	Α	TO	BLK	S	MIN
44 John Wallace *	9	12	1	1	10	16	5	4	9	3	29	5	4	0	3	43
5 Luc Jackson *	7	14	4	9	3	3	2	4	6	4	21	2	3	2	2	44
4 Otis Hill *	1	3	0	0	2	3	1	5	6	4	4	0	0	1	0	21
15 Mike Lloyd *	3	10	1	3	3	8	3	4	7	4	10	6	3	0	1	40
21 Lawrence Moten		18	5	8	4	5	1	2	3	2	27	2	6	0	1	41
32 J.B. Reafsnyder	1	3	0	0	1	2	2	3	5	1	3	0	2	0	0	24
30 Todd Burgan	0	0	0	0	0	0	0	0	0	0	0	0	1	0	0	2
3 Lazarus Sims	0	0	0	0	0	0	1	1	2	0	0	4	2	0	0	10
TEAM							1	1	2							
Totals	30	60	11	21	23	37	16	24	40	18	94	19	22	3	7	225
FG% 3-Pt. FG% F Throw%	1st	Half: ' Half: ! Half: !	5-10	.500	ı	2nd	Half:	6-9	27 .59 .667 21 .66	-	Gan	ie: .50 ie: .52 ie: .62	24	DEAD REBO		
No. 2 Arkansas																
	Tot-		3-P1													
								ound								
## Player	FG	FGA	FG	FGA		FTA	OF	DE	Tot		TP	A	TO	BLK		MIN
34 Corliss Williamso	<b>FG</b>	FGA 20	<b>FG</b>	FGA 0	3	4	<b>OF</b> 5	DE 5	Tot 10	5	25	2	2	0	2	32
34 Corliss Williamso 30 Scotty Thurman	FG n *11 n *10	FGA 20 16	<b>FG</b> 0 5	<b>FGA</b> 0 8	3	4	<b>OF</b> 5 2	<b>DE</b> 5	<b>Tot</b> 10 5	5	25 27	2	2	0	2	32 40
34 Corliss Williamso 30 Scotty Thurmar 40 Elmer Martin *	FG n *11 n *10 0	FGA 20 16 2	FG 0 5	<b>FGA</b> 0 8 0	3 2 0	4 4 0	<b>OF</b> 5 2 1	<b>DE</b> 5 3 0	<b>Tot</b> 10 5 1	5 2 0	25 27 0	2 5 0	2 1 0	0 0 1	1 0	32 40 5
34 Corliss Williamso 30 Scotty Thurmar 40 Elmer Martin * 14 Corey Beck *	FG n *11 n *10 0 2	FGA 20 16 2	FG 0 5 0	FGA 0 8 0	3 2 0 2	4 4 0 2	<b>OF</b> 5 2 1 1	<b>DE</b> 5 3 0 0	Tot 10 5 1	5 2 0 3	25 27 0 7	2 5 0 4	2 1 0 5	0 0 1	2 1 0 2	32 40 5 38
34 Corliss Williamso 30 Scotty Thurmar 40 Elmer Martin * 14 Corey Beck * 12 Clint McDaniel	FG n *11 n *10 0 2	FGA 20 16 2 3 5	FG 0 5 0 1	FGA 0 8 0 1 4	3 2 0 2 6	4 4 0 2 6	0F 5 2 1 1	<b>DE</b> 5 3 0 0 3	Tot 10 5 1 1	5 2 0 3 5	25 27 0 7 9	2 5 0 4 2	2 1 0 5 3	0 0 1 0	2 1 0 2 1	32 40 5 38 26
34 Corliss Williamso 30 Scotty Thurmar 40 Elmer Martin * 14 Corey Beck * 12 Clint McDaniel 44 Darnell Robinso	FG n *11 n *10 0 2 * 1	FGA 20 16 2 3 5 4	FG 0 5 0 1 1 0	FGA 0 8 0 1 4 0	3 2 0 2 6 1	4 4 0 2 6	0F 5 2 1 1 1	DE 5 3 0 0 3	Tot 10 5 1 1 4 2	5 2 0 3 5	25 27 0 7 9	2 5 0 4 2	2 1 0 5 3	0 0 1 0 0 0	2 1 0 2 1	32 40 5 38 26 16
34 Corliss Williamso 30 Scotty Thurmar 40 Elmer Martin * 14 Corey Beck * 12 Clint McDaniel 44 Darnell Robinso 23 Reggie Garrett	FG n *11 n *10 0 2 * 1 on 1	FGA 20 16 2 3 5 4 0	FG 0 5 0 1 1 0 0 0	FGA 0 8 0 1 4 0	3 2 0 2 6 1	4 4 0 2 6 2	0F 5 2 1 1 1 1 0	DE 5 3 0 0 3 1 1	Tot 10 5 1 1 4 2	5 2 0 3 5 2	25 27 0 7 9 3	2 5 0 4 2 2	2 1 0 5 3 1	0 0 1 0 0 0	2 1 0 2 1 1 0	32 40 5 38 26 16 8
34 Corliss Williamso 30 Scotty Thurmar 40 Elmer Martin * 14 Corey Beck * 12 Clint McDaniel 44 Darnell Robinso 23 Reggie Garrett 22 Davor Rimac	FG n *11 n *10 0 2 * 1 on 1 0 0 0	FGA 20 16 2 3 5 4 0 2	FG 0 5 0 1 1 0 0 0 0	FGA 0 8 0 1 4 0 0 2	3 2 0 2 6 1 0	4 4 0 2 6 2 0	0F 5 2 1 1 1 1 0	DE 5 3 0 0 3 1 1 2	Tot 10 5 1 1 4 2 1 2	5 2 0 3 5 2 0	25 27 0 7 9 3 0	2 5 0 4 2 2 0	2 1 0 5 3 1 1	0 0 1 0 0 0 0	2 1 0 2 1 1 0 0	32 40 5 38 26 16 8
34 Corliss Williamso 30 Scotty Thurmar 40 Elmer Martin * 14 Corey Beck * 12 Clint McDaniel 44 Darnell Robinso 23 Reggie Garrett 22 Davor Rimac 15 Dwight Stewart	FG n *11 n *10 0 2 * 1 on 1 0 0 0 1	FGA 20 16 2 3 5 4 0 2 3	FG 0 5 0 1 1 0 0 0 0 0	FGA 0 8 0 1 4 0 0 2	3 2 0 2 6 1 0 0	4 4 0 2 6 2 0 0	0F 5 2 1 1 1 0 0	DE 5 3 0 0 3 1 1 2 3	Tot 10 5 1 1 4 2 1 2 3	5 2 0 3 5 2 0 0 5	25 27 0 7 9 3 0 0	2 5 0 4 2 2 0 1	2 1 0 5 3 1 1 0	0 0 1 0 0 0 0 0	2 1 0 2 1 1 0 0 0	32 40 5 38 26 16 8 12 14
34 Corliss Williamso 30 Scotty Thurmar 40 Elmer Martin 41 Corey Beck 12 Clint McDaniel 44 Darnell Robinso 23 Reggie Garrett 22 Davor Rimac 55 Dwight Stewart 3 Al Dillard	FG n *11 n *10 0 2 * 1 0 0 1 0 0 1 2	FGA 20 16 2 3 5 4 0 2 3 4	FG 0 5 0 1 1 0 0 0 1 1	FGA 0 8 0 1 4 0 0 2 1 3	3 2 0 2 6 1 0 0	4 4 0 2 6 2 0 0	OF 5 2 1 1 1 1 0 0 0 0 0	DE 5 3 0 0 3 1 1 2 3 1	Tot 10 5 1 1 4 2 1 2 3	5 2 0 3 5 2 0 0 5	25 27 0 7 9 3 0 0 2	2 5 0 4 2 2 0 1 0	2 1 0 5 3 1 1 0 2	0 0 1 0 0 0 0 0	2 1 0 2 1 1 0 0 0 0	32 40 5 38 26 16 8 12 14 8
34 Corliss Williamso 30 Scotty Thurmar 41 Elmer Martin * 42 Corey Beck * 43 Colint McDaniel 44 Darnell Robinst 23 Reggie Garrett 22 Davor Rimac 15 Dwight Stewart 33 Lee Wilson	FG n *11 n *10 0 2 * 1 on 1 0 0 0 1	FGA 20 16 2 3 5 4 0 2 3	FG 0 5 0 1 1 0 0 0 0 0	FGA 0 8 0 1 4 0 0 2	3 2 0 2 6 1 0 0	4 4 0 2 6 2 0 0	OF 5 2 1 1 1 0 0 0 0 2	DE 5 3 0 0 3 1 1 2 3 1 3	Tot 10 5 1 1 4 2 1 2 3 1 5	5 2 0 3 5 2 0 0 5	25 27 0 7 9 3 0 0	2 5 0 4 2 2 0 1	2 1 0 5 3 1 1 0	0 0 1 0 0 0 0 0	2 1 0 2 1 1 0 0 0	32 40 5 38 26 16 8 12 14
34 Corliss Williamso 30 Scotty Thurmar 40 Elmer Martin * 14 Corey Beck * 12 Clint McDaniel 44 Darnell Robinso 23 Reggie Garrett 22 Davor Rimac 15 Dwight Stewart 3 Al Dillard 33 Lee Wilson TEAM	FG n *11 1 *10 0 2 * 1 0 0 0 0 1 2 7	FGA 20 16 2 3 5 4 0 2 3 4 9	FG 0 5 0 1 1 0 0 0 0 1 0 0	FGA 0 8 0 1 4 0 0 2 1 3 0	3 2 0 2 6 1 0 0 0 4	4 4 0 2 6 2 0 0 1	OF 5 2 1 1 1 1 0 0 0 0 0 2 0	DE 5 3 0 0 3 1 1 2 3 1 3	Tot 10 5 1 1 4 2 1 2 3 1 5 0	5 2 0 3 5 2 0 0 5 0 4	25 27 0 7 9 3 0 0 2 5	2 5 0 4 2 2 0 1 0	2 1 0 5 3 1 1 0 2 1	0 0 1 0 0 0 0 0 0	2 1 0 2 1 1 0 0 0 0	32 40 5 38 26 16 8 12 14 8 26
34 Corliss Williamso 30 Scotty Thurmar 41 Elmer Martin * 42 Corey Beck * 43 Colint McDaniel 44 Darnell Robinst 23 Reggie Garrett 22 Davor Rimac 15 Dwight Stewart 33 Lee Wilson	FG n *11 n *10 0 2 * 1 0 0 1 0 0 1 2	FGA 20 16 2 3 5 4 0 2 3 4	FG 0 5 0 1 1 0 0 0 1 1	FGA 0 8 0 1 4 0 0 2 1 3	3 2 0 2 6 1 0 0	4 4 0 2 6 2 0 0	OF 5 2 1 1 1 0 0 0 0 2	DE 5 3 0 0 3 1 1 2 3 1 3	Tot 10 5 1 1 4 2 1 2 3 1 5	5 2 0 3 5 2 0 0 5	25 27 0 7 9 3 0 0 2	2 5 0 4 2 2 0 1 0	2 1 0 5 3 1 1 0 2	0 0 1 0 0 0 0 0	2 1 0 2 1 1 0 0 0 0	32 40 5 38 26 16 8 12 14 8

Officials: Timothy Higgins, William Kennedy, Bob Donato Jr. Technical fouls: Syracuse - Bench Attendance: 15,375

# Arkansas 96, Memphis 91 (OT) Midwest Regional > Sweet 16 > March 24, 1995 Kemper Arena > Kansas City, Mo. > Att.: 16,153

		Tot-	FG	3-P	t			Rei	ound	is							
##	Player	FG	FGA	FG	FGA	FT	FTA	OF	DE	Tot	PF	TP	A	TO.	BLK	S	MIN
23	Michael Wilson *	5	7	0	0	1	1	2	5	7	2	11	1	3	0	0	23
45	Cedric Henderson *	5	17	2	6	2	2	2	4	6	3	14	2	1	3	3	41
55	Lorenzen Wright *	6	11	0	0	0	1	6	8	14	4	12	2	3	1	0	42
00	Chris Garner *	2	4	1	1	0	1	1	4	5	5	5	8	6	0	3	38
11	Mingo Johnson *	10	18	5	9	7	10	1	1	2	4	32	5	1	0	2	33
42	David Vaughn	2	7	0	0	3	5	0	9	9	2	7	0	3	0	0	29
3	Justin Wimmer	3	7	1	5	0	0	0	1	1	3	7	1	0	0	0	13
20	Rodney Newsom	0	3	0	1	0	0	1	1	2	1	0	0	0	0	0	4
12	Leon Mitchell	0	0	0	0	0	0	0	0	0	0	0	0	0	0	0	- 1
15	Marcus Nolan	1	1	1	1	0	0	0	0	0	0	3	0	0	0	0	- 1
TEA	M							1	1	2							
Tot	als	34	75	10	23	13	20	14	34	48	24	91	19	17	4	8	225
FG°			Half:			,				88 .60			1e: .4		DEAL		
	t. FG%	ıst	Half:	<b>4-10</b>	.400		2nd	nalt	b-13	.462	2	Gan	1e: .4	35	REB	JUN	In2

F	Throw%	1st	Half:	B-11	.727		2nd	Half	: 5-9	.556		Gan	1e: .6	50	1
N	o. 2 Arkansas														
		Tot-	FG	3-P	t			Rel	ounc	İs					
#1	Player	FG	FGA	FG	FGA	FT	FTA	0F	DE	Tot	PF	TP	Α	TO	BLK
30	Scotty Thurman	*5	12	4	5	3	4	0	2	2	2	17	4	0	0

		I OT	·Hi	3-P	τ			Kei	oun	18							
##	Player	FG	FGA	FG	FGA	FT	FTA	0F	DE	Tot	PF	TP	Α	TO.	BLK	S	MII
30	Scotty Thurman '	5	12	4	5	3	4	0	2	2	2	17	4	0	0	0	3
34	Corliss Williamson *	10	16	0	0	7	9	4	9	13	4	27	3	3	0	2	4
40	Elmer Martin *	1	2	0	1	0	0	1	2	3	0	2	1	1	0	1	
12	Clint McDaniel *	2	6	1	5	2	4	2	2	4	4	7	3	5	0	4	3
14	Corey Beck *	2	5	2	2	2	4	1	4	5	4	8	4	1	0	2	3
3	Al Dillard	6	12	4	8	3	4	0	4	4	1	19	0	3	0	2	- 11
15	Dwight Stewart	2	6	0	3	2	4	1	4	5	2	6	3	1	1	1	3
22	Davor Rimac	1	3	1	3	0	0	0	2	2	0	3	1	1	0	1	1
33	Lee Wilson	2	5	0	0	3	6	2	1	3	1	7	0	0	0	1	- 1
44	Darnell Robinson	0	1	0	0	0	0	0	0	0	2	0	0	0	0	0	
23	Reggie Garrett	0	0	0	0	0	0	0	0	0	0	0	0	1	0	0	
TE/	MA							0	3	3							
Tot	als	31	68	12	27	22	35	11	33	44	20	96	19	16	1	14	122
FG <sup>c</sup> 3-P	% t. FG%	1st	Half:	5-8 .	625	1				36 .4° 9 .361			1e: .4 1e: .4		DEAI REB		
FT	hrow%	1st	Half:	6-11	.545		2nd	Half	16-2	24 .60	57	Gan	ne: .6	29	5		

Attendance: 16.153

Score by Periods 2nd OT Total No. 6 Memphis No. 2 Arkansas 49 8 91 40 13 96

No. 4 Virginia

#### Arkansas 68, Virginia 61 Midwest Regional > Elite Eight > March 26, 1995 Kemper Arena > Kansas City, Mo. > Att.: 15,622

	-	Tot-	FG	3-P	t			Ret	ound	İs							
##	Player	FG	FGA	FG	FGA	FT	FTA	0F	DE	Tot	PF	TP	Α	TO.	BLK	S	MIN
22	Jason Williford *	0	3	0	1	4	8	2	6	8	5	4	4	3	0	0	32
4	Junior Burrough *	6	14	1	1	9	11	8	8	16	3	22	1	1	0	0	39
30	Chris Alexander *	0	2	0	0	0	0	3	3	6	3	0	0	3	0	0	23
5	Curtis Staples *	6	15	4	10	0	0	1	3	4	4	16	2	0	0	0	38
21	Harold Deane *	4	16	1	9	3	7	0	2	2	2	12	2	6	0	0	38
24	Yuri Barnes	0	1	0	0	1	2	0	0	0	2	1	0	1	0	0	10
13	Jamal Robinson	3	5	0	0	0	0	2	1	3	3	6	0	0	1	0	16
25	Norman Nolan	0	0	0	0	0	0	0	0	0	0	0	0	0	0	0	3
32	Percy Ellsworth	0	0	0	0	0	0	0	0	0	0	0	0	0	0	0	- 1
TEA	M							2	0	2							
Tota	als	19	56	6	21	17	28	18	23	41	22	61	9	14	1	0	200
FG%	6	1st	Half: 7	7-24	.292		2nd	Half:	12-8	32 .37	75	Gan	ie: .3	39	DEAL	DB/	<b>LL</b>
3-P	t. FG%	1st	Half: 1	1-5 .	200		2nd	Half:	5-16	.313	3	Gam	ie: .2	86	REB(	OUN	IDS
F TI	row%	1st	Half: 1	10-14	1.714	ı	2nd	Half:	7-14	.500	1	Gam	ne: .6	07	1		

FT	hrow%	1st	Half:	10-14	.714	1	2nd	Half	7-14	.500	)	Gan	1e: .6	607	1		
No	. 2 Arkansas																
		Tot-	FG	3-P	t			Rei	ounc	İs							
##	Player	FG	FGA	FG	FGA	FT	FTA	0F	DE	Tot	PF	TP	Α	TO	BLK	S	MIN
30	Scotty Thurman	*7	16	2	6	1	2	3	5	8	1	17	1	2	0	2	33

##	Player	FG	FGA	FG	FGA	FT	FTA	0F	DE	Tot	PF	TP	Α	TO.	BLK	S	MIN
30	Scotty Thurman '	7	16	2	6	1	2	3	5	8	1	17	1	2	0	2	33
40	Elmer Martin *	0	2	0	2	0	0	0	1	1	2	0	0	0	1	0	8
34	Corliss Williamson	-8	13	0	0	5	6	2	7	9	3	21	3	3	0	2	35
12	Clint McDaniel *	1	2	0	1	2	2	0	1	1	3	4	1	1	0	2	29
14	Corey Beck *	1	5	0	2	5	6	4	2	6	4	7	3	2	0	2	30
15	Dwight Stewart	1	7	1	6	2	2	1	5	6	3	5	1	1	1	0	17
3	Al Dillard	1	5	0	2	1	1	2	1	3	1	3	2	1	0	1	12
44	Darnell Robinson	0	1	0	1	0	0	0	3	3	1	0	0	0	0	0	9
22	Davor Rimac	2	4	2	4	0	0	0	0	0	1	6	1	1	0	0	15
33	Lee Wilson	2	2	0	0	1	2	1	3	4	2	5	1	0	1	0	10
23	Reggie Garrett	0	1	0	0	0	0	0	0	0	0	0	0	0	0	0	2

TEAM Totals	23	58	5	24	17	21		1 <b>29</b>	-	22	68	13	11	3	9	20
FG%	1st	Half:	11-2	9 .37	9	2nd	Half	12-	29 .4	14	Gan	ne: .3	97	DE	ADB/	ALL
3-Pt. FG%	1st	Half:	2-12	.167		2nd	Half	3-12	2 .25	0	Gan	ne: .2	08	REI	30U!	IDS
F Throw%	1st	Half:	3-3	1.000		2nd	Half	14-	18 .7	78	Gan	ne: .8	10	2		

Officials: Charles Range, John Cahill, Mark Reischling Technical fouls: None Attendance: 15,622

Score by Periods

No	. 2 North Car	olin Tot-		3-P				Dok	ound	lo.							
##	Player	FG	FGA		FGA	FT	FTA		DE	Tot	PF	TP	A	TO	BLK	s	м
42	Jerry Stackhouse *	4	7	3	3	7	10	4	2	6	2	18	2	1	0	0	- 1
24	Dante Callabria *	1	10	0	7	0	0	1	4	5	1	2	9	1	1	2	
30	Rasheed Wallace *	4	6	0	0	2	4	3	7	10	4	10	0	4	4	0	
21	Donald Williams <sup>4</sup>	* 7	19	5	12	0	0	0	6	6	1	19	1	2	0	1	
5	Jeff McInnis *	3	9	2	5	5	6	1	6	7	4	13	3	2	0	0	
3	Pat Sullivan	1	2	0	0	2	4	0	0	0	0	4	0	2	0	0	
45	Serge Zwikker	0	1	0	0	0	0	0	2	2	1	0	0	0	0	0	
22	Pearce Landry	1	2	0	1	0	0	0	1	1	0	2	0	2	0	0	
15	S. Williams	0	0	0	0	0	0	0	1	1	0	0	0	1	0	0	
TEA	M							2	0	2							
Tota	als	19	56	6	21	17	28	18	23	41	22	61	9	14	1	0	2
3-P REB	DBALL t. FG% OUNDS		Half: (							.250			Gan	ie: .3			
3-P	t. FG%		Half: (							6 .250 20 .70			Gan		57 ne: .66	7	
3-P REB F TI	t. FG% OUNDS hrow%	1st	Half: 2	2-4 .	500			Half:	14-2	20 .70			Gan			7	
3-P REE F TI	t. FG% OUNDS Irow% 6	1st	Half: 2	2-4 . 3-P	500 t		2nd	Half:	14-2	20 .70 Is	00	-		Gan	ne: .66		
3-P REB F TI No	t. FG% OUNDS trow% 6 . 2 Arkansas Player	1st Tot-	Half: 2 FG FGA	2-4 . 3-P FG	500 t FGA		2nd FTA	Half: Ret OF	14-2	20 .70 Is	)0 PF	TP C	A	Gan TO	ne: .66	s	
3-P REB F TI No ## 30	t. FG% OUNDS Frow% 6 . 2 Arkansas Player Scotty Thurman	1st Tot- FG *2	Half: 1	2-4 . 3-P FG 2	500 t FGA 9	0	2nd FTA	Half: Ret OF	14-2 ound DE 5	20 .70 Is Tot 5	)0 PF 3	6	<b>A</b> 3	<b>Gan TO</b> 2	BLK 0	<b>S</b> 2	
3-P REB F TI No ## 30 34	t. FG% OUNDS Frow% 6  . 2 Arkansas Player Scotty Thurman Corliss Williamson	Tot- FG *2	FG FGA 10	3-P FG 2	500 t FGA 9	0	2nd  FTA 0 1	Ret OF 0 5	14-2 10und DE 5	20 .70 Is Tot 5	PF 3 4	6 21	<b>A</b> 3 1	<b>Gan TO</b> 2 1	BLK 0 1	<b>S</b> 2 2	
3-P REB F TI No ## 30 34 40	t. FG% OUNDS Frow% 6 . 2 Arkansas Player Scotty Thurman Corliss Williamson Elmer Martin *	1st Tot- FG *2 *10	FG FGA 10 17 1	3-P FG 2 0	500 t FGA 9 0	0 1 0	2nd  FTA 0 1 0	Ret OF 0 5	14-2 ound DE 5 5	20 .70 Is Tot 5 10	PF 3 4 0	6 21 3	<b>A</b> 3 1 1	<b>Gan TO</b> 2 1 0	BLK 0 1 0	<b>S</b> 2 2 0	
3-P REE F TI No ## 30 34 40 12	t. FG% IOUNDS ITOW% 6 . 2 Arkansas Player Scotty Thurman Corliss Williamson Elmer Martin * Clint McDaniel *	1st Tot- FG *2 *10 1	FG FGA 10 17 1 7	3-P FG 2 0 1	500 t FGA 9 0 1 5	0 1 0 4	2nd FTA 0 1 0 4	Ret OF 0 5 1	14-2 00und DE 5 5 0	20 .70 Is Tot 5 10 1	PF 3 4 0 3	6 21 3 13	<b>A</b> 3 1 2	<b>Gam TO</b> 2 1 0 1	BLK 0 1 0	<b>S</b> 2 2 0 1	
3-P REE F TI No 30 34 40 12 14	L. F6% OUNDS hrow% 6 . 2 Arkansas Player Scotty Thurman Corliss Williamson Elmer Martin * Clint McDaniel * Corey Beek *	1st Tot- FG *2 *10	FG FGA 10 17 1 7 9	3-P FG 2 0 1 3	500 t FGA 9 0	0 1 0 4 0	2nd  FTA 0 1 0	Ret OF 0 5	14-2 ound DE 5 5	20 .70 Is Tot 5 10 1 5 3	PF 3 4 0 3 3 3	6 21 3	<b>A</b> 3 1 1	<b>Gan TO</b> 2 1 0	BLK 0 1 0 0	<b>S</b> 2 2 0 1 0	
3-P REE F TI No 30 34 40 12 14 3	I. F6% OUNDS Arrow6 6 - 2 Arkansas Player Scotty Thurman Cortiss Williamson Elmer Martin * Clint McDaniel * Corey Beck * Al Dillard	1st FG *2 *10 1 3 2	FG FGA 10 17 1 7 9 5	3-P FG 2 0 1 3 1	500 t FGA 9 0 1 5 1 4	0 1 0 4 0	2nd  FTA 0 1 0 4 0 0	Ret 0F 0 5 1 2 0	14-2 10und DE 5 5 0 3	20 .70 Is Tot 5 10 1 5 3 0	PF 3 4 0 3 3 0	6 21 3 13 5 0	<b>A</b> 3 1 1 2 10 0	TO 2 1 0 1 1 0 0	BLK 0 1 0 0	\$ 2 2 0 1 0 0	
3-P REE F TI No 30 34 40 12 14 3 22	L. F6% OUNDS Troow% 6  . 2 Arkansas Player Scotty Thurman Corliss Williamson Elmer Martin * Citint McDaniel * Corey Beck * Al Dillard Davor Rimac	1st Tot- FG *2 *10 1 3 2	FG FGA 10 17 1 7 9	3-P FG 2 0 1 3	500 t FGA 9 0 1 5	0 1 0 4 0	2nd FTA 0 1 0 4 0	Ret OF 0 5 1 2	14-2 00unc DE 5 0 3	20 .70 Is Tot 5 10 1 5 3	PF 3 4 0 3 3 3	6 21 3 13 5	<b>A</b> 3 1 1 2 10	<b>TO</b> 2 1 0 1 1	BLK 0 1 0 0	<b>S</b> 2 2 0 1 0	
3-P REE F TI No 30 34 40 12 14 3 22 15	t. F6% OUNDS Arrow% 6 6 . 2 Arkansas Player Scotty Thurman Corliss Williamson Elmer Martin * Clint McDaniel * Corey Beck * Al Dillard Davor Rimac Davight Stewart	1st FG *2 *10 1 3 2 0 2	FG FGA 10 17 1 7 9 5 8	3-P FG 2 0 1 3 1 0 2	500 t FGA 9 0 1 5 1 4 6	0 1 0 4 0 0	2nd  FTA 0 1 0 4 0 0 0 0	Ret OF 0 5 1 2 0 0	14-2 DE 5 5 0 3 3 0 0	20 .70 Is Tot 5 10 1 5 3 0 1	PF 3 4 0 3 3 0 1	6 21 3 13 5 0 6	A 3 1 1 2 10 0 2	TO 2 1 0 1 1 0 0 0	BLK 0 1 0 0 0	\$ 2 2 0 1 0 0 0 0	
3-P REE F TI No 34 40 12 14 3 22 15 33	t. F6% OUNDS Arrow% 6 6 . 2 Arkansas Player Scotty Thurman Corliss Williamson Elmer Martin * Clint McDaniel * Corey Beck * Al Dillard Davor Rimac Davight Stewart	1st  Tot-F6 *2 *10 1 3 2 0 2 6 1	FG FGA 10 17 1 7 9 5 8 10	3-P FG 2 0 1 3 1 0 2 3	500 t FGA 9 0 1 5 1 4 6 7	0 1 0 4 0 0 0	2nd  FTA 0 1 0 4 0 0 0 2	Ret: 0 5 1 2 0 0 1 3	14-2 DE 5 5 0 3 3 0 0 5	20 .70  Is  Tot  5  10  1  5  3  0  1  8	PF 3 4 0 3 3 0 1 2	6 21 3 13 5 0 6	A 3 1 1 2 10 0 2 3	<b>TO</b> 2 1 0 1 1 0 2 2	BLK 0 1 0 0 0	\$ 2 2 0 1 0 0 0 2	
3-P REE F TI No 34 40 12 14 3 22 15 33	L FG% OUNDS Trow% 6 - 2 Arkansas Player Scotty Thurman Cortiss Williamson Elmer Martin * Client McDaniel * Corey Beck * Al Dillard Davor Rimac Dwight Stewart Lee Wilson Darnell Robinson	1st  Tot-F6 *2 *10 1 3 2 0 2 6 1	FG FGA 10 17 9 5 8 10 3	3-P FG 2 0 1 3 1 0 2 3	500 t FGA 9 0 1 5 1 4 6 7 0	0 1 0 4 0 0 0	2nd  FTA 0 1 0 4 0 0 0 2 2	Ret 0F 0 5 1 2 0 0 1 3	5 5 0 3 3 0 0 5	20 .70 is Tot 5 10 1 5 3 0 1 8 4	PF 3 4 0 3 3 0 1 2 1	6 21 3 13 5 0 6 15 4	A 3 1 1 2 10 0 2 3 0	TO 2 1 0 1 1 0 0 2 1	BLK 0 1 0 0 0 0	\$ 2 2 0 1 0 0 0 2 2	

Score by Periods 1st No. 2 North Carolina 38 No. 2 Arkansas 34

FG% 3-Pt. FG%

#### UCLA 89, Arkansas 78 Final Four > National Championship Game

		April 3, 1	1995			
The Kingdome	>	Seattle,	Wash.	>	Att.: 3	38,540
No. 2 Arkansas						

			Tot-	FG	3-P				Reb	ound	ls							
	#	Player	FG	FGA	FG	FGA	FT	FTA	0F	DE	Tot	PF	TP	Α	TO.	BLK	S	MIN
3	0	Scotty Thurman '	2	9	1	7	0	0	0	3	3	2	5	1	2	0	1	32
3	4	Corliss Williamson	*3	16	0	0	6	10	2	2	4	1	12	6	3	0	4	33
4	0	Elmer Martin *	1	2	1	2	0	0	1	2	3	2	3	1	2	0	1	6
1	2	Clint McDaniel *	5	10	3	7	3	4	1	2	3	5	16	1	1	0	4	35
1	4	Corey Beck *	4	6	2	3	1	2	2	1	3	3	11	2	2	1	3	25
1	5	Dwight Stewart	5	10	1	5	1	2	2	3	5	4	12	0	2	0	0	22
3		Al Dillard	2	4	2	3	0	0	1	1	2	1	6	1	2	0	0	15
4	4	Darnell Robinson	2	3	0	1	0	0	0	2	2	3	4	0	2	2	0	10
2	2	Davor Rimac	1	1	0	0	0	0	1	1	2	0	2	3	2	0	2	12
3	3	Lee Wilson	3	4	0	0	1	2	0	0	0	1	7	0	0	1	0	7
2	1	Landis Williams	0	0	0	0	0	0	0	0	0	0	0	0	0	0	0	1
' 2	3	Reggie Garrett	0	0	0	0	0	0	0	0	0	0	0	0	0	0	0	2



#### 1996> Sweet 16

Front row, L to R: Sunday Adebayo, Antwon Hall, Kareem Reid, Lee Wilson, Darnell Robinson, John Engskov, Ali Thompson, Nick Davis. Second row, L to R: Pat Bradley, Derek Hood, Jesse Pate, administrative assistant Wayne Stehlik, assistant coach Mike Anderson, head coach Nolan Richardson, assistant coach Brad Dunn, assistant coach Nolan Richardson III, Guy Whitney, Reggie Merritt, Marlon Towns, Landis Williams. Third row, L to R: Rich Webb, Mark Jackson, Tim Ezell, Jeff Boogaard, trainer Dave England, strength coach Don Decker, Richie Nickell, Wade Condray, Lorin Chzotkin, Erick Tangness.

IEH	itvi						- 4		*								
Tota	als	28	65	10	28	12 2	20 12	19	9 31	22	78	15	18	4	15 20	0	
FG%					28 .53		nd Hal					ne: .4			ADBALI		
	t. FG%				.417		nd Hal					1e: .3			BOUND	S	PROD
F TI	row%	1st	Half:	4-6	.667	2	nd Hal	f: 8-	14 .5	71	Gan	1e: .6	600	3			
No	. 1 UCLA																
		Tot	-FG	3-1	Pt			Rei	bound	is							
##	Player	FG	FGA	FG	FGA	FT	FTA	0F	DE	Tot	PF	TP	Α	TO	BLK	S	MIN
13	Charles O'Bannon *	4	10	0	0	3	4	4	5	9	1	11	6	3	2	2	36
31	Ed O'Bannon *	10	21	1	4	9	11	6	11	17	2	30	3	5	0	3	40
25	George Zidek *	5	8	0	0	4	7	4	2	6	4	14	0	2	0	0	29
11	Tyus Edney *	0	0	0	0	0	0	0	0	0	0	0	0	1	0	0	3
12	Toby Bailey *	12	20	1	2	1	2	4	5	9	3	26	3	3	0	2	39
5	Cameron Dollar	1	4	0	1	4	5	0	3	3	4	6	8	3	1	4	36
52	J.R. Henderson	1	5	0	0	0	0	1	1	2	1	2	1	3	1	0	17
TFA	M							2	2	4							

33 68 2 7 21 29 21 29 50 15 89 21 20 4 11200 2nd Half: 17-32 .531 Game: .485 2nd Half: 0-2 .000 Game: .286 2nd Half: 15-19 .789 Game: .724

Officials: Jim Burr, Ted Valentine, John Cahill Technical fouls: None Attendance: 38,540

Score by Periods 2nd No. 2 Arkansas No. 1 UCLA 39 49

#### 1996

#### Arkansas 86, Penn St. 80 East Regional > First Round > March 14, 1996 Providence Civic Center > Providence, R.I. > Att.: 11,931

		Tot-	FG	3-P	t			Rei	ounc	İs							
##	Player	FG	FGA	FG	FGA	FT	FTA	0F	DE	Tot	PF	TP	Α	TO	BLK	S	MIN
15	Marion Towns *	2	4	1	2	0	5	0	0	0	3	5	3	4	0	1	29
55	Derek Hood *	3	8	0	0	6	8	5	7	12	3	12	3	1	1	2	31
44	Darnell Robinson *	5	8	2	3	3	4	1	7	8	4	15	1	4	2	2	29
12	Kareem Reed *	5	11	2	4	9	12	0	2	2	2	21	5	5	0	5	36
22	Pat Bradley *	4	8	4	8	1	2	0	4	4	3	13	3	2	0	2	30
21	Landis Williams	1	3	0	0	0	0	1	0	1	0	2	0	0	0	0	14
23	Antwon Hall	6	8	1	2	1	2	0	1	1	2	14	0	0	0	0	16
33	Lee Wilson	2	2	0	0	0	0	1	1	2	3	4	2	1	0	1	- 11
5	Ali Thompson	0	0	0	0	0	0	0	0	0	0	0	0	0	0	0	2
31	Nick Davis	0	0	0	0	0	0	0	0	0	1	0	1	0	0	0	2
TEA	MA							0	4	4							
Tat	als	28	52	10	19	20	33	8	26	34	21	86	18	17	3	13	200
101	ais																
FG	%		Half:							23 .65	i2		ie: .5		DEA		
FG°		1st	Half: ' Half: ! Half: !	5-11	.455		2nd	Half	5-8		_	Gam	ie: .5: ie: .5: ie: .6:	26	DEA REB 9		
FG <sup>4</sup> 3-P F T	% t. FG% hrow%	1st	Half:	5-11	.455		2nd	Half	5-8	.625	_	Gam	e: .5	26	REB		
FG <sup>4</sup> 3-P F T	% t. FG%	1st	Half:   Half:	5-11	.455 833		2nd	Half Half	5-8	.625 27 .55	_	Gam	e: .5	26	REB		
FG°	% t. FG% hrow%	1st 1st	Half: ! Half: ! FG	5-11 5-6	.455 833		2nd	Half Half Rel	5-8 15-2	.625 27 .55	i6	Gam	e: .5	26	REB	OUI	
FG° 3-P F T	% t. FG% hrow% o. 5 Penn St.	1st 1st	Half: ! Half: ! FG	5-11 5-6 .	.455 833		2nd 2nd	Half Half Rel	5-8 : 15-2	.625 ?7 .55	i6	Gan Gan	ie: .5: ie: .6:	26 06	REB 9	OUI	(DS
FG° 3-P F T	% t. FG% hrow% o. 5 Penn St. Player	1st 1st Tot- FG 6	Half: ! Half: ! FG FGA	5-11 5-6 . 3-P FG	.455 833 t FGA	<b>FT</b> 7 2	2nd 2nd FTA 10 2	Half Half Rel OF 4	5-8 : 15-2 : 10-2 : 15-2	.625 27 .55 Is Tot	i6 PF	Gam Gam	ne: .5: ne: .6:	26 06 TO	REB 9	ou!	(DS
FG* 3-P F T No	% t. FG% hrow%  b. 5 Penn St.  Player  Matt Gaudio *	1st 1st Tot- FG 6	Haif: ! Haif: ! FG FGA	5-11 5-6 . 3-P FG 0	.455 833 t FGA	<b>FT</b> 7	2nd 2nd FTA	Half Half Rei OF 4	5-8 : 15-2 : 15-2 : 15-2 : 15-2 : 15-2 : 15-2 : 15-2	.625 27 .55 Is Tot 10	6 PF 5	Gam Gam TP 19	ne: .5: ne: .6i	26 06 TO	REB 9 BLK	S 0	IDS MIN 27
FG* 3-P F T No	% t. FG% hrow% b. 5 Penn St.  Player Matt Gaudio * Glenn Sekunda *	1st 1st Tot- FG 6	Half: ! Half: ! FG FGA 11	5-11 5-6 . 3-P FG 0	.455 833 t FGA	<b>FT</b> 7 2	2nd 2nd FTA 10 2	Half Half Rel OF 4	5-8 : 15-2 : 15-2 : 15-2 : 15-2 : 15-2 : 15-2 : 15-2	.625 27 .55 Is Tot 10	PF 5 4	Gam Gam TP 19 4	ne: .5: ne: .6i	26 06 TO 3	REB 9 BLK 0	<b>S</b> 0	MIN 27 30
FG <sup>4</sup> 3-P F T	% t. FG% hrow% s. 5 Penn St.  Player Matt Gaudio * Glenn Sekunda * Calvin Booth *	1st 1st Tot- FG 6 1 9	Half: ! Half: ! FG FGA 11 10 11	3-P FG 0	.455 833 t FGA 1 8 0	FT 7 2 2	2nd 2nd FTA 10 2 3	Half Half Rei OF 4 5	5-8 : 15-2 : 15-2 : 15-2 : 15-2 : 15-2	.625 27 .55 Is Tot 10 11 4	PF 5 4 4	<b>Gam Gam TP</b> 19 4 20	A 4 3 1	26 06 TO 3 1 3	REB 9 BLK 0 0	<b>S</b> 0 0 1	MIN 27 30 29

1st Half: 10-28 .357

Score by Periods No. 12 Arkansas No. 5 Penn St.

Tot-FG 3-Pt

#### Arkansas 65, Marquette 56 East Regional > Second Round > March 16, 1996 Providence Civic Center > Providence, R.I. > Att.: 11,931

Game: .418 Game: .233 Game: .654

##	Player	FG	FGA		FGA		FTA		DE	Tot		TP	Α	TO	BLK		MIN
15 55	Marion Towns * Derek Hood *	4	8 10	2	4	1	6	1	7	2	4	11	0	1	0	0	32 27
55 44	Darnell Robinson *	5	19	0	0	n	2	5	6	11	4	10	0	2	2	1	25
12	Kareem Reed *	1	10	0	3	4	8	1	2	3	3	6	9	1	0	3	37
22	Pat Bradley *	4	10	4	9	n	n	i	2	3	1	12	1	'n	0	1	35
5	Ali Thompson	0	4	0	0	n	n	2	1	3	ò	0	,	n	n	'n	7
21	Landis Williams	3	7	0	2	1	2	3	à	7	2	7	0	n	1	2	17
23	Antwon Hall	ō	1	ō	1	ò	ō	ō	Ó	ò	1	Ö	ō	ō	ò	0	- 1
33	Lee Wilson	3	8	0	0	2	3	3	3	6	2	8	0	2	1	0	16
24	Guy Whitney	0	0	0	0	0	0	0	0	0	0	0	0	0	0	0	- 1
35	Reggie Merritt	0	0	0	0	0	0	0	0	0	0	0	0	1	0	0	- 1
13	John Engskov	0	0	0	0	0	0	0	0	0	0	0	1	0	0	0	- 1
TEA	M							3	3	6							
Tota	als	24	77	6	20	11	23	25	29	54	20	65	13	8	4	7	200
3-P	% t. FG% hrow%		Half: Half: Half:	4-12	.333			Half:	2-8 6-12		)	Gan	ie: .3 ie: .3 ie: .4	00	REB 6	DUN	IDS
F TI	t. FG%	1st 1st	Half:	4-12 5-11	.333 .455		2nd	Half: Half:	6-12	.250 .500	)	Gan	e: .3	00		DUN	IDS
3-P F TI No	t. FG% hrow% . 4 Marquette	1st 1st	Half:	4-12 5-11 3-P	.333 .455		2nd	Half: Half: Reb		.250 .500		Gan	e: .3	00			MIN
3-P	t. FG% hrow%	1st 1st Tot-	Half: 4 Half: !	4-12 5-11 3-P	.333 .455		2nd 2nd	Half: Half: Reb	6-12	.250 .500		Gan Gan	ie: .3i ie: .4	00 78	6		
3-P F TI <b>No</b>	t. FG% hrow% . 4 Marquette Player	1st 1st Tot-	Half: Half: FG	4-12 5-11 3-P FG	.333 .455 t FGA	FT	2nd 2nd FTA	Half: Half: Ret OF	6-12 ound DE	.250 .500 ls Tot	PF	Gan Gan	ne: .3 ne: .4 A	00 78 TO	6 BLK	s	MIN
3-Pi F Ti No ##	t. FG% hrow% • 4 Marquette Player Chris Crawford *	1st 1st Tot- FG 2	Half: 4 Half: 1 FG FGA 5	4-12 5-11 3-P FG 0 1	.333 .455 t FGA	FT 1 0 4	2nd 2nd FTA 1 0 8	Half: Half: Ret OF 2 1 4	6-12 ound DE 3 6 7	250 2.500 s Tot 5 7	<b>PF</b> 5 1 3	Gam Gam TP 5	A 2 3 0	TO 4 2 4	<b>BLK</b> 0	<b>S</b> 0	MIN 21
3-Pi F Ti No ## 5	t. FG% hrow% . 4 Marquette Player Chris Crawford * Roney Eford *	1st 1st Tot- FG 2	Half: Half:	<b>3-P</b> <b>FG</b> 0 1 0 3	.333 .455 t FGA 0 7 0 14	<b>FT</b> 1 0	2nd 2nd FTA 1 0 8 2	Half: Half: Ret OF 2	6-12 nound DE 3 6 7 3	.250 2 .500 s Tot 5	<b>PF</b> 5 1	Gam Gam TP 5	A 2 3	00 78 TO 4 2	<b>BLK</b> 0 1	<b>S</b> 0 1	MIN 21 32
3-P F TI No ## 5 13 00 3 12	t. FG% hrow%  2. 4 Marquette Player Chris Crawford * Roney Eford * Amal McCaskill * Anthony Pieper * Aaron Hutchins *	1st 1st Tot- FG 2 2 0	Half: !  FG FGA 5 12 3 20 13	3-P FG 0 1 0 3	.333 .455 t FGA 0 7 0 14 7	FT 1 0 4 2 6	2nd 2nd FTA 1 0 8 2 6	Ret OF 2 1 4 1	6-12 DE 3 6 7 3 5	250 .500 s Tot 5 7 11 4 6	PF 5 1 3 2 0	<b>TP</b> 5 5 4 13 20	A 2 3 0 4 3	TO 4 2 4 0 2	6 BLK 0 1 2 0	<b>S</b> 0 1 0	MIN 21 32 35 38 38
3-P F TI No ## 5 13 00 3 12 21	t. FG% hrow%  - 4 Marquette  Player Chris Crawford * Roney Eford * Amal McCaskill * Anthony Pieper * Aaron Hutchins * Mike Bargen	1st 1st Tot- FG 2 2 0 4 5 0	Half: !  FG FGA 5 12 3 20 13 0	3-P FG 0 1 0 3 4 0	.333 .455 t FGA 0 7 0 14 7 0	FT 1 0 4 2 6 0	2nd 2nd 1 0 8 2 6 0	Ret OF 2 1 4 1 0	00und DE 3 6 7 3 5	250 5.500 5 7 11 4 6 0	PF 5 1 3 2 0 0	TP 5 5 4 13 20 0	A 2 3 0 4 3 0	TO 4 2 4 0 2 0	6 BLK 0 1 2 0 0	<b>S</b> 0 1 0 1 1 0 0	MIN 21 32 35 38 38 2
3-P F TI No ## 5 13 00 3 12 21 25	t. F6% hrow%  - 4 Marquetto  - Player  Chris Crawford *  Amal McCaskill *  Anthony Pieper '  Aaron Hutchins '  Mike Bargen  Zack McCall	1st 1st Tot- FG 2 2 2 0 4 5 0 2	FG FGA 5 12 3 20 13 0 2	3-P FG 0 1 0 3 4 0 2	.333 .455 FGA 0 7 0 14 7 0 2	FT 1 0 4 2 6 0 0	2nd 2nd 1 0 8 2 6 0	Half: Half: OF 2 1 4 1 0 0	6-12 00und DE 3 6 7 3 5 0	250 5.500 1.500 5 7 11 4 6 0 2	PF 5 1 3 2 0 0 3	TP 5 5 4 13 20 0 6	A 2 3 0 4 3 0	TO 4 2 4 0 2 0 3	6 BLK 0 1 2 0 0 0	<b>S</b> 0 1 0 1 1 0 0 0	MIN 21 32 35 38 38 2 11
3-P F TI No 13 00 3 12 21 25 34	1. F6% hrow%  2. 4 Marquette  Player Chris Crawford * Roney Eford * Amal McCaskill * Anthony Pieper ' Aaron Hutchins ' Mike Bargen Zack McCall Richard Shaw	1st 1st Tot- FG 2 2 0 4 5 0 2	FG FGA 5 12 3 20 13 0 2 1	3-P FG 0 1 0 3 4 0 2	.333 .455 FGA 0 7 0 14 7 0 2 0	FT 1 0 4 2 6 0 0 0	2nd 2nd 1 0 8 2 6 0 0	Ret OF 2 1 4 1 0 0 0	6-12 DE 3 6 7 3 5 0 2	250 .500 s Tot 5 7 11 4 6 0 2	PF 5 1 3 2 0 0 3 2	<b>TP</b> 5 5 4 13 20 0 6 0	A 2 3 0 4 3 0 0	TO 4 2 4 0 2 0 3 0	6 BLK 0 1 2 0 0 0 1 0	\$ 0 1 0 1 1 0 0	MIN 21 32 35 38 38 2 11
3-P F TI No ## 5 13 00 3 12 21 25 34 40	1. F8% hrow%  - 4 Marquette  Player Chris Crawford * Roney Eford * Amal McCaskill * Anthony Pieper ' Aaron Hutchins ' Mike Bargen Zack McCall Rick McCall Rick McCall Faisal Abraham	1st 1st   Tot-FG	FG FGA 5 12 3 20 13 0 2 1 0	3-P FG 0 1 0 3 4 0 2 0 0	.333 .455 FGA 0 7 0 14 7 0 2 0	FT 1 0 4 2 6 0 0 0 0 0	2nd 2nd 1 0 8 2 6 0 0 0	Ret OF 2 1 4 1 0 0 0	6-12 DE 3 6 7 3 5 0 2	250 5 500 5 7 11 4 6 0 2 0 1	PF 5 1 3 2 0 0 3 2 2 2	TP 5 5 4 13 20 0 6 0 0	A 2 3 0 4 3 0 0 0	TO 4 2 4 0 2 0 3 0 0 0	6 BLK 0 1 2 0 0 0 1 0 1	\$ 0 1 0 1 1 0 0 0 0	MIN 21 32 35 38 38 2 11 1
3-P F TI No ## 5 13 00 3 12 21 25 34 40 45	1. F8% hrow%  1. 4 Marquette  Player Chris Crawford * Roney Eford * Amal McCaskill Anthony Pieper * Aaron Hutchins * Mike Bargen Zack McCall Richard Shaw Faisal Abraham Jarrod Lovette	1st 1st Tot- FG 2 2 0 4 5 0 2	FG FGA 5 12 3 20 13 0 2 1	3-P FG 0 1 0 3 4 0 2	.333 .455 FGA 0 7 0 14 7 0 2 0	FT 1 0 4 2 6 0 0 0	2nd 2nd 1 0 8 2 6 0 0	Ret 0F 2 1 4 1 0 0 0 0	00und DE 3 6 7 3 5 0 2 0 1 5	250 1.500 S Tot 5 7 11 4 6 0 2 0 1 6	PF 5 1 3 2 0 0 3 2	<b>TP</b> 5 5 4 13 20 0 6 0	A 2 3 0 4 3 0 0	TO 4 2 4 0 2 0 3 0	6 BLK 0 1 2 0 0 0 1 0	\$ 0 1 0 1 1 0 0	MIN 21 32 35 38 38 2 11
3-P F TI No ## 5 13 00 3 12 21 25	t. F6% hrow%  - 4 Marquetto  - Player  Chris Crawford *  Amal McCaskill *  Anthony Pieper '  Aaron Hutchins '  Mike Bargen  Zack McCall	1st 1st Tot- FG 2 2 2 0 4 5 0 2	FG FGA 5 12 3 20 13 0 2	3-P FG 0 1 0 3 4 0 2	.333 .455 FGA 0 7 0 14 7 0 2	FT 1 0 4 2 6 0 0	2nd 2nd 1 0 8 2 6 0	Half: Half: OF 2 1 4 1 0 0	6-12 00und DE 3 6 7 3 5 0	250 5.500 1.500 5 7 11 4 6 0 2	PF 5 1 3 2 0 0 3	TP 5 5 4 13 20 0 6	A 2 3 0 4 3 0	TO 4 2 4 0 2 0 3	6 BLK 0 1 2 0 0 0	<b>S</b> 0 1 0 1 1 0 0 0	
3-P F TI No 13 00 3 12 21 25 34 40	t. F8% hrow%  . 4 Marquette Player Chris Crawford * Roney Eford * Amal McCaskill * Anthony Pieper * Aaron Hutchins * Mike Bargen Zack McCall Richard Shaw Faisal Abraham Jarrod Lovette M	1st 1st   Tot-FG	FG FGA 5 12 3 20 13 0 2 1 0	3-P FG 0 1 0 3 4 0 2 0 0	.333 .455 FGA 0 7 0 14 7 0 2 0	FT 1 0 4 2 6 0 0 0 0 0	2nd 2nd 1 0 8 2 6 0 0 0	Ret OF 2 1 4 1 0 0 0	6-12 DE 3 6 7 3 5 0 2	250 5 500 5 7 11 4 6 0 2 0 1	PF 5 1 3 2 0 0 3 2 2 2	TP 5 5 4 13 20 0 6 0 0	A 2 3 0 4 3 0 0 0	TO 4 2 4 0 2 0 3 0 0 0	6 BLK 0 1 2 0 0 0 1 0 1	\$ 0 1 0 1 1 0 0 0 0	MII 2 3 3 3 3 3 1 1 1 1







No	. 1 Massachu	sett	s														
		Tot-	FG	3-P	t			Ret	ound	ls							
##	Player	FG	FGA	FG	FGA	FT	FTA	0F	DE	Tot	PF	TP	A	TO	BLK	S	MIN
3	Dana Dingle *	4	9	0	0	4	7	3	4	7	0	12	4	1	0	2	30
4	Donta Bright *	5	14	0	1	1	1	1	5	6	3	11	0	6	0	2	33
34	Tyrone Weeks *	5	9	0	0	6	8	4	3	7	3	16	1	2	2	0	25
24	Carmelo Travieso *	5	14	3	9	1	1	2	6	8	0	14	3	4	1	2	34
12	Edgar Padilla *	2	5	1	2	0	0	2	1	3	3	5	5	2	0	5	30
21	Marcus Camby	5	8	0	0	5	10	4	3	7	3	15	1	1	3	0	18
50	Inus Norville	0	0	0	0	1	2	0	2	2	5	1	0	1	0	0	8
5	Charlton Clarke	0	4	0	2	1	2	1	0	1	0	1	1	3	0	1	12
44	Rigoberto Nunez	1	3	0	1	0	0	1	0	1	1	2	0	1	0	0	3
40	Ted Cottrell	0	1	0	0	2	2	1	1	2	0	2	0	0	1	0	3
11	Giddel Padilla	0	0	0	0	0	0	0	0	0	0	0	2	0	0	0	2
14	Andy Maclay	0	0	0	0	0	0	0	0	0	0	0	0	0	0	0	1
10	Ross Burns	0	0	0	0	0	0	0	0	0	0	0	0	0	0	0	1

TEAM 0 2 2 1 7 1200

F6% 1st Half: 15-34 .441 2nd Half: 12-8 .364 6ame: .403 DEADBALL 3-P1. F6% 1st Half: 2-7 .286 2nd Half: 12-8 .250 6ame: .257 REBOUNDS F1 Throw(s) 1st Half: 5-14 .571 2nd Half: 13-19 .884 6ame: .836 5

Officials: David Libbey, Frank Bosone, Rick Hartzell Technical fouls: None Attendance: 34,614

 Score by Periods
 1st
 2nd
 Tota

 No. 12 Arkansas
 24
 39
 63

 No. 1 Massachusetts
 40
 39
 79

#### 1998

Arkansas 74, Nebraska 65 West Regional > First Round > March 12, 1998 Boise State Pavilion > Boise, Idaha > Att.: 12,159

No	. 11 Nebrask	a															
		Tot-	FG	3-P	t			Rei	ounc	İs							
##	Player	FG	FGA	FG	FGA	FT	FTA	0F	DE	Tot	PF	TP	Α	TO	BLK	S	MII
5	Larry Florence *	4	11	0	0	0	0	2	2	4	1	8	0	4	0	1	2
10	Tyronn Lue *	6	14	2	6	4	4	0	1	1	3	18	6	3	0	3	3
15	Chad Johnson *	1	2	0	0	0	0	0	0	0	2	2	0	4	0	0	1
30	Cookie Belcher *	4	12	1	6	0	0	1	0	1	4	9	4	2	0	6	3
44	Andy Markowski *	4	8	0	0	2	2	2	2	4	3	10	0	3	1	2	2
34	Troy Piatkowski	2	7	0	4	0	0	3	0	3	0	4	2	2	0	1	2
4	Venson Hamilton	6	7	0	0	2	5	8	2	10	5	14	2	2	1	0	2
52	Brant Harriman	0	0	0	0	0	0	0	2	2	0	0	0	0	0	0	
TEA	M							2	3	5							
Tot	als	27	61	3	16	8	11	18	12	30	18	65	14	21	2	13	20
FG			Half:			1				.331		Gan	ne: .4	43	DEAL		
3-P	t. FG%		Half: (							.300	)	Gan	ne: .1	88	REB(	JUN	DS
FT	hrow%	1st	Half:	4-5 .	800		2nd	Half	4-6	.667		Gan	1e: .7	27	4		
No	. 6 Arkansas																
		Tot-	FG	3-P	t			Rei	ounc	İs							
##	Player	FG	FGA	FG	FGA	FT	FTA	0F	DE	Tot	PF	TP	Α	TO	BLK	S	MII
21	Landis Williams	0	1	0	0	0	0	0	2	2	0	0	1	2	0	0	
31	Nick Davis *	3	4	0	0	2	2	2	1	3	4	8	0	1	1	1	3
40	Sunday Adebayo	*3	4	0	0	2	2	4	2	6	2	8	0	3	0	1	1
10	Vancous Daild #	c	10	4	0		-		0	0	0	47		c		0	0.

##	Player	FG	FGA	FG	FGA	FT	FTA	0F	DE	Tot	PF	TP	Α	TO	BLK	S	MIN
21	Landis Williams	* 0	1	0	0	0	0	0	2	2	0	0	1	2	0	0	6
31	Nick Davis *	3	4	0	0	2	2	2	1	3	4	8	0	1	1	1	34
40	Sunday Adebayo	*3	4	0	0	2	2	4	2	6	2	8	0	3	0	1	18
12	Kareem Reid *	6	12	1	3	4	5	0	2	2	2	17	2	6	0	2	37
22	Pat Bradley *	5	12	5	10	4	4	0	0	0	1	19	0	1	0	0	32
23	Tarik Wallace	4	10	3	7	2	2	2	4	6	0	13	2	1	0	2	29
24	Guy Whitney	0	0	0	0	0	0	0	2	2	0	0	0	1	0	0	4
5	Ali Thompson	2	3	0	0	5	6	1	3	4	1	9	1	2	1	0	19
3	Brandon Davis	0	0	0	0	0	0	0	0	0	0	0	0	2	0	0	3
41	Chris Walker	0	0	0	0	0	0	1	0	1	0	0	1	1	0	0	4
52	Jason Jennings	0	0	0	0	0	0	0	0	0	0	0	0	0	0	0	- 1
55	Derek Hood	0	2	0	0	0	0	1	1	2	3	0	0	2	0	0	13
TEA	M							1	0	1							
Tota	als	23	48	9	20	19	21	12	17	29	13	74	7	22	2	6	200

Officials: Donnee Gray, Reggie Greenwood, Tim Hutchinson Technical fouls: None Attendance: 12,159

 Score by Periods
 1st
 2nd
 Total

 No. 11 Nebraska
 40
 25
 65

 No. 6 Arkansas
 33
 41
 74

Utah 75, Arkansas 69 West Regional > Second Round > March 14, 1998 Boise State Pavilion > Boise, Idaha > Att.: 12,166

No	. 6 Arkansas																
		Tot-	FG	3-P	t			Rei	oune	is							
##	Player	FG	FGA	FG	FGA	FT	FTA	0F	DE	Tot	PF	TP	Α	TO	BLK	S	MIN
5	Ali Thompson *	3	7	0	0	0	2	2	4	6	1	6	0	4	1	2	29
31	Nick Davis *	0	4	0	0	0	0	1	2	3	1	0	0	0	1	0	15
55	Derek Hood *	7	9	0	0	2	2	1	2	3	5	16	0	1	1	0	23

	23	•••	•	10	13	20	"	13	24	22	69	"	11	3	10	200
	25	60	4	16	15	20	11	13	24	22	69	11				200
Jennings	0	0	0	0	0	0	0	0	0	0	0	0	0	0	0	1
Valker	0	1	0	1	0	0	0	0	0	1	0	0	0	0	0	3
Adebayo	3	6	0	0	5	7	2	2	4	3	11	0	1	0	1	21
Williams	0	2	0	0	2	2	1	0	1	1	2	0	1	0	0	6
hitney	2	3	1	1	0	0	2	0	2	2	5	0	1	0	0	8
/allace	3	10	2	7	0	0	1	3	4	1	8	4	0	0	3	34
dley *	1	5	1	3	2	2	0	0	0	5	5	0	1	0	0	23
Reid *	6	13	0	4	4	5	0	0	0	2	16	7	1	0	4	37

		Tot-	FG	3-P	t			Rei	ounc	İs							
##	Player	FG	FGA	FG	FGA	FT	FTA	0F	DE	Tot	PF	TP	Α	TO.	BLK	S	MIN
13	Hanno Mottola *	4	7	0	0	1	1	2	6	8	3	9	1	3	2	0	26
24	Andre Miller *	9	14	0	1	10	13	1	6	7	4	28	2	3	0	1	38
34	Drew Hansen *	1	2	1	1	2	4	1	3	4	4	5	2	2	0	1	34
50	Alex Jensen *	2	4	1	1	2	2	4	5	9	2	7	0	2	0	0	33
51	Michael Doleac *	5	12	1	1	5	6	1	5	6	3	16	1	5	0	0	33
21	Trace Caton	0	0	0	0	2	2	0	0	0	1	2	0	0	0	0	11
31	Britton Johnsen	4	6	0	0	0	0	1	0	1	2	8	0	3	0	0	17
11	Jordie McTavish	0	0	0	0	0	0	0	1	1	0	0	1	1	0	0	- 1
40	Jon Carlisle	0	0	0	0	0	0	0	0	0	1	0	0	0	0	0	- 1
3	David Jackson	0	0	0	0	0	0	0	0	0	1	0	0	1	0	0	6
TFA	M							n	1	1							

Totals	25	45	3	4	22	28	0	27		21	75	7	20	2	2 200
FG% 3-Pt. FG%	1st	Half:	2-3		-	2nd	Half Half	1-1	1.00	0	Gan	1e: .! 1e: .:	750	REE	ADBALL Bounds
F Throw%	1st	Half:	7-10	.700	1	2nd	Half	15-	18 .8	33	Gan	1e: .7	786	3	

 Officials: Donnee Gray, Gene Morije, Reggile Greenwood Technical fouls: None Attendance: 12,1666

 Score by Periods
 1st
 2nd
 Total No. 6 Arkansas

 No. 6 Arkansas
 26
 43
 69
 75

 No. 3 Utah
 35
 40
 75

#### 1999

Arkansas 94, Siena 80 West Regional > First Round > March 11, 1999 McNichols Arena > Denver, Colo. > Att.: 16,637

		Tot-	FG	3-P	t			Ret	ound	İs							
##	Player	FG	FGA	FG	FGA	FT	FTA	0F	DE	Tot	PF	TP	Α	TO	BLK	S	MIN
14	Melvin Freeny *	3	4	1	1	1	2	1	0	1	1	8	5	3	0	1	24
22	Marcus Faison *	5	8	2	3	6	9	4	2	6	3	18	0	9	1	4	24
40	Jim Cantamessa *	1	5	0	4	1	2	1	2	3	3	3	1	2	0	1	19
42	Corey Osinski *	6	13	0	0	5	5	5	4	9	3	17	0	1	0	1	24
55	David Deters *	3	7	0	0	0	0	0	0	0	1	6	1	2	1	0	18
12	Scott Knapp	1	5	1	5	3	4	0	0	0	0	6	3	3	0	0	19
24	Dwayne Archbold	12	8	1	3	1	1	0	0	0	1	6	1	2	0	0	19
32	Micah Ogburn	0	0	0	0	0	0	0	0	0	0	0	0	0	0	0	- 1
33	James Clinton	1	2	0	0	0	0	1	2	3	0	2	1	0	0	0	5
34	Brandon Fields	5	8	0	0	0	0	2	3	5	4	10	0	2	0	0	19
5	Isiah Stewart	1	3	0	2	0	0	0	1	1	0	2	0	0	0	0	15
50	Dale Taylor	1	2	0	0	0	0	1	4	5	0	2	0	0	2	0	13
TEA	M							4	4	8							
Tot	als	29	65	5	18	17	23	19	22	41	16	80	12	24	4	7	200

No. 4 Arkansas	Tot-FG	3-Pt	Rebounds		
F Throw%	1st Half:	9-13 .692	2nd Half: 8-10 .800	Game: .739	3
3-Pt. FG%	1st Half:	2-11 .182	2nd Half: 3-7 .429	Game: .278	REBOUNDS
Fti%	1st Hair:	10-30 .333	2nd Hait: 19-35 .543	Game: .446	DEADRAIL

		IUI.	ru	3-1				nci	JUUIIL	13							
##	Player	FG	FGA	FG	FGA	FT	FTA	0F	DE	Tot	PF	TP	Α	TO	BLK	S	MIN
12	Kareem Reid *	3	8	2	4	2	2	1	1	2	1	10	10	2	0	0	35
15	Chris Jefferies *	5	10	3	4	3	3	2	3	5	2	16	2	1	0	3	24
22	Pat Bradley *	3	10	3	7	1	2	0	4	4	4	10	5	2	0	0	25
41	Chris Walker *	5	9	4	5	0	0	1	4	5	0	14	3	4	0	0	23
55	Derek Hood *	5	5	0	0	2	3	1	2	3	3	12	1	2	1	0	21
13	Brandon Dean	5	7	0	2	0	0	2	1	3	4	10	5	4	0	1	18
23	Teddy Gipson	3	5	2	4	0	0	1	0	1	1	8	2	2	0	1	17
44	Justin Hankins	0	0	0	0	0	0	0	1	1	0	0	0	0	0	0	- 1
5	T.J. Cleveland	1	5	1	4	1	3	3	2	5	2	4	0	3	0	0	7
52	Jason Jennings	3	4	0	0	0	0	0	0	0	1	6	0	0	3	0	7
54	J.D. Davenport	1	5	0	0	2	2	1	0	1	3	4	0	0	0	0	9
TEA	MA							3	2	5							
Tot	als	34	68	15	30	11	15	15	20	35	21	94	28	20	4	9	200

FG%	1st Half: 18-36 .500	2nd Half: 16-32 .500	Game: .500	DEADBAL
3-Pt. FG%	1st Half: 10-18 .556	2nd Half: 5-12 .417	Game: .500	REBOUND
F Throw%	1st Half: 3-4 .750	2nd Half: 8-11 .727	Game: .733	1
Officials: Scott	Thornley, Sid Rodeheffer, Jim	Stupin		
Technical fouls	Siena - Bench			
Attendance: 16,	637			

 Score by Periods
 1st
 2nd
 Total

 No. 13 Siena
 31
 49
 80

 No. 4 Arkansas
 49
 45
 94

Iowa 82, Arkansas 72 West Regional > Second Round > March 13, 1999 McNichols Arena > Denver, Colo. > Att.: 16,237

No	. 4 Arkansas																
		Tot-	FG	3-P	t			Ret	ound	İs							
##	Player	FG	FGA	FG	FGA	FT	FTA	0F	DE	Tot	PF	TP	Α	TO	BLK	S	MIN
12	Kareem Reid *	8	17	1	6	1	3	0	2	2	4	18	11	5	0	1	38
15	Chris Jefferies *	0	3	0	1	0	0	0	1	1	4	0	0	3	0	1	10
22	Pat Bradley *	3	10	2	9	0	0	2	2	4	4	8	1	3	0	1	28
41	Chris Walker *	7	14	6	12	2	2	2	3	5	3	22	0	2	0	6	32
55	Derek Hood *	3	9	0	0	3	4	6	3	9	2	9	2	3	2	1	35
13	Brandon Dean	1	4	0	2	0	2	0	1	1	4	2	0	1	0	0	11
20	Brandon Davis	0	0	0	0	0	0	0	0	0	0	0	0	0	0	0	- 1
23	Teddy Gipson	2	4	1	3	2	2	0	0	0	0	7	1	0	0	1	17
5	T.J. Cleveland	2	5	2	4	0	0	0	3	3	4	6	8	3	0	2	22
54	J.D. Davenport	0	0	0	0	0	0	0	2	2	1	0	0	0	2	0	6
TEA	M							3	2	5							
Tot	als	26	66	12	37	8	13	13	19	32	26	72	23	20	4	13	200

101010	20 00 12 01 0	10 10 10 02 20		- 10200
FG%	1st Half: 14-34 .412	2nd Half: 12-32 .375	Game: .394	DEADBALL
3-Pt. FG%	1st Half: 5-16 .313	2nd Half: 7-21 .333	Game: .324	REBOUNDS
F Throw%	1st Half: 8-13 .615	2nd Half: 0-0 .000	Game: .615	2

		Tot-	FG	3-P	t			Rei	ound	İs							
##	Player	FG	FGA	FG	FGA	FT	FTA	0F	DE	Tot	PF	TP	Α	TO.	BLK	S	MIN
20	Dean Oliver *	3	7	1	3	10	13	0	2	2	1	17	4	2	0	1	27
3	Jason Bauer *	1	1	0	0	0	0	1	5	6	1	2	3	1	0	2	24
32	K. McCausland *	6	10	5	9	0	0	0	5	5	1	17	3	2	0	1	31
4	Jess Settles *	2	12	0	2	4	5	4	3	7	3	8	2	3	0	3	27
44	J.R. Koch *	3	8	0	2	6	8	2	6	8	3	12	3	2	2	0	25
13	Guv Rucker	2	5	0	0	0	0	1	2	3	1	4	0	1	1	0	12

	% t. FG% hrow%	1st	Half:	1-7	8 .39 .143 6 .68		2nd	Half	7-1	31 .44 1 .63	6	Gan	ie: .4 ie: .4 ie: .7	44		ADBAI Bouni	
TeA		26	59	8	18	22	30	2 <b>17</b>	1 <b>30</b>	3 <b>47</b>	14	82	18	24	3	12	200
	Joey Range	5	8	1	1	1	1	-	1	4	0	12	2	3	0	2	20
24	R. Luehrsmann	2	4	1	1	1	2	0	2	2	1	6	1	3	0	3	19
14	Jacob Jaacks	2	4	0	0	0	1	4	3	7	3	4	0	6	0	0	15

Officials: Scott Thornley, Mark Whitehead, Zelton Steed Technical fouls: None Attendance: 16,237

 Score by Periods
 1st
 2nd
 Total

 No. 4 Arkansas
 41
 31
 72

 No. 5 Iowa
 34
 48
 82

WALTON

#### 2000

Miami (Fla.) 75, Arkansas 71 South Regional > First Round > March 17, 2000 Gaylord Entertainment Center > Nashville, Tenn. Att.: 17,297

		Tot-	FG	3-P	t			Ret	ounc	is							
##	Player	FG	FGA		FGA		FTA		DE	Tot		TP	Α	TO	BLK		
25	Elton Tyler *	2	9	0	0	5	6	2	6	8	1	9	2	3	0	1	32
30			3	1	1	2	4	1	3	4	3	7	8	8	1	0	28
31	Johnny Hemsley *		14	5	10	5	6	2	1	3	2	20	2	3	0	1	39
5	John Salmons *	6	8	1	1	3	4	1	5	6	3	16	1	2	2	0	33
	Mario Bland *	4	6	0	0	6	9	3	3	6	3	14	2	3	0	1	28
00	Leroy Hurd	1	1	0	0	1	2	0	0	0	3	3	1	2	0	0	5
13		0	0	0	0	0	0	0	0	0	1	0	0	1	0	0	5
33	James Jones	1	2	0	0	0	0	1	1	2	1	2	0	1	0	0	8
	Dwayne Wimbley	2	6	0	0	0	1	3	4	7	1	4	1	0	0	0	12
ΓEΑ								1	3	4							
ota	als	23	49	7	12	22	32	14	26	40	18	75	17	23	3	3	200
FG%	6	1st	Half:	13-2	.520	1	2nd	Half:	10-2	4 .41	17	Gan	ne: .4	69	DEAL	DBA	ILL
3-P	t. FG%	1st	Half:	3-6 .	500		2nd	Half:	4-6	.667		Gan	ne: .5	B3	REBO	JUN	IDS
F TI	row%	1st	Half:	B-10	.800		2nd	Half:	14-2	2 .63	36	Gan	1e: .6	88	4		
No	. 11 Arkansas	5															
		Tot-		3-P					ounc								
##	Player	FG	FGA		FGA		FTA		DE	Tot		TP	A	TO	BLK		MIN
21	Blake Eddins *	0	2	0	2	0	0	0	1	1	0	0	0	1	0	1	4
23		6	9	2	3	0	2	1	0	1	4	14	0	4	0	2	21
24	Joe Johnson *	4	16	1	6	4	6	3	2	5	2	13	3	1	0	1	36
	Alonzo Lane *	2	3	0	0	1	1	0	2	2	3	5	0	1	4	0	28
41 3	Chris Walker *	0	3	0	1	0	0	0	3	3	1	0	1	2	0	0	17
5	Charles Tatum	2	6	2	5	0	0	0	0	0 5	0	9	2	1	0	0	6 28
	T.J. Cleveland Brandon Dean	2	7	0	1	2	2	1	0	1	5	6	1	2	0	1	19
	Brandon Dean Brandon Davis	1	3	n	2	3	4	2	0	2	1	5	1	0	1	0	19
33	Dionisio Gomez	i	1	1	1	0	0	2	1	3	1	3	1	0	1	0	9
		0	0	0	0	0	1	0	1	1	3	0	0	1	0	0	6
DU TFA	Larry Satchell	U	U	U	U	U	1	U	3	3	3	U	U	1	U	U	ь
Tot:		24	59	9	26	14	22	12	18	30	25	71	10	16	6	9	200
Ota	ais	24	29	9	20	14	22	12	10	30	25	"	10	10	0	9	200
FG%			Half:							2 .53			ne: .4		DEAL		
	t. FG%	1st	Half: (	D-9 .						.529			10: .3 10: .6		REB(	JUN	IDS
3-P	row%		Half:														

#### 2001

Score by Periods No. 11 Arkansas No. 6 Miami (Fla.)

> Georgetown 63, Arkansas 61 West Regional > First Round > March 15, 2001 Boise State Pavilion > Boise, Idaho > Att.: 11,085

		Tot-	FG	3-P	t			Rel	ounc	İs							
##	Player	FG	FGA	FG	FGA	FT	FTA	0F	DE	Tot	PF	TP	Α	TO	BLK	S	MIN
	Demetrius Hunter *	2	6	0	2	0	0	1	0	1	2	4	2	3	0	0	32
12	Kevin Braswell *	5	11	1	4	1	1	0	0	0	4	12	4	4	0	1	31
32	Gerald Riley *	1	4	0	3	2	2	1	0	1	2	4	0	1	0	0	8
4	Mike Sweetney *	4	12	0	0	2	8	6	6	12	4	10	3	3	0	2	30
14	Ruben Boumtje																
	Boumtje*	2	5	0	0	3	4	4	5	9	2	7	0	4	2	1	15
i	Anthony Perry	4	7	2	3	0	0	0	3	3	0	10	0	2	0	1	16
3		3	5	0	0	2	5	2	4	6	1	8	1	3	0	1	20
!5	Nathaniel Burton	3	8	0	0	0	0	1	3	4	1	6	0	1	0	1	31
5	Lee Scruggs	1	4	0	1	0	1	2	4	6	2	2	0	2	2	0	13
0	Wesley Wilson	0	0	0	0	0	0	0	1	1	0	0	0	0	0	0	4
	AM							1	3	4							
ot	als	25	62	3	13	10	21	18	29	47	18	63	10	23	4	7	200
	hrow %	1st	Half:	4-9.4	444		2nd	Half:	: 6-12	.500	1	Gan	ie: .4	76	5.2		
	hrow % o. 7 Arkansas						2nd				1	Gam	ie: .4	76	5,2		
No	. 7 Arkansas	Tot-	FG	3-P1	t	ET		Rel	oounc	ls					,	•	мін
	. 7 Arkansas Player	Tot-	FG FGA	3-Pi	t FGA		FTA	Rei OF	ound DE	ls Tot	PF	TP	A	TO	BLK		MIN
No ##	. 7 Arkansas Player Carl Baker *	Tot- FG 5	FG FGA	3-P1 FG 2	t FGA	0	FTA 0	Rel OF	ound DE 5	ls Tot	<b>PF</b> 2	<b>TP</b> 12	<b>A</b> 0	<b>TO</b> 3	BLK 1	3	28
## 1	Player Carl Baker * Brandon Dean *	Tot-	FG FGA	3-Pi	t FGA		FTA	Rei OF	ound DE	ls Tot	PF	TP	A	TO	BLK		
## 4 13 23	Player Carl Baker * Brandon Dean * Teddy Gipson *	Tot- FG 5	FG FGA 7 5	3-P1 FG 2 0	t FGA 3	0	<b>FTA</b> 0 3	Rei OF 1	DE 5	is Tot 6 4	<b>PF</b> 2 2 2	<b>TP</b> 12 4	<b>A</b> 0 3	<b>TO</b> 3 1	<b>BLK</b> 1	3	28 26
## 4 13 23	Player Carl Baker * Brandon Dean *	Tot- FG 5 1	FG FGA 7 5 3	3-P1 FG 2 0	t <b>FGA</b> 3 2 0	0 2 2	FTA 0 3 2	Rel OF 1 1	DE 5 3	is Tot 6 4	PF 2 2 4	<b>TP</b> 12 4 6	<b>A</b> 0 3 2	<b>TO</b> 3 1 1	<b>BLK</b> 1 0	3 2	28 26 19
## 1 13 23 24 50	Player Carl Baker * Brandon Dean * Teddy Gipson * Joe Johnson *	Tot- FG 5 1 2	FG FGA 7 5 3 17	3-P1 FG 2 0 0	t FGA 3 2 0 2	0 2 2 2	FTA 0 3 2 2 2	Rei 0F 1 1 2	5 3 0	Is Tot 6 4 1	PF 2 2 4 1	TP 12 4 6	<b>A</b> 0 3 2 1	<b>TO</b> 3 1 1 6	BLK 1 0 0	3 2 1 0	28 26 19 31
## 4 13 23 24 50	Player Carl Baker * Brandon Dean * Teddy Gipson * Joe Johnson * Larry Satchell *	Tot- FG 5 1 2 6	FG FGA 7 5 3 17 1	3-P1 FG 2 0 0	FGA 3 2 0 2	0 2 2 2 2	FTA 0 3 2 2 3	Rei OF 1 1 2 0	5 3 0 1	Is Tot 6 4 1 3	PF 2 2 4 1	TP 12 4 6 14 4	<b>A</b> 0 3 2 1	<b>TO</b> 3 1 1 6 2	<b>BLK</b> 1 0 1 1	3 2 1 0	28 26 19 31
No	Player Carl Baker * Brandon Dean * Teddy Gipson * Joe Johnson * Larry Satchell * Charles Tatum	Tot- FG 5 1 2 6 1 0	FG FGA 7 5 3 17 1 2	3-P1 FG 2 0 0 0	FGA 3 2 0 2 0	0 2 2 2 2 2	FTA 0 3 2 2 3 0	Rei 0F 1 1 2 0	5 3 0 1 1	1s Tot 6 4 1 3 1	PF 2 2 4 1 4 0	TP 12 4 6 14 4 0	A 0 3 2 1 1 0	<b>TO</b> 3 1 1 6 2 0	BLK 1 0 0 1 1	3 2 1 0 0	28 26 19 31 9
## 4 13 23 24 50 3 5	Player Carl Baker * Brandon Dean * Teddy Gipson * Joe Johnson * Larry Satchell * Charles Tatum T.J. Cleveland	Tot-FG 5 1 2 6 1 0 1	FG FGA 7 5 3 17 1 2 4	3-P1 FG 2 0 0 0	FGA 3 2 0 2 0 1	0 2 2 2 2 2 0	FTA 0 3 2 2 3 0 1	Rel 0F 1 1 2 0 0	5 3 0 1 1 0	1s Tot 6 4 1 3 1 0	PF 2 2 4 1 4 0 0	TP 12 4 6 14 4 0 2	A 0 3 2 1 1 0 1	TO 3 1 1 6 2 0 2	BLK 1 0 0 1 1 0 0	3 2 1 0 0 3	28 26 19 31 9 7 20
## 4 13 23 24 50 3 5	Player Carl Baker * Brandon Dean * Teddy Gipson * Joe Johnson * Larry Satchell * Charles Tatum T.J. Cleveland Jannero Pargo	Tot- FG 5 1 2 6 1 0 1 2	FG FGA 7 5 3 17 1 2 4 8	3-P1 FG 2 0 0 0 0 0	FGA 3 2 0 2 0 1 1	0 2 2 2 2 2 0 0	FTA 0 3 2 2 3 0 1 2	Rei 0F 1 1 2 0 0 0	5 3 0 1 1 0 1 7	1s Tot 6 4 1 3 1 0 1 8	PF 2 2 4 1 4 0 0 0 0	TP 12 4 6 14 4 0 2 8	A 0 3 2 1 1 0 1 1	TO 3 1 1 6 2 0 2 2 2	BLK 1 0 0 1 1 0 0	3 2 1 0 0 3 2	28 26 19 31 9 7 20 23
## 4 13 23 24 50 3	Player Carl Baker * Brandon Dean * Teddy Gipson * Joe Johnson * Larry Satchell * Charles Tatum T. J. Cleveland Jannero Pargo Brandon Davis	Tot- FG 5 1 2 6 1 0 1 2	FG FGA 7 5 3 17 1 2 4 8 2	3-P1 FG 2 0 0 0 0 0	FGA 3 2 0 2 0 1 1 6	0 2 2 2 2 2 0 0 2	FTA 0 3 2 2 3 0 1 2 0	Rel 0F 1 1 1 2 0 0 0 1	5 3 0 1 1 0 1 7	Is Tot 6 4 1 3 1 0 1 8 0	PF 2 2 4 1 4 0 0 0 2	TP 12 4 6 14 4 0 2 8 2	A 0 3 2 1 1 0 1 1 1 1	TO 3 1 1 6 2 0 2 2 0	BLK 1 0 0 1 1 0 0 0 0	3 2 1 0 0 0 3 2 0	28 26 19 31 9 7 20 23
## 4 13 23 24 50 3 5 12 20 21	Player Carl Baker * Brandon Dean * Teddy Gipson * Joe Johnson * Larry Satchell * Charles Tatum T. J. Cleveland Jannero Pargo Brandon Davis Blake Eddins Alonzo Lane	Tot-FG 5 1 2 6 1 0 1 2 1 1 1	FG FGA 7 5 3 17 1 2 4 8 2 1	3-Pf FG 2 0 0 0 0 0 0 2 0 1	FGA 3 2 0 2 0 1 1 6 1	0 2 2 2 2 2 0 0 2 0	FTA 0 3 2 2 3 0 1 2 0 1	Rei 0F 1 1 1 2 0 0 0 1 0	5 3 0 1 1 0 1 7 0	Is Tot 6 4 1 3 1 0 1 8 0 1	PF 2 2 4 1 4 0 0 0 2 0	TP 12 4 6 14 4 0 2 8 2 3	A 0 3 2 1 1 0 1 1 1 1 1	TO 3 1 1 6 2 0 2 2 0 1	BLK 1 0 0 1 1 0 0 0 1 0	3 2 1 0 0 0 3 2 0 0	28 26 19 31 9 7 20 23 9
## 4 13 23 24 50 3 5 12 20 21	Player Carl Baker * Brandon Dean * Teddy Gipson * Joe Johnson * Larry Satchell * Charles Tatum T. J. Cleveland Jannero Pargo Brandon Davis Blake Eddins Alonzo Lane	Tot-FG 5 1 2 6 1 0 1 2 1 1 1	FG FGA 7 5 3 17 1 2 4 8 2 1	3-Pf FG 2 0 0 0 0 0 0 2 0 1	FGA 3 2 0 2 0 1 1 6 1	0 2 2 2 2 2 0 0 2 0	FTA 0 3 2 2 3 0 1 2 0 1	Rei 0F 1 1 1 2 0 0 0 1 0 0 2	5 3 0 1 1 0 1 7 0	Is Tot 6 4 1 3 1 0 1 8 0 1 3	PF 2 2 4 1 4 0 0 0 2 0	TP 12 4 6 14 4 0 2 8 2 3	A 0 3 2 1 1 0 1 1 1 1 1	TO 3 1 1 6 2 0 2 2 0 1	BLK 1 0 0 1 1 0 0 0 1 0	3 2 1 0 0 3 2 0 0 2	28 26 19 31 9 7 20 23 9

Officials: Ted Hillary, Tom Clark, Charles Range Technical fouls: None Attendance: 11,085

UA BASKETBALL // NCAA BOX SCORES







# **UA'S POSTSEASON NIT BOX SCORES**

#### 1987

Arkansas 67, Arkansas St. 64 (OT) First Round > March 13, 1987 Barnhill Arena > Fayetteville, Ark. > Att.: 9,218

Arkansas St.																
	Tot-		3-P					ound				_			_	
## Player 30 Alan Smith *	FG 2	FGA 4		FGA 0	FT 0	FTA 0	<b>OF</b>	DE 0	Tot 0	PF 5	TP 4	<b>A</b>	<b>TO</b>	BLK 0	0	MIN 17
40 Reggie Gordon *	3	10	0	0	3	3	4	7	11	5	9	6	5	0	0	41
40 Reggie Gordon 42 John Tate *	7	11	0	0	4	6	3	11	14	3	18	1	4	0	0	41
10 Steve Wiedower		13	3	7	0	3	2	4	6	2	19	2	5	0	3	44
24 Carl Archer *	1	2	n	1	0	0	1	0	1	2	2	6	1	0	0	38
14 Brad Goshien	3	8	0	ó	3	5	i	6	7	ő	9	2	3	0	0	28
23 Rhon Johnson	0	0	0	0	1	5	ó	1	1	0	1	0	0	0	0	8
32 Bobby Collins	1	1	ň	ñ	ò	ñ	n	i	i	0	2	ñ	1	n	n	5
TFAM				٠			0			2	-	٠		0	U	
Totals	25	49	3	8	11	22	11	30	43	17	64	17	19	0	3	225
										_				DEAD		
FG% 3-Pt. FG%		Half: 1 Half: 1						2-4	3 .56	13		e: .51		REBO		
F Throw %		Half: 4							.636			e: .50		2	JUN	шо
1 11110W 70	101			.004		Liiu	iiaii.	,	.000		uaiii	650	,,,	-		
Arkansas																
	Tot-	FG FGA	3-P	t FGA				ound							_	
## Player 30 Mike Batliff *	FG 2	6	0	FGA 1	0	FTA 0	<b>OF</b>	DE 3	Tot 5	PF 2	TP 4	<b>A</b>	<b>TO</b>	BLK 0	2	MIN 27
30 Mike Ratliff * 44 Mario Credit *	6	13	0	0	3	5	2	5	7	1	15	0	3	0	1	32
33 Stephan Moore *		9	n	0	0	3	1	3	4	3	8	1	1	1	1	35
11 Allie Freeman *	1	2	n	0	0	0	ó	3	3	2	2	i	2	ó	ó	12
21 Philip McKellar *	2	10	0	3	0	0	2	1	3	2	4	ó	1	0	0	15
31 Ron Huery	6	9	2	2	ñ	n	2	3	5	4	14	1	'n	n	2	25
12 Keith Wilson	ñ	4	ō	õ	2	4	ĩ	2	3	4	2	6	ň	ñ	1	28
25 Tim Scott	2	6	1	2	ñ	ń	à	ñ	4	i.	5	1	1	1	1	18
50 Shawn Baker	ī	4	ò	õ	ñ	ñ	i.	ñ	i i	ż	2	ó	ó	ó	ò	9
3 Andrew Lang	ò	Ó	ō	ō	ō	ō	ò	ō	Ó	0	ō	ō	ō	ō	ō	2
4 Kenny Hutchinson	ō	ō	ō	ō	ī	2	ō	ō	ō	ō	1	ō	ō	ō	1	3
22 Cannon Whity	2	6	2	5	2	3	ō	ō	ō	i	8	2	1	ō	1	15
34 Anthony Hurd	1	1	0	0	0	0	0	0	0	1	2	0	0	0	0	4
TEAM									4							
Totals	27	70	5	13	8	17	15	20	39	23	67	12	9	2	10	225
FG%	1st	Half: 7	7-28	.250		2nd	Half:	20-4	2 .47	6	Gam	e: .38	86	DEAD	DBA	ш
3-Pt. FG%		Half: 1						4-9				e: .38		REBO		
F Throw %	1st	Half: 5	5-10	.500		2nd	Half:	3-7	.429		Gam	e: .47	71	3		
Officiales Dich Eighbo	ret	lorn, C	aiba	rt los	n, U	rrin										

Nebraska 78. Arkansas 71 Second Round > March 17, 1987 Bob Devaney Sports Center > Lincoln, Neb. Att.: 14,529

	IUI-		3-P					Jount								
## Player 30 Mike Ratliff * 33 Stephan Moore *	<b>FG</b> 3	FGA 4 2	<b>FG</b> 0	FGA 0 0	1 0	FTA 3 0	0F 1 0	<b>DE</b> 1 5	Tot 2 5	9F 3	<b>TP</b> 7 2	A 1 0	<b>TO</b> 2 1	<b>BLK</b> 0 1	1 0	19 14
55 Mario Credit * 12 Keith Wilson *	2	2	0	0	0	0	0	4	4	3	4	1 2	3	1	0	21 33
31 Ron Huery *	3	8	0	4	4	7	1	3	4	3	10	3	1	0	4	32
11 Allie Freeman 3 Andrew Lang	2	4	0	0	0	1	1	5	8	3	4	0	1	1	0	17
4 Kenny Hutchinson		1	ō	Ō	ō	Ó	1	1	2	2	2	Ō	Ó	Ó	ō	4
21 Philip McKellar 22 Cannon Whitby	3	4	1	1	2	2	0	0	0	2	9	0	3	0	1	9 11
25 Tim Scott	5	12	4	9	3	5	2	1	3	3	17	Ö	2	ō	1	16
50 Shawn Baker TFAM	0	1	0	0	2	2	0	0	0	0	2	0	0	0	0	6
Totals	24	52	5	17	18	30	11	22	33	28	71	9	19	3	10	200
FG% 3-Pt. FG%		Half: 3 Half: 0							37 .50 5 .331			e: .4		DEAI REB		
F Throw %	1st	Half: 6	6-9 .	667		2nd	Half	12-2	21 .57	71	Gan	e: .6	00	3		
Nebraska	Tot-	En	3-P				Dol	oound	lo.							
## Player	FG	FGA	FG	FGA		FTA	OF	DE	Tot		TP	A	TO	BLK		MIN
21 Derrick Vick * 30 Bernard Day *	8	9	0	0	2	5 9	2	5	7	2	18 19	1	2	0	1	35
35 Bill Jackman *	1	5	ō	0	Ò	0	1	8	9	1	2	1	1	0	1	26
10 Henry Buchanan *	0	7	0	1	11	13 4	2	1	3	4	11 6	6 5	3	0	1	32
20 Brian Carr * 4 Jeff Rekeweg	0	0	0	4	0	0	0	0	0	1	0	0	0	0	1	34
12 R.V. Poelgeest	ō	2	ō	Ō	ō	ō	ō	1	1	Ó	Ō	Ō	ō	ō	ō	3
14 Anthony Bailous 32 Mike Martz	9	12	0	0	2	3	2	1	3	5	20	2	3	0	0	28
44 Keith Neubert	1	3	Ö	Ö	Ö	ő	2	2	4	4	2	Ö	2	ő	ő	9
TEAM Totals	27	55	0	5	24	34	2 13	26	39	24	78	18	16	0	4	200
FG%	1st	Half: 1	12-31	.387	,	2nd	Half	: 15-2	24 .62	25	Gam	ne: .4	91	DEAL	DBAI	ш
3-Pt. FG% F Throw %	1st	Half: ( Half: 1	1.4	000		2nd	Half	0-1				e: .0 e: .7		REBO	)UNI	IS
Officials: Ted Hillary, Technical fouls: Arka Attendance: 14,529				onald	Win	ter										

-	•	π.
		т.

Arkansas 101, Northern Arizona 75

First Round > March 12, 1997
Bud Walton Arena > Fayetteville, Ark. > Att.: 9,486

No	rthern Arizon	a															
		Tot-	FG	3-P1				Reb	ound	s							
##	Player	FG	FGA	FG	FGA	FT	FTA	0F	DE	Tot	PF	TP	Α	TO	BLK	S	MIN
22	Andrew Mavis *	11	14	4	6	0	0	1	1	2	2	26	2	1	0	0	29
23	Ross Land *	6	9	5	8	0	0	0	7	7	0	17	1	4	0	0	30
43	Casey Frank *	7	10	0	0	2	2	2	2	4	2	16	2	3	1	0	21
32	Billy Hix *	2	5	0	1	1	3	1	7	8	1	5	2	1	0	0	32
30	Rod Hutchings*	1	4	0	1	0	0	0	0	0	0	2	4	3	0	0	34
	## 22 23 43 32	## Player 22 Andrew Mavis * 23 Ross Land * 43 Casey Frank * 32 Billy Hix *	## Player FG 22 Andrew Mavis * 11 23 Ross Land * 6 43 Casey Frank * 7	## Player FG FGA 22 Andrew Mavis * 11 14 28 Ross Land * 6 9 43 Casey Frank * 7 10 32 Billy Hix * 2 5	## Player FG FG FG FG 22 Andrew Mavis * 11 14 4 23 Casey Frank * 7 10 0 32 Billy Hix * 2 5 0	Total Player   Total Fig   Sept	Tot-Fig.   3-N   Tot-Fig.   3-N   Tot-Fig.	Tol-Fig   S-Pt   Fig	Tot-FG 3-Pt	Table   Tabl	Tot-FG   S-Pt   Tot-FG   S-Pt   Tot-FG   Tot-		#         Player         F6         F3A         F 6         F3A         F 1A         F 0         DE         T0         E         P5         P3A         F3A	Total   Tota	Total Prince   Tota	Telephore   Tele	Holymer         Total Flag         Flag

50	Dan McClintock	0	6	0	0	0	0	1	1	2	1	0	1	2	0	0	17
20	Michael McNair	3	6	1	3	2	4	0	3	3	2	9	5	7	0	1	24
40	Andrew Wolthers	ō	ō	Ô	ō	0	0	0	ō	ō	0	0	1	ò	ō	0	10
24	Rvan Abbott	0	ō	0	ō	0	ō	0	ō	ō	ō	0	ò	1	ō	0	3
TFA								2	2	4							
Tota	als	30	54	10	19	5	9	7	23	30	8	75	18	22	1	1	200
FG9	6	1st	Half:	16-2	6 .615	5	2nd	Half:	14-2	28 .50	00	Gam	e: .5	56	DEA	OBA	LL
3-P	t. FG%	1st	Half:	7-11	.636		2nd	Half	3-8	.375		Gam	e: .5	26	REB	JUN	IDS
F TI	row%	1st	Half:	2-5 .	400		2nd	Half	3-4	.750		Gam	e: .5	56	3		
Arl	cansas																
		Tot-		3-P					ounc								
##	Player	FG	FGA		FGA		FTA		DE	Tot		TP	Α	TO	BLK		MIN
55	Derek Hood *	3	6	0	0	0	0	2	3	5	4	6	2	0	1	0	16
4	Glendon Alexander *		11	3	7	4	4	0	1	1	1	19	1	0	0	0	30
31	Nick Davis *	4	8	0	0	0	0	4	2	6	2	8	0	0	2	1	26
22	Pat Bradley *	8	15	6	13	0	0	0	2	2	0	22	1	1	0	3	25
12	Kareem Reid *	2	5	0	2	1	1	2	0	2	1	5	8	4	0	3	29
5	Ali Thompson	6	10	0	0	2	2	1	6	7	2	14	4	2	2	2	24
23 24	Tarik Wallace	5	9	3	6	1	1	0	1	1	0	14	3	0	0	0	28 4
	Guy Whitney Chris Walker	-			0			0			0	0	0	1			
41 21	Landis Williams	0	0	0	0	0	0	1	1	1	1	2	1	0	0	0	10
20	Steve Green	4	6	3	5	0	0	0	0	0	0	11	1	0	0	1	10
13	Lance Keeling	0	1	n	0	0	0	0	0	0	1	0	0	0	0	1	2
TFA		U		U	U	U	U	1	1	2	1	U	U	U	U		2
Tota		39	74	15	33	8	8	11	18	29	12	101	22	8	5	11	200
	113	55			55	۰	٠			23				٠	•		200
FG%	6	1st	Half:	15-3	7 .405	,	2nd	Half	24-3	87 .64	19	Gam	e: .5	27	DEA	DBA	LL
3-P	t. FG%	1st	Half:	6-17	.353		2nd	Half	9-16	.563	3	Gam	e: .4	55	REB	OUN	DS
FTI	row%	1st	Half:	6-6 1	.000		2nd	Half	2-2	1.000	)	Gam	e: 1.	000	1		
Offi	cials: Eric Harmor	ı, Pa	ul Kas	ter, I	Gerry	Polla	rd										
Tec	hnical fouls: None	е															
Atte	endance: 9,486																

Arkansas 76, Pittsburgh 71 Second Round > March 17, 1997 Bud Walton Arena > Fayetteville, Ark. > Att.: 17,068

 Tot-F6
 9 F6A F6
 F6A F6 F6A F7
 F7 F6A F6 F6A F7
 F8 F6A F6 F6A F7
 F8 F6A F7
 F8 F7
 F9 F7
 A
 TO
 BLK
 S MIN

 4
 6
 0
 0
 4
 5
 0
 2
 2
 3
 12
 2
 2
 0
 1
 27

FG	6	1st	Half: 1	11-2	.379	)	2nd	Half	16-	34 .47	71	Gam	ie: .4	29	DEAL	DBA	LL
Tot	als	27	63	7	17	15	27	11	25	36	17	76	17	16	0	14	200
TEA	M							1	3	4							
41	Chris Walker	0	0	0	0	0	0	0	0	0	0	0	0	0	0	0	1
21	Landis Williams	0	0	0	0	1	2	0	0	0	1	1	0	0	0	0	4
5	Ali Thompson	3	11	0	Ö	3	6	3	2	5	3	9	ō	3	ō	3	18
23	Tarik Wallace	2	8	2	7	2	2	0	1	1	1	8	3	Ó	ō	2	27
22	Pat Bradley *	4	8	3	5	1	2	Ō	4	4	4	12	2	4	ō	2	29
12	Kareem Reid *	6	11	2	3	1	4	3	1	4	ī	15	10	2	Ö	2	36
31	Nick Davis *	2	7	0	0	3	5	1	7	8	2	7	0	2	0	5	31
55	Derek Hood *	6	10	0	0	1	2	0	6	6	5	13	2	2	o o	0	27
4		٠4	8	0	2	3	4	3	1	4	0	11	n n	3	0	0	27
##	Plaver	FG	FGA		FGA	FT	FTA	OF	DE	Tot	PF	TP	Α	TO	BLK	s	MIN
Ar	kansas	Tot-	FG	3-P				Rel	ooun	le							
FT	hrow%	1st	Half: 2	2-4 .	500		2nd	Half	11-	16 .68	38	Gam	ie: .6	50	6		
	t. FG%		Half: 1						3-9		~		ie: .2		REB		
FG°	6	1et	Half: 1	12-3	1 387	,	2nd	Half	15-1	28 .53	26	Gam	ne: .4	58	DEAL	IRΔ	
Tot		27	59	4	15	13	20	11	27	38	25	71	15	25	3	7	200
TFA		U		U	U	U	U	1	0	1		U	U	U	U	U	- /
14 52	Gerald Jordan Isaac Hawkins	3	8	0	0	0	0	0	8	13	1	11	1	2	1	0	25 7
23	Kellii Taylor	6	10	1	3	0 5	7	2	3	5 13	5	13	2	5	1	3	31
13	Kevin Willard *	1	2	0	0	0	0	0	3	3	3	2	2	5	0	0	25
22	Jason Maile *	7	16	3	10	1	1	1	4	5	4	18	4	0	0	1	35
30	Mark Blount *	3	7	0	0	2	4	1	6	7	2	8	0	4	1	0	20
	Cummings *	3	9	0	2	1	2	1	0	1	5	7	4	7	0	1	30
3	Vonteego																

Officials: Jerry Petro, David Warfel, J.D. Collins Technical fouls: None Attendance: 17,068

Arkansas 86, UNLV 73 Quarterfinals > March 19, 1997 Bud Walton Arena > Fayetteville, Ark. > Att.: 13,168

v																
	Tot-	FG	3-P1	t			Ret	ound	s							
Player	FG	FGA	FG	FGA	FT	FTA	0F	DE	Tot	PF	TP	Α	TO	BLK	S	MIN
Varren Rosegreen '	4	7	0	0	4	9	2	6	8	1	12	1	2	0	2	30
ony Lane *	2	3	0	0	1	2	0	0	0	1	5	0	1	0	0	14
yrone Nesby *	6	15	2	8	2	2	1	5	6	4	16	1	2	0	2	33
Nark Dickel *	0	2	0	1	0	0	0	1	1	2	0	1	3	0	0	13
ermaine Smith '	2	7	1	2	1	2	1	0	1	1	6	0	5	1	0	26
Ceon Clark	6	12	0	1	5	7	8	9	17	2	17	1	3	4	1	34
Cevin James	1	4	0	1	0	0	0	1	1	3	2	10	5	0	2	29
Damien Smith	5	12	3	9	2	2	1	4	5	2	15	0	2	0	0	21
							1	Ó	1							
S	27	59	4	15	13	20	11	27	38	25	71	15	25	3	7	200
	1st I	lalf: 1	13-31	.419	1	2nd	Half:	13-3	1 .41	9	Gam	e: .4	9	DEAD	BA	ш
FG%	1st I	Half: 4	1-10	.400		2nd	Half:	2-12	.167	,	Gam	e: .2	13	REBO	UN	DS
	1st I	Half: 2	3-4	750		2nd	Half	12-1	n er	ın	Gam	e: .6:	25	5		
								12-2	.0 .00							
ınsas								12-2	.0 .00							
nsas	Tot-	FG	3-P1					ound		~						
nnsas Ylayer	Tot-	FG FGA			FT	FTA	Ret		ls	PF	TP	A	TO	BLK	s	MIN
	FG			t	<b>FT</b> 2		Ret	ound	ls	-	TP 13	<b>A</b>	<b>TO</b> 3	BLK 0	<b>S</b> 0	MIN 26
Player	FG	FGA	FG	t FGA		FTA	Ret OF	ound	s Tot	PF					_	
	ony Lane * Tyrone Nesby * Mark Dickel *	Totager   Factor   Totager   Factor	Tol-F6	Total   Tota	Tot-F6   3-Pt   Tot-F6   3-Pt   Tot-F6   54R F6   F6A F6A F6   F6A F6A F6A F6A F6A F6A F6A F6A F6A F6A	Tell   Tell	Tell	Tol-FG   3-Pt   Reb   Fall	Tell   Tell	Tell-FG   Tell	Total Fig.   Tot	Tol-FG   3-Pt   Rebounds   Rebo	Tol-FG   3-Pt   Rebounds   Rebounds   Response   Tol-FG   Res FG   FGA FT   FTA 0   DE   Tol-FG   TO   TO   TO   Response   4   7   0   0   4   9   2   6   8   1   12   1   1   1   1   1   1   1	Tell   Tell	Total   Fig.   Total	Tell-FG   Selection   Tell-FG   Selection   Tell-FG   Selection   Tell-FG   Selection   Tell-FG   Selection   Tell-FG   Selection   Tell-FG   Selection   Tell-FG   Selection   Tell-FG   Selection   Tell-FG   Selection   Tell-FG   Selection   Tell-FG   Selection   Tell-FG   Selection   Tell-FG   Selection   Tell-FG   Tell-F

	Kareem Reid *							3			3		5	2	0	3	30
22	Pat Bradley *	8	18	3	10	4	4	1	4	5	2	23	1	1	0	- 1	34
23	Tarik Wallace	6	11	5	10	3	4	1	5	6	0	20	2	1	0	0	26
5	Ali Thompson	2	6	0	0			2			3	5	2	2	2	0	22
33	Lee Wilson	0	0	0	0	0	0	0	0	0	0	0	0	0	1	0	2
21	Landis Williams	0	0	0	0	0	0	0	0	0	0	0	0	0	0	0	2
TEA	MA							2	2	4							
Tot	als	31	70	11	28	13	20	14	27	41	18	86	15	17	8	9	200

2nd Half: 18-38 .474 Game: .443 2nd Half: 7-18 .389 Game: .393 2nd Half: 12-17 .706 Game: .650 FG% 3-Pt. FG% F Throw%

**Total** 73 86 Score by Periods UNLV

Michigan 77, Arkansas 62 Final Four > Semifinal > March 25, 1997 Madison Square Garden > New York, N.Y. > Att.: 13,841

		Tot-	FG	3-P	t			Ret	ound	ls							
##	Player	FG	FGA	FG	FGA	FT	FTA	0F	DE	Tot	PF	TP	Α	TO	BLK	S	MIR
30	Maceo Baston *	3	7	0	0	3	6	4	6	10	2	9	0	1	4	0	30
23	Maurice Taylor *	6	9	0	0	7	10	4	11	15	0	19	2	3	1	4	37
54	Robert Traylor *	3	8	0	0	1	4	2	4	6	4	7	0	4	2	1	23
11	Louis Bullock *	6	12	3	6	0	1	1	0	1	4	15	0	3	0	1	29
21	Travis Conlan *	0	1	0	0	2	2	1	2	3	3	2	5	5	0	0	26
4	Brandon Hughes	3	8	0	0	4	5	0	3	3	4	10	3	1	0	0	30
32	Jerod Ward	4	8	2	3	5	7	0	3	3	1	15	0	2	0	2	18
34	Tai Streets	0	0	0	0	0	0	0	0	0	1	0	0	1	0	0	2
24	Ron Oliver	0	1	0	0	0	0	0	0	0	0	0	0	1	0	0	2
10	Darius Taylor	0	1	0	0	0	0	1	0	1	0	0	0	0	0	0	1
3	Ryan DeKuiper	0	1	0	0	0	0	1	0	1	0	0	0	0	0	0	1
55	Peter Vignier	0	0	0	0	0	0	0	1	1	0	0	0	0	0	0	1
TEA	MA							1	0	1							
Tot	als	27	59	4	15	13	20	11	27	38	25	71	15	25	3	7	200
FG	%	1st	Half:	11-23	.478	1	2nd	Half:	16-3	6 .44	4	Gan	ie: .4	46	DEAL	)B/	ILL
3-P	t. FG%	1st	Half:	3-5 .0	600		2nd	Half:	1-10	.100	)	Gam	e: .5	56	REBO	JUN	IDS

Ar	kansas																
		Tot-	FG	3-P	t			Rel	ounc	İs							
##	Player	FG	FGA	FG	FGA	FT	FTA	0F	DE	Tot	PF	TP	Α	TO	BLK	S	M
4	Glendon Alexander 1	1	11	1	7	0	2	1	2	3	3	3	2	2	0	1	1
55	Derek Hood *	4	11	0	1	1	2	8	2	10	4	9	0	1	1	1	3
31	Nick Davis *	3	8	0	0	0	0	3	3	6	5	6	0	0	1	0	1
12	Kareem Reid *	6	15	1	3	6	9	1	2	3	4	19	2	1	0	4	3
22	Pat Bradley *	3	11	3	8	1	2	2	1	3	4	10	4	4	0	1	3
23	Tarik Wallace	2	10	2	7	1	3	1	3	4	3	7	2	2	0	2	2
5	Ali Thompson	1	4	0	0	0	0	1	0	1	3	2	0	0	1	0	1
33	Lee Wilson	2	3	0	0	0	0	1	1	2	4	4	0	3	0	0	1
20	Steve Green	0	3	0	3	0	0	1	0	1	0	0	0	0	0	0	
24	Guy Whitney	0	0	0	0	0	0	0	0	0	0	0	0	0	0	0	

FG% 3-Pt. FG% F Throw% 1st Half: 2-10 .200 1st Half: 4-12 .333

Officials: Leroy Hendricks, Joe Mingle, John Hughes Technical fouls: None Attendance: 13,841

Connecticut 74, Arkansas 64 Final Four > Third-Place Game > March 27, 1997 Madison Square Garden > New York, N.Y. Att.: 15,898

Co	nnecticut																
		Tot-	FG	3-P	t			Ret	ound	s							
##	Player	FG	FGA	FG	FGA	FT	FTA	0F	DE	Tot	PF	TP	Α	TO	BLK	S	MIN
15	Kevin Freeman *	5	6	0	0	3	4	4	4	8	3	13	0	4	0	1	34
3	Rashamel Jones *	2	6	1	1	0	0	2	5	7	1	5	4	1	0	1	27
43	Jake Voskuhl *	1	3	0	0	0	2	2	1	3	2	2	5	0	1	1	24
32	Richard Hamilton *	7	16	5	8	0	0	1	7	8	1	19	4	4	0	1	35
21	Ricky Moore *	4	8	2	3	0	1	1	2	3	1	10	2	6	0	0	31
30	Monquencio																
	Hardnett	7	12	3	4	0	0	0	3	3	0	17	3	0	0	1	22
22	Antric Klaiber	1	4	0	0	4	8	5	1	6	2	6	0	0	0	0	14
31	Sam Funchess	1	1	0	0	0	0	1	1	2	1	2	0	0	0	0	7
24	Dion Carson	0	1	0	0	0	0	0	0	0	0	0	0	0	0	0	4
20	Kyle Chapman	0	0	0	0	0	0	0	0	0	0	0	0	0	0	0	- 1
10	Ruslan Inyatkin	0	0	0	0	0	0	0	0	0	1	0	0	1	0	0	- 1
TEA	M							2	1	3							
Tot	als	28	57	11	16	7	15	18	25	43	12	74	18	16	1	5	200
FG	6		lalf:		.533	,			12-2	7 .44	4		ie: .49		DEAL		

		Tot-	FG	3-P	t			Rei	ounc	IS							
##	Player	FG	FGA	FG	FGA	FT	FTA	0F	DE	Tot	PF	TP	Α	TO	BLK	S	M
4	Glendon Alexander 1	4	10	0	2	0	0	0	0	0	1	8	1	2	0	2	3
55	Derek Hood *	4	8	0	0	0	1	1	6	7	2	8	2	0	1	1	3
31	Nick Davis *	5	10	0	0	0	0	3	4	7	2	10	2	1	3	2	2
12	Kareem Reid *	2	7	1	2	2	2	0	1	1	4	7	7	2	0	3	3
22	Pat Bradley *	6	9	6	8	0	0	1	0	1	3	18	1	5	0	3	3
23	Tarik Wallace	2	5	1	3	0	0	1	1	2	0	5	0	1	0	0	- 1
33	Lee Wilson	3	4	0	0	2	4	0	1	1	0	8	0	1	0	0	1
5	Ali Thompson	0	2	0	0	0	0	1	0	1	1	0	0	0	1	1	1
41	Chris Walker	0	1	0	0	0	0	0	0	0	2	0	0	0	0	0	
20	Steve Green	0	1	0	1	0	0	0	0	0	0	0	0	1	0	0	
21	Landis Williams	0	1	0	0	0	0	0	0	0	0	0	0	0	0	0	
24	Guy Whitney	0	0	0	0	0	0	0	0	0	0	0	0	0	0	0	
13	Lance Keeling	0	1	0	1	0	0	0	0	0	0	0	0	0	0	1	
TEA	M							3	3	6							
Tot	als	26	59	8	17	4	7	10	16	26	15	64	13	13	5	13	3 20

Officials: Tom Lopes, Donnee Gray, Ed Corbett Technical fouls: None Attendance: 15,898







1 0

1977

3.

**Associated Press** 

Michigan

Kentucky

Syracuse

Marquette

10. Notre Dame

11. Alabama

12. Detroit

14. Utah

16.

13. Minnesota

15. Tennessee

19 Louisville

**United Press** 

International

Michigan

LICI A

UNLV

10. Utah

Kentucky

San Francisco

North Carolina

ARKANSAS

Tennessee

Syracuse

11. Kansas St.

12 Cincinnati

13. Louisville

14. Marquette

17. Minnesota

Kentucky

DePaul

Duke

Michigan St.

Notre Dame

Marquette

Louisville

11. San Francisco

12 New Mexico

13. Indiana

ARKANSAS

18. Alabama

19. Detroit

20 Purdue

1978

2. UCLA

4

6.

10. Kansas

Providence

Indiana St.

Kansas St.

17. UNC-Charlotte

18. ARKANSAS

20. Virginia Military

North Carolina

San Francisco

Wake Forest

UCLA

UNLV











Florida St.

16. North Carolina

Texas

18. Detroit

Miami (Ohio) Pennsylvania

#### UPI

Kentucky

UCLA

Marguette

#### New Mexico

5. Michigan St. 6. **ARKANSAS** 

EARS

DePaul

8. Kansas

Duke 9.

North Carolina 10.

Notre Dame Florida St.

13. San Francisco 14. Louisville

15. Indiana

16. Houston 17 Utah St

18. Utah Texas

Georgetown

#### 1979

#### AΡ

Indiana St 2. UCLA

3. Michigan St.

Notre Dame

**ARKANSAS** 

DePaul LSU

8 Syracuse

9 North Carolina 10. Marquette

11. Duke

San Francisco 12.

Louisville

14. Pennsylvania

15. Purdue

Oklahoma

17 St John's (N Y)

18. Rutgers

19. Toledo Iowa

#### UPI

Indiana St.

2 UCLA

North Carolina 3

4. Michigan St.

5. Notre Dame 6. **ARKANSAS** 

7. Duke

8. DePaul

9. LSU

10. Syracuse

11. lowa

12. Georgetown

13. Marquette

14. Purdue

15.

Texas

16. Temple

17. San Francisco

18 Tennessee

19 Louisville

DePaul

Virginia

Oregon St.

Arizona St.

North Carolina

Notre Dame

Kentucky

20. Detroit 1981

AP

2

3

4. LSU

6.

#### AΡ

Houston

Louisville

3. St. John's (N.Y.)

Virginia

5. Indiana

6. UNIV

**UCLA** 

North Carolina 8.

**ARKANSAS** 9.

10. Missouri

11. Boston College 12. Kentucky

13. Villanova

14. Wichita St.

15. UT-Chattanooga

16. N.C. St.

17. Memphis St.

18. Georgia

19. Oklahoma St.

20. Georgetown

#### UPI

**ALL-TIME FINAL** 

POLL RANKINGS

9. Indiana

11. Wake Forest

12. Louisville

15. Tennessee

17. Wyoming

18. Maryland

19. Illinois

1982

3. Virginia

4.

5.

6

7.

8. Idaho

10. Tulsa

17.

19. UCLA

UPI

3.

5.

6.

8 Idaho

9.

10.

11. Tulsa

16. Brigham Young

20. ARKANSAS

North Carolina

DePaul

Oregon St.

Georgetown

Memphis St.

11. Fresno St.

13. Alabama

15. Kentucky

20. Louisville

DePaul

Virginia

Oregon St.

Missouri

Minnesota

Georgetown

Memphis St.

Fresno St.

Alabama

14. Kentucky

15. Wyoming

16. Iowa

13. ARKANSAS

17. West Virginia

19. Wake Forest

18. Kansas St.

20. Louisville

1983

16. Iowa

12. ARKANSAS

14 West Virginia

Ala.-Birmingham

Wake Forest

North Carolina

Minnesota

Missouri

10. UCLA

13. Iowa

14. Utah

Houston

2. Louisville

St. John's (N.Y.) 3. 4 Virginia

Indiana

5. 6. UNLV

7. **UCLA** 

North Carolina 9. **ARKANSAS** 

10. Kentucky

11. Villanova 12 Missouri

13. Boston College

14. N.C. St.

15. Georgia

16. UT-Chattanooga Memphis St.

18. Illinois St.

19 Oklahoma St

20. Georgetown

#### ESPN/USA Today

N.C. State 1.

Houston

3. Louisville

4. Georgia 5.

Virginia Kentucky

6. 7. North Carolina

St.John's (N.Y.)

Indiana

10. ARKANSAS

11. Villanova

12. Memphis State 13. Boston College

14. Iowa

15. Wichita State

16. UCLA

17. Ohio State

18. UNLV

19. Missouri

20. Georgetown

21. Fresno State 22 Utah

23. Syracuse

24. Washington St.

25. Tennessee

#### 1984

#### ΔΡ

North Carolina

1 2. Georgetown

3. Kentucky

4. DePaul 5. Houston

Illinois

Oklahoma

ARKANSAS 8. 9. Texas-FI Paso

10. Purdue

11. Maryland 12. Tulsa

13. UNLV

15. Washington

19. Wake Forest

North Carolina

Georgetown

ARKANSAS

Texas-El Paso

Oklahoma

Kentucky

Houston

20. Temple

18.

UPI

2

3.

4. DePaul

5.

6 Illinois

7.

9.

10. Maryland

11. Purdue

12. Tulsa

13. UNLV

14 Duke

18. Indiana

19. Auburn

20. Oregon St.

ESPN/USA Today

5. Illinois

6. DePaul

7 Virginia

8

9.

10. UNLV

11. Indiana

Maryland

13. ARKANSAS

14. Oklahoma

15. Dayton

17. Purdue

21. Tulsa

22. Duke

24 SMU

1985

2

3

5.

6.

7.

9.

25. Temple

ESPN/USA Today

Villanova

Georgetown

St.John's (N Y)

Georgia Tech

Oklahoma

Michigan

10. N.C. State

12. Loyola (III.)

15. Boston College

11 Illinois

13. Duke

14. Auburn

Memphis State

North Carolina

Louisiana Tech

23. Michigan

16 Louisville

18. Syracuse

19. Washington

Texas-El Paso

Georgetown

North Carolina

Wake Forest

Memphis State

Houston

Kentucky

15. Washington

16. Memphis St.

Syracuse

16. Memphis St.

17. Oregon St. 19. Va. Commonwealth Syracuse 20. UNLV

21. Ala.-Birmingham 22. Alabama

23. UCLA

17. Syracuse

18. Maryland

24. Kentucky 25. ARKANSAS

#### 1989

#### UPI

Arizona

Georgetown

3. Illinois

4. North Carolina Oklahoma

6. Indiana 7. Duke

8. Missouri 9 Syracuse

10. Michigan

Seton Hall 11. 12. Stanford

13. Louisville

14. UNLV 15. lowa

16 Florida St 17. ARKANSAS

18. N.C. St. 19. West Virginia

#### 20. Alabama

ESPN/USA Today Michigan 1.

2 Seton Hall

3 Illinois

4. Duke

5. Georgetown

6. Syracuse

Arizona

8. North Carolina 9. UNIV

10 Indiana 11 Missouri

Oklahoma 12.

13. Louisville 14. N.C. State

Virginia 15. Iowa

16.

17. Minnesota 18. West Virginia

19 Ball State

20. ARKANSAS 21. Stanford

22. Florida State Texas-El Paso

#### 24. South Alabama

25 LICLA

1990

#### AΡ

5.

6

7.

Oklahoma 1.

UNLV

3. Connecticut 4. Michigan St.

Kansas Syracuse

ARKANSAS

8. Georgetown Georgia Tech 9.

10. Purdue

11. Missouri

- 12 La Salle
- 13. Michigan
- 14. Arizona
- 15. Duke
- 16. Louisville
- 17. Clemson
- 18. Illinois
- 19. LSU
- 20. Minnesota
- 21. Loyola (Calif.)
- 22. Oregon St.
- 23. Alabama
- 24. New Mexico St. Xavier (Ohio)

#### UPI

- Oklahoma
- 2. UNLV
- Connecticut 3. Michigan St.
- 4. 5. Kansas
- 6. Syracuse
- Georgia Tech
- 8. **ARKANSAS**
- 9. Georgetown
- 10. Purdue
- 11. Missouri 12. Arizona
- 13. La Salle
- 14. Duke 15. Michigan
- 16. Louisville
- 17. Clemson
- 18. Illinois
- 19. Alabama 20. New Mexico St.

#### ESPN/USA Today

- 1. UNLV
- 2. Duke
- 3. Georgia Tech 4.

#### ARKANSAS

- Connecticut
- 6 Purdue
- Michigan State Minnesota
- Loyola-
- Marymount (Calif.)
- 10. Syracuse
- Oklahoma 12 Texas
- 13. Clemson
- 14. Kansas
- 15. Georgetown
- 16. Alabama
- 17. Xavier (Ohio)
- 18. Michigan
- 19. La Salle
- 20 Missouri
- 21. Arizona 22 Ball State
- 23. UCLA
- 24. Louisville
- 25. North Carolina

#### 1991

#### AP

- 1. UNIV
- ARKANSAS
- Indiana
- 4. North Carolina
- 5. Ohio St.
- 6. Duke
- 7 Syracuse
- 8. Arizona
- Kentucky 9.
- 10. Utah 11. Nebraska
- 12. Kansas

- 13. Seton Hall
- 14 Oklahoma St
- 15 New Mexico St 16. UCLA
- 17. East Tennessee St.
- 18. Princeton 19. Alabama
- St. John's (N.Y.)
- 21. Mississippi St.

- 22. LSU
- 23 Texas
- 24. DePaul Southern Miss

CA

A

- UPI UNIV
- **ARKANSAS** 2.
- 3. Indiana
- North Carolina 4
- 5. Ohio St.
- 6. Duke
- Arizona Syracuse
- Nebraska 9.
- 10 Utah 11 Seton Hall
- 12. Kansas
- Oklahoma St. 13.
- 14. UCLA
- East 15. Tennessee St.
- Alabama
- 17. New Mexico St.
- 18. Mississippi St.
- 19. St. John's (N.Y.)
- 20. Princeton
- 21. LSU 22. Michigan St.
- 23. Georgetown
- 24. N.C. St. 25. Texas
- - ESPN/USA Today
    - Duke
    - UNLV 2
    - 3. Kansas North Carolina
    - ARKANSAS
    - Seton Hall
    - 6.
    - St. John's (N.Y.) Ohio State
    - 8. 9. Indiana
    - 10 Arizona
    - 11. Temple Utah
    - Oklahoma State
    - Alabama 14.
    - Connecticut 15
    - 16. Syracuse
    - 17. Kentucky
    - 18. E. Michigan
    - 19. Nebraska
    - 20. Georgetown
    - Pittsburgh
    - 22. New Mexico St.
    - 23. N.C. State
    - 24. E. Tennessee St.

#### 25 LICLA 1992

#### ΑP

- Duke
- 2. Kansas
- 3. Ohio St
- 4. UCLA
- 5 Indiana Kentucky 6.
- 7. UNIV
- Southern Cal 8.
- ARKANSAS 10
- Arizona Oklahoma St. 11.
- 12 Cincinnati
- 13 Alahama
- 14. Michigan St.
- 15. Michigan Missouri 16.
- Massachusetts North Carolina
- 19. Seton Hall 20 Florida St
- 21. Syracuse 22. Georgetown
- 23. Oklahoma 24. DePaul
- LSU
- 1. Duke

UPI

- 2 Kansas
- LICI A 3
- Ohio St. 4.
- Arizona 5.
- Indiana
- Southern Cal
- **ARKANSAS**

- 10. Oklahoma St.
- 11. Michigan St.
- 13. Alabama
- North Carolina 15.
- 16.
- 17. Michigan 18. Seton Hall
- 20. Syracuse
- 22.
- 24. St. John's (N.Y.)
  - ESPN/USA Today
  - Indiana 2
  - 3. Michigan Ohio State
  - Cincinnati
  - Kansas
  - 10. ARKANSAS
  - 11. Southern Cal
  - 13. Seton Hall
  - 14. Florida State

  - 18 Missouri

  - Texas-El Paso

#### 23. 24. Syracuse 25. LSU

- 3.
- 5 Arizona 6. Seton Hall
- Cincinnati
- 8.
- Kansas 10. Duke
- 12. ARKANSAS
- 14. Massachusetts
- 15. Louisville 16. Wake Forest
- 18. Georgia Tech
- 19. Utah
- 21 New Mexico
- New Mexico St. 24. UNLV 25.
- Indiana
- 3. Kentucky
- Arizona Kansas

9

A

- Kentucky

- 12. Missouri
- Cincinnati 14.
- Florida St.
- 19. Georgetown
- 21. Massachusetts Oklahoma 23. DePaul
- Tulane
- Duke
- 6. Kentucky
- 8. UCLA Oklahoma St. 9
- 12. North Carolina
- 15. Massachusetts
- 16. Arizona17. Memphis State
- 19. Alabama
- 20. Michigan State 21. Georgia Tech

#### Georgetown

- 1993

  - Indiana Kentucky
  - Michigan North Carolina
- 4.
- Vanderbilt
- 11. Florida St.
- 13 lowa
- New Orleans
- 20 Western Kentucky
- 22. Purdue 23. Oklahoma St.
- North Carolina 2 Michigan
  - Seton Hall Cincinnati Vanderbilt

- 10. Duke
- 11. Florida St. 12. ARKANSAS
- 13. Iowa
- Louisville 14. Wake Forest
- 16. Massachusetts
- 17. Utah
- 18. New Orleans
- 19. Georgia Tech
- Purdue 20. UNLV 21.
- Oklahoma St. 22. Virginia Western Kentucky
- New Mexico St.
- ESPN/USA Today North Carolina
- Michigan 3. Kentucky Kansas
- Indiana 6. Cincinnati
- 7. 8. Vanderbilt Duke 9
- 10. ARKANSAS Seton Hall 11. Arizona
- 13. Temple 14. Wake Forest

Florida State

- 15. Louisville Western Kentucky 16.
- California 17. Virginia 18. Iowa
- Utah 21 George Washington

23. Xavier-Ohio

LICI A

Massachusetts

#### 24 25. Minnesota

3

19.

20.

- 1994 North Carolina
- 2. **ARKANSAS** Purdue
- 4. Connecticut 5. Missouri
- 6. Duke Kentucky
- Massachusetts 9. Arizona Louisville
- Michigan 11 12. Temple

10.

13.

16.

19

20.

21 Marquette

24.

25

5.

9.

10. Louisville

11.

12

- Kansas Florida 14. Syracuse
- California 17. UCLA 18 Indiana Texas

Oklahoma St

22. Nebraska Minnesota St. Louis

Cincinnati

- UPI **ARKANSAS** 1.
- North Carolina 2. 3. Purdue Connecticut Missouri
- 6. Duke 7. Massachusetts 8 Kentucky Arizona
- Temple Kansas Syracuse 15 Florida

Michigan

- 16 California
- 17 UCLA
- 18. Indiana
- Oklahoma St. 19.
- Marquette 20.
- Texas
- 22. St. Louis 23. Minnesota
- 24 Nebraska 25 Ala -Birmingham
- ESPN/USA Today
- ARKANSAS 1.
- Duke 3. Arizona
- 4. Florida 5. Purdue
- 6. Missouri

Connecticut

- 8. Michigan North Carolina 9.
- Louisville Boston College
- 12. Kansas 13. Kentucky
- 14. Syracuse 15. Massachusetts
- 17. Marquette 18. Temple Tulsa
- 22. UCLA

ΑP

24. Texas

- Kentucky Wake Forest 3 North Carolina 4.
- Massachusetts
- 10. Maryland
- 12. Purdue 13.
- 16. Arizona St.
- 24. Iowa St.
- **UCLA** Kentucky 2.
- 6. **ARKANSAS** 7 Massachusetts
- Purdue 12. 13. Arizona
- 18. Utah

- ARKANSAS Connecticut
- Michigan St. 11
- 14. Oklahoma St 15. Arizona
- 19 Utah 20. Alabama 21. Western

Kentucky

Georgetown

- 25. Syracuse
- Wake Forest
- 8. Connecticut Villanova 9.
  - 14. Virginia 15. Arizona St. 16. Oklahoma St.
- 19. Oklahoma 20. Alabama

- 16. Indiana
- 20. Maryland 21. Oklahoma State 23. Minnesota

25. Pennsylvania

#### 1995

2

8.

- UCLA
- 5. Kansas
- 9. Villanova
- Virginia
- 17. Oklahoma 18. Mississippi St.

#### 23. Missouri

1.

- UPI
- Kansas 5. North Carolina
- 10. Michigan St. Maryland
- 17. Mississippi St.

21. Syracuse

22t Missouri

15. 16. 17. 18. 19.

> 23. Villanova

3.

4.

8.

9.

13.

14.

20.

Michigan State 20. Alabama 21. 22. Utah

24. Texas

25. Arizona

- 1996
- ESPN/USA Today Kentucky Massachusetts Syracuse

Mississippi St.

Connecticut

Wake Forest

Georgia Tech

- 5. Kansas Cincinnati 6. 7 Georgetown
- 10. Texas Tech Arizona 12. Utah
- Louisville 15 Purdue Georgia 16. Villanova 18. ARKANSAS

Iowa State

24. North Carolina

North Carolina

Connecticut

25 New Mexico

Kansas

Duke

21. Virginia Tech 22. lowa 23 Marquette

19. UCLA

1998

AΡ

1.

2

3.

6.

7. Utah

8.

12.

13.

15.

20.

21. Syracuse

22.

- 4. Arizona Kentucky 5.
- Princeton 9 Cincinnati 10 Stanford Purdue 11. Michigan

Ole Miss

South Carolina

TCU 16. Michigan St. 17. ARKANSAS 18 New Mexico

Maryland

19. UCLA

Xavier 24. Temple 25 Murray St.

Illinois 23.

- following 1996 season
- UPI poll discontinued

LICI A

Kentucky

Virigina

Maryland

Tulsa

Connecticut

Wake Forest

Mississippi St.

Arizona State

Georgetown

Syracuse

Missouri

Purdue

Massachusetts

2.

4.

5.

6.

7.

8.

9.

10. Kansas

11.

14. Memphis

22t. Iowa St.

24. Oregon

25. Stanford

ESPN/USA Today

Oklahoma State

- **ARKANSAS** Purdue 9 North Carolina Michigan St. 10.
  - Rhode Island 11.
  - UCLA 12. 13.

ESPN/USA Today

Utah

Duke

Arizona

Connecticut

Kentucky

Stanford

North Carolina

1

2.

3.

7.

8 Kansas

- Syracuse Cincinnati
- 15. Maryland
- 16 Princeton 17. Michigan
- West Virginia 18. 19. South Carolina Ole Miss
- 21. New Mexico 22. ARKANSAS
- 23. Valparaiso 24. Washington 25. TCU

20.

1999

ΑP

- Duke 2 Michigan St.
- 5. Maryland Utah 6. Stanford

10.

19 Indiana

20.

2

3.

4

8.

9.

- 11. Cincinnati 12. Arizona 13. North Carolina
- Charleston 17. ARKANSAS 18. Wisconsin
- 22 Kansas 23. Florida

**UNC-Charlotte** 

New Mexico

Connecticut

Michigan St.

- ESPN/USA Today Duke
- Ohio St. 5t. Kentucky
- 11. Cincinnati 12t. Miami (Fla.)

10 Utah

15. lowa

16. Arizona

17 Florida

19. Oklahoma

20. Miami (Ohio) UCLA 21. Purdue 23.

18 North Carolina

25. ARKANSAS

- 3. Connecticut Auburn
- Kentucky St. John's (N.Y.) Miami (Fla.)
- 14 Ohio St 15. UCLA College of 16.
- Tennessee 21 Iowa
- St. John's (N.Y.) Auburn Maryland

Stanford

- 12t. Gonzaga Temple
  - Kansas Southwest Missouri St

























UA BASKETBALL // IN THE NBA

# A COM

96

# RAZORBACKS IN CHE NBA

ARKANSAS' FIRS Name	T ROU Pos.	ND NBA Year	DRAFT CHOICES Team	
Joe Johnson	G/F	2001	Boston Celtics	10th
Corliss Williamson	F	1995	Sacramento Kings	13th
Lee Mayberry	G	1992	Milwaukee Bucks	23rd
Oliver Miller	С	1992	Phoenix Suns	22nd
Todd Day	G	1992	Milwaukee Bucks	8th
Joe Kleine	С	1985	Sacramento Kings	6th
Alvin Robertson	F	1984	San Antonio Spurs	7th
Darrell Walker	G	1983	New York Knicks	12th
Sidney Moncrief	G/F	1979	Milwaukee Bucks	5th
Ron Brewer	G	1978	Portland Trail Blazers	7th

#### RAZORBACKS IN THE NBA DRAFT

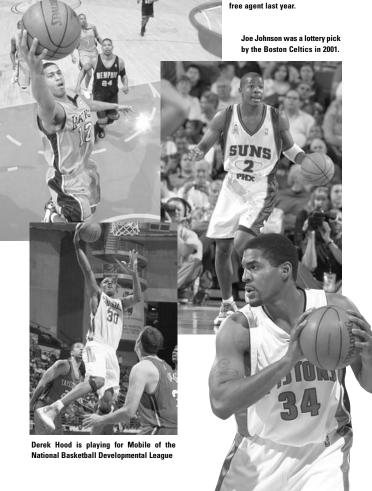
Year	Name	Team	Round/ Pick	Overall Pick
1948	George Kok	Indianapolis Olympians*	na	na
1948	Melvin McGaha	New York Knicks	na	na
1948	Alvin Williams	Washington Capitals*	na	na
1949	Kenneth Kearns	New York Knicks	na	na
1950	James Cathcart	Washington Capitals*	na	na
1951	Bob Ambier	Tri-Cities Blackhawks	na	na
1953	Walter Kearns	Minneapolis Lakers	na	na
1953	Eugene Lambert Jr.	Rochester Royals	na	na
1958	Fred Grim	Syracuse Nationals	5/6	37
1962	Jerry Carlton	St. Louis Hawks	13/2	94
1973	Terry Martin	Chicago Bulls	3/4	39
1974	Dean Tolson	Seattle SuperSonics	5/8	80
1974	Dennis White	Kansas City-Omaha Kings	10/6	167
1978	Ron Brewer	Portland Trail Blazers	1/7	7
1978	Marvin Delph	Buffalo Braves	3/21	65
1979	Sidney Moncrief	Milwaukee Bucks	1/5	5
1979	Steve Schall	San Antonio Spurs	5/18	106
1980	Alan Zahn	San Antonio Spurs	7/15	110
1981	U.S. Reed	Kansas City Kings	5/12	104
1982	Scott Hastings	New York Knicks	2/6	29
1982	Tony Brown	New Jersey Nets	4/13	82
1982	Keith Peterson	Dallas Mavericks	8/4	165
1983	Darrell Walker	New York Knicks	1/12	12
1984	Alvin Robertson	San Antonio Spurs	1/7	7
1984	Leroy Sutton	Dallas Mavericks	8/14	165
1985	Joe Kleine	Sacramento Kings	1/6	6
1985	Charles Balentine	Sacramento Kings	6/4	120
1988	Andrew Lang	Phoenix Suns	2/3	28
1992	Todd Day	Milwaukee Bucks	1/8	8
1992	Oliver Miller	Phoenix Suns	1/22	22
1992	Lee Mayberry	Milwaukee Bucks	1/23	23
1992	Isaiah (Butch) Morris	Miami Heat	2/10	37
1995	Corliss Williamson	Sacramento Kings	1/13	13
1996	Darnell Robinson	Dallas Mavericks	2/29	58
2001	Joe Johnson	Boston Celtics	1/10	10

#### **ACTIVE HOGS IN THE PROS**

Name	Pos.	Last Year at UA	Team
Sunday Adebayo	G/F	1998	Perth (Australia)
Pat Bradley	G	1999	Saint-Etienne (France)
Nick Davis	F	1998	San Carlos (Dominican Republic)
Brandon Dean	G	2002	Harlem Globetrotters
Derek Hood	F	1999	Mobile (NBDL)
Joe Johnson	G/F	2001	Phoenix Suns (NBA)
Clint McDaniel	G	1995	Kecskemeti Univer KSE (Hungary)

Name	Pos.	Last Year at UA	Team
Oliver Miller	С	1992	Gary (CBA)
Jannero Pargo	G	2002	Los Angeles Lakers (NBA)
Kareem Reid	G	1999	Pennsylvania (USBL)
Davor Rimac	F	1995	BC Lugano (Switzerland)
Dwight Stewart	F/C	1995	La Palma (Spain)
Scotty Thurman	G/F	1995	Champville (Lebanon)
Corliss Williamson	F	1995	Detroit Pistons (NBA)
Lee Wilson	С	1997	Spojinia Stargard (Poland)

Jannero Pargo made the Los Angeles Lakers' roster as a free agent last year.



Corliss Williamson won the NBA's Sixth Man of the Year award in 2002. (Photo courtesy of Allen Einstein, NBAE, Getty Images)

# Ja Basketball // All-americans

# ARKANSAS' ALL-AMERICANS



**John Adams** 1941 – Helms Foundation 1st/ *Converse Yearbook 2nd* 



Ron Brewer 1978 – Converse & USBWA 1st/AP 2nd



**Todd Day** 1992 – NABC & TSN 2nd/AP & UPI 3rd 1991 – AP 2nd/NABC 3rd



Marvin Delph 1978 – Converse Yearbook 2nd



George Kok 1946 – *The Sporting News* 2nd 1948 – AP 3rd



**Gene Lambert** 1929 – Helms Foundation 1st



Lee Mayberry 1992 – AP/NABC 3rd



Sidney Moncrief 1979 – AP, *Converse*, NABC & USBWA 1st/TSN & UPI 2nd 1978 – UPI 2nd/AP & NABC 3rd



1929 – College Humor Magazine



Ike Poole 1936 – Helms Foundation 1st/Converse 2nd



Jack Robbins 1938 – NEA 3rd



Alvin Robertson 1984 – UPI 2nd/AP 3rd



Glen Rose 1928 – Helms Foundation 1st (1978 NABC Golden Anniversary Award)



Wear Schoonover 1930 – College Humor Magazine 2nd



James "Doc" Sexton 1931 – College Humor Magazine 3rd



**Darrell Walker** 1983 – AP, *Converse* & UPI 2nd



Corliss Williamson 1995 – TSN 1st/AP, NABC, UPI, USBWA 2nd 1994 – AP, NABC, UPI, USBWA 2nd

#### **FRESHMAN ALL-AMERICANS**



1993 – The Sporting News 1st



Joe Johnson 2000 – Basketball Times 2nd



Corliss Williamson 1993 – The Sporting News 1st

#### **HONORABLE MENTION SELECTIONS**

Tommy Boyer 1963, UPI

Marvin Delph 1977, AP/TSN

**Sidney Moncrief** 1977, AP/TSN

Scotty Thurman 1994, AP; 1995, AP

#### **LEGEND**

AP – Associated Press Converse – *Converse Yearbook* NABC – National Association of Basketball Coaches TSN – *The Sporting News* UPI – United Press International USBWA – United States Basketball Writers Association Note: AP (1948-) and UPI (1949-96) selected only a first team until 1951; College Humor Magazine selected teams from 1929-33 and in 1936; Converse Yearbook selected teams from 1932-83, the Helms Foundation (1920-68) selected only a first team; the NABC selected only a first team until 1948; NEA (Newspaper Enterprise Association) selected teams from 1917-73, The Sporting News selected teams from 1943-46 and since 1997, and the USBWA (United States Basketball Writers Association) selected a 10-player first team from 1957-83, five-player first and second teams from 1984-97 and added a third team in 1998.





**UA BASKETBALL //** HONORS

#### ARKANSAS' ALL-SOUTHEASTERN **CONFERENCE SELECTIONS**

2001	Joe Johnson, Coaches' 2nd, AP 3rd
	Jannero Pargo, AP & Coaches' 3rd

2002 Jannero Pargo, AP & Coaches' 3rd

2000 Joe Johnson, AP 2nd, Coaches' 3rd

1999 Derek Hood, AP & Coaches' 2nd

1998 Nick Davis, AP 1st, Coaches' 2nd Pat Bradley, AP & Coaches' 2nd

1997 Pat Bradley, AP & Coaches' 3rd Derek Hood, AP & Coaches' 3rd

1995 Scotty Thurman, AP & Coaches' 1st Corliss Williamson, AP & Coaches' 1st Corey Beck, AP 3rd Clint McDaniel, AP 3rd

1994 Scotty Thurman, AP & Coaches' 1st Corliss Williamson, AP & Coaches' 1st

1993 Scotty Thurman, AP 2nd, Coaches' 1st Darrell Hawkins, AP 3rd, Coaches' 2nd Corliss Williamson, Coaches' 2nd

Todd Day, AP, Coaches' 1st Lee Mayberry, AP, Coaches' 1st Oliver Miller, AP 3rd

\* Coaches began selecting more than one team following the 1992 season

#### **SEC ALL-FRESHMAN SELECTIONS**

2003 Jonathon Modica

2000 Joe Johnson

Glendon Alexander 1997

Kareem Reid 1996

1994 Darnell Robinson

1993 Scotty Thurman Corliss Williamson

#### SEC PLAYERS OF THE WEEK

2002 Jannero Pargo, Dec. 17 & Jan. 21

2001 Jannero Pargo, Jan. 21

1998 Kareem Reid, Dec. 15



Jonathon Modica made the SEC all-freshman team last year, in addition to a national, 20-player all-freshman squad selected by CollegeInsider.com.

1995	Corliss Williamson, Feb. 13
	Scotty Thurman, Feb. 20

Scotty Thurman, Feb. 7 & Feb. 21 Corliss Williamson, Feb. 28

1992 Todd Day, Jan. 13 & March 2

#### SEC ALL-DEFENSIVE TEAM (Selected in 1991 and 1992)

1992 Lee Mayberry

#### **ARKANSAS' ALL-SOUTHWEST CONFERENCE SELECTIONS**

(First team only)

1991 Todd Day Lee Mayberry Oliver Miller

1990 Todd Day Lee Mayberry

1989 Keith Wilson

1988 Ron Huery

1985 Joe Kleine

1984 Joe Kleine Alvin Robertson

1983 Darrell Walker

1982 Scott Hastings

1981 Scott Hastings Scott Hastings

1979 Sidney Moncrief

1978 Ron Brewer Marvin Delph Sidney Moncrief

1977 Ron Brewer Marvin Delph Sidney Moncrief

1975 Kent Allison Robert Birden

1974 Dean Tolson

1973 Martin Terry

1972 Martin Terry

Tommy Boyer 1963

1962 Jerry Carlton Tommy Boyer

1961 Clyde Rhoden Pat Foster

1960 Clyde Rhoden

Fred Grim 1958

1956 Jerald Barnett Manuel Whitley

1951 D.L. Miller

1950 Jim Cathcart



Corev Beck earned All-SEC honors in 1995 and made the Final Four all-tournament



1 8	94
1949	Kenneth Kearns
1948	George Kok
1947	Alvin Williams
1946	George Kok
1945	George Kok
1944	Deno Nichols Billy Flynt
1943	Gordon Carpent Clayton Wynne
1942	R.C. Pitts
1941	Johnny Adams John Freiberger Howard Hickey
1940	Howard Hickey
1939	Johnny Adams
1938	Don Lockard

1945	George Kok
1944	Deno Nichols Billy Flynt
1943	Gordon Carpenter Clayton Wynne
1942	R.C. Pitts
1941	Johnny Adams John Freiberger Howard Hickey
1940	Howard Hickey
1939	Johnny Adams
1938	Don Lockard Jack Robbins
1937	Don Lockard Jack Robbins
1936	Elwin Gilliland Jim Lee Howell Ike Poole
1935	Taft Moody Ike Poole



Taft Moody

Tom Murphy

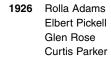
1934

1933

1929 Tom Pickell Gene Lambert Sr. Wear Schoonover

1928 Glen Rose Tom Pickell Gene Lambert Sr. Wear Schoonover

1927 Glen Rose Harold Steele Tom Pickell



1925 Rolla Adams

#### **ARKANSAS' NATIONAL ASSOCIATION** OF BASKETBALL COACHES (NABC) **ALL-DISTRICT SELECTIONS**

Jannero Pargo, 1st 2002 2001 Joe Johnson, 1st Derek Hood, 2nd 1999 Kareem Reid, 2nd

1997 Kareem Reid, 2nd

1998

1995 Corliss Williamson, 1st Scotty Thurman, 2nd

Kareem Reid, 2nd

1994 Scotty Thurman, 1st Corliss Williamson, 1st

1993 Scotty Thurman, 2nd

1992 Todd Day, 1st Lee Mayberry, 2nd Oliver Miller, 2nd

Todd Day, 1st Lee Mayberry, 1st Oliver Miller, 1st



Keith Wilson, who is seventh on UA's career assists list and eighth on the steals chart, made the All-SWC first team in 1989.



all-district teams in both 1972 and '73.

Todd Day, 1st 1990 Lenzie Howell, 1st Lee Mayberry, 1st Oliver Miller, 1st

1988 Andrew Lang, 1st

1985 Charles Ballentine, 1st Joe Kleine, 1st

1984 Alvin Robertson, 1st Joe Kleine, 2nd

1983 Darrell Walker, 1st

1982 Scott Hastings, 1st

1981 Scott Hastings, 1st U.S. Reed, 1st

1980 U.S. Reed, 1st Scott Hastings, 2nd

1979 Sidney Moncrief, 1st

Ron Brewer, 1st 1978 Marvin Delph, 1st Sidney Moncrief, 1st

1977 Ron Brewer, 1st Marvin Delph, 1st Sidney Moncrief, 1st

Marvin Delph, 3rd 1976 Daryll Saulsberry, 3rd

1975 Kent Allison, 1st Rickey Medlock, 3rd

1974 Dean Tolson, 2nd

1973 Martin Terry, 1st Dean Tolson, 3rd







all-district honors.

19/2	Martin	Terry,	3rd

1968 James Eldridge, 3rd

1967 Tommy Rowland, 2nd

1966 Ricky Sugg, 2nd

1965 Ricky Sugg, 3rd

1964 Jim Magness, 2nd

1963 Tommy Boyer, 2nd

1962 Jerry Carlton, 1st

Tommy Boyer, 2nd

1960 Clyde Rhoden, 1st

1958 Fred Grim, 1st

1957 Terry Day

1956 Jerald Barnett

1955 **Buddy Smith** 

1954 Jerald Barnett

1953 Gene Lambert

1950 Robert Ambler James Cathcart

**ALL-TOURNAMENT TEAMS** 

**FINAL FOUR** 

100

1995 Clint McDaniel Corliss Williamson

Corey Beck 1994 Scotty Thurman Corliss Williamson - MVP

1978 Ron Brewer

Final Four All-Tournament teams first selected in 1952

#### **NCAA TOURNAMENT ALL-REGIONAL**

#### **MIDWEST**

1995 Scotty Thurman Corliss Williamson - MVP

1994 Clint McDaniel Scotty Thurman Corliss Williamson

1990 Lenzie Howell - MVP Lee Mayberry

Oliver Miller

1991 Todd Day Oliver Miller

1979 Sidney Moncrief Steve Schall

#### **MIDEAST**

1983 Darrell Walker

#### WEST

1978 Ron Brewer - MVP Marvin Delph Sidney Moncrief

#### **SOUTHEASTERN CONFERENCE**

2001 Joe Johnson

2000 Brandon Dean - MVP Joe Johnson

1999 Derek Hood Kareem Reid

1995 Scotty Thurman Corliss Williamson

1994 Corliss Williamson

1992 Todd Day

#### **NATIONAL ASSOCIATION OF BASKETBALL COACHES (NABC) ALL-STAR GAME PARTICIPANTS**

1993 Darrell Hawkins

1992 Lee Mayberry

1991 Ron Huery 1988 Andrew Lang

1984 Alvin Robertson

1983 Darrell Walker

1982 Scott Hastings

1979 Sidney Moncrief

#### **COACH OF THE YEAR**

#### **NATIONAL**

1994 Nolan Richardson - NABC, Naismith, Chevrolet/CBS, Atlanta Tipoff Club, Kodak

Eddie Sutton - AP, UPI, USBWA

#### NATIONAL ASSOCIATION OF BASKETBALL **COACHES DISTRICT 9**

1994 Nolan Richardson

1991 Nolan Richardson

1990 Nolan Richardson

1978 **Eddie Sutton** 

1977 **Eddie Sutton** 

#### SOUTHEASTERN CONFERENCE

1998 Nolan Richardson - Coaches' & Birmingham Tipoff Club (Rupp Cup)



Andrew Lang, who is sixth on Arkansas' rebounding chart with 693 boards, earned first-team NABC all-district honors in 1988.

Donaldson, John

Fletcher, Clyde

Flynt, Bill

Foster, Pat

Freeman, Wally

Freeman, Allie Frieberger, John

	Α	
Adams, Elmo	1950	Beebe, Ark.
Adams, Rolla	1924, 25, 26	
Adams, Robert	1948, 1950	Mulberry, Ark.
Adams, Marvin	1952, 53, 54	Caddo, Okla.
Adams, O'Neal	1940, 41, 42	
Adams, Johnny	1939, 40, 41	Beebe, Ark.
Adebayo, Sunday	1998	Benin City, Nigeria
Alexander, Glendon	1997	Carrolton, Texas
Allison, Kent	1975	South Bend, Ind.
Ambler, Robert	1949, 50 ,51	Texarkana, Ark.
Anderson, Bobby	1961, 62	Pine Bluff, Ark.
Ayers, James	1926	

	В	
Bailey, Alvin	1979	West Helena, Ark.
Baker, Carl	2000, 01, 02, 03	Palestine, Ark.
Baker, Shawn	1987, 88	Tulsa, Okla.
Balentine, Charles	1982, 83, 84, 85	Newport, Ark.
Bane, Jim	1963, 64	Branson, Mo.
Barnes, Alton	1970	Pine Bluff, Ark.
Barnett, Jerald	1954, 55, 56	Harrison, Ark.
Bass, Jody	1972, 73	Denton, Texas
Bates, Steve	1978	Fort Wayne, Ind.
Beall, Elstner	1933	
Beck, Corey	1993, 94, 95	Memphis, Tenn.
Bedford, Darryl	1983, 84	Smyrna, Ga.
Bennett, Chris	1976, 78	Little Rock, Ark.
Benton, James	1937, 38	
Biggers, Ray	1992, 93, 94	Houston, Texas
Biley, Ken	1991, 92, 93, 94	Pine Bluff, Ark.
Birden, Robert	1974, 75, 76	Pine Bluff, Ark.
Blackburn, Clifford	1924	
Blackmon, Jamar	2003	Little Rock, Ark.



Jamar	Blackmon	ı

Blasingame, John	1960, 61	Monette, Ark.
Borgsmiller, John	1950	
Boss, Ora Lee	1958, 59	Green Forest, Ark.
Bowers, Arlyn	1989, 90, 91	Menphis, Tenn.
Box, Larry	1972	Leachville, Ark.
Boyer, Tommy	1961, 62, 63	Fort Smith, Ark.
Bradley, A.B.	1942, 43	
Bradley, Pat	1996, 97, 98, 99	Everett, Mass.
Brady, Harold	1937, 38	
Brannon, Robert	1983	Columbia, S.C.
Brasfield, Travis	1932, 33, 34	
Brewer, Ron	1976, 77, 78	Fort Smith, Ark.
Briggs, E.J.	1940	

Britt, Maurice	1939	
Brodie, Frank	1936, 37	
Brown, Tony	1979, 80, 81, 82	Chicago, III.
Brown, Mike	1972	White Hall, Ark.
Bryant, Gerald	1951	Many, La.
Buckner, Ray	1975, 76, 77	Pine Bluff, Ark.
Burk, Houston	1925, 26, 27	
Butler, Walter "Pete"	1955, 56	Jefferson City, Mo.
Byles, Tony	1946, 47	Robeline, La.

Byles, Tony	1946,	47	Robeline, La.
		С	
Campbell, Doug	1972,	73	Lyons, Kan.
Campbell, Johnny	1947,	48	
Carlton, Jerry	1960,	61, 62	Sheridan, Ark.
Carpenter, Jay	1957,	58, 59	Jefferson City, Mo.
Carpenter, Gordon	1941,	42, 43	
Carpenter, Mike	1986		Knoxville, Tenn.
Carter, Alan	1943		
Cathcart, James	1948,	49, 50	
Chambers, Lendon	1939		
Clark, Carter	2001		Springfield, Mo.
Cleveland, T.J.	1999,	2000, 01, 02	Birmingham, Ala.
Clifton, Gus	1932		
Coffman, M.B. "Skippy"	1962,	63	Little Rock, Ark.
Coleman, Paul	1948,	49	
Cone, Benton	1967,	68, 69	Wilmot, Ark.
Cook, Orval	1964,	65, 66	Cleveland, Okla.
Copeland, Jody	1945		
Corzine, Corky	1976		Florissant, Mo.
Counce, Jim	1975,	76, 77, 78	Memphis, Tenn.
Craft, Reggie	1979		
Crane, Jay	1984,	85, 86	Ft. Worth, Texas
Crawford, Roger	1993,	94	Birmingham, Ala.
Credit, Mario	1987,	88, 89, 90	Kansas City, Kan.
Creighton, Milan	1929,	30, 31	Gothenberg, Neb.
Crockett, James	1978,	79	West Helena, Ark.
Cutts, Willie	1983		Fort Worth, Texas

	D	
Davis, Brandon	1998, 99, 2000, 01	Camden, Ark.
Davis, Kendrick	2003	Houston, Texas
Davis, Nick	1996, 97, 98	Columbia, S.C.
Davis, Shawn	1989, 90, 91, 92	Maud, Texas
Day, Todd	1989, 90, 91, 92	Memphis, Tenn.
Day, Terry	1955, 56, 57	Magnolia, Ark.
Dean, Brandon	1999, 2000, 01, 02	Monroe, La.
DeBose, Keenan	1983, 84	Killeen, Texas
Delph, Marvin	1975, 76, 77, 78	Conway, Ark.
Dickson, Joe	1955, 56, 57	Little Rock, Ark.
Dillard, Alex	1994, 95	Bassemer, Ala.



Dunn, Wayne	1956, 57, 58	Hampton, Ark.
Dykes, Jimmy	1982, 83, 84	Fayetteville, Ark.
	E	
Eddins, Blake	2000, 01, 02, 03	Montgomery, Ala.
Eidson, Harold	1929	Centerville, Ark.
Eldridge, James	1968, 69, 70	Green Forest, Ark.
Elkins, Orval	1952, 53, 54	Minden, La.
Engskov, John	1994, 95, 96	Berryville, Ark.
	F	
Ferguson, Eric	2003	Long Island, N.Y.

1991, 92

1944, 45, 46

1959, 60, 61

1939, 40, 41

1985, 86, 87, 88

1966, 67

Memphis, Tenn. Lonoke, Ark.

Emerson, Ark.

Sheridan, Ark.

Little Rock, Ark.

1938

Friess, Brad	1979, 80, 81, 82	Austin, Texas
Fulton, John	1935	Malvern, Ark.
Charles III at a	D A	
-14	711	100-111
ALC: Yes	=	- 5
No. of Lot	10	-
	100	
a Later	A STATE OF	1
公司行 美国		
NAME OF STREET	STRBACKS	
	11	
<b>不可能</b>	**	
<b>型器</b> 链路		
-		1
		金金なる
8-7 C 45-1		16、1200
<b>到现在他</b>		
	AV AGE	
COST - IN		
The second second second second	1000	William To Sept. 198

Eric Ferguson

	G	
Gammill, Gerald	1939, 40	
Garner, Ronnie	1959, 60, 61	Hot Springs, Ark.
Gehring, Ken	1977	Akron, Ohio
Gibson, Ray	1931, 32, 33	Prairie Grove, Ark.
Gilbert, Jason	1999	Mountain View, Ark.
Gilliland, Elwin	1935, 36, 37	Beebe, Ark.
Gipson, Teddy	1999, 2000, 01,	02 Farmerville, La.
Gomez, Dionisio	2000, 01, 02, 03	3 Fayetteville, Ark.
Green, Steve	1997	Monticello, Ark.
Grim, Fred	1956, 57, 58	Green Forest, Ark.
Grindle, LaVerne	1959, 60	Overton, Texas
Grisham, Larry	1957, 58	Jonesboro, Ark.
Grisham, Larry	1969	White Hall, Ark.
Guess, Charles	1965, 66	

	Н	
Hagood, Leslie	1938	
Haizlip, Ralph	1927, 28	Hot Springs, Ark.
Hale, Arthur	1927, 28, 29	Fayetteville, Ark.
Hale, Harrison, Jr.	1930	Fayetteville, Ark.
Hall, Antwon	1996	Chicago, III.
Hamilton, Ray	1936, 37, 38	
Hankins, Justin	1999	Elkins, Ark.
Hankins, Zane	1958, 59	Newport, Ark.
Hastings, Scott	1979, 80, 81, 82	Independence, Kan.
Hawkins, Darrell	1989, 90, 92, 93	Prairie View, Texas
Hays, Dennie	1936	

Heider, Joel	1971, 72	Kansas City, Kan.
Henderson, Jethro	1930	Hot Springs, Ark.
Hess, Jack	1950, 51	Verden, Okla.
Hester, Bill (Toar)	1951	Hall Summitt, La.
Hickey, Howard	1939, 40, 41	
Hilliard, Keith	1980	Memphis, Tenn.
Hogue, Larry	1962, 63, 64	North Little Rock, Ark.
Holt, Ken	1929, 30, 31	
Honea, Robert	1942	
Honea, Elmer	1935	Fayetteville, Ark.
Hood, Derek	1996, 97, 98,	99 Kansas City, Mo.
Horrell, Scott	1980	Marmaduke, Ark.
Horsell, J.L.	1934, 35, 36	
Horst, Howard	1928	
Horton, Clifford	1947, 48	
Howell, Jim Lee	1934, 35, 36	Lonoke, Ark.
Howell, Lenzie	1989, 90	Dallas, Texas
Hudspeth, Gerald	1949, 50	
Huery, Ron	1987, 88, 90,	91 Memphis, Tenn.
Hurd, Anthony	1987	Kansas City, Mo.
Hutchison, Kenny	1985, 86, 87	New York, N.Y.

Irvin, Byron	1985, 86	Chicago, III
	J	
Jay, Jim	1963, 64	Lincoln, Ark.
Jefferies, Chris	1999	Fresno, Calif.
Jelks, J.L.	1931 32, 33	Jonesboro, Ark.
Jennings, Jason	1998, 99	Bald Knob, Ark.
Johnson, Joe	2000, 01	Little Rock, Ark.
Joliff, Charles	1944, 45, 46	Manila, Ark.
Jones, Matt	2002	Fort Smith, Ark.
Jones, Michael	2002, 03	Little Rock, Ark.
Jones, Ben	1943, 44	
Jones, Loyd	1960	Lincoln, Ark.
Jordan, Berry	2002	Jacksonville, Fla.



Michael Colles		
	K	
Kays, Paul	1928	Fayetteville, Ark.
Kearns, Walter	1951, 52, 53	Denton, Texas
Kearns, Kenneth	1945, 46, 48	
Keeling, Lance	1997, 99	St. Joe, Ark.
Keeter, Danny	1969, 70	Mountain Home, Ark.
Kelly, Carey	1980, 81, 82, 8	3 Canton, Miss.
Kendall, Bruce	1931, 32, 33	Berryville, Ark.
Kimbrell, Jacky	1967, 68, 69	Turrell, Ark.
King, Cyrus	1924, 25	
Kissee, Jim	1964, 65	Marshfield, Mo.
Kitchen, Robert	1983, 84 Mu	skegon Heights, Mich.



UA BASKETBALL

UA BASKETBALL // LETTERMEN

Kleine, Joe	1983, 84, 85	Slater, Mo
Kok, George	1945, 46, 47,	48 Grand Rapids, Mich
Kretschmar, Joe	1956	Jefferson City, Mo

	L	
Lambert, Eugene, Jr.	1951, 52, 53	Fayetteville, Ark.
Lambert, Eugene, Sr.	1928, 29	Augusta, Ark.
Lane, Alonzo	2000, 01, 02, 03	Canton, Miss.
Lang, Andrew	1985, 86, 87, 88	Pine Bluff, Ark.
Lee, Almer	1970, 71	Fort Smith, Ark.
Lewis, Tryon	1952	Pocahontas, Ark.
Linn, Warren	1990, 92, 93	Tulsa, Okla.
Lively, Charles	1943	
Lockard, Don	1936, 37, 38	
Logue, Donald	1950	
Lucas, Mike	1985	Dallas, Texas
Lucke, Joel	1951, 52, 53	Pine Bluff, Ark.
Lunday, Kenneth	1935, 36	

	M	
Magness, Jim	1963, 64	Hot Springs, Ark.
Mann, Marvin	1961	Hickory, Va.
Marks, Larry	1988, 89,90	Columbia, Tenn.
Marks, Larry	1988, 89, 90	Columbia, Tenn.
Martin, Neal	1938, 39	
Martin, Robert	1936, 37	
Martin, Elmer	1992, 93, 94, 95	Memphis, Tenn.
Mayberry, Lee	1989, 90, 91, 92	Tulsa, Okla.
McAlister, Leslie (Ma	ck) 1968, 70	Jonesboro, Ark.
McClary, Cam	1977	Marshfield, Wis.
McConnell, J.D.	1964, 65, 66	Fayetteville, Mo.
McDaniel, Clint	1992, 93, 94, 95	Tulsa, Okla.
McDonald, Leo	1954, 55	Many, La.
McGaha, Melvin	1944, 45, 46, 47	Oak Grove, La.
McGuire, J.C.	1924	
McKellar, Philip	1987 No	th Little Rock, Ark.
McKenzie, Robert	1968, 69, 70	White Hall, Ark.
Medlock, Rickey	1973, 74, 75	Cave City, Ark.
Merritt, Reggie	1993, 94, 95, 96	Little Rock, Ark.
Miller, Oliver	1989, 90, 91, 92	Ft. Worth, Texas
Miller, D. L.	1950, 51	Van Buren, Ark.
Mills, William	1985, 86	Perkins, Ga.
Mitchell, A.E.	1930	
Modica, Jonathon	2003	Smackover, Ark.
Moncrief, Sidney	1976, 77, 78, 79	Little Rock, Ark.
Moody, Taft	1933, 34	
Mooney, Fred	1970, 71	Jonesboro, Ark.
Moore, Stephan	1985, 86, 87, 88	Cushing, Okla.
Morris, Isaiah	1991, 92	Richmond, Va.
Morrison, Alan	1960, 61	Texarkana, Ark.





Mukubu, Wen	2003	Miami, F
Murphy, Tom	1931, 32, 33	
Murphy, Vernon	1971, 72	Texarkana, Tex

1990, 91

Murry, Ernie

	N	
Nash, Eugene	1979, 80, 81, 82	Tyronza, Ark
Newby, Jack	1934	
Nichols, Deno	1944	
Norton, Ricky	1981, 82, 83, 84	Okolona, Ark
Nutt, Houston	1977	Little Rock, Ark.
Nutt, Houston	1977	Little Rock, Ar

Oliver, Tom	1930	Jacksonville, Ark.
	Р	
Pargo, Jannero	2001, 02	Chicago, III.
Parker, Curtis	1924, 26	
Pauley, Dan	1974	Kansas City, Mo.
Peterson, Keith	1979, 80, 81, 82	Little Rock, Ark.
Pickell, Tom	1927, 28, 29	
Pickell, Elbert	1924, 25, 26	
Pickren, Jim	1929, 30, 31	Salem, Ark.
Pilgrim, Lawson	1977	Conway, Ark.
Pitts, R.C.	1940, 41, 42	
Poerschke, Eric	1984, 85, 86, 87	Houston, Texas
Poole, H.L.Ike	1934, 35, 36	McGehee, Ark.
Prewitt, Roy	1928, 29, 30	Grady, Ark.
Price, Steve	1973,74, 75	Delray Beach, Fla.
Price, Norman	1949, 50, 51	Mansfield, Ark

	R	
Rankin, Tommy	1958, 59, 60	Jonesboro, Ark.
Rankin, Roxie	1944, 47	
Ratliff, Mike	1984, 85, 86, 8	Brooklyn, N.Y.
Ray, Herman	1935	
Reed, U.S.	1978, 79, 80, 8	Pine Bluff, Ark.
Rehl, Kevin	1985, 86	Verma-Alma, Okla.
Reid, Kareem	1996, 97, 98, 9	99 Bronx, N.Y.
Renfro, Elza	1924	
Rhoden, Clyde	1959, 60, 61	Hot Springs, Ark.
Richie, Ocie	1945	
Rimac, Davor	1992, 93, 94, 9	95 Zageb, Croatia
Rittman, Richard	1957, 58	Stuttgart, Ark.
Robbins, Jack	1936, 37, 38	
Robbins, Nobel	1941	
Robertson, Alvin	1982, 83, 84	Barberton, Ohio
Robinson, Darnell	1994, 95, 96	Oakland, Calif.
Rogers, Jerry	1961, 62	North Little Rock, Ark.

Rose, Scott	1983, 84, 85, 86	Memphis, Tenn.
Rose, Glen	1926, 27, 28 North	Little Rock, Ark.
Rousseau, Steve	1964, 65, 66	Dewitt, Ark.
Rowland, Tommy	1965, 66, 67	Little Rock, Ark.
Rucker, Paul	1934, 35	
Ruckman, Charles	1925, 26	

	S	
Sagely, Floyd	1952, 53, 54	Van Buren, Ark.
Sailer, Bill	1952, 53	Branson, Mo.
Satchell, Larry	2000, 01, 02, 03	Waco, Texas
Saulsberry, Daryll	1975, 76	Albequerque, N.M.
Schall, Steve	1976, 77, 78, 79	Raytown, Mo.
Schoonover, Wear	1928, 29, 30	Pocahontas, Ark.
Schulte, Jack	1974, 75, 76	Ellisville, Mo.
Schumchyk, Frank	1944, 45, 46	Long Island, N.Y.
Schumchyk, Mike	1944, 45, 46	Long Island, N.Y.
Scott, Darryl	1985, 86	Wynne, Ark.
Scott, Tim	1987, 88	Little Rock, Ark.
Scott, David	1979	South Bend, Ind.
Scroggins, Carroll	1953, 54, 55	Center Ridge, Ark.
Searles, John	1971	Pine Bluff, Ark.
Self, David	1966, 67, 68	El Dorado, Ark.
Self, Jewell	1959	Little Rock, Ark.
Sexton, Doc	1931, 32, 33	
Shaw, Raymond	1952, 53, 54	Lafayette, La.
Shepherd, Robert	1992, 93	Chicago, III.
Sims, Keith	1944	
Skulman, Greg	1980, 81, 82	Ozark, Ark.
Smith, Norman	1954, 55, 56	Bucyrus, Ohio
Smith, Sammie	1950, 51, 52	Little Rock, Ark.
Smith, Buddy	1954, 55, 56	DeQueen, Ark.
Smith, Glenn	1939	
Sneed, Brice	1959	Green Forest, Ark.
Snively, John	1982, 83	Pawhuska, Okla.
Southerland, Billy	1940	
Spears, Roger	1972, 73, 74	Tulsa, Okla.
Steele, Harold	1925, 26, 27	
Stephens, Gary	1967, 68 N	orth Little Rock, Ark.
Stewart, Dwight	1993, 94, 95	Memphis, Tenn.
Stolzer, Lawrence	1957, 58	Little Rock, Ark.
Stroud, Steve	1976, 77	Batesville, Ark.
Sugg, Ricky	1964, 65, 66	Berryville, Ark.
Sullinger, J.J.	2002	Columbus, Ohio
Sullivan, Rashard	2003	Ft. Lauderdale, Fla.
Sutton, Leroy	1980, 82, 83, 84	South Bend, Ind.
-		



Rashard Sullivan

	Т	
Talkington, John	1964, 65, 67	Midwest City, Okla.
Tanneberger, Ricky	1968, 69, 70	Little Rock, Ark.

Tatum, Charles	2000, 01, 02	Midland, Texas
Terry, Charles	1975, 76	Emporia, Kan.
Terry, Martin	1972, 73	Emporia, Kan.
Thompson, Ali	1996, 97, 98	Jonesboro, Ark.
Thompson, Harry	1957, 58, 59	Mount Pleasant, Ark.
Thurman, Scotty	1993, 94, 95	Ruston, La.
Tolson, Dean	1972, 73, 74	Kansas City, Mo.
Towns, Marlon	1996	
Trapp, Charles	1930	Little Rock, Ark.
Trumbo, Donald	1956	Fayetteville, Ark.
Trumbo, Trey	1976, 77	Fayetteville, Ark.
Tuck, Henry	1937	




	V	
Vint, Bobby	1968, 70, 71	North Little Rock, Ark.
Vogel, Warren	1963, 64	Marion, Kan.

	W	
Walker, Darrell	1981, 82, 83	Chicago, III.
Walker, Chris	1997, 98, 99, 200	0 Pine Bluff, Ark.
Walker, J.W.	1952	Russellville, Ark.
Wallace, Roosevelt	1991, 92	Cleveland, Ohio
Wallace, Tarik	1997, 98	Richmond, Va.
Waller, P.T. "Duddy"	1951	Emerson, Ark.
Watts, Donnie	1969, 71	Hot Springs, Ark.
West, James	1950	Steve, Ark.
Wheeler, Paul	1944, 45, 46	
Whitby, Cannon	1987, 88, 89, 90	Obion County, Tenn.
White, Dennis	1972, 73, 74	Independence, Mo.
Whitley, Manuel	1950, 53	Bismarck, N.D.
Whitney, Guy	1996, 97, 98	Bentonville, Ark.
Williams, Landis	1995, 96, 97, 98	Tulsa, Okla.
Williams, Alvin	1946, 47, 48	
Williams, Robert	1949, 50, 51	Billings, Mo.
Williamson, Corliss	1993, 94, 95	Russellville, Ark.
Wilson, Jessie	1942, 43	
Wilson, Jim	1962, 63	Cherry Valley, Ark.
Wilson, Lee	1994, 95, 96, 97	Waco, Texas
Wilson, Keith	1987, 88, 89	Fort Smith, Ark.
Windle, James	1959	Miami, Okla.
Wofford, Larry	1961, 62, 63	Fort Smith, Ark.
Wynne, Clayton	1941, 42, 43	

	Υ	
Young, Ott	1942	
Young, Mike	1978, 79, 80, 81	Wolflake, Ind.
	z	
Zahn, Alan	1977, 78, 79, 80	Albequerque, N.M.





THE OPPONENTS

OPPONENTS 104

THE SOUTHEASTERN CONFERENCE 111





#### **ALABAMA**

#### **AUBURN**

#### **FLORIDA**

JAN. 14 TUSCALOOSA, ALA. 7 P.M.

MARCH 3 FAYETTEVILLE

7:05 P.M. PILOTSPORTS

FEB. 4

JAN. 21

AUBURN, ALA. **FAYETTEVILLE** 

7 P.M. 7:05 P.M. PILOTSPORTS

**Head Coach** 

Cliff Ellis

FEB. 28 **FAYETTEVILLE** 

3:05 P.M. JEFFERSON PILOTSPORTS

**Head Coach** 

**Billy Donovan** 

#### **GENERAL INFORMATION**

Location: Tuscaloosa, Ala. Enrollment: 19,400 Nickname: Crimson Tide Conference: Southeastern Colors: Crimson & White Arena: Coleman Coliseum (15,316) President: Dr. Robert Witt

Athletic Director: Mal Moore



**Mark Gottfried** 

2003

#### **Head Coach**

**COACHING STAFF** Head Coach: Mark Gottfried Record at School (Years): 99-61 (5)

Career Record (Years): 167-86 (8) Office Phone: contact SID

Assistants: Orlando Early, Philip Pearson, Tom Asbury

**TEAM INFORMATION** 

2002-03 Record: 17-12

Conference Record (Finish): 7-9 (4th, West)

Postseason: NCAA (0-1) Final Ranking: na Starters Returning/Lost: 1/4 Lettermen Returning/Lost: 9/4

Key Losses: F Erwin Dudley (14.8 ppg/9.5 rpg),

PG Mo Williams (16.4 ppg/3.9 rpg), F Kenny Walker (9.1 ppg/5.6 rpg)

#### **MEDIA RELATIONS**

2003-04 BOSTER

Basketball SID: Becky Hopf Office Phone: 205-348-6084 Home Phone: 205-343-9055 E-Mail: bhopf@ia.ua.edu Office Fax: 205-348-8841 Press Row Phone: 205-348-6084 Weh Site: www.rolltide.com

_	·V	13-04 NU3 I EN			2003
N	0.	Name	P./Ht./Wt./CI.	Hometown F	ts./Reb.
1		Chuck Davis*	F/6-7/230/So.	Selma, Ala.	1.3/0.2
2		Emmett Thomas*	F/6-4/205/Sr.	Birmingham, Ala.	2.2/1.1
3		Kennedy Winston*	F/6-6/205/So.	Pritchard, Ala.	11.1/4.7
4		Reggie Rambo***	F/6-7/225/Sr.	Lena, La.	1.4/0.2
5		Earnest Shelton**	G/6-3/200/Jr	Memphis, Tenn.	2.8/0.9
1	3	Lucky Williams*	G-F/6-5/210/So.	Nigeria	0.6/0.2
2	0	LaKory Daniels	G/6-1/180/Fr.	Troy, Ala.	
2	1	Evan Brock*	F/6-8/200/So.	Roswell, Ga.	1.3/0.1
2	3	Demetrius Smith***	G/6-2/210/Sr.	Hogansville, Ga.	0.8/0.3
2	4	Jason Reese*	G/6-2/210/Jr.	Birmingham, Ala.	0.0/0.3
3	2	Shawn Taylor	C/6-11/200/Fr.	Unadilla, Ga.	
3	3	Jemareo Davidson	F/6-10/210/Fr.	Atlanta, Ga.	
4	4	Justin Jonus	G-F/6-5/205/Fr.	Boaz, Ala.	
4	5	Akini Adkins	F/6-9/200/Fr.	Tallahassee, Fla.	
5	0	Antoine Pettway***	G/6-0/170/Sr.	Alberta, Ala.	2.5/2.4
*	- /	etters earned			

2003	3-04 SCHEDULE	1/24	*at Ole Miss
11/14	!Pittsburgh	1/27	*Florida
11/21	Louisiana Tech	1/31	*LSU
11/25	Southeastern Louisiana	2/4	*at South Carolina
11/29	at Providence	2/10	*at Kentucky
12/3	Charlotte	2/14	*Tennessee
12/6	Austin Peay	2/18	*Vanderbilt
12/13	Athletes in Action	2/21	*at Mississippi St
12/16	Chattanooga	2/24	*at Auburn
12/20	#Oregon	2/28	*Ole Miss
12/27	Mercer	3/3	*at Arkansas
12/30	Wisconsin	3/6	*Mississippi St.
1/3	at Xavier	3/11-14	SEC Tournament
1/10	*at LSU	! – Nev	v York, N.Y.
1/14	*Arkansas	# - Las	Vegas, Nev.
1/17	*Auburn	* - SEC	C games
1/21	*at Georgia		

#### GAME NOTES

> Arkansas leads the series 20-15, but the teams have split the last four meetings.

> Junior Michael Jones is averaging 9.7 points and 6.0 rebounds in three career games against the Crimson Tide.

#### **GENERAL INFORMATION**

Location: Auburn, Ala. Enrollment: 22,500 Nickname: Tigers Conference: Southeastern Colors: Burnt Orange & Navy Blue Arena: Beard-Eaves Memorial Coliseum (10,500)

President/Chancellor: Dr. William F. Walker Athletic Director: David Housel

#### **COACHING STAFF**

Head Coach: Cliff Ellis

Record at School (Years): 172-111 (9) Career Record (Years): 520-323 (28) Office Phone: 334-844-9760

Assistants: Shannon Weaver, Tracy Dildy, Charlton Young

#### **TEAM INFORMATION**

2002-03 Record: 22-12

Conference Record (Finish): 8-8 (T2nd, West)

Postseason: NCAA (2-1) Final Ranking: na

Starters Returning/Lost: 3/2 Lettermen Returning/Lost: 10/3

Key Losses: G Marquis Daniels (18.4 ppg/6.2 rpg), G Derrick Bird

(9.8 ppg/ 2.9 rpg)

#### **MEDIA RELATIONS**

Basketball SID: Chuck Gallina Office Phone: 334-844-9701 Home Phone: 334-502-0929 E-Mail: gallica@auburn.edu Office Fax: 334-844-9708

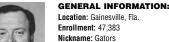
Press Row Phone: 334-844-1933/1935 Web Site: www.auburntigers.com

200	3-04 ROSTER		2003
No.	Name	P./Ht./Wt./CI.	Hometown Pts./Reb.
3	Ian Young	G/6-3/200/Jr.	Orlando, Fla.
4	Marco Killingsworth**	F/6-7/235/Jr.	Montgomery, Ala. 13.3/6.4
10	Troy Gaines*	G/6-1/185/Jr.	Tucson, Ari. 4.7/1.1
12	Moses Edun	G/6-6/195/Fr.	Ellenwood, Ga.
13	Brandon Robinson**	F/6-8/215/Jr.	Huntsville, Ala. 8.2/4.5
15	Brett Howell	G/6-1/175/So.	Auburn, Ala.
20	Danny Wicke*	G/6-5/195/So.	Hendersonville, Tenn. 1.0/0.4
21	Quinnel Brown	F/6-6/210/Jr.	Chicago, III.
22	Lewis Monroe**	G/6-5/190/Jr.	Madison, Wis. 6.2/2.4
24	Nathan Watson**	G/6-3/200/Jr.	Fort Payne, Ala. 5.9/3.2
30	Jamaal Arnold	G/6-2/175/Sr.	Nettleton, Miss.
32	Rodney Tucker*	F/6-8/235/Sr.	Stone Mountain, Ga. 1.8/1.1
33	Ronnie LeMelle	G/6-5/200/Jr.	Harrisburg, Pa.
34	Kyle Davis***	C/6-10/235/Sr.	Blakely, Ga. 6.3/5.9
35	Johnathan Lewis**	G/6-2/170/Sr.	Birmingham, Ala. 0.6/0.3
44	Dwayne Curtis	C/6-9/235/Fr.	Chicago, III.
55	Chris Lollar*	G/6-0/185/Sr.	Birmingham, Ala. 1.0/0.7
* - 1	etters earned		- ·

2003	04 SCHEDULE	1/24	*at Florida
11/17	!College of Charleston	1/31	*Mississippi St.
11/21	Western Kentucky	2/4	*at Arkansas
11/23	Maryland-Eastern Shore	2/7	*Georgia
11/29	#Grambling	2/14	*at Ole Miss
12/1	Colorado St.	2/18	*at LSU
12/7	Air Force	2/21	*Kentucky
12/10	Montana	2/24	*Alabama
12/20	&at UNLV	2/28	*at Tennessee
12/22	Georgia St.	3/2	*at Mississippi St.
12/30	Southern Miss	3/6	*LSU
1/2	New Orleans	3/11-14	SEC Tournament
1/7	*at Vanderbilt	! - NAB	C Classic (Auburn, Ala.
1/10	*Ole Miss	# - Hun	tsville, Ala.
1/14	*South Carolina	& - Las	Vegas Showdown
1/17	*at Alabama	* - SEC	aames

# 1/21 \*Arkansas

> Auburn held Arkansas to 37 points in a 52-37 loss last year, UA's lowest point total since a 43-36 loss at Memphis on Dec. 16, 1966. > In last year's game at Auburn, Rashard Sullivan had his first double-figure rebounding game, grabbing 10 boards along with scoring eight points



Conference: Southeastern Colors: Orange & Blue

Arena: Stephen C. O'Connell Center (12,000) President/Chancellor: Dr. Charles Young

Athletic Director: Jeremy Foley

#### COACHING STAFF

Head Coach: Billy Donovan Record at School (Years): 149-73 (7) Career Record (Years): 184-93 (9)

Office Phone: contact SID Assistants: Anthony Grant, Donnie Jones, Tom Ostrom

#### **TEAM INFORMATION**

2002-03 Record: 25-8

Conference Record (Finish): 12-4 (2nd, East)

Postseason: NCAA (1-1)

Final Ranking: No. 10 AP/No. 16 ESPN/USA Today

Starters Returning/Lost: 3/2 Lettermen Returning/Lost: 10/3

Key Losses: G Justin Hamilton (8.0 ppg/3.6 rpg), F Matt Bonner

(15.2 ppg/6.1 rpg)

#### **MEDIA RELATIONS**

Basketball SID: Fred Demarest Office Phone: 352-375-4683 ext. 6119 Home Phone: 352-271-3986 E-Mail: fredd@gators.uaa.ufl.edu Office Fax: 352-375-4809 Press Row Phone: 352-371-0281 Web Site: www.gatorzone.com

2003-04 ROSTER				
No.	Name	P./Ht./Wt./CI.	Hometown	Pts./Reb.
0	Mario Boggan*	C/6-6/290/So.	Durham, N.C.	2.3/1.9
1	Anthony Roberson*	G/6-1/180/So.	Saginaw, Mich.	12.3/2.5
3	Seth Haimovitch**	G/6-1/176/Jr.	Coral Springs, Fla.	0.5/0.0
4	Adrian Moss*	F-C/6-9/238/So.	Houston, Tex.	2.5/1.9
5	Chris Capko*	G/6-1/185/So.	Lakeland, Fla.	0.1/0.4
10	Christian Drejer*	G-F/6-9/210/So.	Hallerup, Denmark	3.6/2.4
12	Lee Humphrey	G/6-2/180/Fr.	Maryville, Tenn	
21	Mohamed Abukar	F/6-10/200/Fr.	Escondido, Cali	f.
22	Rashid Al-Kaleem*	G/6-3/192/So.	Dorchester, Mass	1.8/0.8
23	Ryan Appleby	G/6-3/165/Fr.	Stanwood, Was	h.
24	David Lee**	F-C/6-9/240/Jr.	St. Louis, Mo.	11.2/6.8
32	Chris Richard	F/6-8/230/Fr.	Lakeland, Fla.	
42	Bonell Colas***	F-C/6-9/225/Sr.	Miami, Fla.	4.8/2.7
44	Matt Walsh*	F/6-6/205/So.	Holland, Pa.	12.2/4.7
* - /	etters earned			

2003-	04 SCHEDULE	1/24	*Auburn
11/25	Montana St.	1/27	*at Alabama
11/28	!Arizona	1/31	*at Tennessee
12/2	Florida A&M	2/3	*Kentucky
12/4	at Central Florida	2/7	*Vanderbilt
12/6	Stetson	2/14	*LSU
12/10	Maryland	2/17	*at Georgia
12/13	at Louisville	2/21	*at Ole Miss
12/20	at West Virginia	2/25	*South Carolina
12/22	Northeastern	2/28	*at Arkansas
12/27	Eastern Kentucky	3/3	*Georgia
1/3	Florida St.	3/7	*at Kentucky
1/7	*at South Carolina	3/11-14	SEC Tournament
1/10	*Tennessee	! - Sprii	ngfield, Mass.
1/17	*at Vanderbilt	* - SEC	games
1/21	*Mississippi St.		

> Arkansas leads the series 7-6, but Florida has won four of the last six meetings. > Last year's game featured the top five scoring freshmen in the SEC at the time -UF's Matt Walsh and Anthony Roberson, and UA's Jonathon Modica, Eric Ferguson and Kendrick Davis. Modica stole the show with a game-high 26 points on seven of 12 shooting. He hit five of six threes and seven of nine free throws, and added five rebounds and two steals





#### **GEORGIA**

#### **GRAMBLING STATE**

#### **ILLINOIS**

JAN. 31 FAYETTEVILLE

5:05 P.M.



NOV. 25 **FAYETTEVILLE**  7:05 P.M.

CHICAGO, ILL. 11:05 a.m.

**GENERAL INFORMATION** 

Location: Urbana-Champaign, III.

Arena: Assembly Hall (16,500)

Athletic Director: Ron Guenther

Career Record (Years): 103-54 (5)

President: James J. Stukel

COACHING STAFF

Head Coach: Bruce Weber

Office Phone: 217-333-3400

TEAM INFORMATION

Enrollment: 38,000

Conference: Big Ten

Colors: Orange & Blue

Nickname: Fighting Illini

6250

#### **GENERAL INFORMATION**

Location: Athens, Ga. Enrollment: 33,100 Nickname: Bulldogs Conference: Southeastern Colors: Red & Black

COACHING STAFF

Head Coach: Dennis Felton

Office Phone: 706-542-1143

**TEAM INFORMATION** 

2002-03 Record: 19-8

Final Ranking: No. 25 AP

**MEDIA RELATIONS** 

Office Phone: 706-542-1621

Home Phone: 770-513-0840

E-Mail: thix@sports.uga.edu

Press Row Phone: 706-542-8052

Web Site: www.georgiadogs.com

Office Fax: 706-542-7993

Basketball SID: Tim Hix

Starters Returning/Lost: 2/3

Lettermen Returning/Lost: 4/5

Postseason: na

(16.6 ppg/5.0 rpg)

Arena: Stegeman Coliseum (10,523) President: Dr. Michael F. Adams Athletic Director: Vince Dooley

Record at School (Years): 0-0 (1st year)

Conference Record (Finish): 11-5 (3rd, East)

Assistants: Pete Herrmann, Mike Jones, Ken McDonald

Key Losses: F Jarvis Hayes (18.3 ppg/4.4 rpg), G Ezra Williams

Career Record (Years): 100-54 (5)



**Head Coach Dennis Felton** 

#### GENERAL INFORMATION

Location: Grambling, La. Enrollment: 4,300 Nickname: Tigers Conference: Southwestern Athletic

Colors: Black & Gold Arena: Memorial Gym (2,200)

President/Chancellor: Dr. Neari F. Warner Athletic Director: Albert Dennis

#### **COACHING STAFF**

Head Coach: Larry Wright Record at School (Years): 30-84 (3) Career Record (Years): Same Office Phone: 318-274-6204

2002-03 Record: 12-17

Conference Record (Finish): 9-9 (6th)

Postseason: na Final Ranking: na Starters Returning/Lost: 4/1

Key Losses: C William McDonald (12.6 ppg/8.3 rpg), G Antoine

Basketball SID: Peter G. Forest Office Phone: 318-274-6562 Home Phone: 318-255-7737 Office Fax: 318-274-2761



A L

**Head Coach** Larry Wright

**Head Coach** 

Assistants: Theodis Johnson, Kenneth Sykes

#### TEAM INFORMATION

Lettermen Returning/Lost: 10/2

McKenzie (4.3 ppg/4.0 rpg)

MEDIA RELATIONS

F-Mail: afroshock13@vahoo.com Press Row Phone: 318-274-2151/2155 Web Site: www.gramblingsportsinfo.com

Bruce Weher

2002-03 Record: 25-7 Conference Record (Finish): 11-5 (2nd) Postseason: NCAA (1-1)

Record at School (Years): 0-0 (First Season)

Final Ranking: No. 13 ESPN/USA Today/No. 11 AP

Assistants: Chris Lowery, Wayne McClain, Jay Price

Starters Returning/Lost: 4/1 Lettermen Returning/Lost: 7/6

Key Losses: F Brian Cook (20.0 ppg/7.6 rpg), G Sean Harrington

(7.3 ppg/2.3 rpg)

#### MEDIA RELATIONS

Basketball SID: Kent Brown Office Phone: 217-333-1391 Home Phone: 217-469-0230 E-Mail: kwbrown3@uiuc.edu Office Fax: 217-333-5540 Press Row Phone: 217-333-1227 Web Site: www.fightingillini.com

200	2003-04 ROSTER 2003					
No.	Name	P./Ht./Wt./CI.	Hometown	Pts./Reb.		
3	Rashad Wright***	G/6-3/190/Sr.	Statesboro, Ga.	7.8/2.6		
5	Buzz Wehunt	G/6-4/185/Fr.	Hoschton, Ga.			
12	Damien Wilkins*	G-F/6-7/230/Sr.	Washington, N.C.	7.5/2.9		
14	Levi Stukes	G/6-1/180/Fr.	Randallstown, M	Λd.		
15	Steve Newman	F/6-8/230/Fr.	Orlando, Fla.			
20	Steve Wolek	G/5-11/175/Fr.	Thomasville, Ga			
33	Jonas Hayes**	G-F/6-8/240/Sr.	Atlanta, Ga.	6.7/4.4		
34	Corey Gibbs	F/6-7/225/Fr.	Lithonia, Ga.			
42	Marcus Sikes	F/6-6/215/Fr.	Petersburg, Va.			
50	Chris Daniels***	F/6-7/220/Sr.	Albany, Ga.	9.8/7.1		
54	Joey Waldrop	C/7-0/350/Fr.	Newnan, Ga.			
* - /	etters earned					

200	03-04 ROSTER		2003
No.	Name	P./Ht./Wt./CI.	Hometown Pts./Reb.
3	Paul Haynes	F/6-8/215/Sr.	Auburn Hills, Mich.
14	Donti Gordon	F/6-1/170/So.	West Monroe, La.
20	Darius Whiteside	G/6-1/175/Sr.	Auburn Hills, Mich.
21	Donell Cann	G/5-10/160/So.	Haughton, La.
22	Jamar Lewis	F/6-4/195/So.	Monroe, La.
23	Brion Rush	G/6-1/170/So.	Shreveport, La.
24	James Mathis	G/6-2/195/So.	Pontiac, Mich.
30	Travis Smith	F/6-5/200/Jr.	Ville Platte, La.
32	Ron Ellis	G/6-0/180/Jr.	Vidalia, La.
40	Martez Stevens	F/6-6/185/Fr.	Wilmington, Del.
	Daniel Blair	F-C/6-7/240/Fr.	Houston, Texas
	Larry Haygood	F-C/6-9/220/Jr.	Shreveport, La.
	Terry Hill	F-C/6-6/235/Jr.	Jersey City, NJ
	Lance LeBlanc	F/6-6/250/Fr.	
	Antoine Lee	G/6-3/185/Fr.	
	Olajuwon Ridgeway	F/6-6/230/Fr.	
	Maurice Searight	G/6-2/185/So.	Pontiac, Mich.
	Anthony Williams	F/6-7/195/Fr.	
	•		

200	3-04 ROSTER			2003
No.	Name	P./Ht./Wt./CI.	Hometown	Pts./Reb.
1	Aaron Spears	F-C/6-9/260/Fr.	Chicago, III.	3.2/1.5
4	Luther Head**	G/6-3/175/Jr.	Chicago, III.	7.9/2.8
5	Deron Williams*	G/6-3/210/So.	The Colony, Texas	6.3/3.0
11	Dee Brown*	G/6-0/177/So.	Maywood, III.	12.0/3.7
25	Jerrance Howard***	G/6-1/200/Sr.	Peoria, III.	0.6/0.2
33	Richard McBride	G/6-3/210/Fr.	Springfield, III.	
40	James Augustine*	F/6-10/225/So.	Mokena, III.	7.0/5.8
41	Warren Carter	F/6-9/205/Fr.	Dallas, Texas	
42	Brian Randle	F/6-8/200/Fr.	Peoria, III.	
43	Roger Powell**	F/6-6/220/Jr.	Joliet, III.	8.7/3.4
45	Nick Smith**	C/7-2/240/Jr.	Valrico, Fla.	5.3/3.0
50	Jack Ingram	F-C/6-10/240/Jr.	San Antonio, Te	exas
* - /	etters earned			

2003-	04 SCHEDULE	1/24	*at Mississippi St.
11/21	Western Carolina	1/28	*at LSU
11/25	Florida Atlantic	1/31	*Arkansas
11/29	at Gonzaga	2/4	*Mississippi
12/2	Towson	2/7	*at Auburn
12/5	Florida A&M	2/11	*at Vanderbilt
12/9	Winthrop	2/14	*Kentucky
12/13	!Clemson	2/17	*Florida
12/18	South Alabama	2/21	*Tennessee
12/22	Charleston Southern	2/28	*at South Carolina
12/30	at Pittsburgh	3/3	*at Florida
1/3	Georgia Tech	3/6	*Vanderbilt
1/7	*at Tennessee	3/11-14	4 SEC Tournament
1/10	*South Carolina	! – Atla	nta, Ga.
1/17	*at Kentucky	* - SEC	games
1/21	*Alabama		

,	ut / tubuiii	_,_	u. 0, D
12/3	Wiley College	2/7	*Southern University
12/5	at Marquette	2/9	*Alcorn St.
12/11	Texas College	2/14	*at Texas Southern
12/13	at Stephen F. Austin	2/16	*at Prairie View A&M
12/17	at St. Louis	2/21	*Jackson St.
12/21	at Texas A&M	2/28	*Mississippi Valley St.
12/29	at Texas Christian	3/1	*UAPB
1/3	*Alabama St.	3/4	*at Alabama St.
1/5	*Alabama A&M	3/6	*at Alabama A&M
1/10	*at Southern University	TBA	SWAC Tournament
1/12	*at Alcorn St.	*SWAC	games

1/24

1/31

*Prairie View A&M	2003
*at Jackson St.	11/22
*at Mississippi Valley St.	11/26
*at UAPB	11/29
*Southern University	12/2
*Alcorn St.	12/6
*at Texas Southern	12/9
*at Prairie View A&M	12/11
*Jackson St.	12/13
*Mississippi Vallev St.	12/23
*UAPB	12/30
*at Alabama St.	1/3
*at Alabama A&M	1/7
	1/10
SWAC Tournament	1/14
games	1/17
	1/21

2003	04 SCHEDULE	1/24	*at Wisconsin
11/22	Western Illinois	1/31	*Michigan
11/26	Mercer	2/3	*at Indiana
11/29	at Temple	2/8	*at Minnesota
12/2	!North Carolina	2/10	*Michigan St.
12/6	#Arkansas	2/18	*Wisconsin
12/9	\$Providence	2/21	*at Penn St.
12/11	Maryland-Eastern Shore	2/25	*at Iowa
12/13	Memphis	2/28	*Northwestern
12/23	&Missouri	3/2or3	*at Purdue
12/30	#Illinois-Chicago	3/6or7	*at Ohio St.
1/3	Illinois St.	3/11-14	Big Ten Tournament
1/7	*Ohio St.	! – Gree	ensboro, N.C.
1/10	*Purdue	# - Unit	ted Center, Chicago, III.
1/14	*at Northwestern	\$ - Neи	York City, N.Y.
1/17	*lowa	& - St.	Louis, Mo.
1/21	*Penn St.	* - Big	Ten games

- > In last year's meeting, UA's Dionisio Gomez tied the school record for rebounds in an SEC game with 17 and set a Bud Walton Arena record with 12 offensive boards.
- > Georgia has won the last two meetings by an average score of 15.5 points a game.

#### **GAME NOTES**

\*Texas Southern

1/17

2003-04 SCHEDULE

11/21 at Georgetown

11/25 at Arkansas

11/29 at Auburn

> Arkansas has won all three previous meetings with Grambling, including a 121-66 victory in the last meeting in 2001. > Charles Tatum is the only Razorback who played in the last matchup, and he had a good outing in one of his two starts that year

with 18 points on six of 11 shooting in 19 minutes.

> The teams met at the United Center two years ago and No. 5 Illinois held on for a 94-91 victory, despite great efforts by Brandon Dean and Jannero Pargo, who was playing in his hometown, with 29 and 28 points, respectively.

> In last year's meeting at Alltel Arena in North Little Rock, No. 20 Illinois held off the Razorbacks 62-58.







#### **JACKSONVILLE**

#### KENTUCKY

7 P.M.

#### LSU

NOV. 29 NORTH LITTLE ROCK, ARK 1:05 PM



FEB. 18 LEXINGTON, KY. JEFFERSON PILOTSPORTS

JAN. 6 **FAYETTEVILLE** FEB. 7 BATON ROUGE, LA. **GENERAL INFORMATION:** 

8:05 P.M. NOON



Head Coach

John Brady

#### **GENERAL INFORMATION:**

Location: Jacksonville, Fla. Enrollment: 2,565 Nickname: Dolphins Conference: Atlantic Sun Colors: Green & White



**Head Coach Hugh Durham** 

#### **GENERAL INFORMATION** Location: Lexington, Ky.

Enrollment: 34,182 Nickname: Wildcats Conference: Southeastern Colors: Blue & White Arena: Rupp Arena (23,000) President: Dr. Lee T. Todd Jr. Athletic Director: Mitch Barnhart

**COACHING STAFF** 

Head Coach: Tubby Smith

Office Phone: 859-257-1916

**TEAM INFORMATION** 

2002-03 Record: 32-4

Postseason: NCAA (3-1)

(11.6 ppg/6.0 rpg)

Starters Returning/Lost: 3/2

MEDIA RELATIONS

Basketball SID: Mandy Polley

Office Phone: 859-257-3838

Home Phone: 859-268-7884

E-Mail: anpoll0@uky.edu

Office Fax: 859-323-4310

Press Row Phone: 859-252-3602

Web Site: www.ukathletics.com

Lettermen Returning/Lost: 12/3

Record at School (Years): 164-47 (6)

Career Record (Years): 288-109 (12)

Assistants: David Hobbs, Reggie Hanson, Scott Rigot

Conference Record (Finish): 16-0 (1st, Overall)

Final Ranking: No. AP 1/No. 4 ESPN/USA Today

Key Losses: G Keith Bogans (15.7 ppg/3.8 rpg), F-C Marquis Estill



**Head Coach Tubby Smith** 

#### **COACHING STAFF**

Location: Baton Rouge, La.

Conference: Southeastern

Chancellor: Dr. Mark Emmert

Athletic Director: Skip Bertman

Colors: Purple & Gold

Enrollment: 31,582

Nickname: Tigers

Record at School (Years): 102-81 (6) Career Record (Years): 102-81 (6)

Office Phone: 225-578-8217

Arena: Maravich Assembly Center (14,164)

#### Head Coach: John Brady

Assistants: Butch Pierre, Rickey Broussard, Mike Giorlando

#### **TEAM INFORMATION**

Conference Record (Finish): 8-8 (T2nd, West)

Key Losses: F Ronald Dupree (15.8 ppg/7.8 rpg), G Torris Bright

#### 2002-03 Record: 21-11

Postseason: NCAA (0-1) Final Ranking: na Starters Returning/Lost: 2/3 Lettermen Returning/Lost: 8/6

(11.1 ppg/3.1 rpg), G Collis Temple III (10.8 ppg/3.5 rpg)

#### MEDIA RELATIONS

Baskethall SID: Kent Lowe Office Phone: 225-578-8226 Home Phone: 225-761-1734 E-Mail: clowe@lsu.edu Office Fax: 225-578-1861 Press Row Phone: 225-578-8226 Web Site: www.LSUsports.net

Arena: Swisher Gymnasium (1,500) President: David Harlow

Athletic Director: Hugh Durham COACHING STAFF

Head Coach: Hugh Durham Record at School (Years): 77-91 (6) Career Record (Years): 604-401 (35) Office Phone: 904-256-7415

Assistants: Bobby Kennen, Shawn Platts, Ronnie Dean

#### **TEAM INFORMATION**

2002-03 Record: 13-16

Conference Record (Finish): 8-8 (4th, South)

Postseason: na Final Ranking: na

Starters Returning/Lost: 0/5 Lettermen Returning/Lost: 3/8

Key Losses: G Kevin Sheppard (16.2 ppg/2.3 rpg), F Calvin Warner (16.9 ppg/7.8 rpg), G James Daniels (10.7 ppg/3.7 rpg)

#### **MEDIA RELATIONS**

Baskethall SID: Jamie Zeitz Office Phone: 904-256-7409 Home Phone: 904-553-6435 (cell) E-Mail: izeitz@iu.edu Office Fax: 904-256-7179 Press Row Phone: 904-256-7878 Web Site: www.iudolphins.com

20	2003-04 ROSTER 2003						
No	. Name	P./Ht./Wt./CI.	Hometown Pts./Reb.				
1	Desmond Copeland*	G/6-3/185/So.	Sarasota, Fla. 2.1/0.9				
2	Scott Herold	F/6-6/210/RFr.	Bradenton, Fla.				
11	Aubrey Conerly	G/6-0/160/So.	Calumet, III.				
12	Ljubisa Vrcelj	C/6-10/230/Fr.	Windsor, Ontario				
14	Jarred Stockton	F/6-5/210/RFr.	Jacksonville, Fla.				
21	Riley Didion*	G/6-2/195/RSo.	Cambridge, Wisc. 1.4/1.0				
22	David Lee*	G/6-3/185/Jr.	Columbus, Ga. #3.7/1.0				
25	Haminn Quaintance	F/6-7/205/Fr.	Sarasota, Fla.				
31	Woury Diallo	G/6-4/205/Jr.	Dakar, Senegal				

C/7-0/235/Jr.

F/6-5/210/Sr.

1/27

1/30

2/1

2/5

2/7

2/12

2/14

2/19

2/21

- letters earned # - stats from 2001-02 season; DNP 2002-03

Jure Lozancic 51 Nolan McBride\*

2003-04 SCHEDULE

11/24 at UNC-Wilmington

!at Arkansas

12/13 Nova Southeastern

12/6 Savannah St.

12/17 \*at Troy St.

1/3

1/5

1/9

1/11

1/14

1/17

1/19

12/22 at Savannah St.

12/29 Tennessee Tech

\*at Belmont

\*at Stetson

\*at Campbell

\*at Gardner-Webb

\*at Lipscomb

\*Florida-Atlantic

2003-04 ROSTER 20						
No.	Name	P./Ht./Wt./CI.	Hometown I	Pts./Reb.		
1	Cliff Hawkins***	G/6-1/187/Sr.	Dumfries, Va.	6.3/2.2		
2	Ravi Moss*	G/6-2/176/So.	Hopkinsville, Ky.	0.8/0.3		
3	Brandon Stockton*	G/5-9/167/So.	Glasgow, Ky.	1.3/0.7		
4	Gerald Fitch***	G/6-3/188/Sr.	Macon, Ga.	12.3/3.0		
5	Josh Carrier**	G/6-5/202/Jr.	Bowling Green, Ky.	1.4/0.8		
10	Lukasz Obrzut	C/7-1/257/Fr.	Gliwice, Poland			
11	Preston LeMaster*	G/6-2/177/So.	Paris, Ky.	0.9/0.3		
12	Bernard Cote*	F/6-9/217/So.	St. Lambert, Quebec	0.8/0.9		
13	Bobby Perry	F/6-7/215/Fr.	Durham, N.C.			
14	Erik Daniels***	F/6-8/214/Sr.	Cincinnati, Ohio	9.5/4.9		
15	Matt Heissenbuttel***	G/6-4/194/Sr.	Lexington, Ky.	0.0/0.4		
21	Shagari Alleyne	C/7-3/260/Fr.	Bronx, N.Y.			
22	Patrick Sparks	G/6-1/185/Jr.	Central City, Ky.			
23	Sheray Thomas	F/6-7/217/Fr.	Montreal, Quebe	C		
24	Kelenna Azubuike*	G-F/6-5/208/So.	Tulsa, Okla.	3.7/1.4		
22	Antwein Darhour*	C FIG EHOEICE	Eller heathanne 16.	2 4/4 6		

No.	Name	P./Ht./Wt./CI.	Hometown	Pts./Reb.
1	Cliff Hawkins***	G/6-1/187/Sr.	Dumfries, Va.	6.3/2.2
2	Ravi Moss*	G/6-2/176/So.	Hopkinsville, Ky.	0.8/0.3
3	Brandon Stockton*	G/5-9/167/So.	Glasgow, Ky.	1.3/0.7
4	Gerald Fitch***	G/6-3/188/Sr.	Macon, Ga.	12.3/3.0
5	Josh Carrier**	G/6-5/202/Jr.	Bowling Green, Ky.	1.4/0.8
10	Lukasz Obrzut	C/7-1/257/Fr.	Gliwice, Poland	
11	Preston LeMaster*	G/6-2/177/So.	Paris, Ky.	0.9/0.3
12	Bernard Cote*	F/6-9/217/So.	St. Lambert, Quebec	0.8/0.9
13	Bobby Perry	F/6-7/215/Fr.	Durham, N.C.	
14	Erik Daniels***	F/6-8/214/Sr.	Cincinnati, Ohio	9.5/4.9
15	Matt Heissenbuttel***	G/6-4/194/Sr.	Lexington, Ky.	0.0/0.4
21	Shagari Alleyne	C/7-3/260/Fr.	Bronx, N.Y.	
22	Patrick Sparks	G/6-1/185/Jr.	Central City, Ky.	
23	Sheray Thomas	F/6-7/217/Fr.	Montreal, Quebe	С
24	Kelenna Azubuike*	G-F/6-5/208/So.	Tulsa, Okla.	3.7/1.4
33	Antwain Barbour*	G-F/6-5/195/Sr.	Elizabethtown, Ky.	3.4/1.6
44	Chuck Hayes **	F/6-6/247/Jr.	Modesto, Calif.	8.6/6.8
* - /	etters earned			

4	Gerald Fitch***	G/6-3/1	88/Sr.	Macon, Ga.	12.3/3.0
5	Josh Carrier**	G/6-5/2	02/Jr.	Bowling Green, Ky.	1.4/0.8
10	Lukasz Obrzut	C/7-1/2	57/Fr.	Gliwice, Poland	
11	Preston LeMaster*	G/6-2/1	77/So.	Paris, Ky.	0.9/0.3
12	Bernard Cote*	F/6-9/2	17/So.	St. Lambert, Quebec	0.8/0.9
13	Bobby Perry	F/6-7/2	15/Fr.	Durham, N.C.	
14	Erik Daniels***	F/6-8/2	14/Sr.	Cincinnati, Ohio	9.5/4.9
15	Matt Heissenbuttel***	G/6-4/1	94/Sr.	Lexington, Ky.	0.0/0.4
21	Shagari Alleyne	C/7-3/2	60/Fr.	Bronx, N.Y.	
22	Patrick Sparks	G/6-1/1	85/Jr.	Central City, Ky.	
23	Sheray Thomas	F/6-7/2	17/Fr.	Montreal, Quebe	С
24	Kelenna Azubuike*	G-F/6-5/	208/So.	Tulsa, Okla.	3.7/1.4
33	Antwain Barbour*	G-F/6-5/	/195/Sr.	Elizabethtown, Ky.	3.4/1.6
44	Chuck Hayes**	F/6-6/24	47/Jr.	Modesto, Calif.	8.6/6.8
* - [	etters earned				
000	12 04 COUEDIN	_	0/0	*at Florida	
	03-04 SCHEDULI	_	2/3	*at Florida	_
	9-21 BCA Invitational		2/7	*South Carolin	ia
11/2	8 Tennessee Tech		2/10	*Alahama	

2003-0	4 SCHEDULE	2/3	*at Florida
11/19-21	BCA Invitational	2/7	*South Carolina
11/28	Tennessee Tech	2/10	*Alabama
12/1	!Marshall	2/14	*at Georgia
12/6	#UCLA	2/18	*Arkansas
12/13	\$Michigan St.	2/21	*at Auburn
12/20	%Indiana	2/25	*Tennessee
12/23	Eastern Kentucky	2/29	*at LSU
12/27	Louisville	3/3	*at South Carolin
12/31	&Austin Peay	3/7	*Florida
1/3	North Carolina	3/11-14	SEC Tournament
1/10	*Vanderbilt	! - Cincii	nnati, Ohio
1/13	*at Mississippi St.	# - Wood	den Classic
1/17	*Georgia	\$ - Detro	oit, Mich.
1/20	*at Tennessee	% - India	anapolis, Ind.
1/25	at Notre Dame	& - Loui	sville, Ky.
1/28	*Ole Miss	* - SEC	games
1/31	*at Vanderbilt		



\*Trov St. 2/27 3/4-6 Atlantic Sun Tournament ! - North Little Rock. Ark. \* - Atlantic Sun Conf. games

Omis, Croatia

Hartford, Conn.

\*Mercer

\*Stetson

\*at Mercer

\*Campbell

\*Lipscomb

\*Belmont

\*at UCF

\*at Georgia St.

\*Gardner-Webb

\*Georgia St. 1/22

\*UCF

#### **GAME NOTES**

> Jacksonville is coached by Hugh Durham, who compiled a 298-216 record at Georgia from 1979-95.

> Jacksonville is in the Atlantic Sun Conference. UA lost to an Atlantic Sun member last year, Troy State, 74-66 in Fayetteville on Dec. 3.

> Kentucky has won three straight in the series for the first time since winning six straight from 1995-98.

> This is the only SEC series Arkansas trails. UK leads 17-7.

200	3-04 ROSTER		200	03
No.	Name	P./Ht./Wt./CI.	Hometown Pts./Re	b.
1	Tony Gipson	G/6-1/162/Jr.	Farmerville, La. 4.5/0	1.9
2	Darrel Mitchell*	G/5-11/174/So.	St. Martinville, La. 7.0/2	.2
3	Tack Minor	G/5-11/195/Fr.	Houston, Texas	
4	Regis Koundjia	F/6-7/195/Fr.	Central African Republic	
10	Charlie Thompson***	G/6-1/190/Sr.	Lake Charles, La. 0.5/0	1.5
11	Josh Maravich*	G/6-3/185/So.	Covington, La. 0.6/0	0.0
14	Jaime Lloreda*	F/6-9/246/Sr.	Colon, Panama 12.3/9	0.0
20	Tim Bush*	F/6-6/258/So.	New Orleans, La. 0.7/1	.5
22	Xavier Whipple**	G/6-2/170/Jr.	McIntyre, Ga. 2.7/1	.2
30	Brandon Bass	F/6-8/250/Fr.	Baton Rouge, La.	
32	Paul Wolfert*	F/6-9/190/So.	Burr Ridge, III. 0.8/0	0.0
35	Darnell Lazare	F/6-8/222/Fr.	Baton Rouge, La.	
42	Antonio Hudson**	G/6-5/206/Jr.	Grambling, La. 7.5/2	.9
43	Mildon Ambres	G-F/6-5/217/Fr.	Opelousas, La.	
45	Ross Neltner	F/6-8/225/Fr.	Fort Thomas, Ky	
* - /	etters earned			

2003- 11/21 11/24 11/26	Southern University McNeese St. Trov St.	1/24 1/28 1/31 2/4	*at South Carolina *Georgia *at Alabama *Tennessee
11/29 12/16	Louisiana-Monroe Utah	<b>2/7</b> 2/14	*Arkansas *at Florida
12/20	Southern Mississippi Tulane	2/18	*Auburn *at Vanderbilt
12/27 12/30	!UAB at Houston	2/25 2/29	*at Mississippi St. *Kentucky
1/3 <b>1/6</b>	at Centenary *at Arkansas	3/3 3/6	*Ole Miss *at Auburn
1/10 1/12 1/17 1/21	*Alabama at Univ. of New Orleans *Mississippi St. *at Ole Miss	! – Nev	4 SEC Tournament v Orleans, La. C games

> Arkansas leads the series 24-12, but LSU has won four of the last five meetings.

> LSU is the fourth team from Louisiana to play Arkansas this year, joining Nicholls State, Grambling State and Louisiana Tech.















**Head Coach** 

Rick Stansbury

#### **LOUISIANA TECH**

DEC. 17 **FAYETTEVILLE** 7:05 P.M.



Head Coach

**Keith Richard** 

Location: Ruston, La. Enrollment: 11,280 Nickname: Bulldogs Conference: Western Athletic Colors: Red & Blue

**GENERAL INFORMATION** 

Arena: Thomas Assembly Center (8,000) President/Chancellor: Dr. Daniel Reneau

Athletic Director: Jim Oakes

#### COACHING STAFF

Head Coach: Keith Richard Record at School (Years): 91-54 (5) Career Record (Years): Same Office Phone: 318-257-4111

Assistants: Johnny Simmons, Kevin Caballero, Ryan Cross

#### **TEAM INFORMATION**

2002-03 Record: 12-15 Conference Record (Finish): 9-9 (na)

Postseason: na Final Ranking: na

Starters Returning/Lost: 1/4 Lettermen Returning/Lost: 6/5

Key Losses: G Lavelle Felton (13.7 ppg/5.1 rpg), F Antonio Meeking

(17.9 ppg/7.3 rpg)

#### **MEDIA RELATIONS**

Basketball SID: T. Scott Boatright Office Phone: 318-257-3144 Home Phone: 318-254-8992 E-Mail: fivo34@vahoo.com Office Fax: 318-257-3757 Press Row Phone: 318-257-3144 Web Site: www.latechsports.com



2003	04 SCHEDULE	1/17	*Hawaii
11/21	at Alabama	1/24	*at SMU
11/25	Jackson St.	1/29	*at Boise St.
12/2	at Northern Iowa	1/31	*at Texas-El Paso
12/6	at Arkansas-Pine Bluff	2/5	*Fresno St.
12/13	Arkansas-Pine Bluff	2/7	*Nevada
12/17	at Arkansas	2/12	*at Hawaii
12/20	Tougaloo	2/14	*at San Jose St.
12/23	at Alabama-Birmingham	2/21	*SMU
12/27	at McNeese St.	2/26	*Texas-El Paso
12/30	Montevallo	2/28	*Boise St.
1/3	*Tulsa	3/4	*at Rice
1/5	*Rice	3/6	*at Tulsa
1/8	*at Nevada	3/9-13	WAC Tournament
1/10	*at Fresno St.	* - WA	C games
1/15	*San Jose St.		

> In last year's game, freshmen Jonathon Modica (19), Kendrick Davis (16), Eric Ferguson (16) and Rashard Sullivan (10) scored in double figures, marking the first time four UA freshmen reached double-digits in the same game since March 1, 1987, when Philip McKellar (23), Mario Credit (13), Ron Huery (12) and Cannon Whitby (10) did so against SMU

> Louisiana Tech out-rebounded Arkansas last year, 34-33, one of just 10 games which the Razorbacks were out-boarded

#### MISSISSIPPI (OLE MISS)

JAN. 17 **FAYETTEVILLE** 2:05 P.M. MARCH 6 OXFORD, MISS. 2 P.M.

#### **GENERAL INFORMATION**

Location: Oxford, Miss. Enrollment: 15,678 Nickname: Rebels Conference: Southeastern Colors: Navy Blue & Cardinal Red Arena: Tad Smith Coliseum (8,700) President/Chancellor: Robert C. Khayat Athletic Director: Pete Boone

#### COACHING STAFF

Head Coach: Rod Barnes Record at School (Years): 100-61 (5) Career Record (Years): Same Office Phone: 662-915-7534

Assistants: Eric Bozeman, Wayne Brent, Grant Pate

#### **TEAM INFORMATION**

2002-03 Record: 14-15 Conference Record (Finish): 4-12 (T5th, West)

Postseason: na Final Ranking: na

Starters Returning/Lost: 2/3 Lettermen Returning/Lost: 7/7

Key Losses: G David Sanders (10.1 ppg/3.9 rpg), F Derrick Allen

(8.2 ppg/4.9 rpg)

#### **MEDIA RELATIONS**

Basketball SID: Lamar Chance Office Phone: 662-915-7522 Home Phone: 662-234-9640 E-Mail: Ichance@olemiss.edu Office Fax: 662-915-7006 Press Row Phone: 662-236-1931 Web Site: www.olemisssports.com

200	3-04 ROSTER		2003
No.	Name	P./Ht./Wt./CI.	Hometown Pts./Reb.
1	Aaron Harper	F-G/6-7/217/Sr.	Jackson, Miss. 12.2/3.7
3	Marvin Moore	F/6-6/220/Jr.	Birmingham, Ala.
4	Kendrick Fox	F-G/6-7/210/Jr.	Oxford, Miss. 0.9/0.5
10	Todd Abernathy	G/6-1/190/Fr.	Carmel, Ind.
12	Justin Johnson	G/6-0/200/Jr.	Fayetteville, N.C. 2.4/0.6
20	Bam Doyne	G/6-4/170/Fr.	Little Rock, Ark.
23	Justin Reed	F/6-8/240/Sr.	Jackson, Miss. 15.4/5.3
24	Ed Glass	G/6-2/200/Jr.	St. Louis, Mo.
25	Bryan Brown	G/5-10/190/So.	Corinth, Miss. 0.1/0.1
33	Chris Rhodes	F/6-7/220/Jr.	Houston, Texas 1.0/1.1
40	Warren Scott	F/6-7/250/Fr.	New Orleans, La.
44	Tommie Eddie	F/6-7/260/Jr.	Brooklyn, N.Y.
45	Richard Kirklin	F/6-9/210/RSr.	Pine Bluff, Ark.
54	Lonnie Jackson	F/6-8/198/RSo.	Montgomery, Ala.

2003-	04 SCHEDULE	1/24	*Alabama
11/21	Arkansas St.	1/28	*at Kentucky
11/25	Centenary	1/31	*South Carolina
11/29	Southeastern Louisiana	2/4	*at Georgia
12/3	at Florida St.	2/7	*at Mississippi St.
12/6	Memphis	2/14	*Auburn
12/17	at Evansville	2/18	*at Tennessee
12/20	Louisiana-Monroe	2/21	*Florida
12/22	Jacksonville St.	2/25	*Vanderbilt
12/28	Nicholls St.	2/28	*at Alabama
12/30	Alabama St.	3/3	*at LSU
1/3	East Carolina	3/6	*Arkansas
1/7	*Mississippi St.	3/11-14	SEC Tournament
1/10	*at Auburn	* - SEC	games
1/17	*at Arkansas		
1/21	*1 011		

\*LSU

> Arkansas leads the series 34-16, but the Rebels have won 12 of the last 14, including seven straight.

> Arkansas hasn't ended its SEC season with Ole Miss since its first year in the league in 1992 when the Hogs won in Fayetteville, 100-83.

#### **MISSISSIPPI STATE**

JAN. 10 STARKVILLE, MISS. 2 P.M 7:05 P.M. SPORTS NET **FAYETTEVILLE** FEB. 14

#### **GENERAL INFORMATION:**

Location: Starkville, Miss. Enrollment: 16,610 Nickname: Bulldogs Conference: Southeastern Colors: Maroon & White

Arena: Humphrey Coliseum (10,500) President: Dr. J. Charles Lee Athletic Director: Larry Templeton

#### **Rod Barnes COACHING STAFF**

**Head Coach** 

Head Coach: Rick Stansbury Record at School (Years): 100-60 (5) Career Record (Years): Same Office Phone: 662-325-3800

Assistants: Robert Kirby, Phil Cunningham, Sam Weaver

#### **TEAM INFORMATION**

2002-03 Record: 21-10 Conference Record (Finish): 9-7 (1st, West)

Postseason: NCAA (0-1) Final Ranking: No. 20 AP Starters Returning/Lost: 2/3 Lettermen Returning/Lost: 7/4

Key Losses: C-F Mario Austin (15.5 ppg/7.7 rpg), F Michal Ignerski (9.0 ppg/4.8 rpg), G Derrick Zimmerman (8.9 ppg/4.1 rpg)

#### **MEDIA RELATIONS**

Basketball SID: David Rosinski Office Phone: 662-325-3595 Home Phone: 662-324-0497

E-Mail: rosinski@athletics.msstate.edu Office Fax: 662-325-3654 Press Row Phone: 662-325-3776 Web Site: www.mstateathletics.com

20	03-04 ROSTER			2003
No.	Name	P./Ht./Wt./CI.	Hometown I	Pts./Reb.
3	Billy Begleyq	G/6-1/180/Fr.	Henderson, Kent	t.
4	Lawrence Roberts	F-C/6-9/235/Jr.	Houston, Texas	
10	Errol Bennett	G/6-1/185/Sr.	Gautier, Miss.	0.3/0.3
11	Gary Ervin	G/5-11/170/Fr.	Brooklyn, N.Y.	
14	Dennis Buse	G/6-0/185/Sr.	Tupelo, Miss.	0.3/0.3
15	Timmy Bowers***	G/6-2/190/Sr.	Gulfport, Miss.	14.6/3.8
20	Michael Boler	G-F/6-5/180/RFr.	Greenwood, Mis	S.
21	Shane Power	G-F/6-5/210/Jr.	Crown Point, Inc	i.
22	Dietric Slater	G-F/6-3/190/Fr.	Waynesboro, Mi	SS.
23	Winsome Frazier**	G-F/6-4/175/Jr.	Miami, Fla.	6.3/1.6
25	Wesley Morgan*	C/7-2/245/So.	Gallatin, Tenn.	
31	Ontario Harper**	F/6-5/205/Jr.	Clinton, Miss.	7.4/4.9
32	Branden Vincent*	F-C/6-8/240/Sr.	Marrero, La.	4.4/4.3
34	Lincoln Smith***	C/6-9/265/Sr.	Clinton, Miss.	1.6/1.3
41	Piotr Stelmach	F-C/6-9/235/Fr.	Kamien Pomorsk	i, Poland
44	Terry Licorish	C-F/6-9/230/So.	Toronto, Ont.	
50	Marcus Campbell**	C/7-0/260/Jr.	Winter Haven, Fla	. 3.6/2.3
*	I = 44 = = = = = =			

2003-	04 SCHEDULE	1/24	*Georgia
11/22	Tennesee-Martin	1/28	*Tennessee
11/26	South Alabama	1/31	*at Auburn
11/29	at Western Kentucky	2/7	*Ole Miss
12/1	McNeese St.	2/11	*at South Carolina
12/3	Louisiana-Monroe	2/14	*at Arkansas
12/6	UAB	2/21	*Alabama
12/13	Xavier	2/25	*LSU
12/16	!New Orleans	2/28	*at Vanderbilt
12/27	#Tulane	3/2	*Auburn
1/3	at UALR	3/6	*at Alabama
1/7	*at Ole Miss	3/11-14	SEC Tournament
1/10	*Arkansas	! – Tup	elo, Miss.
1/13	*Kentucky	# - Nev	v Orleans, La.
1/17	*at LSU	* - SEC	games

1/21

\*at Florida

> Arkansas leads the series 22-12, but the teams have split the last six meetings.

> Eric Ferguson averaged 14.0 points a game in the two games against the Bulldogs last year.













#### **NICHOLLS STATE**

#### **NORTH TEXAS**

#### OKLAHOMA STATE

NOV. 21 FAYETTEVILLE 7:05 P.M.

ii:51

EARS

JAN. 3 **FAYETTEVILLE** 12:30 P.M. 625D

DEC. 20 **FAYETTEVILLE** 4:05 P.M.

GENERAL INFORMATION

Location: Stillwater, Okla.

Enrollment: 21,100

Nickname: Cowboys

Colors: Orange & Black

Arena: Gallagher-Iba Arena

President: Dr. David Schmidly Athletic Director: Dr. Harry Birdwell

Conference: Big 12

**Head Coach** 

**Eddie Sutton** 

2003

Pts./Reb.

2.5/1.0

#### GENERAL INFORMATION

Location: Thibodaux, La. Enrollment: 7,367 Nickname: Colonels Conference: Southland Colors: Red & Gray Arena: Stopher Gym (3,800) Athletic Director: Rob Bernardi



**Head Coach Ricky Blanton** 

#### GENERAL INFORMATION Location: Denton, Texas

Enrollment: 30,256 Nickname: Mean Green Conference: Sun Belt Colors: Green & White Arena: The Super Pit (10,500) President: Dr. Norval Pohl Athletic Director: Rick Villarreal

COACHING STAFF

Head Coach: Johnny Jones

Office Phone: 940-565-3654

TEAM INFORMATION

Starters Returning/Lost: 2/3

MEDIA RELATIONS

Basketball SID: Jerry Scott

Office Phone: 940-565-4674

Home Phone: 940-565-4674

Press Row Phone: 940-565-4674

Web Site: meangreen.unt.edu

E-Mail: iscott@unt.edu

Office Fax: 940-369-7461

Lettermen Returning/Lost: 9/5

2002-03 Record: 7-21

Postseason: na

Final Ranking: na

(11.3 ppg/5.3 rpg)

Record at School (Years): 22-35 (2)

Assistants: Fred Rike, Alvin Brooks, Charlie Leonard

Key Losses: G Chris Davis (19.0 ppg/7.2 rpg), F Jermaine Green

Conference Record (Finish): 2-13 (6th. West)

Career Record (Years): 37-51 (3)



**Head Coach Johnny Jones** 

#### **COACHING STAFF**

Head Coach: Eddie Sutton Record at School (Years): 294-124 (13) Career Record (Years): 724-288 (33)

Office Phone: 405-744-5845

Assistants: Sean Sutton, Glynn Cyprien, James Dickey

#### **TEAM INFORMATION**

2002-03 Record: 22-10 Conference Record (Finish): 10-6 (4th)

Postseason: NCAA (1-1)

Final Ranking: No. 24 ESPN/USA Today Starters Returning/Lost: 2/3 Lettermen Returning/Lost: 7/5

Key Losses: G Victor Williams (15.5 ppg/2.3 rpg), G-F Melvin Sanders (12.9 ppg/4.8 rpg)

P./Ht./Wt./CI.

F/6-7/244/So

C/7-2/289/Jr.

G/6-1/157/So.

G-F/6-7/191/Fr.

G-F/6-7/217/RJr.

G/5-11/152/Jr. G/6-4/200/RJr.

G/6-6/213/RJr.

F/6-8/232/Sr.

G/6-4/213/Sr.

F/6-7/220/Fr.

F/6-8/239/Sr.

G/6-4/176/Fr.

F/6-6/239/B.Ir

G/6-0/175/RJr.

1/24

Janavor Weatherspoon\* G/6-1/168/Sr. Camden, Del. Maurice Findley G/5-11/164/Jr. Buhler, Kan.

F-C/6-9/229/Jr.

Hometown

Oakland, Calif.

Long Beach, Calif.

Brandon, Fla.

Brandon, Fla.

Chicago, III.

Macon, Ga. Livingston, Texas 2.9/3.0 Lewis, Kan.

\*at Texas

Houston, Texas

Newbury Park, Calif.

Oklahoma City, Okla.

Williamstown, N.J.

Los Angeles, Calif. 0.8/1.2 Pretoria, South Africa 0.5/1.2

Bartlesville, Okla, 0.0/0.2

Missouri City, Texas 10.7/7.8

#### MEDIA RELATIONS

Baskethall SID: Mike Noteware Office Phone: 405-744-7756 Home Phone: 405-612-4843 F-Mail: michaen@okstate.edu Office Fax: 405-744-7754 Press Row Phone: 405-744-5757 Web Site: www.okstate.com

**2003-04 ROSTER** 

Onye Ibekwe'

Frans Steyn\*

Marcus Dove

Joey Graham

John Lucas

Daniel Bobik

Stevie Graham

Ivan McFarlin\*

David Monds

Jason Miller\*

Guv Ikpah\*

\* - letters earned

Brandon Elliott

Terrence Crawford\*\*

2003-04 SCHEDULE

Tony Allen\*

Scott Blakemore\*

Tremaine Fuqua

No. Name

2

12

15 20

23

25 30

32 33 35

42

President: Dr. Stephen T. Hulbert

#### COACHING STAFF

Head Coach: Ricky Blanton Record at School (Years): 3-25 Career Record (Years): Same Office Phone: 985-448-4287

Assistants: J.P. Piper, Todd Russ, Scott Laird

#### **TEAM INFORMATION**

2002-03 Record: 3-25 Conference Record (Finish): 1-19 (11th) Postseason: na Final Ranking: na

Starters Returning/Lost: 2/3 Lettermen Returning/Lost: 3/7

Key Losses: Earnest Porter (11.3 ppg/6.4 rpg), Damien Lennon

(8.9 ppg/2.7 rpg)

#### MEDIA RELATIONS

Basketball SID: Bobby Galinsky Office Phone: 985-448-4281 Home Phone: 985-879-2200 E-Mail: sid-reg@nicholls.edu Office Fax: 985-448-4924 Press Row Phone: 985-448-4294 Web Site: www.colonelsports.com

200	2003-04 ROSTER 2003						
No.	Name	P./Ht./Wt./CI.	Hometown Pts./Reb.				
1	Stefan Blaszczynski	G/6-6/215/Fr.	Sydney, Australia				
4	Markeith Brown*	G/6-0/180/Sr.	Jackson, Miss. 5.5/3.3				
11	Shaun King	G/5-11/160/Fr.	Millegeville, Ga.				
12	Kieran Gleeson	C/6-9/230/Fr.	Wollongong, Australia				
15	Joshua Carlin	G/5-11/165/Fr.	Slidell, La.				
21	Maurice Veal	F/6-9/210/Fr.	Millegeville, Ga.				
23	Willie Depron	PG/6-1/180/Jr.	White Castle, La.				
31	Jason Wilkins	F/6-6/210/Jr.	Evadale, Texas				
32	Bobby Cox	G/6-3/190/Fr.	Houma, La.				
33	Andrew Westmoreland	F/6-5/215/Fr.	Oxford, Miss.				
40	Dominique Geason**	F/6-5/200/Jr.	Kenner, La. 4.7/3.4				

1/24

1/29

1/31

2/7

2/12

2/14

2/19

2/21

2/28

3/1

3/5

F/6-4/210/So. Port Arthur, Texas 6.2/3.4

\* - Southland Conference gai

No.	Name	P./Ht./Wt./CI.	Hometown	Pts./Reb.
1	Will Smith***	F/6-7/210/Sr.	Dallas, Texas	4.4/4.3
	Jerome Rogers***	G/5-10/150/Sr.	Dallas, Texas	7.9/1.7
	Ron Harris*	F/6-7/210/So.	Arlington, Texas	2.8/2.0
	Shawnson Johnson	F/6-9/250/Sr.	Shreveport, La.	
5	Marqus Mitchell	G/6-0/185/Jr.	Baton Rouge, La	
2	Scott Roniger*	G/6-2/185/So.	Metarie, La.	1.0/0.9
2	Leonard Hopkins**	G/6-3/190/Jr.	Dallas, Texas	12.7/3.0
3	Mark Wilson	G/6-3/210/Jr.	Chicago, III.	
4	Ty Thomas*	F/6-6/198/So.	Arlington, Texas	2.9/1.0
33	Calvin Watson	G/6-5/198/Fr.	Houston, Texas	
35	Adrian Awasom**	F/6-5/265/Jr.	Fort Bend, Texas	1.4/1.8
12	Michael DeGrate*	F/6-8/220/Sr.	McGregor, Texas	8.7/4.8
14	Michael Jones	F/6-7/208/Jr.	Lancaster, Texas	
54	Justin Barnett*	C/6-10/240/So	Arlington, Texas	2.6/3.1

2003	-04
11/21	NW
11/29	at L
12/3	at S
12/6	Har
12/9	Bay
12/13	at T
12/17	at l
12/20	at S
12/22	at S
12/29	Ind
1/3	at A
1/8	UT
1/10	*Ne
1/15	*De
	11/21 11/29 12/3 12/6 12/9 12/13 12/17 12/20 12/22 12/29 1/3 1/8

2003-	04 SCHEDULE	1/22	*at UALR
11/21	NW Oklahoma St.	1/24	*at Arkansas St.
11/29	at Lamar	1/29	*New Orleans
12/3	at Southern University	1/31	*South Alabama
12/6	Hardin Simmons	2/5	*at UL Lafayette
12/9	Baylor	2/7	*at New Mexico St.
12/13	at TCU	2/12	*Middle Tennessee
12/17	at UT Pan American	2/14	*at Western Kentucky
12/20	at St. Bonaventure	2/19	*at Denver
12/22	at Southeast Missouri St.	2/21	*UL Lafayette
12/29	Indiana	2/26	*at New Orleans
1/3	at Arkansas	2/29	*at South Alabama
1/8	UT Pan American	3/6-9	Sun Belt Conference
1/10	*New Mexico St.		Tournament
1/15	*Denver	* - Sun	Belt Conference Game
1/19	*FIU		



1/21

11/21 Northwestern St. 1/31 \*Texas Tech 11/26 at Colorado St. 2/3 \*at Texas A&M 11/29 Pepperdine 2/7 \*at Iowa St. 12/3 Texas-San Antonio 2/9 \*Kansas at BYU 2/14 \*Baylor 2/16 12/16 Southeastern (Okla.) St. \*at Oklahoma 12/20 at Arkansas \*Nebraska 2/21 12/22 Texas-Pan American \*at Missouri 2/24 \*at Baylor 12/30 Samford 2/28 !SMU 3/1 \*Texas Texas A&M-Corpus Christi \*Texas A&M 3/6 \*at Texas Tech 3/11-14 Big 12 Tournament \*Oklahoma ! - Oklahoma Citv. Okla. 1/14 \* - Big 12 games \*at Kansas St. 1/17 \*Colorado



108

42 Eric James\*

\* - letters earned

2003-04 SCHEDULE

at Florida St.

Wiley College

at Texas Southern

Birmingham Southern

\*at Sam Houston St.

\*at Northwestern St.

\*Texas-San Antonio

11/21 at Arkansas

Dillard

Mobile

Loyola

at Ole Miss

\*at Texas St

at Tulane

Southern

11/26

11/29

12/1

12/10

12/13

12/15

12/17

12/21

12/28

12/31

1/8

1/10

1/15

1/17

> This is the first meeting between Arkansas and Nicholls State. > NSU head coach Ricky Blanton was a four-year letterman at LSU in the late 1980s.

> Arkansas leads the all-time series 12-0 with the last meeting in 2001, a 97-77 victory in Fayetteville.

> Over the last 16 years, Arkansas is 12-4 in its first game of the new calendar year.

> The game marks Eddie Sutton's first visit to Arkansas for a game since he left as UA's head coach following the 1985 season. > Arkansas has not beaten the Cowboys since 1972, but the teams have met just three times since then.



7:05 P.M.

685N

**Head Coach** 

**Gary Garner** 

#### **ORAL ROBERTS**

#### **SOUTH CAROLINA**

2:05 P.M.

**Head Coach** 

Dave Odom

2003

#### **SOUTHEAST** MISSOURI ST.

DEC. 3 **FAYETTEVILLE** 7:05 P.M.

**GENERAL INFORMATION** 

Location: Tulsa, Okla. Enrollment: 5,008 Nickname: Golden Eagles Conference: Mid-Continent

Colors: Vegas Gold, Navy Blue & White Arena: Mabee Center (10,575) President: Richard Roberts Athletic Director: Mike Carter



**Scott Sutton** 

**COACHING STAFF** 

Head Coach: Scott Sutton Record at School (Years): 58-60 (4) Career Record (Years): Same Office Phone: 918-495-7153

Assistants: Tom Hankins, Corey Williams, Conley Phipps

**TEAM INFORMATION** 

2002-03 Record: 18-10 Conference Record (Finish): 9-5 (4th)

Postseason: na Final Ranking: na Starters Returning/Lost: 2/3 Lettermen Returning/Lost: 5/4

Key Losses: F Reggie Borges (18.0 ppg/6.8 rpg), G Tyrone Tiggs

(13.6 ppg/5.6 rpg)

#### MEDIA RELATIONS

Basketball SID: Cory Rogers Office Phone: 918-495-7181 Home Phone: 918-744-9648 E-Mail: crogers@oru.edu Office Fax: 918-495-7142 Press Row Phone: 918-495-7800 Web Site: www.orugoldeneagles.com

**Head Coach** 

#### **GENERAL INFORMATION**

**FAYETTEVILLE** 

Location: Columbia, S.C. Enrollment: 23,000 Nickname: Gamecocks Conference: Southeastern Colors: Garnet & Black Arena: Colonial Center (17,600) President: Dr. Andrew Sorensen

Athletic Director: Dr. Mike McGee COACHING STAFF Head Coach: Dave Odom

Record at School (Years): 34-31 (2) Career Record (Years): 312-205 (17)

Office Phone: 803-777-4198

Assistants: Rick Duckett, Barry Sanderson, Ricky Stokes

**TEAM INFORMATION** 

2002-03 Record: 12-16

Conference Record (Finish): 5-11 (5th, East)

Postseason: na Final Ranking: na Starters Returning/Lost: 3/2 Lettermen Returning/Lost: 9/5

Key Losses: F Chuck Eidson (11.3 ppg/4.8 rpg), C Tony Kitchings

(9.4 ppg/5.4 rpg)

#### MEDIA RELATIONS

Baskethall SID: Michelle Schmitt Office Phone: 803-777-7872 Home Phone: 803-799-7482 E-Mail: mschmitt@gwm.sc.edu Office Fax:803-777-2967 Press Row Phone: 803-777-6182 Web Site: www.uscsports.com

2003-04 ROSTER					2003
	No.	Name	P./Ht./Wt./CI.	Hometown	Pts./Reb.
	1	Ken Tutt	G/6-1/175/Fr.	Garland, Texas	
	3	Josh Atkinson***	G/6-3/195/Sr.	Tulsa, Okla.	9.6/2.5
	5	Luke Spencer-Gardner***	G/6-1/185/Sr.	Melbourne, Australia	12.0/2.8
	14	Jonathan Bluitt*	G/5-9/160/So.	Oklahoma City, Okla.	5.0/1.4
	21	Schuyler Thomas	F-C/6-9/220/Jr.	Fort Valley, Ga.	
	22	Eric Fowlkes	G/6-4/200/Jr.	Milwaukee, Wisc	<b>).</b>
	30	Caleb Green	F/6-7/215/Fr.	Tulsa, Okla.	
	33	Andrew Meloy	G-F/6-5/205/Jr.	Houston, Texas	1.3/0.0
	40	Ralph Charles***	G-F/6-5/205/Sr.	Tulsa, Okla.	3.5/2.9
	45	Mickey Michalec%	C/6-10/255/Jr.	Skiatook, Okla.	
	51	Matt Gastel**	C/6-11/230/Jr.	Tulsa, Okla.	3.4/2.1
	52	Yemi Ogunoye	F/6-8/210/RFr.	Cedar Hill, Texas	;
	% -	will sit out the '03-'04	season due to	NCAA transfer ru	les and
	hav	e two vears of eligibili	tv beainnina '04	-'05	

2003	-04 SCHEDULE	1/15	*Centenary
11/21	!South Carolina	1/17	*at Chicago St.
11/22	!Oklahoma/E. Washington	1/22	*at Oakland
11/24	Chattanooga	1/24	*at IUPUI
11/28	Oklahoma Wesleyan	1/31	*UMKC
12/1	Northern Arizona	2/5	*IUPUI
12/3	at Arkansas	2/12	*at Valparaiso
12/6	Tulsa	2/14	*at Western Illinois
12/12	at Minnesota	2/19	*Chicago St.
12/15	at Loyola (III.)	2/21	*Oakland
12/20	St. Gregory's	2/26	*at Centenary
12/30	at Wichita St.	2/28	*Southern Utah
1/3	*at UMKC	3/7-9	Mid-Con Tournament
1/5	*at Southern Utah	! - So	oner Invitational

#### **GAME NOTES**

1/10

\* - letters earned

> Kendrick Davis scored a season-high 23 points in last year's game,

(Norman, Okla.)

- Mid-Continent games

a 76-64 loss at Tulsa.

\*Western Illinois

\*Valparaiso

> The game closes Arkansas' four-game homestand to open the year, including the Jacksonville game at North Little Rock's Alltel Arena.

#### **2003-04 ROSTER** No. Name P./Ht./Wt./CI. Hometown Pts./Reb. Tre Kelley G/6-0/170/Fr. Washington, D.C. 4 Ivan Howell F/6-7/215/RSr. Columbia, S.C. Jarod Gerald G/6-1/185/So. Mullins, S.C. 13 Paulius Joneliunas C/6-10/260/Fr. Vilnius, Lithuania Carlos Powell F/6-7/220/Jr. Florence, S.C. 12.6/4.3 15 G/5-7/148/Jr. Lexington, S.C. 0.0/0.3 20 Sheldon Everett 21 Tarence Kinsey G/6-6/189/So. Tampa, Fla. G/6-4/198/Jr. Winston-Salem, N.C. DNP 25 Jon Land Mike Boynton, Jr. G/6-2/180/Sr. Brooklyn, N.Y. 2.8/1.0 30 G/6-1/181/Jr. 31 Josh Gonner Ft. Worth, Texas 32 Kerbrell Brown F/6-8/220/Sr. New Orleans, La. 8.9/3.4 33 Brandon Wallace F/6-9/185/Fr. Aiken, S.C. John Chappell C/6-10/247/Jr. New Berlin, Wis. 0.7/1.5 Rolando Howell F-C/6-9/242/Sr. Columbia, S.C. 10.0/6.3 Jeff Vaughn G/6-0/190/Jr. Royston, Ga.

2003-	04 SCHEDULE	1/17	*Tennessee
11/17	!Guardians Classic	1/24	*LSU
11/18	!Guardians Classic	1/28	*at Vanderbilt
11/21	Navy	1/31	*at Ole Miss
11/24	#Guardians Classic	2/4	*Alabama
11/25	#Guardians Classic	2/7	*at Kentucky
11/29	Campbell	2/11	*Mississippi St.
12/3	at The Citadel	2/14	*Vanderbilt
12/6	at Clemson	2/21	*at Arkansas
12/15	at Temple	2/25	*at Florida
12/17	Charleston Southern	2/28	*Georgia
12/20	N.C. State	3/3	*Kentucky
12/22	South Carolina St.	3/6	*at Tennessee
12/30	Yale	3/11-14	SEC Tournament
1/2	Appalachian St.		ımbia, S.C.
1/7	*Florida	# - Kans	sas City, Mo.
1/10	*at Georgia	* - SEC	games
1/14	*at Auburn		

> USC has won the last two meetings, the first time Arkansas has lost consecutive games to the Gamecocks.

> In last year's meeting, Eric Ferguson had 20 points, six assists and three steals.



Enrollment: 9,554 Nickname: Indians Conference: Ohio Valley Colors: Red & Black Arena: Show Me Center (7,000) President: Dr. Kenneth W. Dobbins Athletic Director: Don Kaverman

**COACHING STAFF** Head Coach: Gary Garner Record at School (Years): 93-82 (6)

Career Record (Years): 340-246 (20) Office Phone: 573-652-2160

Assistants: Mark Bernsen, Gary Abner, Kevin Williams

#### **TEAM INFORMATION**

2002-03 Record: 11-19

Conference Record (Finish): 5-11 (T7th)

Postseason: na Final Ranking: na Starters Returning/Lost: 5/0 Lettermen Returning/Lost: 8/2

Key Losses: F Tim Scheer (13.1 ppg/3.0 rpg)

#### **MEDIA RELATIONS**

Basketball SID: Ron Hines Office Phone: 573-651-2294 Home Phone: 618-985-3452 E-Mail: rhines@semo.edu Office Fax: 573-651-2810 Press Row Phone: 573-651-5014 Web Site: www.gosoutheast.com

200	3-04 ROSTER	ł		2003
No.	Name	P./Ht./Wt./CI.	Hometown	Pts./Reb.
1	Dainmon Gonner	F/6-6/230/Jr.	Ft. Worth, Texas	
3	Brett Hale	G/6-3/180/Jr.	Dexter, Mo.	13.7/2.7
4	Reggie Golson	F/6-7/195/Jr.	Kansas City, Kan.	
5	Mike Nelke	G/6-0/175/Jr.	St. Louis, Mo.	
12	Travis Cox	G/5-11/165/Fr.	Cape Girardeau, M	0.
12	Terrick Willoughby	G-F/6-4/180/Fr.	Biloxi, Miss.	
14	Kevin Roberts	G/6-3/175/Jr.	St. Louis, Mo.	1.7/2.2
15	Lance Sechrest	G/6-3/180/Fr.	Park Hills, Mo.	
20	John Boggio	G/6-4/195/So.	St. Louis, Mo.	1.5/0.6
21	Norman Prather	G/6-4/200/Jr.	Caruthersville, Mo	
22	Brandon Griffin	C/6-8/230/Sr.	Greensburg, La.	11.9/10.5
24	Damarcus Hence	G/6-6/180/Sr.	Memphis, Tenn.	10.5/4.0
33	Derek Winans	G/6-2/180/Jr.	East Cape Girardeau, II	1. 15.3/2.9
44	Adam Crader	C/6-11/250/Jr.	Doniphan, Mo.	1.8/1.6
54	Cole Grapperhaus	C/6-7/220/So.	Breese, III.	

2003	04 SCHEDULE	1/22	*at Tennessee Tech
11/21	Wisconsin-Green Bay	1/24	*at Austin Peay
11/24	Kentucky Christian	1/29	*at Jacksonville St.
11/29	!St. Mary's	1/31	*at Samford
11/30	!Montana or UCSB	2/5	*Tennessee-Martin
12/3	at SIU-Carbondale	2/7	*Murray St.
12/6	UMKC	2/10	*Eastern Illinois
12/9	at Arkansas	2/14	*at Tennessee St.
12/13	Oakland City	2/19	*Eastern Kentucky
12/22	North Texas	2/21	*Morehead St.
12/31	at DePaul	2/26	*at Murray St.
1/3	at IUPU-Fort Wayne	2/28	*at Tennessee-Martin
1/8	*Austin Peay	! – Ma	ntana Tournament
1/10	*Tennessee Tech	* - OV	C Games
1/13	*at Eastern Illinois		

1/15

\*Tennessee St.

> All five starters return from last year for the Indians.

> Arkansas leads the series 3-1, but the teams haven't met since 1984 when the Razorbacks won in Fayetteville, 98-69.







#### **TENNESSEE**

#### VANDERBILT

FEB. 11 KNOXVILLE, TENN. 7 P.M.



TULSA, OKLA. DEC. 30 7:05 P.M. APSII

JAN. 24

FAYETTEVILLE 2:05 P.M.



#### **GENERAL INFORMATION:**

Location: Knoxville, Tenn. Enrollment: 25,793 Nickname: Volunteers Conference: Southeastern Colors: Orange & White

**COACHING STAFF** 

Head Coach: Buzz Peterson

Office Phone: 865-974-1206

**TEAM INFORMATION** 

Starters Returning/Lost: 2/3

MEDIA RELATIONS

Basketball SID: Craig Pinkerton

Press Row Phone: 865-544-0789

Web Site: www.utsports.com

2003-04 ROSTER

Office Phone: 865-974-1212

Home Phone: 865-670-1821

E-Mail: cpinker1@utk.edu

Office Fax: 865-974-1269

Lettermen Returning/Lost: 8/7

2002-03 Record: 17-12

Postseason: na

Final Ranking: na

Arena: Thompson-Boling Arena (24,535) President: Dr. John W. Shumaker Athletic Director: Mike Hamilton

Record at School (Years): 32-28 (2)

Career Record (Years): 137-78 (7)

Assistants: Chris Ferguson, Ed Conroy, Chuck Benson

Key Losses: F Ron Slay (21.2 ppg/7.8 rpg), G Thaydeus Holden

(8.5 ppg/2.5 rpg), G Jon Higgins (8.9 ppg/3.1 rpg)

Conference Record (Finish): 9-7 (4th, East)



Head Coach **Buzz Peterson** 

#### **GENERAL INFORMATION:**

Location: Tulsa, Okla, Enrollment: 4,100 Nickname: Golden Hurricane Conference: Western Athletic Colors: Old Gold, Royal Blue & Crimson

Arena: Donald W. Reynolds Center (8,355) President: Dr. Bob Lawless



Record at School (Years): 50-17 (2) Career Record (Years): Same Office Phone: 918-631-3132

Head Coach: John Phillips

Assistants: Steve Cooper, Kwanza Johnson, Alvin Williamson

#### **TEAM INFORMATION**

2002-03 Record: 23-10 Conference Record (Finish): 12-6 (2nd) Postseason: NCAA (1-1)

Final Ranking: na Starters Returning/Lost: 2/3 Lettermen Returning/Lost: 5/4

Key Losses: F Kevin Johnson (15.2 ppg/7.0 rpg), G Dante Swanson

(15.1 ppg/4.5 rpg)

#### MEDIA RELATIONS

Basketball SID: Don Tomkalski Office Phone: 918-631-3200 Home Phone: 918-250-6803 E-Mail: donald-tomkalski@utulsa.edu Office Fax: 918-631-3913 Press Row Phone: 918-631-5400 Web Site: www.tulsahurricane.com



**Head Coach** John Phillips

#### **GENERAL INFORMATION:**

Location: Nashville, Tenn. Enrollment: 6,319 Nickname: Commodores Conference: Southeastern Colors: Black & Gold Arena: Memorial Gym (14,168) President: E. Gordon Gee Athletic Director: Todd Turner



**Head Coach** Kevin Stallings

#### COACHING STAFF

Head Coach: Kevin Stallings Record at School (Years): 62-59 (4) Career Record (Years): 123-63 (10) Office Phone: 615-322-6530

Assistants: Jeff Jackson, Brad Frederick, Dan Muller

#### TEAM INFORMATION

2002-03 Record: 11-18

Conference Record (Finish): 3-13 (6th, East)

Postseason: na Final Ranking: na Starters Returning/Lost: 4/1 Lettermen Returning/Lost: 10/1

Key Losses: F Brian Thornton (11.5 ppg/5.7 rpg)

#### MEDIA RELATIONS Raskethall SID: Brent Boss

Office Phone: 615-343-4198 Home Phone: 615-662-2970 E-Mail: brent.ross@vanderbilt.edu Office Fax: 615-343-7064 Press Row Phone: 615-320-0436 Web Site: www.vucommodores.com

200	0-04 1105 I E11			2000
No.	Name	P./Ht./Wt./CI.	Hometown	Pts./Reb.
0	Boomer Herndon*	C/6-10/235/So.	Nashville, Tenn.	1.3/1.8
1	Major Wingate	C/6-10/245/Fr.	Florence, S.C.	
2	Scooter McFadgon	G/6-5/200/RJr.	Memphis, Tenn.	
3	Stanley Asumnu*	G-F/6-5/200/So.	Houston, Texas	2.9/1.7
4	Brandon Crump**	F/6-10/235/Jr.	Houston, Texas	11.0/5.9
5	John Winchester*	G/6-3/170/So.	Stamford, Conn.	1.5/0.8
12	Pee-Wee Gash*	G/5-6/145/So.	Asheville, N.C.	0.0/0.2
15	Jordan Howell	G/6-3/180/Fr.	Madison, Ala.	
23	Dane Bradshaw	G/6-3/215/Fr.	Memphis, Tenn.	
31	Fred Smithwick*	F/6-6/210/Jr.	Memphis, Tenn.	0.0/0.3
32	C.J. Watson*	G/6-2/165/So.	Las Vegas, Nev.	9.1/4.2
33	Jemere Hendrix	F/6-8/215/RSo.	Covington, Ga.	
43	Justin Albrecht	F/6-6/220/RJr.	Omaha, Neb.	2.0/2.0
	Lou Wright	G-F/6-6/190/Jr.	Memphis, Tenn.	
* - 1	etters earned			

200	3-04 ROSTER			2003
No.	Name	P./Ht./Wt./CI.	Hometown	Pts./Reb.
2	Chris Wallace*	G/6-2/185/So.	Broken Arrow, Okla.	1.2/0.3
3	Kenneth Kelley	G/6-1/185/Fr.	Dallas, Texas	
4	Trevor Meier	G/6-5/206/So.	Alva, Okla.	1.1/0.9
5	Brett McDade	G/6-0/165/Fr.	Denton, Texas	
11	Jarius Glenn**	F/6-6/220/Jr.	Decatur, Ga.	9.4/5.3
12	Kyle Blankenship	G/6-0/180/RSo.	Shreveport, La.	
14	Jason Parker***	G/6-2/180/Sr.	Tulsa, Okla.	15.4/3.2
22	Luke Dobbins	G/6-1/180/Jr.	Tahlequah, Okla.	
24	Seneca Collins*	G/6-4/220/So.	Dallas, Texas	1.8/0.8
33	Oswaldo Gonzalez	C/6-9/240/Jr.	Caracas, Venezu	ela
34	Guilherme Teichmann	F/6-9/215/Jr.	Santa Cruz, Braz	il
41	Charles Ramsdell	F/6-10/215/Fr.	Kingfisher, Okla.	
42	Sam Belt	G/6-4/200/Fr.	Broken Arrow, O	kla.
44	Aliou Keita	C/6-8/260/So.	Senegal, Africa	0.6/1.4
50	Anthony Price*	F/6-8/230/So.	The Woodlands, Texa	s 2.3/1.8
* - /	etters earned			

200	3-04 ROSTER			2003
No.	Name	P./Ht./Wt./CI.	Hometown	Pts./Reb.
1	Mario Moore	G/5-11/177/So.	Nashville, Tenn.	6.1/1.8
3	Jason Holwerda	G/6-5/210/Jr.	Chattanooga, Tenn.	5.3/2.6
5	Geoff Peck	F/6-6/230/So.	Norman, Okla.	
10	Adam Payton	G/6-3/191/So.	Burlington, N.J.	1.3/0.5
11	Russell Lakey	G/6-0/182/Sr.	Los Angeles, Calif.	6.0/3.2
13	David Przybyszewski	C/7-1/246/Jr.	Torun, Poland	4.5/2.4
20	Dan Cage	G/6-5/195/Fr.	Indianapolis, Ind.	
24	Scott Hundley	G/6-5/216/Sr.	Georgetown, Ky.	5.2/3.0
33	Julian Terrell	F/6-9/225/So.	Nashville, Tenn.	4.3/3.9
35	Matt Freije	F/6-9/230/Sr.	Shawnee Mission, Kan	.17.9/4.4
42	Martin Schnedlitz	F/6-10/243/Jr.	Houston, Texas	0.7/0.8
44	Corey Smith	G-F/6-5/230/Jr.	Houston, Texas	8.3/3.2
54	Ted Skuchas	C/6-11/243/Fr.	Audubon, Pa.	

2003-	04 SCHEDULE	1/28	*at Mississippi St.
11/21	Wofford	1/31	*Florida
11/28	Tennessee St.	2/4	*at LSU
12/2	Texas A&M	2/7	Georgia Tech
12/13	at Nebraska	2/11	*Arkansas
12/17	The Citadel	2/14	*at Alabama
12/20	Georgia St.	2/18	*Mississippi
12/22	Tennessee Tech	2/21	*at Georgia
12/30	UNC Asheville	2/25	*at Kentucky
1/3	at UMass	2/28	*Auburn
1/7	*Georgia	3/3	*at Vanderbilt
1/10	*at Florida	3/6	*South Carolina
1/14	*Vanderbilt	3/11-14	SEC Tournament
1/17	*at South Carolina	* - SEC	games
1/20	*Kentucky		
1/25	Louisville		

2003	04 SCHEDULE	1/24	*at Fresno St.
11/22	Northwestern St.	1/29	*San Jose St.
11/25	at Oklahoma	1/31	*Hawaii
11/29	at TCU	2/2	*Nevada
12/1	at Georgia State	2/5	*at Boise St.
12/6	at ORU	2/7	*at UTEP
12/14	New Mexico St.	2/14	*at Rice
12/20	at Wichita St.	2/19	*Fresno St.
12/23	Texas St.	2/21	Gonzaga
12/30	Arkansas	2/26	*at Hawaii
1/3	*at Louisiana Tech	2/28	*at San Jose St.
1/5	*at SMU	3/3	*SMU
1/8	*UTEP	3/6	*Louisiana Tech
1/10	*Boise St.	3/9-13	WAC Tournament
1/17	*Rice	* - WA	C games
1/22	*at Nevada		

2003	04 SCHEDULE	1/24	*at Arkansas
11/21	at Belmont	1/28	*South Carolina
11/24	Indiana	1/31	*Kentucky
11/29	Tennessee-Martin	2/7	*at Florida
12/3	IUPUI	2/11	*Georgia
12/6	Michigan	2/14	*at South Carolina
12/10	Tennessee St.	2/18	*at Alabama
12/13	Tennessee Tech	2/21	*LSU
12/20	Wofford	2/25	*at Ole Miss
12/22	Appalachian St.	2/28	*Mississippi St.
12/30	Lehigh	3/3	*Tennessee
1/3	at TCU	3/6	*at Georgia
1/7	*Auburn	3/11-14	4 SEC Tournament
1/10	*at Kentucky	* - SEC	C games
1/14	*at Tennessee		
1/17	*Florida		

> Tennessee has won the last three meetings and the series is tied 9-9. > Following the Tennessee game, Arkansas closes the year with four of six games at home.

> No. 22 Tulsa beat Arkansas in Fayetteville last year, 61-60, behind Antonio Reed's 17 points.

> In Arkansas' last visit to Tulsa, in 2002, Larry Satchell made two free throws with eight seconds left to clinch a 79-75 victory.

> Last year's win at Vanderbilt snapped a 15-game road losing streak for the Razorbacks.

> UA leads the series 9-6. The home team had won the seven previous meetings before last year's Arkansas victory in Nashville.













#### **WESTERN CAROLINA**

DEC. 22 **FAYETTEVILLE** 7:05 P.M.

#### GENERAL INFORMATION:

Location: Cullowhee, N.C. Enrollment: 7,600 Nickname: Catamounts Conference: Southern Colors: Purple & Gold

Arena: Ramsey Activity Center (7,826) President: Dr. John W. Bardo Athletic Director: Jeff Compher



**Head Coach** Steve Shurina

#### COACHING STAFF

Head Coach: Steve Shurina Record at School (Years): 27-60 (3) Career Record (Years): Same Office Phone: 828-227-7338

Assistants: Duggar Baucom, Mike Craft, Daniel Willis

#### **TEAM INFORMATION**

2002-03 Record: 9-19

Conference Record (Finish): 6-10 (4th, North)

Postseason: na Final Ranking: na Starters Returning/Lost: 4/1 Lettermen Returning/Lost: 9/2

Key Losses: G Kori Hatcher (9.1 ppg/2.5 rpg)

#### MEDIA RELATIONS

Baskethall SID: Mike Cawood Office Phone: 828-227-2339 Home Phone: 828-293-0710 E-Mail: cawood@email.wcu.edu Office Fax: 828-227-7688 Press Row Phone: 828-227-2129 Web Site: www.catamountsports.com

200	3-04 ROSTER			2003
No.	Name	P./Ht./Wt./CI.	Hometown	Pts./Reb.
0	Jared Outing	F/6-7/200/So.	Columbia, S.C.	5.1/3.6
3	Corey Muirhead	G/6-6/185/So.	York, Ontario	6.6/4.0
4	David Berghoefer	C/6-10/230/So.	Middleton, Wis.	3.5/2.7
5	James Johnson	G/6-1/180/So.	Mequon, Wis.	1.4/1.3
13	Rans Brempong	F-C/6-8/210/Sr.	Thornhill, Ontario	7.5/6.3
14	Emre Atsur	G/6-3/205/Sr.	Istanbul, Turkey	6.6/2.3
21	Alex Osipovitch	F/6-9/225/Sr.	Minsk, Belarus	6.9/3.4
22	Lunzaya Nlandu	F-C/6-7/240/Jr.	Montreal Quebec	
23	Brandon McKinney	G/6-6/180/Jr.	Las Vegas, Nev.	
32	Kevin Martin	G/6-7/185/Jr.	Zanesville, Ohio	22.8/3.8
33	Terrence Woodyard	F/6-9/185/Jr.	Jonesboro, Ga.	4.3/2.1
40	Kyle Greathouse	G/6-0/175/Fr.	Lancaster, Ohio	
55	Taylor Yanchar	C/6-11/265/RFr.	Clearwater, Fla.	

2003	-04 SCHEDULE	1/19	*UNC Greensboro
11/21	at Georgia	1/24	*at Chattanooga
11/25	at Virginia Tech	1/26	*The Citadel
11/29	Milligan	1/31	*East Tennessee St.
12/2	High Point	2/2	Piedmont
12/4	*at Wofford	2/7	*Chattanooga
12/6	UNC Asheville	2/9	*at Georgia Southern
12/15	North Greenville	2/14	*at Appalachian St.
12/17	Averett	2/16	*Furman
12/22	at Arkansas	2/21	*at Elon
12/29	!Southeastern Louisiana	2/23	*at UNC Greensboro
12/30	!Montana St./Morgan St.	2/28	*Appalachian St.
1/7	*College of Charleston	! - Bo.	zeman, Mont.
1/10	*Elon	* - So	uthern Conference Gam
1/13	*at Davidson		

1/17 \*at East Tennessee St.

> UA and WCU have met just once before with the Razorbacks claiming a 90-54 victory in Fayetteville in 1999.

> Catamount junior Kevin Martin was 10th in the nation in scoring last year with 22.8 points a game.

#### 2004 SEC MEN'S BASKETBALL TOURNAMENT

March 11-14 • Georgia Dome • Atlanta, Ga.



#### **Arkansas in the SEC Tournament**

#### 1992 (Birmingham, Ala.)

Arkansas 73, Georgia 60 Alabama 90, Arkansas 89 (semifinals)

#### 1993 (Lexington, Ky.) Arkansas 65, Georgia 60

Kentucky 92, Arkansas 82 (semifinals)

#### 1994 (Memphis, Tenn.)

Arkansas 95, Georgia 83 Kentucky 90, Arkansas 78 (semifinals)

#### 1995 (Atlanta, Ga.)

Arkansas 73, Vanderbilt 72 Arkansas 69, Alabama 58 Kentucky 95, Arkansas 94 (OT) (finals)

#### 1996 (New Orleans, La.) Arkansas 80. South Carolina 58

Kentucky 95, Arkansas 75 (semifinals)

#### 1997 (Memphis, Tenn.)

Georgia 65, Arkansas 63 (quarterfinals)

#### 1998 (Atlanta, Ga.)

Arkansas 102, Tennessee 96 Kentucky 99, Arkansas 74 (semifinals)

#### 1999 (Atlanta, Ga.)

Arkansas 75, Florida 74 Arkansas 84, Miss. St. 79 (OT) Kentucky 76, Arkansas 63 (finals)

#### 2000 (Atlanta, Ga.)

Arkansas 71, Georgia 64 Arkansas 86, Kentucky 72 Arkansas 69, LSU 67 Arkansas 75, Auburn 67

#### 2001 (Nashville, Tenn.)

Arkansas 77, LSU 72 Kentucky 87, Arkansas 78 (semifinals)

#### 2002 (Atlanta, Ga.)

Tennessee 68, Arkansas 61 (first round)

#### 2003 (New Orleans, La.)

LSU 85, Arkansas 56 (first round)

#### **SEC Tournament Records**

Team	Years	Won	Lost	Pct.	Titles
Kentucky	42	102	17	.857	24
Alabama	44	53	37	.589	6
Tennessee	43	53	39	.576	4
Arkansas	12	14	11	.560	1
LSU	44	39	43	.476	1
South Carolina	12	10	12	.455	0
Georgia	43	31	42	.425	1
Auburn	41	25	40	.385	1
Vanderbilt	42	25	41	.379	1
Florida	38	20	38	.345	0
Ole Miss	41	21	40	.344	1
Mississippi St.	43	18	41	.305	2

#### **UA's Record Against the Field** in the SEC Tournament

Opponent	Record	Last Meeting
Alabama	1-1	1995, Arkansas W 69-58 (semifinals)
Auburn	1-0	2000, Arkansas W 75-67 (finals)
Florida	1-0	1999, Arkansas W 75-74 (1st)
Georgia	4-1	2000, Arkansas W 71-64 (1st)
Kentucky	1-7	2001, Kentucky W 87-78 (semifinals)
LSU	2-1	2003, LSU, L 85-56 (1st)
Ole Miss	0-0	NA
Mississippi St.	1-0	1999, Arkansas W 84-79 (semifinals)
South Carolina	1-0	1996, Arkansas W 80-58 (quarters)
Tennessee	1-1	2002, Tennessee L 68-61 (1st)
Vanderbilt	1-0	1995, Arkansas W 73-72 (quarters)

#### **UA's Record By Round**

	Record	Appearances
First Round:	1-2	3 (2000, '02, '03)
Quarterfinals:	9-1	10 (1992-2001)
Semifinals:	3-6	9 (1992-96, 1998-2001)
Finals:	1-2	3 (1995, '99, 2000)








#### **IE SOUTHEASTE** RN CONFERENCE







Assistant Media Relations **Director DeWayne Peevy** (Baskethall Contact)

#### SEC MEMBERS

University of Alabama University of Arkansas Auburn University University of Florida University of Georgia University of Kentucky Louisiana State University University of Mississippi Mississippi State University University of South Carolina University of Tennessee Vanderbilt University

#### SEC OFFICE

2201 Richard Arrington Blvd. North Birmingham, AL 35203

Switchboard: 205-458-3000 Media Relations: 205-458-3010

Men's Basketball Contact: DeWayne Peevy

Fax: 205-458-3030

Web site: www.secsports.com

#### **Arkansas' SEC** Championships

(UA joined the league in 1991-92; was a member of the Southwest Conference from 1924-91)

2001 Tournament

1995 Western Division

1994 Overall, Western Division

1993 Western Division

1992 Overall, Western Division

#### **National Championships** Won by **SEC M**embers in **Men's Sports Since Arkansas Joined the League**

(Nov. 1991 - June 2003)

ARKANSAS (nine indoor track, nine outdoor track, seven cross country, one basketball) LSU (four baseball, one indoor 6 track, one outdoor track)

Auburn 3 (three swimming and diving) Florida 3 (one football, two golf)

Georgia 3 (two tennis, one golf) Tennessee 3 (one football, two indoor track)

Kentucky 2 (two basketball) Alabama (one football)

he Southeastern Conference, with its storied 71year history of athletic achievements and academic excellence, has built perhaps the greatest tradition of intercollegiate competition of any league in the country since its inception in 1933.

The 2002-03 academic year was another season to remember for the SEC as conference teams captured seven national titles and eight national runner-up finishes. Between 1990 and 2003, the SEC won 94 national team championships for an average of more than seven per year.

Arkansas and LSU won the conference's first NCAA titles of the year in men and women's indoor track, respectively. Auburn won both the men and women's swimming and diving titles, and Florida won the women's tennis title. Arkansas and LSU also won the men and women's outdoor track and field championships, respectively.

Six men and seven women's basketball teams earned NCAA Tournament bids, and eight baseball teams advanced to postseason play with LSU and South Carolina reaching the College World Series.

In addition to the seven team championships, 72 SEC student-athletes garnered individual national championships while 396 were awarded first-team All-America honors. Student-athletes around the league continued to excel in the classroom with 1,746 earning SEC Academic Honor Roll honors.

#### **HISTORY OF THE SEC**

SEC schools began athletic competition with one

another more than 100 years ago as members of the Southern Intercollegiate Athletic Association. Seven institutions (Alabama, Auburn, Georgia, Georgia Tech, North Carolina, Sweanee and Vanderbilt) attended the SIAA organizational meeting of faculty representatives in Atlanta on Dec. 22, 1894.

The SIAA expanded to 19 institutions in 1895 with Central, Clemson, Cumberland, Kentucky, LSU, Mercer Mississippi State, Nashville, Southwestern Presbyterian, Tennessee, Texas and Tulane joining the fold, and by 1920 there were 30 members.

The larger schools reorganized as the Southern Conference at a meeting in Gainesville Dec. 12-13, 1920, including Alabama, Auburn, Clemson, Georgia, Georgia Tech, Kentucky, Maryland, MSU, UNC, North Carolina State, Tennessee, Virginia, Virginia Tech and Washington & Lee. In 1922, Florida, LSU, Mississippi, South Carolina, Tulane, Vanderbilt, Virginia and VMI joined while Sewanee and Duke became members in 1923 and 1928, respectively. The 13 members west and south of the Appalachian Mountains reorganized (UA, AU, UF, UG, GTU, UK, LSU, UM, MSU, Sewanee, UT, Tulane and VU) as the SEC at the Southern Conference meetings of Dec. 8-9, 1932, in Knoxville while the 10 coast members remained in the SC. Sewanee withdrew on Dec. 13, 1940, Georgia Tech on June 1, 1964, and Tulane on June 1, 1966. The league maintained that membership until Arkansas joined on Aug. 1, 1990, and South Carolina on Sept. 25, 1990.

#### **UA's SEC Statistical Championships**

(UA joined the league in 1991-92; was a member of the Southwest Conference from 1924-91)

Rebounding - Derek Hood, 1999 (8.0); Nick Davis, 1998 (9.8); Derek Hood, 1997 (8.0)

Field Goal Percentage - Derek Hood, 1999 (.565,

Three-Point Field Goal Percentage - Scotty Thurman, 1995 (.427, 102-239)

Three-Point Field Goals Per Game - Jannero

Pargo, 2002 (3.28); Pat Bradley, 1999 (2.7); Pat Bradley, 1998 (2.8); Pat Bradley, 1997 (3.1)

Assists – Kareem Reid, 1997 (5.7)

Assist-to-turnover ratio - Blake Eddins, 2003 (5.0) Steals - Robert Shepherd, 1993 (2.8)

#### **Team**

Scoring Offense - 1998 (82.3), 1995 (87.6), 1994 (93.4), 1992 (89.8)

**Scoring Margin** - 1994 (+17.9), 1992 (+12.9)

Field Goal Percentage Defense - 2001 (.404,

Field Goal Percentage Differential - 1994 (+8.6, .488/.402)

Three-Point Field Goal Percentage - 1995 (.394, 361-917)

Three-Point Field Goals Per Game - 2001 (8.8), 2000 (8.6), 1997 (8.6), 1995 (9.3)

Three-Point Field Goal Defense - 1994 (.296, 217-732)

Free-Throw Percentage - 1992 (.741, 604-815) **Turnover Margin** – 2002 (+5.41), 2001 (+7.0), 2000 (+6.7), 1998 (+5.8), 1994 (+5.4), 1993 (+7.4)

**Rebounding** – 1994 (41.6), 2003 (38.0) Offensive Rebounds -2003 (14.54)

Steals - 2002 (10.55), 2001 (11.8), 2000 (11.2), 1998 (10.8), 1995 (11.4), 1993 (11.4), 1992 (10.5)

#### 2004 NCAA Tournament



First & Second Rounds: March 18 & 20

HSBC - Buffalo, N.Y.;

RBC Center - Raliegh, N.C.; Pepsi Center - Denver, Colo.; Key Arena - Seattle, Wash.

March 19 & 21 Kemper Arena - Kansas City, Mo.; T.D. Waterhouse

Center – Orlando, Fla.; Nationwide Arena – Columbus, Ohio; Bradley Center - Milwaukee, Wis.

#### Regionals:

March 25 & 27

East - Continental Airlines Arena, East Rutherford, N.J. West - America West Arena, Phoenix, Ariz. March 26 & 28

South - Georgia Dome, Atlanta, Ga.

Midwest - Edward Jones Dome, St. Louis, Mo.

#### **Final Four:**

April 2 & 3


Alamodome, San Antonio, Texas

#### **Future NCAA Final Four Dates & Sites**

2005 April 2 & 4 Trans World Dome, St. Louis, Mo. 2006 April 1 & 3 RCA Dome, Indianapolis, Ind. March 31 & April 2 Georgia Dome, Atlanta, Ga.







2003 REVIEV

2003 NOTES **114** 

2003 RESULTS **115** 

**INDIVIDUAL STATS 116** 

TEAM GAME-BY-GAME STATS 117

INDIVIDUAL POINTS/
REBOUNDS/ASSISTS 118

SUPERLATIVES &
DEPARTING PLAYER STATS 119

2003 BOX SCORES **120** 

SEC STANDINGS & HONORS 126

SEC STATS 127



# YOUNG TEAM SHOWS INIPROVEMENT AGAINST TOUGH SCHEDULE

**THE SEASON:** Arkansas, playing with an all freshman back-court following the departure of five senior guards from 2002, finished 9-19 overall and 4-12 in the Southeastern Conference, tying Ole Miss for fifth in the Western Division.

# HOGS' SCHEDULE ONE OF THE TOUGHEST IN THE NATION: According to CollegeRPI.com ratings, Arkansas played the second-toughest schedule in the nation. Georgia's slate was rated toughest, followed by Arkansas, Oklahoma, Texas and Missouri.

**HEATH'S CONTRACT EXTENDED:** Following his first season at Arkansas, head coach Stan Heath's contract was extended one year. His initial contract was five years through 2007, but the extension pushes it through April 30, 2008.

MOST RANKED OPPONENTS EVER: With nine regular-season games against teams ranked in the top 25 in 2003, Arkansas played the most ranked teams ever, not counting the SEC and NCAA tournaments. Counting the tournaments, the most ranked teams UA has faced in a season was 11 in 2000 and 1995.





Kendrick Davis' driving layup with 25 seconds left was the game winner in the 53-51 victory over No. 20 Mississippi State

**FRESHMEN FIGURES:** UA's top three scorers in 2003 were freshmen: Jonathon Modica (11.5 ppg, 4.5 rpg), Eric Ferguson (10.9 ppg, 3.1 rpg) and Kendrick Davis (10.3 ppg, 2.0 rpg). In fact, freshmen Modica, Ferguson, Davis, Wen Mukubu and Rashard Sullivan combined to score 1,033 of UA's 1,726 points for the year — 59.8 percent. That group also claimed 393 of the team's 1,063 rebounds — 37.4 percent. Modica was named to a pair of all-freshmen teams, Davis was the team's leading scorer over the final six games of the year (12.8 ppg) and Ferguson led the team in minutes played, assists and three-point buckets.

**MODICA NAMED TO ALL-FRESHMAN SQUADS:** Freshman forward Jonathon Modica was named to the 2003 Southeastern Conference and CollegeInsider.com all-freshmen teams.

Modica led the team with 11. 5 points a game and was second with 4.5 rebounds. He was the seventh Razorback to earn SEC All-Freshman honors and the first since Joe Johnson, who was co-Freshman of the Year, in 2000.

**UA AMONG NATIONAL ATTENDANCE LEADERS:** Fans clearly supported the Razorbacks in 2003. Arkansas drew an average attendance of 14,790 fans per game, which ranked No. 14 in the country.

**LOW SCORES:** Arkansas averaged just 61.6 points a game in 2003, its lowest average since 1967 when UA scored 60.3 points a game. Defensively, UA allowed just 66.5 points a game, the lowest total since 1988 when the Hogs gave up 64.9 points.

**UNFAMILIAR TERRITORY:** Arkansas has had consecutive losing seasons for the first time since 1971 and 1972. The Razorbacks have also gone consecutive seasons without advancing to a national postseason tournament for the first time since the 1975 and 1976 seasons.

**EDDINS TOPS LEAGUE IN ASSIST-TO-TURNOVER RATIO**: Senior Blake Eddins played in 23 games, and finished with 10 assists and just two turnovers. His five-to-one assist-to-turnover ratio led the SEC. He is UA's first conference statistical champion in that category.

**CRASHING THE BOARDS:** Arkansas drastically improved its rebounding from 2002 to 2003. In 2002, the Hogs averaged 32.1 rebounds a game, 11th in the Southeastern Conference, gave up 40.8 rebounds a game, 12th in the league, and had a -8.7 rebounding margin, also 12th in the SEC.

In 2003, UA led the league with 38.0 rebounds a game and gave up 32.5 a game for a margin of +5.5, which ranked third in the conference. UA also topped the SEC with 14.54 offensive boards per contest. Arkansas' average of 38.0 boards per game was its best since the 1998 season when UA claimed 39.6 per game. UA's positive rebounding margin (+5.5) was its first since the 1994 national championship team recorded a margin of +1.1 (41.6-40.5) and was the best since the 1984 club had a margin of +6.5 (31.0-24.5).

In 2002, Arkansas out-rebounded opponents just three times and tied twice, meaning the Razorbacks were out-boarded 24 times. In 2003, UA out-rebounded teams 18 times in 28 games.

**GOMEZ SETS REBOUNDING MARKS:** Senior forward Dionisio Gomez, who finished ninth in the SEC with 6.6 rebounds per game, had a career-high 17 rebounds with a personal-best 12 on the offensive end against No. 20 Georgia on Jan. 18. The 12 offensive rebounds is a Bud Walton Arena record. His total is the highest for a Razorback since Derek Hood had 17 against Mississippi State on March 6, 1999, in the SEC Tournament.


The 17 rebounds by Gomez and Hood tie two 17-rebound efforts by Nick Davis for the most ever by a Razorback against an SEC opponent. The last time an Arkansas player had more was Nov. 21, 1997, when Davis had a school-record 23 in the 97-71 win over Jackson State. Davis' 17-rebound games came later that year against Auburn and Alabama in consecutive games.

Gomez recorded three of his four double-doubles last year with 15 points and 11 rebounds against Illinois, 13 and 12 against Tulsa, and 10 and 11 against Centenary. His first came in 2002 with career highs of 18 points and 12 rebounds in the win at Tulsa.

**SATCHELL'S STATS:** On Jan. 25, senior Larry Satchell was averaging just 1.3 points and 1.8 rebounds a game. In the next 12 games over the rest of the season, he averaged 5.1 points and 5.8 rebounds to push his final season averages to 3.2 points and 3.8 rebounds per game. He shot 54.2 percent from the field for the year (32-59), including 51 percent (25-49) over the last 12 contests.



# 2003 FINAL RESULTS



RECORD:	OVERALL	HOME	AWAY	NEUTRAL
ALL GAMES	(9-19)	(8-8)	(1-9)	(0-2)
CONFERENCE	(4-12)	(3-5)	(1-7)	(0-0)
NON-CONFERENCE	(5-7)	(5-3)	(0-2)	(0-2)

Dionisio Gomez ranked ninth in the SEC with 6.6 rebounds a game. He matched the best SEC effort in school history with 17 boards against No. 20 Georgia, which included a Bud Walton Arena-record 12 offensive rebounds.

DATE	TIME	OPPONENT	SCORE	ATTEND	HIGH POINTS	HIGH REBOUNDS
11-22-02	7:35 p.m.	JACKSON ST.	W 81-44	16845	(13)Kendrick Davis	(13)Jonathon Modica
11-26-02	7 p.m.	at Oral Roberts	L 76-64	8837	(23)Kendrick Davis	(6)Michael Jones
						(6)Carl Baker
11-30-02	4 p.m.	TULSA	L 61-60	16473	(14)Eric Ferguson	(12)Dionisio Gomez
12-3-02	7 p.m.	TROY ST.	L 74-66	8138	(15)Eric Ferguson	(7)Dionisio Gomez
12-7-02	11:30 a.m.	vs Illinois	L 62-58	9756	(15)Dionisio Gomez	(11)Dionisio Gomez
12-10-02	7 p.m.	LOUISIANA TECH	W 72-60	10611	(19)Jonathon Modica	(6)Carl Baker
12-18-02	7 p.m.	SAM HOUSTON ST.	W 78-67	9368	(19)Jonathon Modica	(10)Alonzo Lane
12-21-02	12:30 p.m.	SOUTHWEST TEXAS ST.	W 70-60	9640	(22)Kendrick Davis	(8)Dionisio Gomez
						(8)Carl Baker
12-28-02	7 p.m.	CENTENARY	W 75-51	11738	(15)Jonathon Modica	(11)Dionisio Gomez
12-30-02	7 p.m.	at Oklahoma St.	L 71-45	13611	(10)Alonzo Lane	(7)Dionisio Gomez
1-2-02	7 p.m.	MEMPHIS	L 67-72	17184	(18)Michael Jones	(6)Carl Baker
1-8-03	7 p.m.	* at Alabama	L 61-51	12088	(13)Kendrick Davis	(8)Michael Jones
1-11-03	2 p.m.	* AUBURN	L 52-37	18473	(11)Kendrick Davis	(5)Dionisio Gomez
1-18-03	5 p.m.	* GEORGIA	L 81-64	17766	(17)Eric Ferguson	(17)Dionisio Gomez
1-22-03	7 p.m.	* LOUISIANA ST.	W 73-65	15104	(19)Eric Ferguson	(8)Wenbos Mukubu
1-25-03	5 p.m.	* at Ole Miss	L 73-54	8784	(13)Jonathon Modica	(9)Dionisio Gomez
2-1-03	1 p.m.	* at Florida	L 77-66	12386	(26)Jonathon Modica	(7)Larry Satchell
2-5-3	7 p.m.	* ALABAMA	W 81-70	17026	(26)Jonathon Modica	(9)Dionisio Gomez
2-8-03	4 p.m.	* at Mississippi St.	L 84-54	8460	(13)Eric Ferguson	(7)Larry Satchell
2-12-03	7 p.m.	* TENNESSEE	L 70-62	15240	(18)Dionisio Gomez	(9)Dionisio Gomez
2-15-03	1 p.m.	* at South Carolina	L 72-65	9065	(20)Eric Ferguson	(9)Larry Satchell
2-19-03	7 p.m.	* KENTUCKY	L 66-50	18813	(13)Eric Ferguson	(6)Larry Satchell
	•				, ,	(6)Wenbos Mukubu
2-22-03	7 p.m.	* at Louisiana St.	L 75-56	6167	(16)Kendrick Davis	(9)Larry Satchell
2-26-03	7 p.m.	* at Vanderbilt	W 60-50	9681	(14)Eric Ferguson	(9)Rashard Sullivan
3-1-03	3 p.m.	* MISSISSIPPI ST.	W 53-51	16983	(15)Eric Ferguson	(9)Larry Satchell
3-5-03	7 p.m.	* at Auburn	L 69-54	6814	(12)Kendrick Davis	(13)Dionisio Gomez
3-8-03	2 p.m.	* OLE MISS	L 64-54	17236	(16)Kendrick Davis	(7)Dionisio Gomez
3-13-03	2:15 p.m.	% vs Louisiana St.	L 85-56	11430	(18)Jonathon Modica	(8)Larry Satchell
0 .0 00	=o p	70 10 200101010 011	_ 00 00		(10)00114111011 11104104	(0)=4) 04.0

ATTENDANCE SUMMARY	GAMES	TOTALS	AVG/GAME
HOME	16	236,638	14,790
AWAY	10	95,893	9,589
NEUTRAL	2	21,186	10,593
TOTAL	28	353 717	12 633

\* indicates conference game





# SINBUD

# 2003 FINAL STATISTICS (Overall)

RECORD:	OVERALL	HOME	AWAY	NEUTRAL
ALL GAMES	(9-19)	(8-8)	(1-9)	(0-2)
CONFERENCE	(4-12)	(3-5)	(1-7)	(0-0)
NON-CONFERENCE	(5-7)	(5-3)	(0-2)	(0-2)

			I— TOTAI		I 3-PTS					REBC	JUNDS	3 —I								
## Player	GP-GS	Min-Avg	FG-FGA	Pct	3FG-FGA	Pct	FT-FTA	Pct	Off	Def	Tot	Avg	PF	F0	Α	TO.	Blk	Stl	Pts	Avg
24 Jonathon Modica	28-19	688 24.6	117-252	.464	31-86	.360	58-88	.659	56	69	125	4.5	73	3	17	53	2	29	323	11.5
11 Eric Ferguson	28-26	932 33.3	104-296	.351	46-150	.307	51-85	.600	13	73	86	3.1	70	3	91	109	2	52	305	10.9
12 Kendrick Davis	28-11	603 21.5	97-256	.379	42-124	.339	53-67	.791	11	46	57	2.0	46	1	40	46	0	10	289	10.3
33 Dionisio Gomez	28-27	714 25.5	91-195	.467	6-17	.353	44-79	.557	75	111	186	6.6	91	4	30	71	17	21	232	8.3
01 Michael Jones	27-4	444 16.4	49-139	.353	29-83	.349	16-23	.696	15	52	67	2.5	33	0	10	34	8	4	143	5.3
31 Alonzo Lane	28-13	416 14.9	29-76	.382	0-0	.000	54-80	.675	32	49	81	2.9	67	2	13	25	9	8	112	4.0
04 Carl Baker	27-13	622 23.0	32-107	.299	7-34	.206	19-28	.679	40	70	110	4.1	35	0	32	34	17	16	90	3.3
50 Larry Satchell	24-10	414 17.2	32-59	.542	0-0	.000	13-33	.394	44	48	92	3.8	77	6	7	30	29	10	77	3.2
20 Rashard Sullivan	28-10	374 13.4	28-70	.400	0-0	.000	12-34	.353	32	57	89	3.2	51	3	11	33	14	13	68	2.4
02 Wenbos Mukubu	21-4	170 8.1	18-55	.327	2-16	.125	10-24	.417	15	26	41	2.0	17	0	10	17	1	11	48	2.3
21 Blake Eddins	23-3	173 7.5	12-43	.279	6-33	.182	0-2	.000	12	15	27	1.2	20	0	10	2	0	5	30	1.3
43 Jamar Blackmon	13-0	44 3.4	2-6	.333	1-3	.333	4-5	.800	4	1	5	0.4	6	0	4	3	0	2	9	0.7
15 Brandan Hudspeth	2-0	6 3.0	0-2	.000	0-2	.000	0-0	.000	0	2	2	1.0	0	0	0	3	0	0	0	0.0
TEAM									58	37	95	3.4	2			7				
Total	28	5600	611-1556	.393	170-548	.310	334-548		407			38.0	588		275	467	99	181		61.6
Opponents	28	5600	618-1475	.419	160-482	.332	467-686	.681	289	622	911	32.5	509	-	323	372	109	209	1863	66.5

# 2003 FINAL STATISTICS (SEC games only)

RECORD:	OVERALL	HOME	AWAY	NEUTRAL
ALL GAMES	(4-12)	(3-5)	(1-7)	(0-0)
CONFERENCE	(4-12)	(3-5)	(1-7)	(0-0)
NON-CONFERENCE	(0-0)	(0-0)	(0-0)	(0-0)

			I— TOTAL		I 3-PTS				F	REBO	UNDS	I									
## Player	GP-GS	MinAvg	FG-FGA	Pct	3FG-FGA	Pct	FT-FTA	Pct	Off	Def	Tot	Avg	PF	F0	Α	TO	Blk	Stl	Pts	Avg	
24 Jonathon Modica	16-12	414 25.9	61-155	.394	20-57	.351	36-52	.692	31	40	71	4.4	43	2	8	33	1	17	178	11.1	
11 Eric Ferguson	16-14	560 35.0	57-162	.352	27-85	.318	28-48	.583	8	39	47	2.9	32	2	48	56	1	28	169	10.6	
12 Kendrick Davis	16-2	273 17.1	49-124	.395	23-67	.343	21-26	.808	5	21	26	1.6	26	1	16	23	0	3	142	8.9	
33 Dionisio Gomez	16-15	423 26.4	52-115	.452	4-11	.364	22-41	.537	40	64	104	6.5	48	2	16	45	6	12	130	8.1	
01 Michael Jones	15-3	243 16.2	27-79	.342	15-46	.326	8-11	.727	8	28	36	2.4	20	0	6	17	2	2	77	5.1	
50 Larry Satchell	16-9	333 20.8	29-51	.569	0-0	.000	11-31	.355	37	35	72	4.5	56	5	5	22	24	9	69	4.3	
04 Carl Baker	15-8	354 23.6	19-60	.317	5-23	.217	10-14	.714	17	32	49	3.3	20	0	20	17	7	9	53	3.5	
31 Alonzo Lane	16-7	210 13.1	9-34	.265	0-0	.000	21-27	.778	9	24	33	2.1	43	1	5	12	3	4	39	2.4	
02 Wenbos Mukubu	13-4	107 8.2	9-31	.290	2-12	.167	10-19	.526	10	18	28	2.2	13	0	5	12	1	7	30	2.3	
20 Rashard Sullivan	16-4	192 12.0	11-33	.333	0-0	.000	8-15	.533	17	32	49	3.1	20	0	3	13	7	5	30	1.9	
21 Blake Eddins	12-2	66 5.5	5-19	.263	3-15	.200	0-0	.000	4	5	9	8.0	11	0	6	1	0	0	13	1.1	
43 Jamar Blackmon	9-0	25 2.8	1-3	.333	0-0	.000	2-3	.667	3	0	3	0.3	4	0	3	1	0	2	4	0.4	
TEAM									34	19	53	3.3	2			6					
Total	40	2000	200 000	200	00.040	040	477 007	C47	000	257	F00	20.0	220	40	444	050		00	004	F0.4	
Total	16	3200	329-866	.380	99-316	.313	177-287 285-406	.617	223		580	36.2	338	13	141		52 70	98	934	58.4	
Opponents	16	3200	355-832	.427	85-261	.326	200-400	.702	174	358	532	33.2	281	-	191	188	70	127	1080	67.5	

# **SEC TEAM STATISTICS**

TEAM STATISTICS	AR	OPP	STEALS	98		127
SCORING	934	1080	Steals per game	6.1		7.9
Points per game	58.4	67.5	BLOCKS	52		70
Scoring margin	-9.1	-	Blocks per game	3.2		4.4
FIELD GOALS-ATT	329-866	355-832	WINNING STREAK	0		-
Field goal pct	.380	.427	Home win streak	0		-
3 POINT FG-ATT	99-316	85-261	ATTENDANCE	136	6641	73445
3-point FG pct	.313	.326	Home games-Avg/Gan	ne 8-1	7080	8-9181
3-pt FG made per game	6.2	5.3	Neutral site-Avg/Game	-		0-0
FREE THROWS-ATT	177-287	285-406				
Free throw pct	.617	.702	SCORE BY PERIODS:	1st	2nd	Total
REBOUNDS	580	532	Arkansas	389	545	934
Rebounds per game	36.2	33.2	Opponents	534	546	1080
Rebounding margin	+3.0	-				
ASSISTS	141	191	DEADBALL REBOUNDS:	0FF	DEF	TOTAL
Assists per game	8.8	11.9	Arkansas	63	2	65
TURNOVERS	258	188	Opponents	66	2	68
Turnovers per game	16.1	11.8				
Turnover margin	-4.4	-				
Acciet/turnover ratio	0.5	1.0				

# **OVERALL TEAM STATISTICS**

TEAM STATISTICS	AR	OPP	STEALS	18	1	209
SCORING	1726	1863	Steals per game	6.5		7.5
Points per game	61.6	66.5	BLOCKS	99		109
Scoring margin	-4.9	-	Blocks per game	3.5		3.9
FIELD GOALS-ATT	611-1556	618-1475	WINNING STREAK	0		-
Field goal pct	.393	.419	Home win streak	0		-
3 POINT FG-ATT	170-548	160-482	ATTENDANCE	23	6638	117079
3-point FG pct	.310	.332	Home games-Avg/Gan	ne 16-	-14790	10-9589
3-pt FG made per game	6.1	5.7	Neutral site-Avg/Game	-		2-10593
FREE THROWS-ATT	334-548	467-686				
Free throw pct	.609	.681	SCORE BY PERIODS:	1st	2nd	Total
REBOUNDS	1063	911	Arkansas	753	973	1726
Rebounds per game	38.0	32.5	Opponents	890	973	863
Rebounding margin	+5.4	-	700-00			
ASSISTS	275	323	DEADBALL REBOUNDS:	0FF	DEF	TOTAL
Assists per game	9.8	11.5	Arkansas	109	10	119
TURNOVERS	467	372	Opponents	129	13	142
Turnovers per game	16.7	13.3				
Turnover margin	-3.4	-				
Assist/turnover ratio	0.6	0.9				



# **2003 GAME-BY-GAME TEAM STATISTICS**

	I TOTAL	-1	I 3-PTF	IS I			I	– REBO	UNDS -	<del></del>						
Opponent	FG-FGA	Pct	3FG-FGA	Pct	FT-FTA	Pct	Off	Def	Tot	Avg	PF	A	TO_	Blk	Stl	Score
Jackson St.	13-62	.210	2-16	.125	16-32	.500	8	21	29	29.0	31	4	19	4	8	44
ARKANSAS	25-65	.385	4-18	.222	27-48	.562	29	48	77	77.0	29	12	27	8	11	81 W
ARKANSAS	21-63	.333	8-21	.381	14-19	.737	17	21	38	57.5	24	8	14	6	8	64
at Oral Roberts	21-51	.412	9-21	.429	25-28	.893	10	28	38	33.5	20	15	11	6	3	76 L
Tulsa	22-49	.449	5-16	.312	12-21	.571	8	18	26	31.0	14	10	10	4	6	61
ARKANSAS	24-60	.400	6-22	.273	6-12	.500	18	23	41	52.0	19	8	12	2	4	60 L
Troy St.	24-54	.444	12-30	.400	14-18	.778	6	29	35	32.0	18	14	13	0	6	74
ARKANSAS	23-55	.418	7-25	.280	13-25	.520	11	25	36	48.0	18	13	16	3	6	66 L
vs. Illinois	25-49	.510	5-16	.312	7-9	.778	4	17	21	29.8	14	14	15	0	5	62
ARKANSAS	21-50	.420	6-15	.400	10-13	.769	15	21	36	45.6	16	10	22	3	6	58 L
La. Tech	20-50	.400	6-17	.353	14-19	.737	10	24	34	30.5	16	9	20	3	6	60
ARKANSAS	25-58	.431	9-23	.391	13-21	.619	11	22	33	43.5	15	13	13	3	5	72 W
Sam Houston St.	24-55	.436	10-24	.417	9-14	.643	9	22	31	30.6	22	11	24	6	6	67
ARKANSAS	29-65	.446	5-18	.278	15-28	.536	20	26	46	43.9	17	17	19	6	10	78 W
Southwest Texas	21-57	.368	3-23	.130	15-23	.652	11	17	28	30.2	26	6	17	0	13	60
ARKANSAS	20-52	.385	5-25	.200	25-33	.758	14	27	41	43.5	21	14	18	3	5	70 W
Centenary	17-63	.279	3-14	.224	14-19	.737	18	12	30	30.2	16	7	13	2	9	51
ARKANSAS	32-55	.582	5-15	.333	6-13	.462	13	27	40	43.1	15	15	18	6	7	75 W
Arkansas	17-52	.327	1-13	.077	10-18	.556	16	17	33	42.1	23	7	22	3	5	45
at Oklahoma St.	27-48	.563	4-10	.400	13-30	.400	10	24	34	30.6	22	16	14	4	12	71 L
							14	23			15					
Memphis	23-50	.460	6-13	.462	20-30	.667			37	31.2		11	15	6	4	72
ARKANSAS	23-47	.489	7-15	.467	14-20	.700	5	17	22	40.3	25	8	13	2	10	67 L
ARKANSAS	17-48	.354	5-17	.294	12-22	.545	10	25	35	39.8	21	7	17	5	7	51
at Alabama	19-50	.380	8-20	.400	15-20	.750	10	27	37	31.7	19	11	14	4	7	61 L
Auburn	19-48	.396	3-12	.250	11-18	.611	13	25	38	32.2	15	7	23	4	11	52
ARKANSAS	17-53	.321	2-20	.100	1-5	.200	12	19	31	39.2	24	8	24	5	9	37 L
Georgia	29-60	.483	5-14	.357	18-30	.600	9	26	35	32.4	25	16	9	5	13	81
ARKANSAS	20-65	.308	6-24	.250	18-31	.581	24	28	52	40.1	25	7	18	3	2	64 L
LSU	22-56	.393	3-16	.188	18-31	.581	10	12	22	31.7	18	6	7	2	13	65
ARKANSAS	24-49	.490	9-19	.474	16-21	.762	13	31	44	40.3	24	12	22	3	5	73 W
Arkansas	17-45	.378	4-16	.250	16-22	.727	11	23	34	39.9	24	7	20	5	6	54
at Ole Miss	23-49	.469	6-13	.462	21-33	.636	10	20	30	31.6	20	17	11	2	8	73 L
Arkansas	23-51	.451	9-20	.450	11-17	.647	13	20	33	39.5	15	11	14	1	4	66
at Florida	27-56	.482	8-21	.381	15-19	.789	11	19	30	31.5	11	17	7	5	7	77 L
Alabama	19-57	.333	4-19	.211	28-36	.778	19	14	33	31.6	28	8	13	5	6	70
ARKANSAS	25-52	.481	9-16	.563	22-31	.710	16	17	33	39.2	25	9	16	1	5	81 W
Arkansas	17-68	.250	8-27	.296	12-15	.800	22	15	37	39.1	22	8	13	1	8	54
at Mississippi St.	28-56	.500	6-18	.333	22-29	.759	17	31	48	32.4	18	15	14	8	6	84 L
Tennessee	20-45	.444	2-12	.167	28-39	.718	8	23	31	32.3	19	10	10	0	2	70
ARKANSAS	23-51	.451	4-16	.250	12-18	.667	ğ	21	30	38.6	27	9	12	3	5	62 L
Arkansas	25-54	.463	8-18	.444	7-9	.778	11	20	31	38.2	25	12	14	3	7	65
at South Carolina	24-49	.490	7-17	.412	17-24	.708	8	19	27	32.1	12	13	9	7	7	72 L
Kentucky	22-49	.449	3-14	.214	19-25	.760	12	23	35	32.2	17	8	12	4	9	66
ARKANSAS	20-55	.364	5-14 <b>5-20</b>	.250	5-15	.333	15	17	<b>32</b>	38.0	21	9	17	1	5	50 L
	21-65	.323	6-22	.273	8-19	.421	21	21	42	38.1	20	5	18	3	10	56 L
Arkansas			<b>4-10</b>	.400	21-25			30		32.5		15			9	
at LSU	25-52	.481 . <b>357</b>	7-18	.389	13-17	.840 . <b>765</b>	8 <b>12</b>		38 <b>46</b>	38.5	17 <b>15</b>	12	15 <b>14</b>	5 <b>5</b>	7	75 L <b>60</b>
Arkansas	<b>20-56</b>							34								
at Vanderbilt	18-60	.300	5-23	.217	9-15	.600	13	27	40	32.8	20	14	13	8	6	50 W
Mississippi St.	19-48	.396	10-22	.455	3-6	.500	9	17	26	32.5	10	14	8	2	7	51
ARKANSAS	21-44	.477	7-19	.368	4-10	.400	9	21	30	38.1	10	10	12	4	2	53 W
Arkansas	19-58	.344	4-22	.182	12-20	.600	15	27	42	38.3	20	6	15	2	9	54
at Auburn	22-54	.407	6-20	.300	19-29	.655	9	26	35	32.6	17	16	11	6	9	69 L
Ole Miss	19-43	.442	5-10	.500	21-27	.778	8	19	27	32.4	15	5	12	3	7	64
ARKANSAS	20-52	.385	6-22	.273	8-15	.533	10	18	28	37.9	20	9	12	7	7	54 L
Arkansas	22-68	.324	8-22	.364	4-11	.364	15	25	40	38.0	28	9	15	2	6	56
vs. LSU	26-54	.481	10-21	.476	23-37	.622	7	29	36	32.5	12	15	13	4	4	85 L
Arkansas Opponents	611-1556 618-1475		170-548 160-482	.310 .332	334-548 467-686	.609 .681	407 289	656 622	1063 911	38.0 32.5	588 509	275 323	467 372	99 109	181 209	61.6 ppg 66.5 ppg

ΔRK	ANSAS	<b>AVERAGES</b>

28 Games played: Rebounds/game: 38.0 Points/game: 61.6 Assists/game: 9.8 FG Pct: 39.3 Turnovers/game: 16.7 3FG Pct: 31.0 0.6

Assist/turnover ratio: FT Pct: 60.9 Steals/game: 6.5 3.5 Blocks/game:

#### **OPPONENT AVERAGES**

Games played: 28 Rebounds/game: 32.5 Points/game: 66.5 Assists/game: 11.5 41.9 FG Pct:

Turnovers/game: 13.3 3FG Pct: 33.2 Assist/turnover ratio: 0.9 FT Pct: 68.1 Steals/game: 7.5 3.9 Blocks/game:




2003 REVIEW // GAME-BY-GAME POINTS-REB-ASSISTS

# **ARKANSAS GAME-BY-GAME POINTS-REBOUNDS-ASSISTS**

# **ALL GAMES**

	1	2	4	11	12	15	20	21	24	31	33	43	50
Opponent	Jones	Mukubu	Baker	Ferguson	Davis	Hudspeth	Sullivan	Eddins	Modica	Lane	Gomez	Blackmon	Satchell
JACKSON ST.	12-5-0	4-4-1	+3-5-0	+9-6-4	+13-4-3	0-0-0	1-4-0	2-6-0	11-13-0	+11-7-2	+8-7-1	5-1-0	2-6-1
@ Oral Roberts	14-6-1	DNP	+2-6-0	+11-4-1	+23-4-4	DNP	0-5-1	0-0-0	4-2-0	+8-5-0	+2-1-1	DNP	0-0-0
TULSA	4-2-1	DNP	+4-6-2	+14-1-2	+5-0-0	DNP	0-3-0	0-0-0	12-6-0	+8-4-1	+13-12-2	DNP	0-4-0
TROY ST.	+5-1-0	0-0-0	+5-3-1	+15-4-6	10-4-1	DNP	0-0-0	5-3-2	10-6-1	+2-4-0	+12-7-2	DNP	2-1-0
vs Illinois	3-0-1	DNP	0-5-2	+11-4-2	14-4-3	DNP	2-4-0	+2-0-0	+11-6-0	+0-0-0	+15-11-2	DNP	0-0-0
LOUISIANA TECH	0-0-0	DNP	0-6-2	+16-4-5	+16-2-2	DNP	+10-2-1	0-1-0	+19-3-0	5-5-1	+4-5-2	DNP	2-1-0
SAM HOUSTON ST.	3-4-0	2-2-0	0-4-1	+11-4-5	+13-3-3	DNP	+7-4-2	6-2-1	+19-3-4	6-10-1	+11-8-0	DNP	DNP
SW TEXAS ST.	1-2-1	0-0-0	4-8-1	+14-5-7	+22-4-1	DNP	+3-4-1	0-1-1	+8-0-0	2-4-2	+16-8-0	DNP	DNP
CENTENARY	0-0-0	2-1-0	3-4-2	+13-2-5	+11-2-3	0-2-0	+6-5-3	2-3-0	+15-4-1	13-3-0	+10-11-1	0-1-0	DNP
@ Oklahoma St.	0-3-0	4-1-0	0-3-0	+8-4-1	+2-1-2	DNP	+3-2-0	0-1-0	+9-2-2	10-5-1	+9-7-1	0-0-0	DNP
MEMPHIS	18-3-0	0-1-0	+12-6-1	+14-1-2	5-0-1	DNP	0-0-0	DNP	+9-5-1	+7-1-0	+2-4-2	DNP	0-0-1
*@ Alabama	3-8-1	3-1-1	+7-5-1	+2-3-2	13-0-0	DNP	0-1-0	0-0-0	+10-4-0	+3-1-1	+10-6-1	DNP	0-0-0
*AUBURN	3-1-0	+0-0-0	+4-2-0	4-3-4	+11-3-1	DNP	0-2-1	0-1-0	6-4-0	+2-4-0	+7-5-2	DNP	0-1-0
*GEORGIA	2-2-0	+8-5-1	+0-1-0	17-1-4	+15-4-1	DNP	2-6-0	0-3-0	8-5-0	+4-4-1	+6-17-0	DNP	2-1-0
*LOUISIANA ST.	+16-7-0	+3-8-1	DNP	+19-3-2	2-2-1	DNP	+2-0-0	5-4-5	8-2-0	3-3-0	+7-6-1	0-0-1	8-7-1
*@ Ole Miss	+11-4-0	0-0-0	3-4-1	+9-6-3	4-2-0	DNP	4-1-0	0-0-0	+13-3-3	+4-0-0	+6-9-0	DNP	0-1-0
*@ Florida	+7-4-2	DNP	4-3-3	+7-3-3	3-2-0	DNP	1-0-0	0-0-0	+26-5-0	+0-2-0	+9-3-2	DNP	9-7-1
*ALABAMA	8-0-0	DNP	+12-4-3	+9-2-1	5-1-0	DNP	0-0-0	DNP	+26-5-2	5-6-0	+12-9-3	DNP	+4-0-0
*@ Mississippi St.	11-5-0	DNP	+5-5-2	+13-2-2	2-0-1	DNP	3-2-2	3-1-0	+4-4-0	5-2-0	+4-5-1	0-0-0	+4-7-0
*TENNESSEE	5-0-0	0-0-0	+3-3-4	+3-3-3	9-2-0	DNP	0-1-0	0-0-0	+17-4-1	0-1-0	+18-9-0	0-0-1	+7-3-0
*@ South Carolina	7-2-2	3-3-0	+0-3-1	+20-3-6	5-0-1	DNP	0-0-0	DNP	+17-5-0	4-0-0	+2-2-1	0-0-0	+7-9-1
*KENTUCKY	2-0-0	+0-6-1	0-2-1	+13-1-2	9-1-2	DNP	0-2-0	3-0-0	+10-5-0	+4-5-1	0-2-2	2-0-0	+7-6-0
*@ Louisiana St.	0-0-0	4-2-1	2-3-0	+5-0-2	16-3-0	DNP	4-8-0	+0-0-0	+8-6-0	5-3-1	+9-5-1	2-1-0	+1-9-0
*@ Vanderbilt	2-2-1	0-1-0	7-5-1	+14-8-5	11-2-2	DNP	+4-9-0	DNP	+12-6-0	0-2-1	+10-5-0	0-1-1	+0-3-1
*MISSISSIPPI ST.	0-1-0	0-1-0	1-2-1	+15-5-2	9-0-3	DNP	+2-2-0	DNP	+8-7-2	0-0-0	+8-1-1	0-1-0	+10-9-1
*@ Auburn	DNP	9-1-0	1-4-0	+11-3-2	12-1-2	DNP	+8-10-0	2-0-1	+2-2-0	0-0-0	+7-13-1	0-0-0	+2-5-0
*OLE MISS	0-0-0	0-0-0	+4-3-2	+8-1-5	16-3-2	DNP	0-5-0	+0-0-0	3-4-0	+0-0-0	+15-7-0	DNP	8-4-0
#vs Louisiana St.	6-5-0	6-4-4	4-5-0	+0-0-3	+13-3-1	DNP	+6-7-0	0-1-0	18-4-0	1-0-0	+0-1-0	0-0-1	+2-8-0

+ - Starters \* - SEC games # - SEC Tournament



year as Eric Ferguson's backup at point guard.





Alonzo Lane averaged 5.8 points for his career while shooting 50 percent from the field.

A COM

# SUPE LAT:

Arkansas Game H	imbo	
POINTS	81 81	vs Alabama (2-5-03)
TOINTS	81	vs Jackson St. (11-22-02)
FIELD GOALS MADE	32	vs Centenary (12-28-02)
FIELD GOAL ATTEMPTS	68	vs Louisiana St. (3-13-03)
FIELD GOAL ATTEMPTS	68	at Mississippi St. (2-8-03)
FIELD COAL DEDCEMBACE		vs Centenary (12-28-02)
FIELD GOAL PERCENTAGE 3 PT FIELD GOALS MADE	.582 (32-55)	
3 PT FIELD GUALS MADE	9	vs Alabama (2-5-3)
	-	at Florida (2-1-03)
	9	vs Louisiana St. (1-22-03)
O DT FO ATTEMPTO	-	vs Louisiana Tech (12-10-02)
3 PT FG ATTEMPTS	27	at Mississippi St. (2-8-03)
3 PT FG PERCENTAGE	.562 (9-16)	vs Alabama (2-5-3)
FREE THROWS MADE	27	vs Jackson St. (11-22-02)
FREE THROW ATTEMPTS	48	vs Jackson St. (11-22-02)
FREE THROW PERCENTAGE	.800 (12-15)	at Mississippi St. (2-8-03)
REBOUNDS	77	vs Jackson St. (11-22-02)
ASSISTS	17	vs Sam Houston St. (12-18-02)
STEALS	11	vs Jackson St. (11-22-02)
BLOCKED SHOTS	8	vs Jackson St. (11-22-02)
TURNOVERS	27	vs Jackson St. (11-22-02)
FOULS	29	vs Jackson St. (11-22-02)
Opponent Game H	ighs	
POINTS	85	vs Louisiana St. (3-13-03)
FIELD GOALS MADE	29	vs Georgia (1-18-03)
FIELD GOAL ATTEMPTS	63	vs Centenary (12-28-02)
FIELD GOAL PERCENTAGE	.562 (27-48)	at Oklahoma St. (12-30-02)
3 PT FIELD GOALS MADE	12	vs Troy St. (12-3-02)
3 PT FG ATTEMPTS	30	vs Troy St. (12-3-02)
3 PT FG PERCENTAGE	.500 ( 5-10)	vs Ole Miss (3-8-03)
FREE THROWS MADE	28	vs Tennessee (2-12-03)
	28	vs Alabama (2-5-3)
FREE THROW ATTEMPTS	39	vs Tennessee (2-12-03)
FREE THROW PERCENTAGE	.893 (25-28)	at Oral Roberts (11-26-02)
REBOUNDS	48	at Mississippi St. (2-8-03)
ASSISTS	17	at Florida (2-1-03)
	17	at Ole Miss (1-25-03)
STEALS	13	vs Louisiana St. (1-22-03)
	13	vs Georgia (1-18-03)

13

8 24

Carl Baker

Arkansas Game Lo		
POINTS	37	vs Auburn (1-11-03)
FIELD GOALS MADE	17	at Oklahoma St. (12-30-02)
TILLE GOALS MADE	17	at Alabama (1-8-03)
	17	vs Auburn (1-11-03)
	17	at Ole Miss (1-25-03)
	17	at Mississippi St. (2-8-03)
FIELD GOAL ATTEMPTS	44	vs Mississippi St. (3-1-03)
FIELD GOAL PERCENTAGE	.250 (17-68)	at Mississippi St. (2-8-03)
3 PT FIELD GOALS MADE	1	at Oklahoma St. (12-30-02)
3 PT FG ATTEMPTS	13	at Oklahoma St. (12-30-02)
3 PT FG PERCENTAGE	.077 ( 1-13)	at Oklahoma St. (12-30-02)
FREE THROWS MADE	1	vs Auburn (1-11-03)
FREE THROW ATTEMPTS	5	vs Auburn (1-11-03)
FREE THROW PERCENTAGE	.200 (1-5)	vs Auburn (1-11-03)
REBOUNDS	22	vs Memphis (1-2-02)
ASSISTS	5	at Louisiana St. (2-22-03)
STEALS	2	vs Georgia (1-18-03)
	2	vs Mississippi St. (3-1-03)
BLOCKED SHOTS	1	at Florida (2-1-03)
	1	vs Alabama (2-5-3)
	1	at Mississippi St. (2-8-03)
	1	vs Kentucky (2-19-03)
TURNOVERS	12 12	vs Tulsa (11-30-02)
	12	vs Tennessee (2-12-03) vs Mississippi St. (3-1-03)
	12	vs Ole Miss (3-8-03)
FOULS	10	vs Mississippi St. (3-1-03)
10013	10	vs iviississippi ot. (o-1-00)
Opponent Game L	ows	
POINTS	44	vs Jackson St. (11-22-02)
FIELD GOALS MADE	13	vs Jackson St. (11-22-02)
FIELD GOAL ATTEMPTS	43	vs Ole Miss (3-8-03)
FIELD GOAL PERCENTAGE	.210 (13-62)	vs Jackson St. (11-22-02)
3 PT FIELD GOALS MADE	2	vs Jackson St. (11-22-02)
	2	vs Tennessee (2-12-03)
3 PT FG ATTEMPTS	10	at Oklahoma St. (12-30-02)
	10	at Louisiana St. (2-22-03)
	10	vs Ole Miss (3-8-03)
3 PT FG PERCENTAGE	.125 ( 2-16)	vs Jackson St. (11-22-02)
FREE THROWS MADE	3	vs Mississippi St. (3-1-03)
FREE THROW ATTEMPTS	6	vs Mississippi St. (3-1-03)
FREE THROW PERCENTAGE	.433 (13-30)	at Oklahoma St. (12-30-02)
REBOUNDS	21	vs Illinois (12-7-02)

STEALS	2	vs Tennessee (2-12-03)
BLOCKED SHOTS	0	vs Troy St. (12-3-02)
	0	vs Illinois (12-7-02)
	0	vs Southwest Texas St. (12-21-02)
	0	vs Tennessee (2-12-03)
TURNOVERS	7	vs Louisiana St. (1-22-03)
	7	at Florida (2-1-03)
FOULS	10	vs Mississippi St. (3-1-03)
Arkansas Individ	ual Gam	e Highs
FG PCT (min 5 made)	1.000 (5-5)	Alonzo Lane vs Centenary (12-28-02)
3 PT FG MADE	5	Jonathon Modica at Florida (2-1-03)
3 PT FG ATTEMPTS	9	Eric Ferguson at South Carolina (2-15-03)
	9	Eric Ferguson vs Southwest Texas St.
		(12-21-02)
	9	Kendrick Davis vs Southwest Texas St.
		(12-21-02)
3-PT FG PCT (min 2 made)	1.000 (2-2)	
		(2-15-03)
	1.000 (2-2)	
	_	(12-18-02)
FREE THROWS MADE	8	Dionisio Gomez vs Southwest Texas St.
	_	(12-21-02)
	8	Alonzo Lane at Oral Roberts (11-26-02)
FREE THROW ATT.	10	Alonzo Lane at Oral Roberts (11-26-02)
	10	Kendrick Davis vs Jackson St. (11-22-02)
FT PCT (min 3 made)	1.000 (5-5)	
	1.000 (5-5) 1.000 (4-4)	
	1.000 (4-4)	
	1.000 (4-4)	
REBOUNDS	17	Dionisio Gomez vs Georgia (1-18-03)
ASSISTS	7	Eric Ferguson vs Southwest Texas St.
Modiolo	,	(12-21-02)
STEALS	4	Eric Ferguson at Mississippi St. (2-8-03)
0.2.20	4	Eric Ferguson vs Memphis (1-2-02)
	4	Eric Ferguson vs Sam Houston St.
	•	(12-18-02)
	4	Eric Ferguson vs Jackson St. (11-22-02)
BLOCKED SHOTS	4	Larry Satchell vs Ole Miss (3-8-03)
	4	Larry Satchell vs Mississippi St. (3-1-03)
TURNOVERS	11	Eric Ferguson at Ole Miss (1-25-03)
		•

# **DEPARTING LETTERMEN STATS**

vs Southwest Texas St. (12-21-02) at Vanderbilt (2-26-03)

TOTAL

ASSISTS

at Mississippi St. (2-8-03) vs Sam Houston St. (12-18-02)

vs Jackson St. (11-22-02)



**BLOCKED SHOTS** 

TURNOVERS FOULS

Pts Avg 148 4.4
141 5.2
92 3.8
90 3.3
471 4.2
Pts Avg
98 3.2

vs Jackson St. (11-22-02)

REBOLINDS



Season	GP-S	Min-Avg	TOTAL FG-A	Pct	3-PT FG-A	Pct	FT-FTA	Pct	REBOUNDS 0-D-Tot	Avg	PF-D	A	TO	Blk	StI	Pts	Avq	
Dionisio	Gome	z																
Totals	111-22	922-8.3	92-261	.352	63-204	.309	27-44	.614	56-91-147	1.3	90-0	47	50	8	42	274	2.5	
2003	23-3	173-8.1	12-43	.279	6-33	.182	0-2	.000	12-15-27	1.2	20-0	10	2	0	5	30	1.3	
2002	26-2	159-6.1	9-37	.243	6-28	.214	0-0	.000	10-18-28	1.1	20-0	11	10	3	10	24	0.9	
2001	31-7	310-10.0	38-95	.400	29-75	.387	17-25	.680	21-30-51	1.6	35-0	14	23	4	17	122	3.9	



GP-S	Min-Avg	FG-A	Pct	FG-A	Pct	FT-FTA	Pct	O-D-Tot	Avg	PF-D	Α	TO	Blk	Stl	Pts	Avg
32-9	279-8.7	20-68	.294	3-17	.176	4-10	.400	26-42-68	2.1	38-0	14	25	11	6	47	1.5
28-12	316-11.3	42-95	.442	0-7	.000	19-38	.500	38-52-90	3.2	61-1	21	23	17	22	103	3.7
28-23	501-17.9	61-116	.526	1-4	.250	21-35	.600	55-84-139	5.0	72-2	35	38	12	32	144	5.1
28-27	714-25.5	91-195	.467	6-17	.353	44-79	.557	75-111-186	6.6	91-4	30	71	17	21	232	8.3
116-71	1,810-15.6	214-474	.451	10-45	.222	88-162	.543	194-289-483	4.2	262-7	100	157	57	81	526	4.5
dan Huds	peth															
		TOTAL		3-PT				REBOUNDS								
GP-S	Min-Avg	FG-A	Pct	FG-A	Pct	FT-FTA	Pct	O-D-Tot	Avg	PF-D	Α	TO	Blk	Sti	Pts	Avg
2-0	6-3.0	0-2	.000	0-2	.000	0-0	.000	0-2-0	1.0	0-0	0	3	0	0	0	0.0
	32-9 28-12 28-23 28-27 116-71 dan Huds	32-9 279-8.7 28-12 316-11.3 28-23 501-17.9 28-27 714-25.5 116-71 1,810-15.6  dan Hudspeth  GP-S Min-Avg	32-9 279-8.7 20-68 28-12 316-11.3 42-95 28-23 501-17.9 61-116 28-27 714-25.5 91-195 116-71 1,810-15.6 214-474  dan Hudspeth  GP-S Min-Avg FG-A	32-9 279-8.7 20-68 .294 28-12 316-11.3 42-95 .442 28-23 501-17.9 61-116 .526 28-27 714-25.5 91-195 .467 116-71 1,810-15.6 214-474 .451  dan Hudspeth  TOTAL  GP-S Min-Avg FG-A Pct	32-9 279-8.7 20-68 2.94 3-17 28-12 316-11.3 42-95 .442 0-7 28-23 501-17.9 61-116 .526 1-4 28-27 714-25.5 91-195 .467 6-17 116-71 1,810-15.6 214-474 .451 10-45  dan Hudspeth  TOTAL 3-PT GP-S Min-Avg FG-A Pct FG-A	32-9 279-8.7 20-68 .294 3-17 176 28-12 316-11.3 42-95 .442 0-7 .000 28-23 501-17.9 61-116 526 1-4 .250 28-27 714-25.5 91-195 .467 6-17 .353 116-71 1,810-15.6 214-474 .451 10-45 .222   dan Hudspeth  TOTAL 3-PT  GP-S Min-Avg FG-A Pct FG-A Pct	32-9 279-8.7 20-68 .294 3-17 1.76 4-10 28-12 316-11.3 42-95 .442 0-7 .000 19-38 28-23 501-17.9 61-116 .526 1-4 .250 21-35 28-27 714-25.5 91-195 .467 6-17 .353 44-79 116-71 1,810-15.6 214-474 .451 10-45 .222 88-162    dan Hudspeth	32-9 279-8.7 20-68 .294 3-17 .176 4-10 .400 28-12 316-11.3 42-95 .442 0-7 .000 19-38 .500 28-23 501-17.9 61-116 .526 1-4 .250 21-35 .600 28-27 714-25.5 91-195 .467 6-17 .353 44-79 .557 116-71 1,810-15.6 214-474 .451 10-45 .222 88-162 .543  dan Hudspeth  TOTAL 3-PT GP-S Min-Avg FG-A Pct FG-A Pct FT-FTA Pct	32-9 279-8.7 20-68 294 3-17 1.76 4-10 4.00 26-42-68 28-12 316-11.3 42-95 .442 0-7 .000 19-38 .500 38-52-90 28-23 501-17.9 61-116 .526 1-4 .250 21-35 .600 55-84-139 28-27 714-25.5 91-195 .467 6-17 .353 44-79 .557 75-111-186 116-71 1,810-15.6 214-474 .451 10-45 .222 88-162 .543 194-289-483	32-9 279-8.7 20-68 2.94 3-17 1.76 4-10 4.00 26-42-68 2.1 28-12 316-11.3 42-95 4.42 0-7 0.00 19-38 5.00 38-52-90 3.2 28-23 501-17.9 61-116 5.26 1-4 2.50 21-35 6.00 58-84-139 5.0 28-27 714-25.5 91-195 467 6-17 3.53 44-79 5.57 75-111-186 6.6 116-71 1,810-15.6 214-474 4.451 10-45 2.22 88-162 5.43 194-289-483 4.2     dan   Hudspeth	32-9 279-8.7 20-68 .294 3-17 1.76 4-10 .400 26-42-68 2.1 38-0 28-12 316-11.3 42-95 .442 0-7 .000 19-38 .500 38-52-90 3.2 61-1 28-23 501-17.9 61-116 .526 1-4 .250 21-35 .600 55-84-139 5.0 72-2 28-27 714-25.5 91-195 .467 6-17 .353 44-79 .557 75-111-186 6.6 91-4 116-71 1,810-15.6 214-474 .451 10-45 .222 88-162 .543 194-289-483 4.2 262-7    dan Hudspeth	32-9 279-8.7 20-68 2.94 3-17 1.76 4-10 4.00 26-42-68 2.1 38-0 14 28-12 316-11.3 42-95 .442 0-7 .000 19-38 .500 38-52-90 3.2 61-1 21 28-23 501-17.9 61-116 .526 1-4 .250 21-35 .600 55-84-139 5.0 72-2 35 28-27 714-25.5 91-195 .467 6-17 .353 44-79 .557 75-111-186 .6.6 91-4 30 116-71 1,810-15.6 214-474 .451 10-45 .222 88-162 .543 194-289-483 4.2 262-7 100    Company	32-9 279-8.7 20-68 .294 3-17 .176 4-10 .400 26-42-68 2.1 38-0 14 25 28-12 316-11.3 42-95 .442 0-7 .000 19-38 .500 38-52-90 3.2 61-1 21 23 28-23 501-17.9 61-116 .526 1-4 .250 21-35 .600 58-84-139 5.0 72-2 35 38 28-27 714-25.5 91-195 .467 6-17 .353 44-79 .557 75-111-186 6.6 91-4 30 71 116-71 1,810-15.6 214-474 .451 10-45 .222 88-162 .543 194-289-483 4.2 262-7 100 157    dan Hudspeth	32-9 279-8.7 20-68 .294 3-17 .176 4-10 .400 26-42-68 2.1 38-0 14 25 11 28-12 316-11.3 42-95 .442 0-7 .000 19-38 .500 38-52-90 3.2 61-1 21 23 17 28-23 501-17.9 61-116 .526 1-4 .250 21-35 .600 58-84-139 5.0 72-2 35 38 12 28-27 714-25.5 91-195 .467 6-17 .353 44-79 .557 75-111-186 6.6 91-4 30 71 17 116-71 1,810-15.6 214-474 .451 10-45 .222 88-162 .543 194-289-483 4.2 262-7 100 157 57     dan   Hudspeth	32-9 279-8.7 20-68 .294 3-17 .176 4-10 .400 26-42-68 2.1 38-0 14 25 11 6 28-12 316-11.3 16-11.6 16-11.	32-9 279-8.7 20-68 .294 3-17 .176 4-10 .400 26-42-68 2.1 38-0 14 25 11 6 47 28-12 316-11.3 42-95 .442 0-7 .000 19-38 .500 38-52-90 3.2 61-1 21 23 17 22 103 28-23 501-17.9 61-116 .526 1-4 .250 21-35 .600 55-84-139 5.0 72-2 35 38 12 32 144 28-27 714-25.5 91-195 .467 6-17 .353 44-79 .557 75-111-186 6.6 91-4 30 71 17 21 232 116-71 1,810-15.6 214-474 .451 10-45 .222 88-162 .543 194-289-483 4.2 262-7 100 157 57 81 526    Characteristic Control of the control



Totals	2-0	6-3.0	0-2	.000	0-2	.000	0-0	.000	0-2-0	1.0	0-0	0	3	0	0	0	0.0
Alonzo	Lane																
Season	GP-S	Min-Ava	TOTAL FG-A	Pct	3-PT FG-A	Pct	FT-FTA	Pct	REBOUNDS O-D-Tot	Avg	PF-D	Α	TO	Blk	Sti	Pts	Avg
2000	34-27	723-21.3	108-193	.560	0-0	.000	53-106	.500	53-85-138	4.1	108-6	27	45	34	22	269	7.9
2001	31-10	585-18.9	88-171	.515	0-0	.000	38-74	.514	36-64-100	3.2	72-1	20	36	18	20	214	6.9
2002	27-10	407-15.1	35-81	.432	0-0	.000	31-51	.608	15-44-59	2.2	64-1	11	27	10	12	101	3.7
2003	28-13	416-14.9	29-76	.382	0-0	.000	54-80	.675	32-49-81	2.9	67-2	13	25	9	8	112	4.0
Totals	120-60	2,131-17.8	260-521	.499	0-0	.000	176-311	.566	136-242-378	3.2	311-10	71	133	71	62	696	5.8



Larry 9	Satchell																
			TOTAL		3-PT				REBOUNDS								
Season	GP-S	Min-Avg	FG-A	Pct	FG-A	Pct	FT-FTA	Pct	O-D-Tot	Avg	PF-D	Α	TO	Blk	StI	Pts	Avg
2000	27-1	275-10.2	27-53	.509	0-0	.000	15-36	.417	32-29-61	2.3	59-4	11	19	17	11	69	2.6
2001	31-16	431-13.9	40-98	.408	0-0	.000	17-25	.680	56-51-107	3.5	84-4	15	37	45	19	115	3.7
2002	26-12	341-13.1	27-60	.450	0-0	.000	19-43	.442	29-45-74	2.8	54-2	16	17	20	13	73	2.8
2003	24-10	414-17.2	32-59	.542	0-0	.000	13-33	.394	44-48-92	3.8	77-6	7	30	29	10	77	3.2
Totals	108-39	1,461-13.5	126-270	.467	0-0	.000	64-137	.467	161-173-334	3.1	274-16	49	103	111	53	334	3.1





2003 REVIEW // BOX SCORES

120

# **BOX SC**

Arkansas 81, Jackson St. 44 Bud Walton Arena // Nov. 22, 2002 Fayetteville, Ark. // 16,845 // ARSN TV

Jackson St. 0-1													
	TOT-FG	3-PT		REI	30U	IDS							
## Player Name	FG-FGA	FG-FGA	FT-FTA	0F	DE	TOT	PF	TP	Α	T0	BLK	S	MIN
15 K.C. Cavette*	1-4	0-2	0-0	0	1	1	4	2	0	2	0	1	20
24 Tim Henderson*	2-8	1-5	0-2	0	1	1	2	5	0	1	2	0	29
32 Ishmael Joyce*	3-9	1-4	2-3	0	1	1	3	9	2	7	0	1	34
34 Cliff Walker*	2-17	0-0	3-4	2	3	5	2	7	0	3	0	0	30
44 Kelly Ross*	2-5	0-0	0-2	0	2	2	4	4	0	1	0	0	15
20 Del Coleman	0-3	0-0	1-2	0	1	1	3	1	0	2	0	2	8
21 Reggie Taylor	0-2	0-1	0-3	1	0	1	2	0	0	2	0	1	8
22 Aaron Gilliom	1-4	0-2	2-3	0	0	0	2	4	0	0	0	1	12
04 Ryan Kennedy	0-4	0-0	3-6	1	1	2	4	3	1	0	0	0	8
42 Ernest Hassell	0-1	0-1	2-3	0	3	3	3	2	1	1	2	1	21
45 Rashad Taylor	1-3	0-0	2-2	1	1	2	0	4	0	0	0	0	6
05 Dakari Wallace	1-2	0-1	1-2	0	1	1	2	3	0	0	0	1	9
TEAM				3	6	9							
Totals	13-62	2-16	16-32	8	21	29	31	44	4	19	4	8	200
TOTAL FG% 1st Half:	5-27 18.5	%	2nd Hal	f: 8-3	5 22	.9%		Gar	ne:	21.0	%	DE	ADB
3-Pt. FG% 1st Half:	0-6 0.0%		2nd Hal	f: 2-	10 20	0.0%		Gar	ne:	12.5	%	RE	BS
F Throw % 1st Half:	6-13 46.2	%	2nd Hal	f: 10-	19 5	2.6%		Gar	ne:	50.0	%	4.3	3

Arkansas 1-0													
	TOT-FG	3-PT		REI	30U	IDS							
## Player Name	FG-FGA	FG-FGA	FT-FTA	0F	DE	TOT	PF	TP	Α	T0	BLK	S	MIN
11 Eric Ferguson*	3-7	1-4	2-3	1	5	6	3	9	4	3	0	4	22
12 Kendrick Davis*	3-13	0-4	7-10	1	3	4	2	13	3	2	0	0	24
31 Alonzo Lane*	3-6	0-0	5-5	3	4	7	1	11	2	4	1	1	15
33 Dionisio Gomez*	3-6	0-0	2-4	5	2	7	3	8	1	2	2	0	18
04 Carl Baker*	1-2	0-0	1-3	1	4	5	0	3	0	0	1	1	17
01 Michael Jones	3-7	1-2	5-6	1	4	5	4	12	0	4	1	0	20
15 B. Hudspeth	0-0	0-0	0-0	0	0	0	0	0	0	2	0	0	3
02 Wenbos Mukubu	2-5	0-1	0-3	2	2	4	1	4	1	1	0	0	11
20 Rashard Sullivan	0-3	0-0	1-8	1	3	4	5	1	0	3	1	2	14
21 Blake Eddins	1-4	0-3	0-0	4	2	6	4	2	0	0	0	0	17
24 Jonathon Modica	4-9	1-2	2-4	5	8	13	3	11	0	4	0	3	18
43 Jamar Blackmon	1-2	1-2	2-2	0	1	1	1	5	0	2	0	0	8
50 Larry Satchell	1-1	0-0	0-0	0	6	6	2	2	1	0	2	0	13
TEAM				5	4	9							
Totals	25-65	4-18	27-48	29	48	77	29	81	12	27	8	11	200


TOTAL FG%	1st Half: 13-38 34.2%	2nd Half: 12-27 44.4%	Game: 38.5%	DEADB
3-Pt. FG%	1st Half: 2-11 18.2%	2nd Half: 2-7 28.6%	Game: 22.2%	REBS
F Throw %	1st Half: 13-20 65.0%	2nd Half: 14-28 50.5%	Game: 56.2%	7,6

Officials: Les Jones, Carlos Reyes, Kyle Chambers Technical fouls: Jackson St.-None. Arkansas-None. Attendance: 16,845

Score by Periods	1st	2nd	Total
lackson St.	16	28	44
Arkansas	41	40	81

#### Oral Roberts 76, Arkansas 64 Mabee Center // Nov. 26, 2002 Tulsa, Okla. // 8,837 // ARSN TV

Arkansas 1-1													
	TOT-FG	3-PT		RE	BOU	IDS							
## Player Name	FG-FGA	FG-FGA	FT-FTA	0F	DE	TOT	PF	TP	Α	T0	BLK	S	MIN
11 Eric Ferguson*	4-16	1-4	2-3	1	3	4	2	11	1	4	0	2	31
12 Kendrick Davis*	9-19	3-7	2-2	2	2	4	4	23	4	1	0	2	33
31 Alonzo Lane*	0-2	0-0	8-10	3	2	5	3	8	0	1	0	0	17
33 Dionisio Gomez*	0-3	0-0	2-2	1	0	1	5	2	1	3	1	0	15
04 Carl Baker*	1-4	0-1	0-0	3	3	6	2	2	0	1	2	1	25
01 Michael Jones	5-7	4-6	0-1	1	5	6	2	14	1	4	1	1	28
20 Rashard Sullivan	0-3	0-0	0-0	2	3	5	1	0	1	0	1	0	13
21 Blake Eddins	0-3	0-2	0-0	0	0	0	1	0	0	0	0	0	15
24 Jonathon Modica	2-6	0-1	0-1	1	1	2	2	4	0	0	0	2	19
50 Larry Satchell	0-0	0-0	0-0	0	0	0	2	0	0	0	1	0	4
TEAM				3	2	5							
Totals	21-63	8-21	14-19	17	21	38	24	64	8	14	6	8	200
TOTAL FG% 1st Half:	13-31 41.5	no/	2nd Hal			00/		٥		33.3	w	D.F	ADB
TUTAL PU% ISL HAII:			2nd Hal							38.1°		RE	
0 Dt F00/ 4 - 1 11 - 17				I: 3-	11 Z						%	KE	R2
F Throw % 1st Half:	1-2 50.0%		2nd Hal	f: 13	-17 7	6.5%		Gar	ne:	73.7	%	1	
	1-2 50.0%	,	2nd Hal					Gar	ne:	73.7	%	1	
F Throw % 1st Half: Oral Roberts 2-0	1-2 50.0% TOT-FG	3-РТ		RE	BOU	IDS					-		
F Throw % 1st Half:  Oral Roberts 2-0  ## Player Name	1-2 50.0% TOT-FG FG-FGA	3-PT FG-FGA	FT-FTA	REI OF	BOU!	IDS TOT		TP	A	то	BLK	s	
F Throw % 1st Half:  Oral Roberts 2-0  ## Player Name  01 Tyrone Tiggs*	1-2 50.0% TOT-FG FG-FGA 6-13	3-PT FG-FGA 4-9	FT-FTA 2-2	REI OF	BOUN DE 2	IDS TOT 3	1	TP 18	<b>A</b>	<b>TO</b> 3	BLK 1	<b>s</b>	37
F Throw % 1st Half:  Oral Roberts 2-0  ## Player Name  01 Tyrone Tiggs*  21 Kendrick Moore *	TOT-FG FG-FGA 6-13 2-3	3-PT FG-FGA 4-9 0-0	FT-FTA 2-2 0-0	<b>RE</b> I <b>OF</b> 1 2	BOUN DE 2 5	IDS TOT 3	1	TP 18 4	<b>A</b> 4 0	<b>TO</b> 3 2	<b>BLK</b> 1 5	<b>S</b> 1 0	37 23
FThrow % 1st Half:  Oral Roberts 2-0  ## Player Name  01 Tyrone Tiggs*  21 Kendrick Moore *  03 Josh Atkinson*	1-2 50.0% TOT-FG FG-FGA 6-13 2-3 3-6	3-PT FG-FGA 4-9 0-0 2-5	FT-FTA 2-2 0-0 0-0	RE: 0 1 2 0	BOU! DE 2 5	IDS TOT 3 7 2	1 4 2	TP 18 4 8	<b>A</b> 4 0 2	<b>TO</b> 3 2 1	<b>BLK</b> 1 5	<b>S</b> 1 0 0	37 23 28
FThrow % 1st Half:  Oral Roberts 2-0  ## Player Name 01 Tyrone Tiggs* 21 Kendrick Moore * 03 Josh Atkinson* 44 Reggie Borges*	TOT-FG FG-FGA 6-13 2-3 3-6 2-12	3-PT FG-FGA 4-9 0-0 2-5 0-0	FT-FTA 2-2 0-0 0-0 9-10	RE: 0F 1 2 0	BOUN DE 2 5 2 7	IDS TOT 3 7 2	1 4 2 1	TP 18 4 8	<b>A</b> 4 0 2 0	<b>TO</b> 3 2 1 2	<b>BLK</b> 1 5 0	<b>S</b> 1 0 1	37 23 28 33
FThrow % 1st Half:  Oral Roberts 2-0  ## Player Name 01 Tyrone Tiggs* 21 Kendrick Moore * 03 Josh Akrison* 44 Reggie Borges* 05 L. Spencer-Gardner	TOT-FG FG-FGA 6-13 2-3 3-6 2-12 * 4-8	3-PT FG-FGA 4-9 0-0 2-5 0-0 2-4	FT-FTA 2-2 0-0 0-0 9-10 9-10	REI 0F 1 2 0 1	BOUN DE 2 5 2 7 6	IDS TOT 3 7 2 8 7	1 4 2 1 3	TP 18 4 8 13	<b>A</b> 4 0 2 0 8	TO 3 2 1 2	BLK 1 5 0	<b>S</b> 1 0 1 1	37 23 28 33 39
FThrow % 1st Half:  Oral Roberts 2-0  ## Player Name 101 Tyrone Tiggs* 21 Kendrick Moore * 103 Josh Atkinson* 44 Reggie Borges* 05 L Spencer-Gardner 10 Cameron Tragardh	TOT-FG FG-FGA 6-13 2-3 3-6 2-12 * 4-8 1-3	3-PT FG-FGA 4-9 0-0 2-5 0-0 2-4 0-1	FT-FTA 2-2 0-0 0-0 9-10 9-10 2-2	REI 0F 1 2 0 1 1	BOUN DE 2 5 2 7 6	IDS TOT 3 7 2 8 7 3	1 4 2 1 3 4	TP 18 4 8 13 19 4	<b>A</b> 4 0 2 0 8 0	TO 3 2 1 2 1 0	BLK 1 5 0 0	<b>S</b> 1 0 0 1 1 0	37 23 28 33 39 5
FThrow % 1st Hall:  Oral Roberts 2-0  ## Player Name 01 Tyrone Tiggs* 21 Kendrick Moore * 03 Josh Atkinson* 44 Reggie Borges* 05 L. Spencer-Gardner 10 Cameron Tragardh 14 Jonathan Bluitt	TOT-FG FG-FGA 6-13 2-3 3-6 2-12 * 4-8 1-3 0-0	3-PT FG-FGA 4-9 0-0 2-5 0-0 2-4 0-1 0-0	FT-FTA 2-2 0-0 0-0 9-10 9-10 2-2 0-0	REI 0F 1 2 0 1 1 0 0	BOUN DE 2 5 2 7 6 3	IDS TOT 3 7 2 8 7 3	1 4 2 1 3 4 0	TP 18 4 8 13 19 4 0	A 4 0 2 0 8 0 0	TO 3 2 1 2 1 0 0	BLK 1 5 0 0 0	<b>S</b> 1 0 0 1 1 0 0 0	37 23 28 33 39 5 3
FThrow % 1st Hall:  Oral Roberts 2-0  ## Player Name 01 Tyrone Tiggs* 21 Kendrick Moore * 03 Josh Akinson* 44 Reggie Borges* 05 L. Spencer-Gardner 10 Cameron Tragardh 14 Jonathan Bliut 40 Ralph Charles	TOT-FG FG-FGA 6-13 2-3 3-6 2-12 * 4-8 1-3 0-0 1-3	3-PT FG-FGA 4-9 0-0 2-5 0-0 2-4 0-1 0-0 0-1	FT-FTA 2-2 0-0 0-0 9-10 9-10 2-2 0-0 1-2	REI 0F 1 2 0 1 1 0 0 0	BOUN DE 2 5 2 7 6 3 0	IDS TOT 3 7 2 8 7 3 0	1 4 2 1 3 4 0	TP 18 4 8 13 19 4 0 3	A 4 0 2 0 8 0 0 1	TO 3 2 1 2 1 0 0 0	BLK 1 5 0 0 0 0	\$ 1 0 0 1 1 0 0 0 0	37 23 28 33 39 5 3
FThrow % 1st Hall:  Oral Roberts 2-0  ## Player Name 01 Tyrone Tiggs* 21 Kendrick Moore * 03 Josh Atkinson* 44 Reggie Borges* 05 L. Spencer-Gardner 10 Cameron Tragardh 14 Jonathan Bluitt	TOT-FG FG-FGA 6-13 2-3 3-6 2-12 * 4-8 1-3 0-0	3-PT FG-FGA 4-9 0-0 2-5 0-0 2-4 0-1 0-0	FT-FTA 2-2 0-0 0-0 9-10 9-10 2-2 0-0	REI 0F 1 2 0 1 1 0 0	BOUN DE 2 5 2 7 6 3	TOT 3 7 2 8 7 3 0 1 2	1 4 2 1 3 4 0	TP 18 4 8 13 19 4 0	A 4 0 2 0 8 0 0	TO 3 2 1 2 1 0 0	BLK 1 5 0 0 0	<b>S</b> 1 0 0 1 1 0 0 0	37 23 28 33 39 5 3
FThrow % 1st Hall:  Oral Roberts 2-0  ## Player Name 01 Tyrone Tiggs* 21 Kendrick Moore * 03 Josh Akinson* 44 Reggie Borges* 05 L. Spencer-Gardner 10 Cameron Tragardh 14 Jonathan Bliut 40 Ralph Charles	TOT-FG FG-FGA 6-13 2-3 3-6 2-12 * 4-8 1-3 0-0 1-3	3-PT FG-FGA 4-9 0-0 2-5 0-0 2-4 0-1 0-0 0-1	FT-FTA 2-2 0-0 0-0 9-10 9-10 2-2 0-0 1-2	REI 0F 1 2 0 1 1 0 0 0	BOUN DE 2 5 2 7 6 3 0	IDS TOT 3 7 2 8 7 3 0	1 4 2 1 3 4 0	TP 18 4 8 13 19 4 0 3	A 4 0 2 0 8 0 0 1	TO 3 2 1 2 1 0 0 0	BLK 1 5 0 0 0 0	\$ 1 0 0 1 1 0 0 0 0	37 23 28 33 39 5 3
F Throw % 1st Half:  Oral Roberts 2-0  # Player Name 01 Tyrone Tiggs* 03 Josh Alkinson* 44 Reggie Borges* 05 L. Spencer-Gardner 10 Cameron Tragardh 14 Jonathan Bluitt 14 Jonathan Bluitt 14 Jonathan Statel	TOT-FG FG-FGA 6-13 2-3 3-6 2-12 * 4-8 1-3 0-0 1-3	3-PT FG-FGA 4-9 0-0 2-5 0-0 2-4 0-1 0-0 0-1	FT-FTA 2-2 0-0 0-0 9-10 9-10 2-2 0-0 1-2	REI 0F 1 2 0 1 1 0 0 0	BOUN DE 2 5 2 7 6 3 0	TOT 3 7 2 8 7 3 0 1 2	1 4 2 1 3 4 0	TP 18 4 8 13 19 4 0 3	A 4 0 2 0 8 0 0 1 0	TO 3 2 1 2 1 0 0 0	BLK 1 5 0 0 0 0	\$ 1 0 0 1 1 0 0 0 0	23 28 33 39 5 3 14
F Throw % 1st Half:  Oral Roberts 2-0 ## Player Name 11 Yrone Tiggs* 11 Yrone Tiggs* 12 Yrone Tiggs* 13 Lendrick Moore * 10 Josh Akinson* 10 Cameron Trapardi 14 Jonathan Bliny Charles 15 L Spencer-Gardner 10 Cameron Tagardi 14 Jonathan Bliny Charles 15 Matt Gastel 1 TEAM 1 Totals	T0T-F6 FG-FGA 6-13 2-3 3-6 2-12 4-8 1-3 0-0 1-3 2-3 2-151	3-PT FG-FGA 4-9 0-0 2-5 0-0 2-4 0-1 0-0 0-1 1-1	FT-FTA 2-2 0-0 0-0 9-10 9-10 2-2 0-0 1-2 2-2 25-28	REI 0F 1 2 0 1 1 0 0 0 1 4 10	BOUN DE 2 5 2 7 6 3 0 1 1 1 28	TOT 3 7 2 8 7 3 0 1 2 5 38	1 4 2 1 3 4 0 1 4	TP 18 4 8 13 19 4 0 3 7	A 4 0 2 0 8 0 0 1 0	TO 3 2 1 2 1 0 0 2 2 11	BLK 1 5 0 0 0 0 0 0 0 0 0 0 0	\$ 1 0 0 1 1 0 0 0 0 0 0 3	37 23 28 33 39 5 3 14 18
F Throw % 1st Half:  Oral Roberts 2-0 ## Player Name 01 Tyrone Tiggs* 21 Kendrick Moore * 03 Josh Alkinson* 44 Reggie Borges* 05 L. Spencer-Gardner 10 Cameron Tragardh 14 Jonathan Bluid 40 Ralph Charles 51 Matt Gastel TEAM Totals  TOTAL F6% 1st Half:	TOT-FG FG-FGA 6-13 2-3 3-6 2-12 * 4-8 1-3 0-0 1-3 2-3	3-PT FG-FGA 4-9 0-0 2-5 0-0 2-4 0-1 0-0 0-1 1-1	FT-FTA 2-2 0-0 0-0 9-10 9-10 2-2 0-0 1-2 2-2	REI 0F 1 2 0 1 1 0 0 0 1 4 10	BOUN DE 2 5 2 7 6 3 0 1 1 1 28	TOT 3 7 2 8 7 3 0 1 2 5 38 7 7.9%	1 4 2 1 3 4 0 1 4	TP 18 4 8 13 19 4 0 3 7	A 4 0 2 0 8 0 0 1 0 15 me:	TO 3 2 1 2 1 0 0 2	BLK 1 5 0 0 0 0 0 0 0 6	\$ 1 0 0 1 1 0 0 0 0 0 0 3	37 28 33 39 5 3 14 18 200



Kendrick Davis was the first newcomer to record game highs in scoring in his first two games as a Razorbacks since junior Jesse Pate in 1996. Davis had 13 points against Jackson State and 23 against Oral Roberts.

Officials: Maxwell, Poole, Pitts Technical fouls: Arkansas-None. Oral Roberts-None. Attendance: 8,837

Score by Periods	1st	2nd	Tota
Arkansas	32	32	64
Oral Roberts	37	39	76

#### No. 22 Tulsa 61, Arkansas 60 Bud Walton Arena // Nov. 30, 2002 Fayetteville, Ark. // 16,473 // ARSN TV

		TOT-FG	3-PT		RFI	SOUN	ıns							
## Plaver Na	mo	FG-FGA	FG-FGA	FT-FTA		DE	TOT	DE	TP	А	τn	BLK	s	MIN
01 Dante Swa		5-10	2-6	4-5	0	2	2	3	16	2	2	1	2	33
14 Jason Park		2-8	0-3	1-3	0	0	0	0	5	4	0	1	1	37
03 Antonio Re		7-12	2-3	1-4	1	0	1	2	17	3	4	0	0	35
33 Charlie Day		0-1	0-0	0-0	0	1	1	2	0	0	1	0	0	15
34 Kevin John		4-8	0-1	5-7	1	7	8	2	13	1	0	2	2	37
11 Jarius Gler		3-7	1-2	0-0	2	1	3	3	7	0	2	0	1	13
24 Seneca Co		0-1	0-0	0-0	0	0	0	0	0	0	0	0	0	2
32 Margus Le		1-2	0-1	1-2	2	4	6	0	3	0	1	0	0	23
50 Anthony P		0-0	0-0	0-0	0	2	2	2	0	0	0	0	0	5
TEAM			0.0	0.0	2	1	3	-				•		
Totals		22-49	5-16	12-21	8	18	26	14	61	10	10	4	6	200
TOTAL FG%				2nd Half							14.9			ADB
		4-9 44.4%		2nd Half							31.2		RE	BS
F Throw %	1st Half:	7-13 53.8	%	2nd Half	: 5-8	62.	5%		Gar	ne: l	57.1	%	8	
Arkansas '	4.0													
Arkansas	1-2	TOT-FG	3-PT		REI	BOUN	IDS							
## Plaver Nai	me	FG-FGA	FG-FGA	FT-FTA		DF.	TOT	PF	TP	Α	τn	BLK	s	MIN
11 Eric Fergus		4-13	3-7	3-4	0	1	1	4	14	2	1	0	n	30
12 Kendrick D		2-13	1-6	0-1	0	0	0	,	5	0	3	0	1	33
31 Alonzo I ar		3-6	0-0	2-4	1	3	4	3	8	1	1	0	0	24
33 Dionisio G		6-9	1-3	0-0	3	9	12	4	13	2	1	1	1	27
04 Carl Baker		2-5	0-2	0-1	3	3	6	1	4	2	1	0	i	25
01 Michael Jo		2-6	0-2	0-0	1	1	2	0	4	1	1	0	0	23
20 Rashard S		0-1	0-0	0-0	1	2	3	0	0	0	0	0	0	5
21 Blake Eddi		0-0	0-0	0-0	0	0	0	0	0	0	0	0	n	3
24 Jonathon I		5-6	1-2	1-2	4	2	6	2	12	0	1	0	1	15
50 Larry Satcl		0-1	0-0	0-0	3	1	4	3	0	n	3	1	'n	15
TFAM	iidii	0 1	0.0	0.0	2	1	3			٠			0	10
Totals		24-60	6-22	6-12	_	23	41	19	60	8	12	2	4	200
TOTAL FG%				2nd Half							40.0			ADB
		3-12 25.0		2nd Half							27.3		RE	BS
F Throw %	1st Half:	4-6 66.7%	•	2nd Half	: 2-	6 33.	.3%		Gar	ne: l	50.0	%	3	
Officials: Ton		V C:::	- ID C -	de11										
Technical fou														
Attendance: 1		WOIIG. AIREI	1303 140110											
	ods	1st	2nd	Total										
Score by Peri			26	61										
Score by Perio Tulsa Arkansas		35 31	29	60										

#### Troy St. 74, Arkansas 66 Bud Walton Arena // Dec. 3, 2002 Fayetteville, Ark. // 8,138 // ARSN TV

Troy St. 4	-1													
		TOT-FG	3-PT		REE	BOUN	IDS							
## Player Na	ame	FG-FGA	FG-FGA	FT-FTA	0F	DE	TOT	PF	TP	Α	T0	BLK	S	MI
01 Eddie Bak	er*	1-2	0-0	0-0	0	3	3	3	2	1	2	0	0	15
10 Greg Davi	is*	3-7	3-4	5-6	0	4	4	1	14	4	1	0	1	26
15 Ben Fletch	ner*	7-16	5-12	4-5	0	1	1	1	23	1	3	0	1	27
31 Rob Lewi	n*	3-6	0-0	2-3	0	3	3	4	8	1	2	0	0	24
32 Lacedrick	Pettway*	0-2	0-2	2-2	0	1	1	3	2	1	0	0	0	27
24 Jacob Haz	zouri	3-5	3-5	0-0	0	1	1	1	9	0	1	0	2	13
25 Marcus N	fillhouse	1-4	0-1	0-1	1	6	7	0	2	4	1	0	2	25
35 Lovell Cra	aig	2-3	0-0	0-0	0	2	2	2	4	0	0	0	0	16
40 Kendrick	Johnson	3-8	1-6	1-1	1	3	4	1	8	0	1	0	0	13
05 Herbert E	vans	1-1	0-0	0-0	0	2	2	2	2	2	2	0	0	14
TEAM					4	3	7							
Totals		24-54	12-30	14-18	6	29	35	18	74	14	13	0	6	20
TOTAL FG%				2nd Half							14.4			ADB
3-Pt. FG%		10-20 50.0		2nd Half							40.0		RE	BS
F Throw %	1st Half:	3-4 75.0%	•	2nd Half	: 11-	14 7	8.6%		Gan	ne: 1	77.8	%	2	
Arkansas	1-3	TOT-FG	3-PT		DE	BOUN	ine.							
## Plaver Na		FG-FGA		FT-FTA			TOT.	nr	TP	Α	т0	BLK	s	мі
1 Michael J		1-5	1-4	2-2	1	0	1	1	5	0	2	2	1	18
11 Eric Fergu		6-13	3-7	0-2	0	4	4	4	15	6	6	1	0	38
31 Alonzo I a		1-2	0-0	0-2	3	1	4	1	2	0	0	0	1	17
					2	5	7	2	12	2	3	0	n	27
33 Dionisio (		5-7	0-0	2-3	-	-		-		_	-	-	•	
4 Carl Bake		2-7	0-1	1-2	2	1	3	2	5	1	2	0	1	19
12 Kendrick		3-7	2-5	2-2	0		4	2	10	1	1	0	1	21
2 Wenbos N		0-0	0-0	0-0	0	0	0	0	0	0	1	0	0	1
20 Rashard S		0-1	0-0	0-2	0	0	0	0	0	0	0	0	0	6
21 Blake Edd		2-7	1-6	0-0	1	2	3	0	5	2	0	0	2	23
24 Jonathon		3-6	0-2	4-9	2	4	6	4	10	1	1	0	0	24
50 Larry Sato	chell	0-0	0-0	2-2	0	1	1	2	2	0	0	0	0	6
TEAM		23-55	7-25	13-25	11	3 25	3 36	18			16		6	201
		23-55	7-25	13-25	11	25	36	18	bb	13	16	3	ь	201
Totals														
Totals TOTAL FG%	1st Half:	11-28 39.3	3%	2nd Half	: 12-	27 4	4.4%		Gan	ne: 4	11.8	%	DE	ADB
		11-28 39.3 3-11 27.3		2nd Half							41.8°		DE RE	ADB BS

#### No. 20 Illinois 62, Arkansas 58 Alltel Arena // Dec. 7, 2002

	TOT-FG	3-PT		RE	BOUN	IDS							
## Player Name	FG-FGA	FG-FGA	FT-FTA	0F	DE	TOT	PF	TP	Α	T0	BLK	S	MIN
11 Dee Brown*	3-7	0-3	2-3	2	1	3	0	8	5	3	0	1	36
34 Brian Cook*	7-14	1-3	3-4	0	4	4	1	18	4	5	0	2	39
43 Roger Powell*	5-9	0-2	0-0	0	2	2	2	10	0	2	0	0	27
45 Nick Smith*	0-3	0-0	0-0	0	2	2	1	0	0	2	0	0	10
05 Deron Williams*	2-4	2-3	0-0	0	0	0	2	6	3	0	0	1	30
01 Aaron Spears	0-1	0-0	0-0	0	0	0	2	0	0	0	0	0	2
24 Sean Harrington	1-2	0-1	0-0	0	1	1	2	2	1	1	0	0	14
04 Luther Head	3-6	2-4	0-0	0	2	2	2	8	0	1	0	1	25
40 James Augustine	4-4	0-0	2-2	1	5	6	4	10	1	1	0	0	16
25 Jerrance Howard	0-0	0-0	0-0	0	0	0	0	0	0	0	0	0	1
TEAM				1		1							
Totals	25-50	5-16	7-9	4	17	21	14	62	14	15	0	5	200
			2nd Half	F 5-	6 83.	3%		Gar	ne: 7	77.8	%	1	
F Throw % 1st Half:	2-3 00.176	,	Ziiu iiai	. •									
			Ziiu iiui		2011	ine							
Arkansas 1-4	TOT-FG	3-PT		REI	BOUN		DE	TP		τn	RIK	•	MIN
Arkansas 1-4	TOT-FG FG-FGA	3-PT FG-FGA	FT-FTA	REI OF	DE	TOT		TP	A		BLK	S	MIN
Arkansas 1-4  ## Player Name  11 Eric Ferguson*	TOT-FG FG-FGA 4-12	3-PT FG-FGA 3-6	<b>FT-FTA</b> 0-0	REI OF	DE 4	TOT 4	3	11	2	9	0	2	30
Arkansas 1-4 ## Player Name 11 Eric Ferguson* 21 Blake Eddins*	TOT-FG FG-FGA 4-12 1-1	3-PT FG-FGA 3-6 0-0	<b>FT-FTA</b> 0-0 0-0	<b>REI OF</b> 0	<b>DE</b> 4 0	<b>TOT</b> 4 0	3	11	2		0	-	30 7
Arkansas 1-4  ## Player Name  11 Eric Ferguson*  21 Blake Eddins*  24 Jonathon Modica*	TOT-FG FG-FGA 4-12 1-1 4-5	3-PT FG-FGA 3-6 0-0 1-2	FT-FTA 0-0 0-0 2-2	<b>RE</b> I <b>OF</b> 0	<b>DE</b> 4 0 5	<b>TOT</b> 4 0 6	3 0 2	11 2 11	0	9 0	0 0	2 1 0	30 7 22
Arkansas 1-4  ## Player Name 11 Eric Ferguson* 21 Blake Eddins* 24 Jonathon Modica* 31 Alonzo Lane*	TOT-FG FG-FGA 4-12 1-1 4-5 0-0	3-PT FG-FGA 3-6 0-0 1-2 0-0	FT-FTA 0-0 0-0 2-2 0-1	<b>RE</b> I 0 0 0 1 0 0	<b>DE</b> 4 0 5	TOT 4 0 6	3 0 2 2	11 2 11 0	2 0 0	9 0 1 0	0 0 0 1	2 1 0	30 7 22 8
Arkansas 1-4  ## Player Name  11 Eric Ferguson*  21 Blake Eddins*  24 Jonathon Modica*	TOT-FG FG-FGA 4-12 1-1 4-5	3-PT FG-FGA 3-6 0-0 1-2	FT-FTA 0-0 0-0 2-2	<b>RE</b> I <b>OF</b> 0	<b>DE</b> 4 0 5	<b>TOT</b> 4 0 6	3 0 2	11 2 11	0	9 0	0 0	2 1 0	30 7 22
Arkansas 1-4  ## Player Name  11 Eric Ferguson*  21 Blake Eddins*  24 Jonathon Modica*  33 Dionisio Gomez*  01 Michael Jones	TOT-FG FG-FGA 4-12 1-1 4-5 0-0 6-12	3-PT FG-FGA 3-6 0-0 1-2 0-0 0-0	FT-FTA 0-0 0-0 2-2 0-1 3-4	0F 0 0 1 0 8	<b>DE</b> 4 0 5 0 3	TOT 4 0 6 0	3 0 2 2 3	11 2 11 0 15	2 0 0 0	9 0 1 0 4	0 0 0 1 2	2 1 0 0	30 7 22 8 37
Arkansas 1-4  ## Player Name 11 Eric Ferguson* 21 Blake Eddins* 24 Jonathon Modica* 31 Alonzo Lane* 33 Dionisio Gomez*	TOT-FG FG-FGA 4-12 1-1 4-5 0-0 6-12 1-3	3-PT FG-FGA 3-6 0-0 1-2 0-0 0-0 1-1	FT-FTA 0-0 0-0 2-2 0-1 3-4 0-0	REI 0F 0 1 0 8 0	DE 4 0 5 0 3	TOT 4 0 6 0 11 0	3 0 2 2 3	11 2 11 0 15 3	2 0 0 0 2	9 0 1 0 4	0 0 0 1 2	2 1 0 0 1	30 7 22 8 37 15
## Player Name 11 Eric Ferguson* 21 Blake Eddins* 24 Jonathon Modica* 31 Alonzo Lane* 33 Dionisio Gomez* 01 Michael Jones 12 Kendrick Davis	TOT-FG FG-FGA 4-12 1-1 4-5 0-0 6-12 1-3 4-11	3-PT FG-FGA 3-6 0-0 1-2 0-0 0-0 1-1 1-5	FT-FTA 0-0 0-0 2-2 0-1 3-4 0-0 5-6	REI OF 0 1 0 8 0	DE 4 0 5 0 3 0 3	TOT 4 0 6 0 11 0 4	3 0 2 2 3 2	11 2 11 0 15 3 14	2 0 0 0 2 1	9 0 1 0 4 1 2	0 0 0 1 2 0	2 1 0 0 1 0 2	30 7 22 8 37 15 37
Arkansas 1-4  ## Player Name 11 Eric Ferguson* 21 Blake Eddins* 24 Jonathon Modica* 31 Alonzo Lane* 33 Dionisio Gomez* 01 Michael Jones 12 Kendrick Davis 20 Rashard Sullivan 04 Carl Baker	TOT-FG FG-FGA 4-12 1-1 4-5 0-0 6-12 1-3 4-11 1-1	3-PT FG-FGA 3-6 0-0 1-2 0-0 0-0 1-1 1-5 0-0	FT-FTA 0-0 0-0 2-2 0-1 3-4 0-0 5-6 0-0	REI 0 0 0 1 0 8 0 1 3	DE 4 0 5 0 3 0 3	TOT 4 0 6 0 11 0 4 4 4	3 0 2 2 3 2 2 2	11 2 11 0 15 3 14 2	2 0 0 0 2 1 3	9 0 1 0 4 1 2	0 0 0 1 2 0 0	2 1 0 0 1 0 2	30 7 22 8 37 15 37 22
Arkansas 1-4  ## Player Name 11 Eric Ferguson* 21 Blake Eddins* 24 Jonathon Modica* 31 Alonzo Lane* 33 Dionisio Gomez* 01 Michael Jones 12 Kendrick Davis 20 Rashard Sullivan 04 Carl Baker	TOT-FG FG-FGA 4-12 1-1 4-5 0-0 6-12 1-3 4-11 1-1 0-5	3-PT FG-FGA 3-6 0-0 1-2 0-0 0-0 1-1 1-5 0-0	FT-FTA 0-0 0-0 2-2 0-1 3-4 0-0 5-6 0-0	REI 0 0 0 1 0 8 0 1 3 2	DE 4 0 5 0 3 0 3 1	TOT 4 0 6 0 11 0 4 4 5	3 0 2 2 3 2 2 2 0	11 2 11 0 15 3 14 2	2 0 0 2 1 3 0 2	9 0 1 0 4 1 2 3	0 0 0 1 2 0 0	2 1 0 0 1 0 2 0	30 7 22 8 37 15 37 22 21
Arkansas 1-4 ## Player Name 11 Enic Ferguson* 21 Blake Eddins* 24 Jonathon Modica* 31 Alonzo Lane* 33 Dionisio Gomez* 30 Michael Jones 12 Kendrick Davis 20 Rashard Sullivan 04 Carl Baker 50 Larry Satchell	TOT-FG FG-FGA 4-12 1-1 4-5 0-0 6-12 1-3 4-11 1-1 0-5	3-PT FG-FGA 3-6 0-0 1-2 0-0 0-0 1-1 1-5 0-0	FT-FTA 0-0 0-0 2-2 0-1 3-4 0-0 5-6 0-0	REI 0 0 0 1 0 8 0 1 3 2	DE 4 0 5 0 3 0 3 1 3	TOT 4 0 6 0 11 0 4 4 5 0	3 0 2 2 3 2 2 2 0	11 2 11 0 15 3 14 2	2 0 0 0 2 1 3 0 2	9 0 1 0 4 1 2 3	0 0 0 1 2 0 0 0	2 1 0 0 1 0 2 0	30 7 22 8 37 15 37 22 21
Arkansas 1-4  #P Player Name  11 Eric Ferguson*  21 Blake Eddins*  24 Jonathon Modica*  33 Dionisio Gomez*  30 Dionisio Gomez*  30 Michael Jones  12 Kendrick Davis  20 Rashard Sullivan  40 Carl Baker  50 Larry Satchell  TEAM  Totals  TOTAL F6% 1st Half:	TOT-FG FG-FGA 4-12 1-1 4-5 0-0 6-12 1-3 4-11 1-1 0-5 0-0 21-50	3-PT FG-FGA 3-6 0-0 1-2 0-0 0-0 1-1 1-5 0-0 0-1 0-0 6-15	FT-FTA 0-0 0-0 2-2 0-1 3-4 0-0 5-6 0-0 0-0 0-0 10-13	REI OF 0 0 1 0 8 0 1 3 2 0	DE 4 0 5 0 3 0 3 1 3 0 2 21	TOT 4 0 6 0 111 0 4 4 5 0 2 366	3 0 2 2 3 2 2 2 0	11 2 11 0 15 3 14 2 0 0	2 0 0 0 2 1 3 0 2 0	9 0 1 0 4 1 2 3 2 0	0 0 0 1 2 0 0 0 0 0	2 1 0 0 1 0 2 0 0 0 0	30 7 22 8 37 15 37 22 21 1
Arkansas 1-4  **Player Name 11 Eric Ferguson** 21 Blake Eddins** 21 Blake Eddins** 21 Jonathon Modica** 31 Alonzo Lane** 33 Dionisio Gomez** 01 Michael Jones 12 Kendrick Davis 04 Carl Baker 04 Carl Baker 05 Larry Satchell TEAM Totals 3-Pt. F6% 1st Half: 3-Pt. F6% 1st Half:	TOT-FG FG-FGA 4-12 1-1 4-5 0-0 6-12 1-3 4-11 1-1 0-5 0-0	3-PT FG-FGA 3-6 0-0 1-2 0-0 0-0 1-1 1-5 0-0 0-1 0-0 6-15	FT-FTA 0-0 0-0 2-2 0-1 3-4 0-0 5-6 0-0 0-0 0-0	REI OF 0 0 1 0 8 0 1 3 2 0 15: 12:	DE 4 0 5 0 3 0 3 1 3 0 2 21 28 4	TOT 4 0 6 0 111 0 4 4 5 0 2 36 2.9%	3 0 2 2 3 2 2 2 0	11 2 11 0 15 3 14 2 0 0 <b>58</b> <b>Gar</b>	2 0 0 0 2 1 3 0 2 0	9 0 1 0 4 1 2 3 2 0 22 12.0	0 0 0 1 2 0 0 0 0 0 0	2 1 0 0 1 0 2 0 0 0 0	30 7 22 8 37 15 37 22 21 1

Attendance: 9,756

Score by Periods	1st	2nd	Total
Illinois	28	34	62
Arkansas	24	34	58



Rashard Sullivan (above) had 10 points, Jonathon Modica 19, and Kendrick Davis and Eric Ferguson 16 each against Louisiana Tech, marking the first time four UA freshmen reached double-digits in the same game since Philip McKellar (23), Mario Credit (13), Ron Huery (12) and Cannon Whitby (10) did so against SMU on March 1, 1987.

#### Arkansas 72, Louisiana Tech 60 Bud Walton Arena // Dec. 10, 2002 Fayetteville, Ark. // 10,611 // ARSN TV

Louisiana	Tech	1-3
		-

## Player Name	FG-FGA	FG-FGA	FT-FTA	0F	DE	TOT	PF	TP	Α	T0	BLK	S	MIN
01 Lavelle Felton*	7-15	2-7	0-0	0	8	8	4	16	3	6	0	1	40
14 Michael Wilder *	0-6	0-4	2-2	0	1	1	0	2	1	3	0	1	17
24 Darrian Brown*	4-7	4-5	2-2	1	2	3	2	14	0	2	1	1	38
25 Zach Johnson *	1-5	0-0	2-4	3	3	6	5	4	0	1	1	0	17
34 Antonio Meeking*	5-10	0-0	8-11	4	5	9	1	18	3	3	1	2	40
10 Bruce Edwards	2-5	0-1	0-0	0	0	0	1	4	2	1	0	0	17
23 Corey Dean	1-1	0-0	0-0	0	3	3	1	2	0	2	0	1	10
35 Joe Sykes	0-1	0-0	0-0	0	0	0	2	0	0	2	0	0	14
04 Wayne Powell	0-0	0-0	0-0	0	0	0	0	0	0	0	0	0	7
TEAM				2	2	4							
Totals	20-50	6-17	14-19	10	24	34	16	60	9	20	3	6	200
	9-21 42.9 3-8 37.5%		2nd Hal 2nd Hal							40.0° 35.3°	-	DE RE	ADB BS
F Throw % 1st Half:	4-5 80.0%		2nd Hal	f: 10	-14 7	1.4%		Gar	ne:	73.7°	%	6	

#### Arkansas 2-4

	TOT-FG	3-P1		RE	BOUM	IDS							
## Player Name	FG-FGA	FG-FGA	FT-FTA	0F	DE	TOT	PF	TP	Α	T0	BLK	S	MIN
11 Eric Ferguson*	5-15	3-8	3-5	0	4	4	0	16	5	2	0	3	33
12 Kendrick Davis*	6-10	3-6	1-2	0	2	2	0	16	2	3	0	0	30
20 Rashard Sullivan*	5-6	0-0	0-0	0	2	2	4	10	1	3	1	1	30
24 Jonathon Modica*	7-11	2-4	3-6	2	1	3	1	19	0	0	0	0	26
33 Dionisio Gomez*	1-3	1-1	1-2	1	4	5	4	4	2	1	2	0	20
01 Michael Jones	0-2	0-2	0-0	0	0	0	0	0	0	0	0	0	7
21 Blake Eddins	0-2	0-1	0-0	1	0	1	0	0	0	0	0	1	8
31 Alonzo Lane	0-4	0-0	5-6	3	2	5	2	5	1	0	0	0	16
04 Carl Baker	0-3	0-1	0-0	2	4	6	0	0	2	2	0	0	23
50 Larry Satchell	1-2	0-0	0-0	0	1	1	4	2	0	2	0	0	7
TEAM				2	2	4							
Totals	25-58	9-23	13-21	11	22	33	15	72	13	13	3	5	200
	10-31 32.		2nd Hal							43.1			ADB
3-Pt. FG% 1st Half:	3-13 23.1	%	2nd Hal	f: 6-	10 6	1.%		Gar	ne: :	39.1	%	RE	BS

2nd Half: 6-11 54.5%

Technical fouls: Louisiana Tech-None. Arkansas-None. Attendance: 10,611

F Throw % 1st Half: 7-10 70.0%

Score by Periods	1st	2nd	Total
Louisiana Tech	25	35	60
Arkanoan	20	42	70

#### Arkansas 78, Sam Houston St. 67 Bud Walton Arena // Dec. 18, 2002 Fayetteville, Ark. // 9,368 // ARSN TV

	TOT-FG	3-PT		RE	BOU	IDS							
## Player Name	FG-FGA	FG-FGA	FT-FTA	0F	DE	TOT	PF	TP	Α	T0	BLK	S	MIN
10 Eddy Barlow*	3-7	1-4	2-3	0	1	1	1	9	3	3	0	0	23
20 Robert Shannon*	10-14	7-11	4-4	1	7	8	4	31	3	3	0	2	37
32 Felton Freeman*	3-6	2-4	0-0	1	3	4	3	8	0	0	1	1	33
33 Eddy Fobbs*	2-5	0-0	0-1	4	1	5	4	4	0	6	2	0	23
44 Donald Cole*	3-7	0-1	3-4	2	2	4	3	9	0	2	2	0	16
01 Mario Kinsey	1-6	0-2	0-0	0	2	2	0	2	2	3	1	1	23
14 Marcus Ebow	0-0	0-0	0-0	0	1	1	1	0	0	1	0	0	8
15 Sam Onwuchekwa	0-0	0-0	0-0	0	1	1	1	0	0	1	0	0	4
31 Chris Jordan	1-6	0-2	0-0	1	1	2	2	2	2	2	0	2	14
04 Jay Oliphant	1-4	0-0	0-2	0	0	0	3	2	1	3	0	0	15
50 Nick Christopher	0-0	0-0	0-0	0	0	0	0	0	0	0	0	0	4
TEAM					3	3							
Totals	24-55	10-24	9-14	9	22	31	22	67	11	24	6	6	200
TOTAL FG% 1st Half:	11-27 40.	7%	2nd Hal	f: 13	-28 4	6.4%		Gar	ne:	43.6	%	DE	ADB
3-Pt. FG% 1st Half:	1-7 14.3%		2nd Hal	f: 9-1	7 52	.9%		Gar	ne:	41.7	%	RE	BS
E Throw % 1et Half	4-7 57 1%		2nd Hal	f. 5.	7 71	4%		Cor	mo· i	64.3	٧.	3	

## Player Name	FG-FGA	FG-FGA	FT-FTA	0F	DE	TOT	PF	TP	Α	T0	BLK	S	MIN
11 Eric Ferguson*	4-9	1-4	2-4	2	2	4	4	11	5	4	0	4	33
12 Kendrick Davis*	3-12	0-3	7-8	0	3	3	1	13	3	3	0	0	33
20 Rashard Sullivan*	3-5	0-0	1-3	2	2	4	4	7	2	2	1	1	17
24 Jonathon Modica*	8-12	1-3	2-2	1	2	3	1	19	4	2	0	1	24
33 Dionisio Gomez*	4-11	0-1	3-5	5	3	8	4	11	0	2	1	0	23
01 Michael Jones	1-6	1-4	0-0	1	3	4	1	3	0	1	1	0	18
02 Wenbos Mukubu	1-3	0-1	0-1	1	1	2	0	2	0	0	0	1	4
21 Blake Eddins	2-2	2-2	0-2	1	1	2	1	6	1	1	0	1	12
31 Alonzo Lane	3-4	0-0	0-2	4	6	10	1	6	1	2	1	2	21
04 Carl Baker	0-1	0-0	0-1	1	3	4	0	0	1	1	2	0	15
TEAM				2		2							
Totals	29-65	5-18	15-28	20	26	46	17	78	17	19	6	10	200

2nd Half: 6-12 50.0%

Game: 53.6%

Officials: Rick Crawford, Bernard Clinton, Joe Lindsay Technical fouls: Sam Houston St.-None. Arkansas-None Attendance: 9,368

F Throw % 1st Half: 9-16 56.3%

Score by Periods	1st	2nd	Tota
Sam Houston St.	27	40	67
Arkansas	42	36	78

#### Arkansas 70, Southwest Texas St. 60 Bud Walton Arena // Dec. 21, 2002 Fayetteville, Ark. // 9,640 // ARSN TV

Southwest Texas	St. 5-2												
	TOT-FG	3-PT		REBOUNDS									
## Player Name	FG-FGA	FG-FGA	FT-FTA	0F	DE	TOT	PF	TP	Α	TO	BLK	S	MIN

15 Moses Aguko*	1-2	0-0	0-0	0	3	3	3	2	0	1	0	2	29
02 Roosevelt Brown*	0-3	0-1	0-0	0	1	1	1	0	1	0	0	0	16
23 Terry Conerway*	7-16	2-8	6-9	5	6	11	2	22	1	2	0	8	35
34 Jeremiah Coleman*	1-7	0-3	2-2	0	4	4	4	4	0	6	0	0	30
05 David Sykes*	7-9	1-2	4-6	1	2	3	5	19	0	3	0	1	29
01 Antwoine Blanchard	1-1	0-0	0-0	0	0	0	0	2	0	0	0	0	3
03 Brad Brickens	3-9	0-2	2-2	1	1	2	4	8	4	3	0	2	25
30 Nick Goellner	1-4	0-1	1-4	0	0	0	4	3	0	0	0	0	21
32 Brady Richeson	0-6	0-6	0-0	0	0	0	3	0	0	1	0	0	12
TEAM				4		4				1			
Totals	21-57	3-23	15-23	11	17	28	26	60	6	17	0	13	201
TOTAL FG% 1st Half:	8-19 42.1	%	2nd Hal	f: 13	-38 3	4.2%		Gai	ne:	36.8	%	DE	ADB
3-Pt. FG% 1st Half:	1-6 16.7%		2nd Hal	f: 2-	17 1	1.8%		Gar	ne:	13.0	%	RE	BS
F Throw % 1st Half:	6-8 75.0%	•	2nd Hal	f: 9-	15 60	.0%		Gai	ne:	65.2	%	9	
Arkansas 4-4													
	TOT-FG	3-PT		RE	BOUN	IDS							
## Player Name	FG-FGA	FG-FGA	FT-FTA	0F	DE	TOT	PF	TP	Α	T0	BLK	S	MII
11 Eric Ferguson*	3-15	1-9	7-8	1	4	5	4	14	7	6	0	2	34
12 Kendrick Davis*	7-16	4-9	4-5	1	3	4	1	22	1	2	0	0	36

## Player Name	FG-FGA	FG-FGA	FT-FTA	0F	DE	TOT	PF	TP	Α	T0	BLK	S	MIN
11 Eric Ferguson*	3-15	1-9	7-8	1	4	5	4	14	7	6	0	2	34
12 Kendrick Davis*	7-16	4-9	4-5	1	3	4	1	22	1	2	0	0	36
20 Rashard Sullivan*	1-2	0-0	1-2	1	3	4	1	3	1	3	0	1	18
24 Jonathon Modica*	4-5	0-1	0-0	0	0	0	3	8	0	2	0	0	11
33 Dionisio Gomez*	4-6	0-1	8-9	3	5	8	4	16	0	2	0	1	34
01 Michael Jones	0-3	0-3	1-2	0	2	2	0	1	1	0	0	0	8
02 Wenbos Mukubu	0-0	0-0	0-0	0	0	0	0	0	0	0	0	0	1
21 Blake Eddins	0-1	0-1	0-0	0	1	1	1	0	1	0	0	0	8
31 Alonzo Lane	0-1	0-0	2-5	1	3	4	4	2	2	1	1	0	19
04.0.10.1	4.0	0.1	0.0			0	0			0	0	4	0.4

TOTAL EG%	1et Half-	12-30 40.0%	2nd Half: 8-22 36.4%	Game: 38.5%	DEAD
3-Pt. FG%		5-17 29.4%	2nd Half: 0-8 0.0%	Game: 20.0%	REBS
F Throw %	1st Half:	7-9 77.8%	2nd Half: 18-24 75.0%	Game: 75.8%	6

20-52 5-25 25-33 14 27 41 21 70 14 18 3 5 200

Attendance: 9,640

Score by Periods	1st	2nd	Total
Southwest Texas St.	23	37	60
Arkansas	36	34	70

TEAM

#### Arkansas 75, Centenary 51 Bud Walton Arena // Dec. 28, 2002 Fayetteville, Ark. // 11,738 // ARSN TV

REBOUNDS

TOT-FG 3-PT REBOUNDS
FG-FGA FG-FGA FT-FTA OF DE TOT PF TP A TO BLK S MIN

TOT-FG 3-PT

TOT-TO 0-TT HEDOUNDS													
## Player Name	FG-FGA	FG-FGA	FT-FTA	0F	DE	TOT	PF	TP	Α	T0	BLK	S	MIN
01 Andrew Wisniewski*	7-20	1-4	5-7	0	2	2	2	20	3	4	0	4	36
10 Aaron Moseley*	1-5	0-0	4-4	1	3	4	0	6	0	2	0	3	23
02 Shawn Davis*	1-7	0-0	3-4	1	3	4	3	5	0	2	0	0	28
03 Josh Thibodeaux*	2-13	2-9	0-0	1	1	2	0	6	0	0	0	0	23
04 Michael Gale*	5-12	0-0	2-4	5	0	5	2	12	0	1	0	1	33
21 Chad Maclies	0-0	0-0	0-0	1	0	1	1	0	1	2	1	1	14
33 Paul Buettner	0-0	0-0	0-0	0	0	0	0	0	0	0	0	0	1
42 Ronald Mickel	0-2	0-0	0-0	1	1	2	5	0	0	2	1	0	19
05 Rickey Evans	1-4	0-1	0-0	3	2	5	2	2	3	0	0	0	23
TEAM				5		5	1						
Totals	17-63	3-14	14-19	18	12	30	16	51	7	13	2	9	200
TOTAL FG% 1st Half:	7-31 22.69	V <sub>0</sub>	2nd Half	f: 10	-32 3	1.3%		Gar	ne:	27.0	%	DE	ADB
3-Pt. FG% 1st Half:	1-7 14.3%		2nd Half	f: 2-	7 28.	6%		Gar	ne:	21.4	%	RE	BS
F Throw % 1st Half: 4	4-5 80.0%		2nd Half	f: 10	147	1.4%		Gar	ne:	73.7	%	5	

#### ## Player Name

	3-Pt. FG% 1st Half:	15-25 60 1-5 20.09 2-4 50.09	%	2nd Ha 2nd Ha 2nd Ha	lf: 4-	10 4	0.0%		Gar	ne:	58.2 33.3 46.2	%		ADB BS
I	Totals	32-55	5-15	6-13	13	27	40	15	75	15	18	6	7	200
١	TEAM				1	1	2							
١	43 Jamar Blackmon	0-0	0-0	0-0	1	0	1	0	0	0	0	0	0	3
l	04 Carl Baker	1-2	1-1	0-0	1	3	4	2	3	2	3	1	1	22
l	31 Alonzo Lane	5-5	0-0	3-6	1	2	3	2	13	0	0	1	0	18
١	21 Blake Eddins	1-3	0-2	0-0	1	2	3	0	2	0	0	0	0	5
l	02 Wenbos Mukubu	1-2	0-0	0-0	1	0	1	0	2	0	0	0	1	3
l	15 Brandan Hudspeth	0-2	0-2	0-0	0	2	2	0	0	0	1	0	0	3
١	01 Michael Jones	0-2	0-1	0-0	0	0	0	1	0	0	1	0	0	11
١	33 Dionisio Gomez*	5-9	0-0	0-2	3	8	11	1	10	1	1	1	1	29
l	24 Jonathon Modica*	7-11	1-2	0-0	3	1	4	1	15	1	3	0	1	28
l	20 Rashard Sullivan*	3-4	0-0	0-0	1	4	5	3	6	3	2	3	0	19
l	12 Kendrick Davis*	4-5	1-1	2-3	0	2	2	1	11	3	2	0	0	30
ı	11 Eric Ferguson*	5-10	2-6	1-2	0	2	2	4	13	5	5	0	3	29

Officials: Olandis Poole, Bert Smith, Tim Clougherty Technical fouls: Centenary-BENCH. Arkansas-None Attendance: 11,738

Score by Periods	1st	2nd	Tota
Centenary	19	32	51
Arkansas	33	42	75

#### Oklahoma St. 71, Arkansas 45 Gallagher-Iba Arena // Dec. 28, 2002 Stillwater, Okla. // 13,611 // CSN TV

	TOT-FG	3-PT		RE	BOUN	IDS							
## Player Name	FG-FGA	FG-FGA	FT-FTA	0F	DE	TOT	PF	TP	Α	T0	BLK	S	MIN
11 Eric Ferguson*	3-9	0-5	2-3	0	4	4	3	8	1	6	0	0	33
12 Kendrick Davis*	0-7	0-3	2-2	1	0	1	1	2	2	2	0	0	21
20 Rashard Sullivan*	1-2	0-0	1-2	0	2	2	5	3	0	2	0	0	15
24 Jonathon Modica*	3-7	1-3	2-2	1	1	2	2	9	2	4	0	2	32
33 Dionisio Gomez*	4-7	0-0	1-3	3	4	7	5	9	1	2	1	1	27
01 Michael Jones	0-3	0-1	0-1	1	2	3	2	0	0	2	1	0	11
02 Wenbos Mukubu	2-5	0-1	0-0	0	1	1	2	4	0	1	0	1	16
21 Blake Eddins	0-0	0-0	0-0	0	1	1	1	0	0	0	0	0	3
31 Alonzo Lane	4-9	0-0	2-5	4	1	5	0	10	1	2	1	0	25
04 Carl Baker	0-3	0-0	0-0	3	0	3	1	0	0	1	0	1	13
43 Jamar Blackmon	0-0	0-0	0-0	0	0	0	1	0	0	0	0	0	4
TEAM				3	1	4							
Totals	17-52	1-13	10-18	16	17	33	23	45	7	22	3	5	200

2nd Half: 0-5 0.0% 2nd Half: 9-15 60.0%

#### Oklahoma St. 9-1

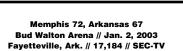
3-Pt. FG% 1st Half: 1-8 12.5% F Throw % 1st Half: 1-3 33.3%

oniunoniu ou o i													
	TOT-FG 3-PT				BOUN	IDS							
## Player Name	FG-FGA	FG-FGA	FT-FTA	0F	DE	TOT	PF	TP	Α	T0	BLK	S	MIN
23 Ivan McFarlin*	4-5	0-0	3-6	3	4	7	4	11	1	3	0	1	23
24 Tony Allen*	6-9	0-0	2-5	2	4	6	2	14	3	5	0	4	35
34 Melvin Sanders*	3-9	0-4	2-5	2	7	9	2	8	2	3	1	2	32
40 Andre Williams*	2-4	0-0	2-4	1	2	3	5	6	1	0	2	0	23
05 Victor Williams*	8-13	4-6	2-4	0	1	1	0	22	3	1	0	4	31
15 Scott Blakemore	0-0	0-0	0-0	0	0	0	0	0	0	0	0	0	1
02 Onye Ibekwe	1-1	0-0	0-0	1	1	2	2	2	0	1	0	0	7
25 J. Weatherspoon	1-2	0-0	0-2	0	0	0	0	2	1	1	0	0	8
30 Cheyne Gadson	1-1	0-0	0-0	0	1	1	1	2	4	0	0	0	13
33 Jason Miller	0-2	0-0	1-2	1	3	4	3	1	1	0	1	0	23
04 Frans Steyn	1-1	0-0	1-2	0	1	1	3	3	0	0	0	1	3
44 Jeff Johnson	0-1	0-0	0-0	0	0	0	0	0	0	0	0	0	1
TEAM													
Totals	27-48	4-10	13-30	10	24	34	22	71	16	14	4	12	200
TOTAL FG% 1st Half:	14-27 51.9	9%	2nd Hali	f: 13	-21 6	1.9%		Gar	ne:	56.2	%	DE	ADB
3-Pt. FG% 1st Half:	2-6 33.3%	•	2nd Hali	f: 2-	4 50.	0%		Gar	ne: 4	40.0	%	RE	BS
F Throw % 1st Half:	4-11 36.4	%	2nd Hali	f: 9-1	9 47	.4%		Gar	ne: 4	43.3	%	11	

Officials: Mike Thibodeaux, Kerry Sitton, Tom Eades Technical fouls: Arkansas-None. Oklahoma St.-None Attendance: 13,611

Score by Periods	1st	2nd	Total
Arkansas	18	27	45
Oklahama Ct	9.4	97	71





memphis o-z													
	TOT-FG	3-PT		RE	BOUN	IDS							
## Player Name	FG-FGA	FG-FGA	FT-FTA	0F	DE	TOT	PF	TP	Α	T0	BLK	S	MIN
10 Rodney Carney*	4-5	3-4	0-0	0	1	1	1	11	2	1	3	1	19
12 Billy Richmond*	5-10	0-0	6-12	1	5	6	2	16	1	3	0	1	32
20 John Grice*	2-8	1-5	2-2	4	3	7	1	7	2	3	1	1	35
23 Anthony Rice*	3-8	2-4	1-2	0	5	5	1	9	1	2	1	0	35
04 Chris Massie*	3-7	0-0	3-3	3	4	7	5	9	1	3	0	0	25
00 Clyde Wade	0-2	0-0	0-0	0	0	0	0	0	2	0	0	0	9
1 Antonio Burks	2-3	0-0	2-2	0	1	1	0	6	2	2	1	0	21
11 Duane Erwin	0-0	0-0	2-4	0	2	2	1	2	0	0	0	1	7
30 Earl Barron	4-7	0-0	4-5	4	1	5	4	12	0	1	0	0	17
TEAM				2	1	3							
Totals	23-50	6-13	20-30	14	23	37	15	72	11	15	6	4	200

TOTAL FG%	1st Half:	10-29 34.5%	2nd Half: 13-2	1 61.9%	Game: 46.0%	DEADB
3-Pt. FG%	1st Half:	3-7 42.9%	2nd Half: 3-6	50.0%	Game: 46.2%	REBS
F Throw %	1st Half:	3-4 75.0%	2nd Half: 17-2	6 65.4%	Game: 66.7%	5

Arkansas 5-6													
	TOT-FG	3-PT		REI	30U	IDS							
## Player Name	FG-FGA	FG-FGA	FT-FTA	0F	DE	TOT	PF	TP	Α	TO	BLK	S	MIN
11 Eric Ferguson*	6-12	1-3	1-3	0	1	1	2	14	2	2	0	4	36
24 Jonathon Modica*	3-7	0-2	3-4	2	3	5	4	9	1	2	1	1	33
31 Alonzo Lane*	1-3	0-0	5-6	0	1	1	5	7	0	1	0	0	19
33 Dionisio Gomez*	1-3	0-0	0-2	1	3	4	4	2	2	4	0	3	21
04 Carl Baker*	3-5	1-1	5-5	1	5	6	3	12	1	1	1	0	34
01 Michael Jones	7-10	4-6	0-0	0	3	3	0	18	0	1	0	0	25
12 Kendrick Davis	2-7	1-3	0-0	0	0	0	2	5	1	0	0	1	11
02 Wenbos Mukubu	0-0	0-0	0-0	0	1	1	1	0	0	1	0	0	4
20 Rashard Sullivan	0-0	0-0	0-0	0	0	0	1	0	0	1	0	1	5
50 Larry Satchell	0-0	0-0	0-0	0	0	0	3	0	1	0	0	0	12
TEAM				1		1							
Totals	23-47	7-15	14-20	5	17	22	25	67	8	13	2	10	200
TOTAL FG% 1st Half:	11-26 42.3	3%	2nd Hal	f: 12-	21 5	7.1%		Gar	ne:	48.9	%	DE	ADB
3-Pt. FG% 1st Half:	2-7 28.6%		2nd Hal	f: 5-	8 62.	5%		Gar	ne:	46.7°	%	RE	BS
F Throw % 1st Half:	3-4 75.0%		2nd Hal	f: 11-	16 6	8.8%		Gar	ne:	70.0°	%	3	

Officials: Andre Pattillo, Tom Eades, Mike Thibodeaux Technical fouls: Memphis-None. Arkansas-None. Attendance: 17,184

Score by Periods	1st	2nd	Total
Memphis	26	46	72
Arkansas	27	40	67

#### No. 4 Alabama 61, Arkansas 51 Coleman Coliseum // Jan. 8, 2003 Tuscaloosa, Ala. // 12,088

Arkansas 5-7, 0-1													
	TOT-FG	3-PT		RE	BOUN	IDS							
## Player Name	FG-FGA	FG-FGA	FT-FTA	0F	DE	TOT	PF	TP	Α	TO	BLK	S	MIN
11 Eric Ferguson*	1-6	0-3	0-0	0	3	3	1	2	2	3	0	0	28
24 Jonathon Modica*	4-7	1-3	1-2	2	2	4	2	10	0	4	0	3	25
31 Alonzo Lane*	1-5	0-0	1-2	0	1	1	2	3	1	1	0	0	14
33 Dionisio Gomez*	4-7	0-1	2-6	1	5	6	4	10	1	1	2	3	27
04 Carl Baker*	3-6	1-2	0-0	1	4	5	0	7	1	2	1	1	36
01 Michael Jones	0-5	0-2	3-4	2	6	8	3	3	1	0	1	0	29
12 Kendrick Davis	3-7	3-5	4-6	0	0	0	1	13	0	1	0	0	18
02 Wenbos Mukubu	1-3	0-0	1-2	1	0	1	3	3	1	3	0	0	9
20 Rashard Sullivan	0-1	0-0	0-0	0	1	1	0	0	0	1	0	0	5
21 Blake Eddins	0-1	0-1	0-0	0	0	0	1	0	0	0	0	0	3
50 Larry Satchell	0-0	0-0	0-0	0	0	0	4	0	0	1	1	0	6
TEAM				3	3	6							
Totals	17-48	5-17	12-22	10	25	35	21	51	7	17	5	7	200
TOTAL FG% 1st Half:			2nd Hal							35.4°			ADB
3-Pt. FG% 1st Half:			2nd Hal							29.4°	-	RE	BS
F Throw % 1st Half:	3-4 75.0%		2nd Hal	f: 9-1	8 50	.0%		Gar	ne:	54.5°	%	4	

	TOT-FG	3-PT		REI	30U	IDS							
## Player Name	FG-FGA	FG-FGA	FT-FTA	0F	DE	TOT	PF	TP	Α	T0	BLK	S	MIN
14 Terrance Meade*	0-1	0-1	0-0	1	0	1	0	0	0	1	0	1	3
02 Emmett Thomas*	3-7	2-4	1-2	1	2	3	2	9	1	2	0	0	20
25 Maurice Williams*	3-7	2-4	0-0	2	4	6	2	8	2	3	0	2	33
35 Erwin Dudley*	4-9	0-0	3-3	5	9	14	3	11	0	2	1	0	37
42 Kenny Walker*	2-9	0-0	2-2	0	3	3	3	6	3	2	3	0	32
01 Chuck Davis	0-0	0-0	2-2	0	0	0	1	2	0	0	0	0	11
03 Kennedy Winston	1-3	0-1	4-6	0	2	2	4	6	2	2	0	1	12
05 Earnest Shelton	2-5	0-3	1-3	0	2	2	2	5	1	1	0	2	20
50 Antoine Pettway	4-9	4-7	2-2	1	4	5	2	14	2	1	0	1	32
TEAM					1	1							
Totals	19-50	8-20	15-20	10	27	37	19	61	11	14	4	7	200
TOTAL FG% 1st Half:	8-25 32.0	%	2nd Hal	f: 11-	25 4	4.0%		Gar	ne: :	38.0	%	DE	ADB
3-Pt. FG% 1st Half:	3-9 33.3%		2nd Hal	f: 5-	11 4	5.5%		Gar	ne:	40.0	%	RE	BS
F Throw % 1st Half:	6-8 75.0%		2nd Hal	f: 9-1	2 75	.0%		Gar	ne: '	75.0	%	1	

Officials: Ted Valentine, J.B. Caldwell, Doug Sirmons Technical fouls: Arkansas-None. Alabama-None.

Score by Periods	1st	2nd	Total
Arkansas	17	34	51
Alabama	25	36	61

#### Auburn 52, Arkansas 37 Bud Walton Arena // Jan. 11, 2003 Fayetteville, Ark. // 18,473

	TOT-FG	3-PT		REI	BOUN	IDS							
## Player Name	FG-FGA	FG-FGA	FT-FTA	0F	DE	TOT	PF	TP	Α	T0	BLK	S	М
11 Derrick Bird*	4-9	2-5	1-3	1	2	3	2	11	0	1	0	1	31
22 Lewis Monroe*	0-4	0-1	2-2	1	4	5	1	2	0	3	0	1	30
03 Marquis Daniels*	3-7	1-3	3-5	2	3	5	1	10	2	7	2	2	34
34 Kyle Davis*	4-8	0-0	0-1	0	5	5	4	8	0	2	2	3	21
04 Marco Killingsworth*	3-6	0-1	2-2	3	6	9	4	8	2	5	0	0	29
10 Troy Gaines	0-0	0-0	0-0	0	0	0	0	0	0	0	0	0	2
13 Brandon Robinson	4-8	0-0	0-1	3	0	3	2	8	1	2	0	1	20
24 Nathan Watson	0-3	0-2	3-4	1	2	3	1	3	2	2	0	2	23
32 Rodney Tucker	1-3	0-0	0-0	1	1	2	0	2	0	0	0	0	3
55 Chris Lollar	0-0	0-0	0-0	0	2	2	0	0	0	1	0	1	7
TEAM				1		1							
Totals	19-48	3-12	11-18	13	25	38	15	52	7	23	4	11	20
TOTAL FG% 1st Half: 9	9-24 37.59	Y <sub>0</sub>	2nd Half	f: 10-	-24 4	1.7%		Gar	ne:	39.6°	%	DE	ADI
3-Pt. FG% 1st Half: 1			2nd Half							25.0°		RE	
F Throw % 1st Half: 2			2nd Half							61.19		5	-
Arkansas 5-8, 0-2													
	TOT-FG	3-PT		KE	BOUN								
## Player Name	FG-FGA	FG-FGA	FT-FTA	OF	DE	TOT	PF	TP	Α	TO	BLK	S	
	FG-FGA 5-11	FG-FGA 1-4		<b>OF</b>	DE 3	TOT 3	PF 5	TP 11	A 1	T0	BLK 0	<b>S</b>	
12 Kendrick Davis*			<b>FT-FTA</b> 0-0 0-0									-	
12 Kendrick Davis* 02 Wenbos Mukubu*	5-11 0-0	1-4 0-0	0-0 0-0	0	3	3	5	11	1	2	0	0	
12 Kendrick Davis* 02 Wenbos Mukubu* 31 Alonzo Lane*	5-11 0-0 1-2	1-4 0-0 0-0	0-0 0-0 0-0	0 0 2	3 0 2	3 0 4	5 0 4	11 0 2	1 0 0	2 0 0	0 0 1	0 0 2	28 4 17
12 Kendrick Davis* 02 Wenbos Mukubu* 31 Alonzo Lane* 33 Dionisio Gomez*	5-11 0-0 1-2 3-7	1-4 0-0 0-0 0-0	0-0 0-0 0-0 1-2	0 0 2 2	3 0 2 3	3 0 4 5	5 0 4 4	11 0 2 7	1 0 0 2	2 0 0 3	0 0 1 1	0 0 2 2	28 4 17 28
12 Kendrick Davis* 02 Wenbos Mukubu* 03 Alonzo Lane* 03 Dionisio Gomez* 04 Carl Baker*	5-11 0-0 1-2 3-7 2-8	1-4 0-0 0-0 0-1 0-2	0-0 0-0 0-0 1-2 0-0	0 0 2 2 1	3 0 2 3	3 0 4 5	5 0 4 4	11 0 2 7 4	1 0 0 2 0	2 0 0 3 4	0 0 1 1	0 0 2 2 2	28 4 17 28 35
12 Kendrick Davis* 02 Wenbos Mukubu* 03 Alonzo Lane* 03 Dionisio Gomez* 04 Carl Baker* 01 Michael Jones	5-11 0-0 1-2 3-7 2-8 1-7	1-4 0-0 0-0 0-1 0-2 1-5	0-0 0-0 0-0 1-2 0-0 0-0	0 0 2 2 1	3 0 2 3 1	3 0 4 5 2	5 0 4 4 1	11 0 2 7 4 3	1 0 0 2 0	2 0 0 3 4 1	0 0 1 1 2	0 0 2 2 2	28 4 17 28 35
12 Kendrick Davis* 02 Wenbos Mukubu* 03 Alonzo Lane* 03 Dionisio Gomez* 04 Carl Baker* 01 Michael Jones 11 Eric Ferguson	5-11 0-0 1-2 3-7 2-8 1-7 2-9	1-4 0-0 0-0 0-1 0-2 1-5 0-5	0-0 0-0 0-0 1-2 0-0 0-0 0-2	0 0 2 2 1 0	3 0 2 3 1 1	3 0 4 5 2 1 3	5 0 4 4 1 1	11 0 2 7 4 3 4	1 0 0 2 0 0 4	2 0 0 3 4 1	0 0 1 1 2 0	0 0 2 2 2 0 3	28 4 17 28 35 16 34
12 Kendrick Davis* 02 Wenbos Mukubu* 03 Alonzo Lane* 03 Dionisio Gomez* 04 Carl Baker* 11 Michael Jones 11 Eric Ferguson 02 Rashard Sullivan	5-11 0-0 1-2 3-7 2-8 1-7 2-9 0-1	1-4 0-0 0-0 0-1 0-2 1-5 0-5 0-0	0-0 0-0 0-0 1-2 0-0 0-0 0-2	0 0 2 2 1 0 1	3 0 2 3 1 1 2 2	3 0 4 5 2 1 3	5 0 4 4 1 1 1	11 0 2 7 4 3 4 0	1 0 0 2 0 0 4 1	2 0 0 3 4 1 7 2	0 0 1 1 2 0 0	0 0 2 2 2 0 3	28 4 17 28 35 16 34
12 Kendrick Davis* 02 Wenbos Mukubu* 31 Alonzo Lane* 33 Dionisio Gomez* 04 Carl Baker* 10 Michael Jones 11 Eric Ferguson 20 Rashard Sullivan 21 Blake Eddins	5-11 0-0 1-2 3-7 2-8 1-7 2-9 0-1	1-4 0-0 0-0 0-1 0-2 1-5 0-5 0-0	0-0 0-0 0-0 1-2 0-0 0-0 0-2 0-0 0-0	0 0 2 2 1 0 1	3 0 2 3 1 1 2 2	3 0 4 5 2 1 3 2	5 0 4 4 1 1 1 1	11 0 2 7 4 3 4 0	1 0 0 2 0 0 4 1	2 0 0 3 4 1 7 2	0 0 1 1 2 0 0 0	0 0 2 2 2 0 3 0	28 4 17 28 35 16 34 11 2
12 Kendrick Davis* 02 Wenbos Mukubu* 03 Alonzo Lane* 03 Dionisio Gomez* 04 Carl Baker* 01 Michael Jones 11 Eric Ferguson 20 Rashard Sullivan 21 Blake Eddins 24 Jonathon Modica	5-11 0-0 1-2 3-7 2-8 1-7 2-9 0-1 0-1 3-7	1-4 0-0 0-0 0-1 0-2 1-5 0-5 0-0 0-1	0-0 0-0 0-0 1-2 0-0 0-0 0-2 0-0 0-0 0-0	0 0 2 2 1 0 1 0	3 0 2 3 1 1 2 2 0	3 0 4 5 2 1 3 2 1 4	5 0 4 4 1 1 1 1 1 4	11 0 2 7 4 3 4 0 0 6	1 0 0 2 0 0 4 1 0	2 0 0 3 4 1 7 2 0 4	0 0 1 1 2 0 0 0	0 0 2 2 2 0 3 0 0	28 4 17 28 35 16 34 11 2
12 Kendrick Davis* 22 Wenbos Mukubu* 31 Alonzo Lane* 33 Dionisio Gomez* 04 Carl Baker* 01 Michael Jones 11 Eric Ferguson 20 Rashard Sullivan 21 Blake Eddins 21 Jonathon Modica 50 Larry Satchell	5-11 0-0 1-2 3-7 2-8 1-7 2-9 0-1	1-4 0-0 0-0 0-1 0-2 1-5 0-5 0-0	0-0 0-0 0-0 1-2 0-0 0-0 0-2 0-0 0-0	0 0 2 2 1 0 1 0 1 2	3 0 2 3 1 1 2 2 0 2	3 0 4 5 2 1 3 2 1 4	5 0 4 4 1 1 1 1	11 0 2 7 4 3 4 0	1 0 0 2 0 0 4 1	2 0 0 3 4 1 7 2	0 0 1 1 2 0 0 0	0 0 2 2 2 0 3 0	28 4 17 28 35 16 34 11
12 Kendrick Davis* 12 Wenbos Mukubu* 13 Aloroz Lane* 13 Dionisio Gomez* 14 Carl Baker* 10 Michael Jones 11 Eric Ferguson 12 Rashard Sullivan 12 Blake Eddins 14 Jonathon Modica	5-11 0-0 1-2 3-7 2-8 1-7 2-9 0-1 0-1 3-7	1-4 0-0 0-0 0-1 0-2 1-5 0-5 0-0 0-1	0-0 0-0 0-0 1-2 0-0 0-0 0-2 0-0 0-0 0-0	0 0 2 2 1 0 1 0 1 2 0 3	3 0 2 3 1 1 2 2 0	3 0 4 5 2 1 3 2 1 4	5 0 4 4 1 1 1 1 1 4 2	11 0 2 7 4 3 4 0 0 6	1 0 0 2 0 0 4 1 0 0	2 0 0 3 4 1 7 2 0 4	0 0 1 1 2 0 0 0 0	0 0 2 2 2 0 3 0 0	28 4 17 28 35 16 34 11 2
12 Kendrick Davis* 22 Wenbos Mukubu* 31 Alonzo Lane* 33 Dionisio Gomez* 34 Carl Baker* 11 Michael Jones 11 Eric Ferguson 20 Rashard Sullivan 21 Blake Eddins 24 Jonathon Modica 50 Larry Satchell TEAM Totals	5-11 0-0 1-2 3-7 2-8 1-7 2-9 0-1 0-1 3-7 0-0	1-4 0-0 0-0 0-1 0-2 1-5 0-5 0-0 0-1 0-2 0-0	0-0 0-0 0-0 1-2 0-0 0-0 0-2 0-0 0-0 0-1 0-0	0 0 2 2 1 0 1 0 1 2 0 3 12	3 0 2 3 1 1 2 2 0 2 1 2 1 2	3 0 4 5 2 1 3 2 1 4 1 5 <b>3</b> 2 1 4 5 <b>3</b>	5 0 4 4 1 1 1 1 1 4 2	11 0 2 7 4 3 4 0 0 6 0	1 0 0 2 0 0 4 1 0 0	2 0 0 3 4 1 7 2 0 4 1	0 0 1 1 2 0 0 0 0 0	0 0 2 2 2 2 0 3 0 0 0	28 4 17 28 35 16 34 11 2 19 6
12 Kendrick Davis* 22 Wenbos Mukubu* 31 Alonzo Lane* 33 Dionisio Gomez* 34 Gart Baker* 31 Dionisio Gomez* 34 Gart Baker* 31 Eric Ferguson 20 Rashard Sullivan 21 Blake Eddins 24 Jonathon Modica 30 Larry Satchell TEAM Totals  TOTAL F6% 1st Hall: 1	5-11 0-0 1-2 3-7 2-8 1-7 2-9 0-1 0-1 3-7 0-0 17-53	1-4 0-0 0-0 0-1 0-2 1-5 0-5 0-0 0-1 0-2 0-0	0-0 0-0 0-0 1-2 0-0 0-0 0-2 0-0 0-0 0-1 0-0	0 0 2 2 1 0 1 0 1 2 0 3 12	3 0 2 3 1 1 2 2 0 2 1 2 19	3 0 4 5 2 1 3 2 1 4 1 5 3 2 1 4 1 5 3	5 0 4 4 1 1 1 1 1 4 2	11 0 2 7 4 3 4 0 0 6 0	1 0 0 2 0 0 4 1 0 0 0 8 me:	2 0 0 3 4 1 7 2 0 4 1 1	0 0 1 1 1 2 0 0 0 0 0 0 1	0 0 2 2 2 2 0 3 0 0 0 0	28 4 17 28 35 16 34 11 2 19 6
	5-11 0-0 1-2 3-7 2-8 1-7 2-9 0-1 0-1 3-7 0-0 17-53	1-4 0-0 0-0 0-1 0-2 1-5 0-5 0-0 0-1 0-2 0-0	0-0 0-0 0-0 1-2 0-0 0-0 0-2 0-0 0-0 0-1 0-0	0 0 2 2 1 0 1 0 1 2 0 3 12 f: 7-2	3 0 2 3 1 1 2 2 0 2 1 2 1 2 1 2 1 2	3 0 4 5 2 1 3 2 1 4 1 5 3 2 1 4 1 5 3 1 5 3 1 1 1 5 1 1 1 1 1 1 1 1 1 1	5 0 4 4 1 1 1 1 1 4 2	111 0 2 7 4 3 4 0 0 6 0 6 0	1 0 0 2 0 0 4 1 0 0 0 8 me:	2 0 0 3 4 1 7 2 0 4 1	0 0 1 1 1 2 0 0 0 0 0 0 1	0 0 2 2 2 2 0 3 0 0 0	28 4 17 28 35 16 34 11 2 19 6

Technical fouls: Auburn-None. Arkansas-None. Attendance: 18,473

Score by Periods	1st	2nd	Total
Auburn	21	31	52
Arkansas	22	15	37

Officials: Doug Shows, J.B. Caldwell, Carlos Reyes Technical fouls: Georgia-Jarvis Hayes. Arkansas-BENCH.

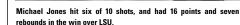
1st 33 15

Attendance: 17.766

Score by Periods Georgia Arkansas

#### No. 20 Georgia 81, Arkansas 64 Bud Walton Arena // Jan. 18, 2003 Fayetteville, Ark. // 17,766 // SEC-TV

	TOT-FG	3-PT		RE	BOUN	IDS							
## Player Name	FG-FGA	FG-FGA	FT-FTA	0F	DE		PF	TP	Α	T0	BLK	S	N
24 Jarvis Hayes*	6-6	2-2	1-1	2	0	2	4	15	1	2	1	2	2
03 Rashad Wright*	3-7	0-1	0-2	0	3	3	1	6	7	0	0	1	2
05 Ezra Williams*	7-13	3-6	2-2	1	2	3	2	19	1	0	1	5	2
50 Chris Daniels*	3-7	0-0	3-8	1	6	7	3	9	3	1	1	3	2
55 Steve Thomas*	2-5	0-0	1-3	0	4	4	3	5	1	1	2	0	2
12 Damien Wilkins	1-6	0-1	6-8	1	3	4	2	8	0	1	0	0	2
15 Jay McAuley	0-0	0-0	2-2	0	2	2	0	2	1	0	0	0	1
23 Fred Gibson	1-3	0-2	0-0	0	0	0	3	2	0	1	0	0	7
25 Daniel Szymanek	0-1	0-0	0-0	0	0	0	0	0	0	0	0	0	2
33 Jonas Hayes	1-4	0-0	3-4	2	3	5	4	5	1	1	0	1	1
34 Wayne Arnold	1-2	0-1	0-0	1	1	2	2	2	0	1	0	0	8
40 Richard Wehunt	4-6	0-1	0-0	0	0	0	1	8	0	1	0	1	1
TEAM				1	2	3							
Totals	29-60	5-14	18-30	9	26	35	25	81	15	9	5	13	2
F Throw % 1st Half	3-6 .500% 8-11 .727	,	2nd Hal 2nd Hal 2nd Hal	f: 2-	8 .25	0%		Gar	ne: 3	48.3 35.7 60.0	%	DE RE 6	•
3-Pt. FG% 1st Half	3-6 .500% 8-11 .727	%	2nd Hal	f: 2- f: 10	8 .25 -19 .	0% 526%		Gar	ne: 3	35.7	%	RE	
3-Pt. FG% 1st Half: F Throw % 1st Half: Arkansas 5-9, 0-	3-6 .500% 8-11 .727 3 TOT-FG	% % 3-PT	2nd Hai 2nd Hai	f: 2- f: 10- REI	8 .25 -19 .!	0% 526% IDS	nr.	Gar	me: (	35.7 60.0	% %	RE 6	BS
3-Pt. FG% 1st Half. F Throw % 1st Half. Arkansas 5-9, 0-:	3-6 .500% 8-11 .727 3 TOT-FG FG-FGA	% 3-PT FG-FGA	2nd Hal 2nd Hal FT-FTA	f: 2- f: 10- REI OF	8 .25 -19 .8 BOUN	0% 526% IDS TOT	PF	Gar Gar	me: (	35.7 60.0	% % BLK	RE 6	BS
3-Pt. FG% 1st Half: F Throw % 1st Half: Arkansas 5-9, 0-: ## Player Name 12 Kendrick Davis*	3-6 .500% 8-11 .727 3 TOT-FG FG-FGA 5-12	3-PT FG-FGA 1-6	2nd Hali 2nd Hali FT-FTA 4-5	f: 2- f: 10- REI OF	8 .25 -19 .! BOUN DE 3	0% 526% IDS TOT 4	2	Gar Gar TP	me: (	35.7 60.0 TO	% % <b>BLK</b> 0	RE 6 S 0	BS
3-Pt. FG% 1st Half: F Throw % 1st Half: Arkansas 5-9, 0- ## Player Name 12 Kendrick Davis* 02 Wenbos Mukubu*	3-6 .500% 8-11 .727 <sup>4</sup> 3 TOT-FG FG-FGA 5-12 2-9	3-PT FG-FGA 1-6 2-5	2nd Hali 2nd Hali FT-FTA 4-5 2-5	f: 2- f: 10- REI OF 1	8 .25 -19 .8 BOUN DE 3	10% 526% IDS TOT 4 5	2	Gar Gar TP 15 8	ne: (	35.7 60.0 TO 4	% % BLK 0	RE 6 8 0 2	BS
3-Pt. FG% 1st Half. F Throw % 1st Half.  Arkansas 5-9, 0-: ## Player Name 12 Kendrick Davis* 02 Wenbos Mukubu* 31 Alonzo Lane*	3-6 .500% 8-11 .727 <sup>4</sup> 3 TOT-FG FG-FGA 5-12 2-9 0-3	3-PT FG-FGA 1-6 2-5 0-0	2nd Hali 2nd Hali FT-FTA 4-5 2-5 4-4	f: 2- f: 10- REI OF 1 3	8 .25 -19 .! BOUN DE 3 2 4	526% 526% IDS TOT 4 5 4	2 2 2	Gar Gar TP 15 8 4	me: ( me: (	35.7 60.0 TO 4 2	% % % BLK 0 0 0	8 0 2 0	BS
3-Pt. FG% 1st Half: F Throw % 1st Half: Arkansas 5-9, 0-: ## Player Name 12 Kendrick Davis* 02 Wenbos Mukubu* 31 Alonzo Lane* 33 Dionisio Gomez*	3-6 .500% 8-11 .727 <sup>4</sup> 3 TOT-FG FG-FGA 5-12 2-9 0-3 3-9	3-PT FG-FGA 1-6 2-5 0-0 0-0	2nd Hai 2nd Hai FT-FTA 4-5 2-5 4-4 0-1	f: 2- f: 10- REI OF 1 3 0	8 .25 -19 .! BOUN DE 3 2 4 5	526% 526% IDS TOT 4 5 4 17	2 2 2 4	Gar Gar TP 15 8 4 6	A 1 1 0	35.7 60.0 70 4 2 3	% BLK 0 0 0 2	8 0 2 0 0	B S
3-Pt. FG% 1st Half: FThrow % 1st Half: Arkansas 5-9, 0-: ## Player Name 12 Kendrick Davis* 02 Wenbos Mukubu* 31 Alonzo Lane* 33 Dionisio Gomez* 04 Carl Baker*	3-6 .500% 8-11 .727 <sup>4</sup> 3 TOT-FG FG-FGA 5-12 2-9 0-3 3-9 0-0	3-PT FG-FGA 1-6 2-5 0-0 0-0	2nd Hal 2nd Hal FT-FTA 4-5 2-5 4-4 0-1 0-0	FE 10-	8 .25 -19 .4 BOUN DE 3 2 4 5	10% 526% 1DS TOT 4 5 4 17	2 2 2 4 1	Gar Gar TP 15 8 4 6 0	A 1 1 0 0	35.7' 60.0' TO 4 2 3 3	BLK 0 0 0 2	8 0 2 0 0 0 0	B S
3-Pt. FG% 1st Half: F Throw % 1st Half: Arkansas 5-9, 0-: ## Player Name 12 Kendrick Davis* 12 Wenbos Mukubu* 13 Alonzo Lane* 13 Dionisio Gomez* 10 Carl Baker* 10 Michael Jones	3-6 .500% 8-11 .727* 3 TOT-FG FG-FGA 5-12 2-9 0-3 3-9 0-0 1-5	3-PT FG-FGA 1-6 2-5 0-0 0-0 0-0	2nd Hai 2nd Hai FT-FTA 4-5 2-5 4-4 0-1 0-0 0-1	FE 10-	8 .25 -19 .! BOUN DE 3 2 4 5 1 2	1DS TOT 4 5 4 17 1 2	2 2 2 4 1	Gar Gar TP 15 8 4 6 0 2	Me: (	TO 4 2 3 3 1 1	BLK 0 0 0 2 0	<b>S</b> 0 2 0 0 0 0 0	B S 1 1 1 2 1 1 1 1
3-PL.FG% 1st Half: F Throw % 1st Half: Arkansas 5-9, O- ## Player Name 12 Kendrick Davis* 02 Wenbos Mukubu* 31 Alonzo Lane* 33 Dionisio Gomez* 04 Carl Baker* 01 Michael Jones 11 Eric Ferguson	3 TOT-FG FG-FGA 5-12 2-9 0-3 3-9 0-0 1-5 5-12	3-PT FG-FGA 1-6 2-5 0-0 0-0 0-0 0-2 2-6	2nd Hai 2nd Hai 2nd Hai FT-FTA 4-5 2-5 4-4 0-1 0-0 0-1 5-8	f: 2- f: 10 F 1 3 0 12 0 0	8 .25 -19 .! BOUN DE 3 2 4 5 1 2	1DS TOT 4 5 4 17 1 2	2 2 2 4 1 0	Gar Gar TP 15 8 4 6 0 2 17	A 1 1 0 0 0 4	TO 4 2 3 3 1 1 1 1	BLK 0 0 0 2 0 0	<b>S</b> 0 2 0 0 0 0 0 0	B S 1 1 2 1 1 3 3
3-Pt. FG% 1st Half: F Throw % 1st Half: Arkansas 5-9, 0- ## Player Name 12 Kendrick Davis* 02 Wenbos Mukubu* 31 Alonzo Lane* 33 Dionisio Gomez* 04 Carl Baker* 01 Michael Jones 11 Eric Ferguson 20 Rashard Sullivan	3 TOT-FG FG-FGA 5-12 2-9 0-3 3-9 0-0 1-5 5-12 0-3	3-PT FG-FGA 1-6 2-5 0-0 0-0 0-0 0-2 2-6 0-0	2nd Hai 2nd Hai 2nd Hai FT-FTA 4-5 2-5 4-4 0-1 0-0 0-1 5-8 2-2	FEE 1 3 0 12 0 0 3	8 .25 8 .25 8 .25 8 .20 8 .20 9 .3 1 .2 1 .2 1 .3	1DS TOT 4 5 4 17 1 2 1 6	2 2 2 4 1 0 2	Gar Gar TP 15 8 4 6 0 2 17 2	Me: (	TO 4 2 3 1 1 1 3	BLK 0 0 0 2 0 0	S 0 2 0 0 0 0 0 0 0	B S 1 1 1 2 2 1 1 3 2 2
3-Pt. F6% 1st Half: F Throw % 1st Half: Arkansas 5-9, 0- ## Player Name 12 Kendrick Davis* 02 Wenbos Mukubu* 31 Alonoz Lane* 33 Dionisio Gomez* 04 Carl Baker* 01 Michael Jones 11 Eric Ferguson 21 Blake Eddins 21 Blake Eddins	3 TOT-FG FG-FGA 5-12 2-9 0-3 3-9 0-0 1-5 5-12 0-3 0-1	3-PT FG-FGA 1-6 2-5 0-0 0-0 0-0 0-2 2-6 0-0 0-1	2nd Hai 2nd Hai 2nd Hai 4-5 2-5 4-4 0-1 0-0 0-1 5-8 2-2 0-0	FE 10- F:	8 .25 -19 .! BOUN DE 3 2 4 5 1 2 1 3 2	526% 526% TOT 4 5 4 17 1 2 1 6 3	2 2 2 4 1 0 2 2 3	Gar Gar TP 15 8 4 6 0 2 17 2	A 1 1 0 0 0 4 0 0 0	TO 4 2 3 1 1 1 3 0	BLK 0 0 0 2 0 0 0	S 0 2 0 0 0 0 0 0 0 0 0 0	BS 1 1 1 2 2 8 8
3-Pt. FG% 1st Half: Fibrow % 1st Half: Arkansas 5-9, 0- ## Player Name 12 Kendrick Davis* 20 Wenbos Mukubu* 31 Alonco Lane* 31 Alonco Lane* 30 Dionisio Gomez* 40 Carl Baker* 10 Michael Jones 11 Eric Ferguson 20 Rashard Sullivan 21 Blake Eddins 24 Jonathon Modica	3 TOT-FG FG-FGA 5-12 2-9 0-3 3-9 0-0 1-5 5-12 0-3 0-1 3-10	3-PT FG-FGA 1-6 2-5 0-0 0-0 0-2 2-6 0-0 0-1 1-4	2nd Hai 2nd Hai 2nd Hai 4-5 2-5 4-4 0-1 0-0 0-1 5-8 2-2 0-0 1-3	REI 0F 1 3 0 12 0 0 3 1 2	8 .25 -19 .8 -19 .8 -19 .8 -19 .8 -2 -4 -5 -1 -2 -1 -3 -2 -3 -2 -3 -3 -2 -3 -3 -3 -3 -3 -3 -3 -3 -3 -3 -3 -3 -3	526% 526% TOT 4 5 4 17 1 2 1 6 3 5	2 2 2 4 1 0 2 2 3 4	Gar Gar TP 15 8 4 6 0 2 17 2 0 8	A 1 1 0 0 0 4 0 0	70 4 2 3 1 1 1 3 0	BLK 0 0 0 2 0 0 0 1 0	S 0 2 0 0 0 0 0 0 0 0 0 0 0	B S 1 1 1 2 2 2 8 2 2 8 2 2
3-Pt. F6% 1st Half. FThrow % 1st Half. Arkansas 5-9, 0- ## Player Name 12 Kendrick Davis* 20 Wenbos Mukbub* 31 Alonzo Lane* 33 Dionisio Gomez* 04 Carl Baker* 01 Michael Jones 11 Eric Ferguson 21 Bake Eddins 21 Bake Eddins 22 Jonathon Modica 50 Larry Satchell	3 TOT-FG FG-FGA 5-12 2-9 0-3 3-9 0-0 1-5 5-12 0-3 0-1	3-PT FG-FGA 1-6 2-5 0-0 0-0 0-0 0-2 2-6 0-0 0-1	2nd Hai 2nd Hai 2nd Hai 4-5 2-5 4-4 0-1 0-0 0-1 5-8 2-2 0-0	REI 0F 1 3 0 12 0 0 0 3 1 2 1	8 .25 8 .25 8 .25 8 .25 8 .25 9 .2 1 .2 1 .3 2 .3 0	0% 526% IDS TOT 4 5 4 17 1 2 1 6 3 5	2 2 2 4 1 0 2 2 3 4 2	Gar Gar TP 15 8 4 6 0 2 17 2	A 1 1 0 0 0 4 0 0	TO 4 2 3 1 1 1 3 0	BLK 0 0 0 2 0 0 0	S 0 2 0 0 0 0 0 0 0 0 0 0	BS N
3-Pt. FG% 1st Half: Fibrow % 1st Half: Arkansas 5-9, 0- ## Player Name 12 Kendrick Davis* 20 Wenbos Mukubu* 31 Alonco Lane* 31 Alonco Lane* 30 Dionisio Gomez* 40 Carl Baker* 10 Michael Jones 11 Eric Ferguson 20 Rashard Sullivan 21 Blake Eddins 24 Jonathon Modica	3 TOT-FG FG-FGA 5-12 2-9 0-3 3-9 0-0 1-5 5-12 0-3 0-1 3-10	3-PT FG-FGA 1-6 2-5 0-0 0-0 0-2 2-6 0-0 0-1 1-4	2nd Hai 2nd Hai 2nd Hai 4-5 2-5 4-4 0-1 0-0 0-1 5-8 2-2 0-0 1-3	REI 0F 1 3 0 12 0 0 3 1 2	8 .25 -19 .8 -19 .8 -19 .8 -19 .8 -2 -4 -5 -1 -2 -1 -3 -2 -3 -2 -3 -3 -2 -3 -3 -3 -3 -3 -3 -3 -3 -3 -3 -3 -3 -3	526% 526% TOT 4 5 4 17 1 2 1 6 3 5	2 2 2 4 1 0 2 2 3 4	Gar Gar TP 15 8 4 6 0 2 17 2 0 8	A 1 1 0 0 0 4 0 0	70 4 2 3 1 1 1 3 0	BLK 0 0 0 2 0 0 0 1 0	S 0 2 0 0 0 0 0 0 0 0 0 0 0	B S 1 1 1 2 2 2 8 2 2 8 2 2



#### Arkansas 73, LSU 65 Bud Walton Arena // Jan. 22, 2003 Fayetteville, Ark. // 15,104

,	TOT-FG	3-PT		RE	BOUN	IDS							
## Player Name	FG-FGA	FG-FGA	FT-FTA	0F	DE	TOT	PF	TP	Α	T0	BLK	s	MI
12 Ronald Dupree*	6-17	0-3	0-4	2	3	5	2	12	0	1	0	1	39
14 Jaime Lloreda*	4-10	0-1	5-11	5	1	6	4	13	0	0	2	2	32
3 Torris Bright*	5-13	2-5	5-5	0	4	4	2	17	4	3	0	6	40
41 Collis Temple III*	1-3	0-2	0-0	1	0	1	3	2	0	2	0	1	21
42 Antonio Hudson*	6-9	1-3	5-7	0	2	2	3	18	2	1	0	2	37
2 Darrel Mitchell	0-3	0-2	3-4	0	1	1	2	3	0	0	0	1	22
54 Brad Bridgewater	0-1	0-0	0-0	0	0	0	2	0	0	0	0	0	9
TEAM				2	1	3							
Totals	22-56	3-16	18-31	10	12	22	18	65	6	7	2	13	20
TOTAL FG% 1st Half:	12-29 .41	4%	2nd Hali	f: 10-	27 .:	370%		Gar	ne: 3	39.3	%	DE	ADB
3-Pt. FG% 1st Half:	2-9 .222%		2nd Hali	f: 1-	7 .14	3%		Gar	ne: '	18.8	%	RE	BS
F Throw % 1st Half:	12-16 .75	0%	2nd Hali	f: 6-1	5 .4	00%		Gar	ne:	58.1	%	4	
Arkansas 6-9, 1-3	TOT-FG	3-PT		DEI	BOUN	ine							
## Player Name	FG-FGA	FG-FGA	FT-FTA		DE		DE	TP	А	тп	BLK	s	МІ
1 Michael Jones*	6-10	4-7	0-0	0	7	7	4	16	0	2	1	0	37
11 Eric Ferguson*	6-10	3-5	4-6	2	1	3	2	19	2	7	0	3	35
2 Wenhos Mukuhu*	1-5	0-1	1-2	3	5	8	0	3	1	0	0	0	13
20 Rashard Sullivan*	1-3	0-0	0-0	n	n	0	1	2	0	1	0	0	10
33 Dionisio Gomez*	2-8	0-0	3-3	2	4	6	5	7	1	6	0	0	26
12 Kendrick Davis	1-2	0-1	0-0	0	2	2	0	2	1	1	0	0	10
21 Blake Eddins	2-5	1-3	0-0	1	3	4	2	5	5	1	0	0	15
24 Jonathon Modica	1-2	1-2	5-6	0	2	2	1	8	0	2	0	1	16
31 Alonzo I ane	0-0	0-0	3-4	0	3	3	4	3	0	0	0	0	13
43 Jamar Blackmon	0-0	0-0	0-0	0	0	0	0	0	1	0	0	0	3
50 Larry Satchell	4-4	0-0	0-0	5	2	7	5	8	1	1	2	1	22
TFAM					2	2				1			
Totals	24-49	9-19	16-21	13	31	44	24	73	12	22	3	5	20
TOTAL FG% 1st Half:			2nd Hali							49.0			ADE
	6-10 .600	%	2nd Hali	r: 3-	9 .33	3%		Gar	ne: 4	47.4	%	RE	ษร
	3-4 .750%		2nd Hali					_		76.2		7	

Louisiana St. Arkansas

Technical fouls: Louisiana St.-None. Arkansas-None.

Attendance: 15,104





# 2003 REVIEW // BOX SCORES

#### Ole Miss 73, Arkansas 54 Tad Smith Coliseum // Jan. 25, 2003 Oxford, Miss. // 8,784 // SEC-TV

Arkansas	6-10,	1-4
----------	-------	-----

	TOT-FG												
## Player Name	FG-FGA	FG-FGA	FT-FTA	0F	DE	TOT	PF	TP	Α	TO	BLK	S	MIN
01 Michael Jones*	4-11	3-8	0-0	1	3	4	1	11	0	3	0	0	29
11 Eric Ferguson*	2-5	1-2	4-5	1	5	6	1	9	3	11	0	1	37
24 Jonathon Modica*	5-8	0-2	3-4	2	1	3	4	13	3	3	1	2	30
31 Alonzo Lane*	1-2	0-0	2-2	0	0	0	4	4	0	0	1	1	13
33 Dionisio Gomez*	2-4	0-0	2-4	2	7	9	1	6	0	1	0	0	29
12 Kendrick Davis	1-7	0-2	2-2	0	2	2	2	4	0	1	0	1	13
02 Wenbos Mukubu	0-0	0-0	0-0	0	0	0	0	0	0	0	0	0	1
20 Rashard Sullivan	1-3	0-0	2-3	0	1	1	3	4	0	0	1	0	8
21 Blake Eddins	0-2	0-2	0-0	0	0	0	0	0	0	0	0	0	7
04 Carl Baker	1-2	0-0	1-2	3	1	4	3	3	1	0	1	1	24
50 Larry Satchell	0-1	0-0	0-0	0	1	1	5	0	0	1	1	0	9
TEAM				2	2	4							
Totals	17-45	4-16	16-22	11	23	34	24	54	7	20	5	6	200
TOTAL FG% 1st Half:	8-17 47.1	%	2nd Half	f: 9-2	8 32	.1		Gar	ne:	37.8°	%	DE	ADB
3-Pt. FG% 1st Half:	1-6 16.7%		2nd Half	f: 3-	10 30	0.0%		Gar	ne:	25.0°	%	RE	BS
F Throw % 1st Half:	8-13 61.5	%	2nd Half	f: 8-9	88.9	9%		Gar	ne:	72.7°	%	3	

#### Ole Miss 12-4, 3-2

	TOT-FG												
## Player Name	FG-FGA	FG-FGA	FT-FTA	0F	DE	TOT	PF	TP	Α	T0	BLK	S	MIN
01 Aaron Harper*	4-12	3-7	3-4	3	2	5	2	14	8	1	0	2	37
02 Trey Pearson*	1-1	0-0	0-0	0	5	5	2	2	4	1	0	1	32
23 Justin Reed*	5-12	0-0	7-14	1	3	4	4	17	0	1	1	2	30
32 Emmanuel Wade*	2-4	0-1	0-0	0	1	1	4	4	1	3	0	0	18
40 Derrick Allen*	4-7	0-0	4-5	2	3	5	2	12	0	3	0	1	27
12 Justin Johnson	0-1	0-0	0-0	0	0	0	2	0	1	0	0	0	4
15 David Sanders	2-3	1-1	7-10	1	2	3	2	12	3	0	0	2	29
25 Bryan Brown	1-2	0-1	0-0	0	0	0	0	2	0	0	0	0	3
31 John Gunn	1-2	0-0	0-0	0	0	0	1	2	0	0	0	0	4
34 Shaun Holtz	0-0	0-0	0-0	0	0	0	1	0	0	1	0	0	2
04 Kendrick Fox	1-2	1-2	0-0	0	2	2	0	3	0	0	0	0	9
44 Jonathan Loe	2-3	1-1	0-0	1	1	2	0	5	0	1	1	0	5
TEAM				2	1	3							
Totals	23-49	6-13	21-33	10	20	30	20	73	17	11	2	8	200
TOTAL FG% 1st Half:	13-30 43.3	3%	2nd Hal	f: 10-	-19 5	2.6%		Gar	ne:	46.9°	%	DE	ADB
								_					

2nd Half: 5-9 55.6%

2nd Half: 13-21 61.9%

Game: 46.2%

REBS

Officials: Doug Shows, Tracy Woodson, Tim Clougherty Technical fouls: Arkansas-BENCH. Ole Miss-None Attendance: 8,784

3-Pt. FG% 1st Half: 1-4 .250% F Throw % 1st Half: 8-12 66.7%

Score by Periods Arkansas Ole Miss

#### No. 4 Florida 77, Arkansas 66 O'Connell Center // Feb. 1, 2003 Gainesville, Fla. // 12,386 // JP Sports TV

REBOUNDS

# Arkansas 6-11, 1-5 TOT-FG 3-PT

## Player Name	FG-FGA	FG-FGA	FT-FTA	0F	DE	TOT	PF	TP	Α	T0	BLK	S	MIN
01 Michael Jones*	3-8	1-5	0-0	1	3	4	1	7	2	1	0	0	19
11 Eric Ferguson*	3-10	1-6	0-0	0	3	3	2	7	3	1	0	1	35
24 Jonathon Modica*	7-12	5-6	7-9	1	4	5	3	26	0	2	0	2	34
31 Alonzo Lane*	0-0	0-0	0-0	0	2	2	1	0	0	0	0	0	9
33 Dionisio Gomez*	4-9	1-1	0-0	0	3	3	4	9	2	3	0	1	34
12 Kendrick Davis	1-4	1-1	0-0	1	1	2	0	3	0	3	0	0	12
20 Rashard Sullivan	0-0	0-0	1-2	0	0	0	0	1	0	0	0	0	2
21 Blake Eddins	0-1	0-1	0-0	0	0	0	1	0	0	0	0	0	3
04 Carl Baker	2-3	0-0	0-0	2	1	3	2	4	3	2	0	0	22
50 Larry Satchell	3-4	0-0	3-6	5	2	7	1	9	1	2	1	0	30
TEAM				3	1	4							
Totals	23-51	9-20	11-17	13	20	33	15	66	11	14	1	4	200
TOTAL FG% 1st Half:	12-23 52.	2%	2nd Hal	f: 11	-28 3	9.3%		Gar	ne:	45.1°	%	DE	ADB
3-Pt. FG% 1st Half:	4-6 66.7%		2nd Hal	f: 5-	14 3	5.7%		Gar	ne:	45.0°	%	RE	BS
F Throw % 1st Half:	4-5 80.0%	•	2nd Hal	f: 7-1	2 58	.3%		Gar	ne: I	64.7°	%	2	

#### Florida 18-2, 7-0


	TOT-FG	REBOUNDS											
## Player Name	FG-FGA	FG-FGA	FT-FTA			TOT	PF	TP	Α	то	BLK	s	MIN
10 Brett Nelson*	2-7	2-4	2-2	1	1	2	1	8	2	1	0	1	25
12 Justin Hamilton*	4-8	0-3	0-1	0	2	2	3	8	5	1	2	0	34
15 Matt Bonner*	3-7	0-0	7-10	2	3	5	1	13	2	2	2	2	32
24 David Lee*	6-10	0-0	1-1	4	4	8	0	13	3	0	1	0	31
44 Matt Walsh*	3-9	2-5	0-0	2	5	7	2	8	3	3	0	3	24
01 Anthony Roberson	6-11	4-8	0-0	0	1	1	1	16	1	0	0	0	24
11 Christian Drejer	0-1	0-1	4-4	0	1	1	2	4	1	0	0	0	13
04 Adrian Moss	0-0	0-0	0-0	0	0	0	0	0	0	0	0	0	3
42 Bonell Colas	3-3	0-0	1-1	1	1	2	1	7	0	0	0	1	14
TEAM				1	1	2							
Totals	27-56	8-21	15-19	11	19	30	11	77	17	7	5	7	200
TOTAL FG% 1st Half:	15-28 53.	6%	2nd Hal	f: 12	-28 4	2.9%		Gai	ne:	48.2	%		ADB
3-Pt. FG% 1st Half:	4-12 33.3	%	2nd Hal	f: 4-	9 44.	4%		Gai	ne: :	38.1	%	RE	BS

2nd Half: 10-12 83 3%

Officials: Mike Wood, Rick Crawford, Bob Donato Technical fouls: Arkansas-None. Florida-None. Attendance: 12,386

F Throw % 1st Half: 5-7 71.4%

Score by Periods 32 39 34 38 Florida



Jonathon Modica had consecutive 26-point outings against No. 4 Florida and No. 22 Alabama, leading the Razorbacks to the win over the Crimson Tide. He was the first UA freshman to record consecutive 25-point games since Todd Day in 1989.

#### Arkansas 81, No. 22 Alabama 70 Bud Walton Arena // Feb. 5, 2003 Fayetteville, Ark. // 17,026 // JP Sports TV

Alabama 13-6, 3-	5												
	TOT-FG	3-PT		RE	BOUN	IDS							
## Player Name	FG-FGA	FG-FGA	FT-FTA	0F	DE	TOT	PF	TP	Α	T0	BLK	S	MIN
14 Terrance Meade*	2-6	1-3	2-2	1	0	1	1	7	2	1	0	1	15
02 Emmett Thomas*	1-6	1-5	1-2	1	0	1	4	4	0	0	0	1	25
25 Maurice Williams*	2-9	0-3	3-4	0	3	3	5	7	1	3	0	0	29
35 Erwin Dudley*	7-9	0-0	15-16	4	2	6	4	29	0	3	2	0	34
42 Kenny Walker*	2-8	0-0	2-4	4	1	5	1	6	0	2	1	0	32
13 Lucky Williams	1-3	0-0	0-0	2	2	4	2	2	0	0	0	0	13
23 Demetrius Smith	0-0	0-0	0-0	0	0	0	0	0	0	0	0	0	5
03 Kennedy Winston	2-6	1-2	1-2	1	1	2	3	6	2	1	2	2	16
05 Earnest Shelton	1-5	1-5	1-2	1	2	3	5	4	0	1	0	1	12
50 Antoine Pettway	1-5	0-1	3-4	3	2	5	3	5	3	2	0	1	19
TEAM				2	1	3							
Totals	19-57	4-19	28-36	19	14	33	28	70	8	13	5	6	200
	5-23 21.7		2nd Hal							33.3°			ADB
	1-11 9.1%		2nd Hal							21.19		RE	BS
F Throw % 1st Half:	7-10 70.0	%	2nd Hal	1: 21	-26 8	0.8%		Gar	ne:	77.8	%	10	
		%	2nd Hai	1: 21	-26 8	0.8%		Gar	ne:	77.8°	%	10	
F Throw % 1st Half:  Arkansas 7-11, 2-	5	-	2nd Hal					Gar	ne:	77.8°	%	10	
Arkansas 7-11, 2	.5 TOT-FG	3-PT		REI	BOUN	IDS	DE				-		MIN
Arkansas 7-11, 2-	-5 TOT-FG FG-FGA	3-PT FG-FGA	FT-FTA	REI OF	BOUN	IDS TOT	PF	TP	A	то	BLK	s	MIN
Arkansas 7-11, 2-	5 TOT-FG FG-FGA 2-7	3-PT FG-FGA 2-5	FT-FTA 3-4	REI OF	BOUN DE	IDS TOT 2	2	<b>TP</b> 9	<b>A</b>	<b>T0</b>	<b>BLK</b> 0	<b>s</b>	34
Arkansas 7-11, 2- ## Player Name 11 Eric Ferguson* 24 Jonathon Modica*	5 TOT-FG FG-FGA 2-7 8-19	3-PT FG-FGA 2-5 4-6	FT-FTA 3-4 6-7	<b>REI OF</b> 0	BOUN DE 2 2	IDS TOT 2 5	2	TP 9 26	<b>A</b> 1 2	<b>TO</b> 5	<b>BLK</b> 0	<b>S</b> 1 2	34 37
Arkansas 7-11, 2- ## Player Name 11 Eric Ferguson* 24 Jonathon Modica* 33 Dionisio Gomez*	5 TOT-FG FG-FGA 2-7 8-19 5-9	3-PT FG-FGA 2-5 4-6 0-0	FT-FTA 3-4 6-7 2-6	<b>RE</b> I <b>OF</b> 0 3 5	BOUN DE 2 2	IDS TOT 2 5 9	2 5 3	TP 9 26 12	<b>A</b> 1 2	<b>TO</b> 5 3 1	<b>BLK</b> 0 0	<b>S</b> 1 2 0	34 37 30
Arkansas 7-11, 2- ## Player Name 11 Eric Ferguson* 24 Jonathon Modica* 33 Dionisio Gomez* 04 Carl Baker*	5 TOT-FG FG-FGA 2-7 8-19 5-9 3-3	3-PT FG-FGA 2-5 4-6 0-0 1-1	FT-FTA 3-4 6-7 2-6 5-6	<b>RE</b> I <b>OF</b> 0 3 5	BOUN DE 2 2 4	IDS TOT 2 5 9	2 5 3 0	TP 9 26 12	A 1 2 3 3	<b>TO</b> 5 3 1 2	<b>BLK</b> 0 0 0	\$ 1 2 0	34 37 30 33
Arkansas 7-11, 24 ## Player Name 11 Eric Ferguson* 24 Jonathon Modica* 33 Dionisio Gomez* 04 Carl Baker* 50 Larry Satchell*	5 TOT-FG FG-FGA 2-7 8-19 5-9 3-3 2-4	3-PT FG-FGA 2-5 4-6 0-0 1-1 0-0	FT-FTA 3-4 6-7 2-6 5-6 0-0	0F 0 3 5 3	BOUN DE 2 2 4 1	IDS TOT 2 5 9 4	2 5 3 0 5	TP 9 26 12 12 4	A 1 2 3 3 0	<b>TO</b> 5 3 1 2 0	BLK 0 0 0 0	\$ 1 2 0 0 0 0	34 37 30 33 14
## Player Name 11 Eric Ferguson* 24 Jonathon Modica* 33 Dionisio Gomez* 04 Carl Baker* 01 Michael Jones	5 TOT-FG FG-FGA 2-7 8-19 5-9 3-3 2-4 2-5	3-PT FG-FGA 2-5 4-6 0-0 1-1 0-0 1-2	FT-FTA 3-4 6-7 2-6 5-6 0-0 3-4	REI 0F 0 3 5 3 0	BOUN DE 2 2 4 1 0	IDS TOT 2 5 9 4 0	2 5 3 0 5 3	TP 9 26 12 12 4 8	A 1 2 3 3 0 0	TO 5 3 1 2 0 3	BLK 0 0 0 0	\$ 1 2 0 0 0 1	34 37 30 33 14 16
Arkansas 7-11, 2- ## Player Name 11 Eric Ferguson* 24 Jonathon Modica* 33 Dionisio Gomez* 04 Carl Baker* 50 Larry Satchell* 01 Michael Jones 12 Kendrick Davis	5 TOT-FG FG-FGA 2-7 8-19 5-9 3-3 2-4 2-5 2-3	3-PT FG-FGA 2-5 4-6 0-0 1-1 0-0 1-2 1-2	FT-FTA 3-4 6-7 2-6 5-6 0-0 3-4 0-0	REI 0F 0 3 5 3 0 0	BOUN DE 2 2 4 1 0	IDS TOT 2 5 9 4 0 0	2 5 3 0 5	TP 9 26 12 12 4 8 5	A 1 2 3 3 0 0 0 0	TO 5 3 1 2 0 3 1	BLK 0 0 0 0 1 0	\$ 1 2 0 0 0 1 1	34 37 30 33 14 16 6
Arkansas 7-11, 2- ## Player Name  11 Eric Ferguson* 24 Jonathon Modica* 33 Dionisio Gomez* 04 Carl Baker* 50 Larry Satchell* 01 Michael Jones 12 Kendrick Davis 20 Rashard Sullivan	5 TOT-FG FG-FGA 2-7 8-19 5-9 3-3 2-4 2-5 2-3 0-0	3-PT FG-FGA 2-5 4-6 0-0 1-1 0-0 1-2 1-2 0-0	FT-FTA 3-4 6-7 2-6 5-6 0-0 3-4 0-0 0-0	REI 0F 0 3 5 3 0 0	BOUN DE 2 2 4 1 0 0	IDS TOT 2 5 9 4 0 0	2 5 3 0 5 3 1	TP 9 26 12 12 4 8 5 0	A 1 2 3 3 0 0 0 0 0	TO 5 3 1 2 0 3 1 0	BLK 0 0 0 0 1 0 0	\$ 1 2 0 0 0 1 1 0	34 37 30 33 14 16 6 3
## Player Name 11 Eric Ferguson* 24 Jonathon Modica* 33 Dionisio Gomez* 04 Carl Baker* 50 Larry Satchell* 01 Michael Jones 12 Kendrick Davis 20 Rashard Sullivan 31 Alonzo Lane	5 TOT-FG FG-FGA 2-7 8-19 5-9 3-3 2-4 2-5 2-3	3-PT FG-FGA 2-5 4-6 0-0 1-1 0-0 1-2 1-2	FT-FTA 3-4 6-7 2-6 5-6 0-0 3-4 0-0	REI 0 0 3 5 3 0 0 0 0 0 0 0	BOUN DE 2 2 4 1 0 0 1 0	IDS TOT 2 5 9 4 0 0 1 0	2 5 3 0 5 3 1	TP 9 26 12 12 4 8 5	A 1 2 3 3 0 0 0 0	TO 5 3 1 2 0 3 1	BLK 0 0 0 0 1 0	\$ 1 2 0 0 0 1 1	34 37 30 33 14 16 6
Arkansas 7-11, 2- ## Player Name  11 Eric Ferguson* 24 Jonathon Modica* 33 Dionisio Gomez* 04 Carl Baker* 50 Larry Satchell* 01 Michael Jones 12 Kendrick Davis 20 Rashard Sullivan	5 TOT-FG FG-FGA 2-7 8-19 5-9 3-3 2-4 2-5 2-3 0-0	3-PT FG-FGA 2-5 4-6 0-0 1-1 0-0 1-2 1-2 0-0	FT-FTA 3-4 6-7 2-6 5-6 0-0 3-4 0-0 0-0	REI 0F 0 3 5 3 0 0	BOUN DE 2 2 4 1 0 0 1 0 6	IDS TOT 2 5 9 4 0 0	2 5 3 0 5 3 1	TP 9 26 12 12 4 8 5 0	A 1 2 3 3 0 0 0 0 0	TO 5 3 1 2 0 3 1 0 1	BLK 0 0 0 0 1 0 0	\$ 1 2 0 0 0 1 1 0	34 37 30 33 14 16 6 3
## Player Name 11 Eric Ferguson* 24 Jonathon Modica* 33 Dionisio Gomez* 50 Larry Satchell* 01 Michael Jones 12 Kendrick Davis 20 Rashard Sullivan 31 Alonzo Lane TEAM	5 TOT-FG FG-FGA 2-7 8-19 5-9 3-3 2-4 2-5 2-3 0-0 1-2	3-PT FG-FGA 2-5 4-6 0-0 1-1 0-0 1-2 1-2 0-0 0-0	FT-FTA 3-4 6-7 2-6 5-6 0-0 3-4 0-0 0-0 3-4	REI 0F 0 3 5 3 0 0 0 0 0	BOUN DE 2 2 4 1 0 0 1 0	IDS TOT 2 5 9 4 0 0 1 0 6 6	2 5 3 0 5 3 1 1 5	TP 9 26 12 12 4 8 5 0 5	A 1 2 3 3 0 0 0 0 0 0	TO 5 3 1 2 0 3 1 0 1	BLK 0 0 0 0 1 0 0 0	\$ 1 2 0 0 0 1 1 0 0 0	34 37 30 33 14 16 6 3 27
Arkansas 7-11, 2:  ## Player Name 11 Eric Ferguson* 24 Jonathon Modica* 33 Dionisio Gomez* 04 Carl Baker* 50 Larry Satchell* 50 Larry Satchell* 10 Michael Jones 12 Kendrick Davis 20 Rashard Sullivan 31 Alonzo Lane TEAM. Totals	5 TOT-FG FG-FGA 2-7 8-19 5-9 3-3 2-4 2-5 2-3 0-0 1-2	3-PT FG-FGA 2-5 4-6 0-0 1-1 0-0 1-2 1-2 0-0 0-0	FT-FTA 3-4 6-7 2-6 5-6 0-0 3-4 0-0 0-0 3-4	REI 0F 0 3 5 3 0 0 0 0 5 16	BOUN DE 2 2 4 1 0 0 1 0 6 1	DS TOT 2 5 9 4 0 0 1 0 6 6 6 33	2 5 3 0 5 3 1 1 5	TP 9 26 12 12 4 8 5 0 5	A 1 2 3 3 0 0 0 0 0 0 9	TO 5 3 1 2 0 3 1 0 1	BLK 0 0 0 0 0 1 0 0 0 0 0 0 1	\$ 1 2 0 0 0 1 1 0 0 5	34 37 30 33 14 16 6 3 27

Officials: John Clougherty, Tom Eades, J.B. Caldwell Technical fouls: Alabama-None. Arkansas-None Attendance: 17,026

Score by Periods	1st	2nd	Total
Alabama	18	52	70
Arkansas	33	48	81

#### No. 23 Mississippi St. 84, Arkansas 54 Humphrey Coliseum // Feb. 8, 2003 Starkville, Miss. // 8,460 // SEC-TV

REBOUNDS

#### Arkansas 7-12, 2-6 TOT-FG 3-PT

## Player Name	FG-FGA	FG-FGA	FT-FTA	0F	DE	TOT	PF	TP	Α	T0	BLK	S	MIN
11 Eric Ferguson*	5-14	3-8	0-0	0	2	2	2	13	2	1	0	4	33
24 Jonathon Modica*	1-11	0-4	2-2	3	1	4	2	4	0	0	0	0	30
33 Dionisio Gomez*	2-6	0-0	0-0	2	3	5	4	4	1	4	0	1	14
04 Carl Baker*	1-7	1-2	2-2	2	3	5	0	5	2	1	0	1	31
50 Larry Satchell*	2-4	0-0	0-1	5	2	7	4	4	0	2	1	0	17
01 Michael Jones	4-11	3-8	0-0	3	2	5	2	11	0	1	0	0	19
12 Kendrick Davis	0-6	0-4	2-2	0	0	0	2	2	1	0	0	0	14
20 Rashard Sullivan	0-5	0-0	3-4	1	1	2	0	3	2	0	0	1	20
21 Blake Eddins	1-1	1-1	0-0	1	0	1	1	3	0	0	0	0	3
31 Alonzo Lane	1-3	0-0	3-4	2	0	2	4	5	0	2	0	0	16
43 Jamar Blackmon	0-0	0-0	0-0	0	0	0	1	0	0	0	0	1	3
TEAM				3	1	4				2			
Totals	17-68	8-27	12-15	22	15	37	22	54	8	13	1	8	200
TOTAL FG% 1st Half:	5-30 16.7	%	2nd Hal	f: 12	-38 3	1.6%		Gar	ne:	25.0°	%	DE	ADB

2nd Half: 6-17 35.3%

2nd Half: 6-6 100.0%

Game: 29.6%

Game: 80.0%

Game: 33.3%

REBS

# 3-Pt. FG% 1st Half: 2-10 20.0% F Throw % 1st Half: 6-9 66.7%

mississibbi ar. 13.													
	TOT-FG	3-PT		RE	BOUN	IDS							
# Player Name	FG-FGA	FG-FGA	FT-FTA	0F	DE	TOT	PF	TP	Α	T0	BLK	S	MIN
15 Timmy Bowers*	2-7	1-5	2-2	0	1	1	1	7	5	1	1	1	29
22 Derrick Zimmerman*	2-7	0-0	2-2	0	2	2	2	6	8	2	3	1	31
31 Ontario Harper*	5-8	1-2	3-4	4	5	9	3	14	0	2	0	3	30
33 Mario Austin*	7-10	1-1	4-7	4	8	12	2	19	1	2	2	1	26
14 Michal Ignerski*	3-6	0-2	0-0	2	2	4	2	6	0	1	0	0	21
10 Errol Bennett	0-0	0-0	0-0	0	0	0	0	0	0	0	0	0	1
11 Marcus Campbell	3-5	0-1	3-4	3	7	10	3	9	0	2	0	0	15
12 Seth Cannon	0-0	0-0	0-0	0	0	0	0	0	0	0	0	0	3
14 Stephen Cowherd	1-2	1-2	0-0	0	0	0	0	3	0	1	0	0	3
23 Winsome Frazier	4-6	2-4	2-2	1	0	1	1	12	1	1	1	0	13
3 Dennis Buse	0-1	0-1	0-0	1	0	1	0	0	0	0	0	0	1
32 Branden Vincent	1-3	0-0	3-4	1	4	5	2	5	0	1	1	0	20
34 Lincoln Smith	0-1	0-0	3-4	0	2	2	2	3	0	1	0	0	7
TEAM				1		1							
Totals	28-56	6-18	22-29	17	31	48	18	84	15	14	8	6	200

Officials: Tom Lopes, David Day, Jeff Nichols Technical fouls: Arkansas-None. Mississippi St.-None Attendance: 8,460

3-Pt. FG% 1st Half: 5-10 50.0% F Throw % 1st Half: 15-19 78.9%

Score by Periods	1st	2nd	Tot
Arkansas	18	36	54
Mississippi St.	52	32	84



Carl Baker was three of three from the field and five of six at the line for 12 points in the upset of No. 22 Alabama.







124

#### Tennessee 70, Arkansas 62 Bud Walton Arena // Feb. 12, 2003 Fayetteville, Ark. // 15,240 // JP Sports TV

TAT FA												
TOT-FG	3-PT		REI	BOUN	IDS							
FG-FGA	FG-FGA	FT-FTA	0F	DE	TOT	PF	TP	Α	T0	BLK	S	MIN
3-9	1-5	10-12	0	5	5	2	17	1	0	0	1	32
3-8	1-1	8-10	0	3	3	3	15	4	1	0	0	37
9-17	0-2	5-11	1	3	4	4	23	1	1	0	0	37
1-2	0-0	4-4	4	5	9	2	6	1	2	0	0	33
3-7	0-4	1-1	2	2	4	2	7	2	1	0	0	33
0-0	0-0	0-0	0	0	0	0	0	0	0	0	0	1
0-0	0-0	0-0	0	1	1	1	0	0	1	0	0	3
0-0	0-0	0-0	0	0	0	0	0	0	0	0	0	1
0-0	0-0	0-0	0	1	1	3	0	0	2	0	0	7
0-0	0-0	0-0	0	0	0	0	0	0	0	0	0	1
0-0	0-0	0-0	0	0	0	0	0	1	2	0	0	4
1-2	0-0	0-1	0	0	0	2	2	0	0	0	1	9
0-0	0-0	0-0	0	0	0	0	0	0	0	0	0	1
0-0	0-0	0-0	0	0	0	0	0	0	0	0	0	1
			1	3	4							
20-45	2-12	28-39	8	23	31	19	70	10	10	0	2	200
10-24 41.	7%	2nd Hal	: 10-	21 4	7.6%		Gar	ne:	44.4°	%	DE	ADB
1-9 11.1%		2nd Hal	: 1-	3 33.	3%		Gar	ne: '	16.7	%	RE	BS
7-10 70.0	%	2nd Hal	: 21-	29 7	2.4%		Gar	ne: 1	71.89	%	7	
	FG-FGA 3-9 3-8 9-17 1-2 3-7 0-0 0-0 0-0 0-0 0-0 0-0 1-2 0-0 0-0 20-45 10-24 41.1	FG-FGA FG-FGA 3-9 1-5 3-8 1-1 9-17 0-2 1-2 0-0 3-7 0-4 0-0 0-0 0-0 0-0 0-0 0-0 0-0 0-0 0-0	FG-FGA FG-FGA FT-FTA 3-9 1-5 10-12 15-1	FG-FGA FG-FGA FT-FTA OF 3-9 1-5 10-12 0 9-17 0-2 5-11 1 1-2 0-0 4-4 4 3-7 0-4 1-1 2 0-0 0-0 0-0 0 0-0 0-0 0-0 0 0-0 0-0 0-0	FG-FGA FG-FGA FT-FTA OF DE 3-9 1-5 10-12 0 5 3-8 1-1 8-10 0 3 3-9-17 0-2 5-11 1 1 3 1-2 0-0 0-0 0-0 0-0 0-0 0-0 0-0 0-0 0-0 0	FG-FGA FG-FGA FT-FTA OF DE TOT 3-9 1-5 10-12 0 5 5 9-17 0-2 5-11 1 1 3 3 9-17 0-2 5-11 1 1 3 3 9-17 0-4 1-1 1 2 2 2 4 0-0 0-0 0-0 0 0 1 1 0-0 0-0 0-0 0 1 1 0-0 0-0 0-0 0 1 1 0-0 0-0 0-0 0 0 0 0 0 0-0 0-0 0-0 0 0 0	FG-FGA FG-FGA F1-FTA 0F 0E 107 PF 3-9 1-5 10-12 0 5 5 2 3 9-17 0-2 5-11 1 3 3 4 4 1-2 0-0 4-44 1 1 3 3 4 9 1-7 0-4 1-1 1 2 2 4 9 9 1-7 0-6 0-0 0-0 0-0 0 1 1 1 1 0-0 0-0 0-0 0-0 0 0 0 0 1 1 1 0-0 0-0 0-0 0-0 0 0 1 1 1 3 0-0 0-0 0-0 0-0 0 0 0 0 0 0-0 0-0 0-0 0	FG-FGA FG-FGA FT-FTA OF DE TOT PF TP 3-9 1-5 10-12 0 5 5 2 17 3-9 1-5 10-12 0 5 5 3 3 3 15 9-17 0-2 5-11 1 3 3 4 4 23 1-2 0-0 0-1 0-1 0 0 0 0 0 0 0 0-0 0-0 0-0 0-0 0 1 1 1 1 0 0 0-0 0-0 0-0 0-0 0 0 0 0 0 0 0 0-0 0-0	FG-FGA FG-FGA FT-FTA OF DE TOT PF TP A 3-9 1-5 10-12 0 5 3 3 3 15 4 9-17 0-2 5-11 1 3 3 4 4 23 1 3-7 0-4 1-1 2 2 5 6 1 3-7 0-4 0-1 1 2 2 1 7 1 3-7 0-4 1 1-1 2 2 1 4 2 7 2 0-0 0-0 0-0 0 0 0 0 0 0 0 0 0 0 0-0 0-0	FG-FGA FG-FGA F1-F1A 0F 0E 101 PF 17 A 1 T0 3-9 1-5 10-12 0 5 5 2 17 1 0 9-17 0-2 5-11 1 3 4 4 23 1 1 9-17 0-2 5-11 1 3 4 4 23 1 1 2-2 0-0 4 4-1 4 2 5 9 2 6 1 2 3-7 0-4 1-1 0 2 2 4 2 7 2 2 1-2 0-0 0-0 0-0 0 0 0 0 0 0 0 0 0 0 0-0 0-0	FG-FGA FG-FGA FI-FIA 0F 10F 10F 10F 10F 10F 10F 10F 10F 10F	FG-FGA FG-FGA FT-FTA 0F DE TOT PF TP A TO BLK S 3-9 1-5 10-12 0 5 5 2 17 1 0 0 0 1 9-17 0-2 5-11 1 3 3 4 4 23 1 1 0 0 0 9-17 0-2 5-11 1 3 3 4 4 23 1 1 0 0 0 9-17 0-2 5-11 1 3 3 4 4 23 1 1 0 0 0 9-17 0-2 5-11 1 3 3 4 4 23 1 1 0 0 0 0-1 0-0 0-0 1 0 0 0 0 0 0 0 0 0 0 0 0 0

Arkansas 7-13, 2-	7												
	TOT-FG	3-PT		RE	BOU	IDS							
## Player Name	FG-FGA	FG-FGA	FT-FTA	0F	DE	TOT	PF	TP	Α	TO	BLK	S	MIN
11 Eric Ferguson*	1-9	0-3	1-2	0	3	3	5	3	3	1	0	0	33
24 Jonathon Modica*	7-12	1-4	2-3	0	4	4	5	17	1	2	0	2	33
33 Dionisio Gomez*	7-9	0-0	4-4	4	5	9	2	18	0	2	0	1	31
04 Carl Baker*	1-5	1-3	0-0	0	3	3	2	3	4	0	1	2	29
50 Larry Satchell*	3-3	0-0	1-2	1	2	3	3	7	0	3	2	0	28
01 Michael Jones	1-4	1-1	2-2	0	0	0	4	5	0	2	0	0	17
12 Kendrick Davis	3-7	1-5	2-2	0	2	2	1	9	0	1	0	0	13
02 Wenbos Mukubu	0-0	0-0	0-0	0	0	0	1	0	0	0	0	0	1
20 Rashard Sullivan	0-0	0-0	0-2	0	1	1	0	0	0	0	0	0	5
21 Blake Eddins	0-0	0-0	0-0	0	0	0	0	0	0	0	0	0	1
31 Alonzo Lane	0-2	0-0	0-1	1	0	1	3	0	0	0	0	0	8
43 Jamar Blackmon	0-0	0-0	0-0	0	0	0	0	0	1	0	0	0	1
TEAM				3	1	4	1				1		
Totals	23-51	4-16	12-18	9	21	30	27	62	9	12	3	5	200

Game: 45.1% Game: 25.0% Game: 66.7% DEADB REBS TOTAL FG% 1st Half: 7-20 35.0% 2nd Half: 16-31 51.6% 3-Pt. FG% 1st Half: 2-8 25.0% F Throw % 1st Half: 9-14 64.3% 2nd Half: 2-8 25.0% 2nd Half: 3-4 75.0%

Officials: Tony Greene, Mike Kitts, Tim Clougherty Technical fouls: Tennessee-None. Arkansas-BENCH Attendance: 15,240

Score by Periods

Arkaneae 7.14. 2.8

#### South Carolina 72, Arkansas 65 Carolina Center // Feb. 15, 2003 Columbia, S.C. // 9,065 // JP Sports TV

		TOT-FG	3-PT		REI	30U	IDS							
## Player N	ame	FG-FGA	FG-FGA	FT-FTA	0F	DE	TOT	PF	TP	Α	TO	BLK	S	М
11 Eric Ferg	uson*	8-14	4-9	0-1	1	2	3	1	20	6	2	0	3	37
24 Jonathor	Modica*	6-10	2-2	3-4	2	3	5	3	17	0	3	0	2	28
33 Dionisio	Gomez*	1-1	0-0	0-0	0	2	2	5	2	1	4	0	0	10
04 Carl Bake	er*	0-4	0-2	0-0	1	2	3	3	0	1	1	0	1	23
50 Larry Sat	chell*	3-9	0-0	1-1	4	5	9	5	7	1	2	2	0	37
01 Michael	Jones	3-7	1-3	0-0	0	2	2	1	7	2	0	0	0	17
12 Kendrick	Davis	2-4	1-2	0-0	0	0	0	2	5	1	0	0	0	19
02 Wenbos	Mukubu	1-3	0-0	1-1	0	3	3	2	3	0	1	1	1	16
20 Rashard	Sullivan	0-0	0-0	0-0	0	0	0	0	0	0	0	0	0	1
31 Alonzo L	ane	1-2	0-0	2-2	0	0	0	2	4	0	1	0	0	11
43 Jamar Bl	ackmon	0-0	0-0	0-0	0	0	0	1	0	0	0	0	0	1
TEAM					3	1	4							
Totals		25-54	8-18	7-9	11	20	31	25	65	12	14	3	7	20
3-Pt. FG% F Throw %	1st Half: 1st Half:	2-6 33.3% 3-3 100.0	%	2nd Hal 2nd Hal	f: 6-	12 50				ne:	44.4° 77.8°	%	1,1	BS
3-Pt. FG% F Throw %	1st Half: 1st Half:	2-6 33.3% 3-3 100.0 <b>0-11, 3-7</b>	%	2nd Hal	f: 6- f: 4-	12 51 6 66.	).0% 7%		Gar	ne:	44.4	%		
3-Pt. FG% F Throw % South Ca	1st Half: 1st Half: rolina 10	2-6 33.3% 3-3 100.0 <b>0-11, 3-7</b> TOT-FG	% 3-PT	2nd Hal 2nd Hal	f: 6- f: 4-	12 50 6 66. 30UN	1.0% 7% IDS	nr	Gar Gar	ne:	44.4° 77.8°	%	1,1	BS
3-Pt. FG% F Throw % South Ca ## Player N	1st Half: 1st Half: rolina 10	2-6 33.3% 3-3 100.0 <b>0-11, 3-7</b> TOT-FG FG-FGA	3-PT FG-FGA	2nd Hal 2nd Hal FT-FTA	f: 6- f: 4- REI OF	12 50 6 66. BOUN	1.0% 7% IDS TOT		Gar Gar	ne: i	44.4° 77.8°	% % BLK	1,1	BS I
3-Pt. FG% F Throw % South Ca ## Player N 13 Chris Wa	1st Half: 1st Half: rolina 10 ame	2-6 33.3% 3-3 100.0° <b>0-11, 3-7</b> TOT-FG FG-FGA 6-13	3-PT FG-FGA 6-9	2nd Hali 2nd Hali FT-FTA 5-6	f: 6- f: 4- REI OF 3	12 50 6 66. BOUN DE 0	1.0% 7% IDS TOT 3	2	Gar Gar TP 23	ne:	44.4° 77.8° TO 4	% % BLK 0	1,1 S 0	BS I M
3-Pt. FG% F Throw % South Ca ## Player N 13 Chris Wa 31 Chuck Ei	1st Half: 1st Half: rolina 10 ame irren* dson*	2-6 33.3% 3-3 100.0° <b>0-11, 3-7</b> TOT-FG FG-FGA 6-13 3-6	3-PT FG-FGA 6-9 1-2	2nd Hali 2nd Hali FT-FTA 5-6 7-8	f: 6- f: 4- REI OF 3	12 50 6 66. BOUN DE 0	0.0% 7% IDS TOT 3 0	2	Gar Gar TP 23 14	me:	44.4° 77.8°  TO 4 3	% % BLK 0 0	1,1 S 0 2	BS I M 38 36
3-Pt. FG% F Throw % South Ca ## Player N 13 Chris Wa 31 Chuck Ei 32 Kerbrell I	1st Half: 1st Half: rolina 10 ame irren* dson* Brown*	2-6 33.3% 3-3 100.0 D-11, 3-7 TOT-FG FG-FGA 6-13 3-6 1-6	3-PT FG-FGA 6-9 1-2 0-4	2nd Half 2nd Half FT-FTA 5-6 7-8 1-3	f: 6- f: 4- f: 4- 0F 3 0	12 56 6 66. BOUN DE 0 0 7	0.0% 7% IDS TOT 3 0 8	2 0	Gar Gar TP 23 14 3	me: A 2 4	44.4° 77.8°  TO 4 3 1	% % BLK 0 0 2	1,1 S 0 2	M 38 36 25
3-Pt. FG% F Throw % South Ca ## Player N 13 Chris Wa 31 Chuck Ei 32 Kerbrell I 50 Tony Kito	1st Half: 1st Half: rolina 10 ame urren* dson* Brown* chings*	2-6 33.3% 3-3 100.0 D-11, 3-7 TOT-FG FG-FGA 6-13 3-6 1-6 6-9	3-PT FG-FGA 6-9 1-2 0-4 0-0	2nd Hali 2nd Hali FT-FTA 5-6 7-8 1-3 3-4	f: 6- f: 4- REI OF 3 0 1	12 56 6 66. 30UN DE 0 0 7 6	0.0% 7% IDS TOT 3 0 8 7	2 0 1 2	Gar Gar TP 23 14 3 15	A 2 4 1 3	44.4° 77.8°  TO 4 3 1 1	% % BLK 0 0 2 3	1,1 S 0 2 3 0	M 36 36 25
TOTAL FG% 3-Pt. FG% F Throw %  South Ca ## Player N 13 Chris Wa 31 Chuck Ei 32 Kerbrell I 50 Tony Kite 55 Rolando	1st Half: 1st Half: rolina 10 ame arren* dson* Brown* chings* Howell*	2-6 33.3% 3-3 100.0° D-11, 3-7 TOT-FG FG-FGA 6-13 3-6 1-6 6-9 4-7	3-PT FG-FGA 6-9 1-2 0-4 0-0	2nd Hai 2nd Hai 5-6 7-8 1-3 3-4 1-3	f: 6- f: 4- f: 4- 0F 3 0 1 1 2	12 50 6 66. 80UN DE 0 0 7 6 2	0.0% 7% IDS TOT 3 0 8 7 4	2 0 1 2 2	Gar Gar TP 23 14 3 15 9	A 2 4 1 3 1	77.8°  TO 4 3 1 0	% BLK 0 0 2 3 1	1,1 S 0 2 3 0 2	BS I M 38 38 38 38 38 38 38 38 38 38 38 38 38
3-Pt. FG% F Throw % South Ca ## Player N 13 Chris Wa 31 Chuck Ei 32 Kerbrell I 50 Tony Kito 55 Rolando 15 Carlos Po	1st Half: 1st Half: rolina 10 ame urren* dson* Brown* chings* Howell*	2-6 33.3% 3-3 100.0' D-11, 3-7 TOT-FG FG-FGA 6-13 3-6 1-6 6-9 4-7 3-6	3-PT FG-FGA 6-9 1-2 0-4 0-0 0-0	2nd Hair 2nd Hair 5-6 7-8 1-3 3-4 1-3 0-0	f: 6- f: 4- OF 3 0 1 1 2	12 56 6 66 80UN DE 0 0 7 6 2	1.0% 7% IDS TOT 3 0 8 7 4 3	2 0 1 2 2	Gar Gar TP 23 14 3 15 9 6	A 2 4 1 3 1 1	<b>TO</b> 4 3 1 0 0	% BLK 0 0 2 3 1 1	1,1 S 0 2 3 0 2 0	BS I M 38 36 25 38 25 13
3-Pt. FG% F Throw % South Ca ## Player N 13 Chris Wa 31 Chuck Ei 50 Tony Kitt 55 Rolando 15 Carlos Po 21 Tarence	1st Half: 1st Half: rolina 10 ame urren* dson* Brown* chings* Howell* owell Kinsey	2-6 33.3% 3-3 100.0° D-11, 3-7 TOT-FG FG-FGA 6-13 3-6 1-6 6-9 4-7 3-6 1-2	3-PT FG-FGA 6-9 1-2 0-4 0-0 0-0 0-2	2nd Hai 2nd Hai 5-6 7-8 1-3 3-4 1-3 0-0 0-0	f: 6- f: 4- OF 3 0 1 1 2 1 0	12 50 6 66. BOUN DE 0 0 7 6 2 2	1.0% 7% IDS TOT 3 0 8 7 4 3 0	2 0 1 2 2 3	Gar Gar TP 23 14 3 15 9 6 2	A 2 4 1 3 1 1 0	<b>TO</b> 4 3 1 1 0 0 0	% % BLK 0 0 2 3 1 1	1,1 S 0 2 3 0 2 0 0	BS M 38 28 38 28 11 11 11
3-Pt. FG% F Throw % South Ca ## Player N 13 Chris Wa 31 Chuck Ei 31 Chuck Ei 32 Kerbrell I 50 Tony Kits 55 Rolando 15 Carlos Pt 21 Tarence I 30 Michael I	1st Half: 1st Half: rolina 10 ame arren* dson* Brown* chings* Howell* bwell Kinsey Boynton	2-6 33.3% 3-3 100.0° D-11, 3-7 TOT-FG FG-FGA 6-13 3-6 1-6 6-9 4-7 3-6 1-2 0-0	3-PT FG-FGA 6-9 1-2 0-4 0-0 0-0 0-2 0-0 0-0	2nd Hai 2nd Hai 5-6 7-8 1-3 3-4 1-3 0-0 0-0	F: 6-1 F: 4-1 F: 4-1 0F 3 0 1 1 2 1 0 0	12 50 6 66. 80UN DE 0 7 6 2 2 0 0	1.0% 7% IDS TOT 3 0 8 7 4 3 0	2 0 1 2 2 3 1	Gar Gar TP 23 14 3 15 9 6 2 0	A 2 4 1 3 1 1 0 1	<b>TO</b> 4 3 1 0 0 0 0	% BLK 0 0 2 3 1 1 0 0 0	1,1 S 0 2 3 0 2 0 0 0 0	M 36 25 36 25 12 13
3-Pt. FG% F Throw % South Ca ## Player N 13 Chick Ei 32 Kerbrell I 50 Tony Kitt 55 Rolando 15 Carlos Pt 21 Tarence   30 Michael I 05 Jarod Ge	1st Half: 1st Half: rolina 10 ame arren* dson* Brown* chings* Howell* bwell Kinsey Boynton	2-6 33.3% 3-3 100.0° D-11, 3-7 TOT-FG FG-FGA 6-13 3-6 1-6 6-9 4-7 3-6 1-2	3-PT FG-FGA 6-9 1-2 0-4 0-0 0-0 0-2	2nd Hai 2nd Hai 5-6 7-8 1-3 3-4 1-3 0-0 0-0	f: 6- f: 4- OF 3 0 1 1 2 1 0	12 50 6 66. 80UN DE 0 7 6 2 2 0 0	1.0% 7% IDS TOT 3 0 8 7 4 3 0 0 1	2 0 1 2 2 3	Gar Gar TP 23 14 3 15 9 6 2	A 2 4 1 3 1 1 0	<b>TO</b> 4 3 1 1 0 0 0	% % BLK 0 0 2 3 1 1	1,1 S 0 2 3 0 2 0 0	M 38 36 25 38 29 13
3-Pt. FG% F Throw % South Ca ## Player N 13 Chick Ei 32 Kerbrell I 50 Tony Kitt 55 Rolando 15 Carlos Pt 21 Tarence I 30 Michael I 05 Jarod Ge TEAM	1st Half: 1st Half: rolina 10 ame arren* dson* Brown* chings* Howell* bwell Kinsey Boynton	2-6 33.3% 3-3 100.0° D-11, 3-7 TOT-FG FG-FGA 6-13 3-6 1-6 6-9 4-7 3-6 1-2 0-0 0-0	3-PT FG-FGA 6-9 1-2 0-4 0-0 0-0 0-2 0-0 0-0 0-0 0-0	2nd Hai 2nd Hai 5-6 7-8 1-3 3-4 1-3 0-0 0-0 0-0	REI OF 3 0 1 1 2 1 0 0	12 56 6 66. 30UN DE 0 0 7 6 2 2 0 0 1	1.0% 7% IDS TOT 3 0 8 7 4 3 0 0 1 1	2 0 1 2 2 3 1 1	TP 23 14 3 15 9 6 2 0 0	A 2 4 1 3 1 1 0 1 0	<b>TO</b> 4 3 1 0 0 0 0	% BLK 0 0 2 3 1 1 0 0 0	1,1 S 0 2 3 0 2 0 0 0	M 36 25 36 25 12 13
3-Pt. FG% F Throw % South Ca ## Player N 13 Chick Ei 32 Kerbrell I 50 Tony Kitt 55 Rolando 15 Carlos Pt 21 Tarence   30 Michael I 05 Jarod Ge	1st Half: 1st Half: rolina 10 ame arren* dson* Brown* chings* Howell* bwell Kinsey Boynton	2-6 33.3% 3-3 100.0° D-11, 3-7 TOT-FG FG-FGA 6-13 3-6 1-6 6-9 4-7 3-6 1-2 0-0	3-PT FG-FGA 6-9 1-2 0-4 0-0 0-0 0-2 0-0 0-0	2nd Hai 2nd Hai 5-6 7-8 1-3 3-4 1-3 0-0 0-0	F: 6-1 F: 4-1 F: 4-1 0F 3 0 1 1 2 1 0 0	12 50 6 66. 80UN DE 0 7 6 2 2 0 0	1.0% 7% IDS TOT 3 0 8 7 4 3 0 0 1	2 0 1 2 2 3 1	Gar Gar TP 23 14 3 15 9 6 2 0	A 2 4 1 3 1 1 0 1	<b>TO</b> 4 3 1 0 0 0 0	% BLK 0 0 2 3 1 1 0 0 0	1,1 S 0 2 3 0 2 0 0 0 0	M 36 25 38 29 13 4
3-Pt. FG% F Throw % South Ca ## Player N 13 Chick Ei 32 Kerbrell I 50 Tony Kitt 55 Rolando 15 Carlos Pt 21 Tarence I 30 Michael I 05 Jarod Ge TEAM	1st Half: 1st Half: rolina 10 ame irren* dson* Brown* chings* Howell* owell Kinsey Boynton rald	2-6 33.3% 3-3 100.0° D-11, 3-7 TOT-FG FG-FGA 6-13 3-6 1-6 6-9 4-7 3-6 1-2 0-0 0-0	3-PT FG-FGA 6-9 1-2 0-4 0-0 0-0 0-2 0-0 0-0 0-0 0-0	2nd Hai 2nd Hai 5-6 7-8 1-3 3-4 1-3 0-0 0-0 0-0	f: 6-7 f: 4-1 FEE OF 3 OF 1 OF 0 OF 0 OF 8	12 56 6 66. BOUN DE 0 0 7 6 2 2 0 0 1 1 19	3.0% 77% IDS TOT 3 0 8 7 4 3 0 0 1 1 1 27	2 0 1 2 2 3 1 1	Gar Gar TP 23 14 3 15 9 6 2 0 0	A 2 4 1 3 1 1 0 1 0 1 0	<b>TO</b> 4 3 1 0 0 0 0	%6 %6 8 8 0 0 2 3 1 1 0 0 0 0 7	1,1 S 0 2 3 0 2 0 0 0 0 0 7	M 36 25 38 29 13 4
3-Pt. FG% F Throw % South Ca ## Player N 13 Chris Wa 31 Chuck Ei 32 Kerbrell I 55 Rolando 15 Carlos Pt 21 Tarence I 30 Michael I 05 Jarod Ge TEAM Totals	1st Half: 1st Half: rolina 10 ame urren* dson* Brown* chings* Howell Kinsey Boynton rald	2-6 33.3% 3-3 100.0° D-11, 3-7 TOT-FG FG-FGA 6-13 3-6 1-6 6-9 4-7 3-6 1-2 0-0 0-0	3-PT FG-FGA 6-9 1-2 0-4 0-0 0-0 0-2 0-0 0-0 0-0 0-0	2nd Hai 2nd Hai 5-6 7-8 1-3 3-4 1-3 0-0 0-0 0-0 0-0	f: 6-'	12 56 6 66. 30UN DE 0 0 7 6 2 2 0 0 1 1 19	0.0% 7% IDS TOT 3 0 8 7 4 3 0 0 1 1 27	2 0 1 2 2 3 1 1	Gar Gar TP 23 14 3 15 9 6 2 0 0	A 2 4 1 3 1 1 0 1 0 1 3 me:	44.4° 77.8°  TO 4 3 1 0 0 0 0 9	% BLK 0 0 2 3 1 1 0 0 0 7	1,1 S 0 2 3 0 2 0 0 0 0	BS 1 38 36 25 38 25 13 12 5 4

Officials: Tom Eades. Joe Lindsay. Mike Stuart Attendance: 9,065

South Carolina

#### No. 2 Kentucky 66, Arkansas 50 Bud Walton Arena // Feb. 19, 2003 Fayetteville, Ark. // 18,813 // JP Sports TV

Kentucky 21-3, 1	11-0												
	TOT-FG	3-PT		RE	BOUN	IDS							
## Player Name	FG-FGA	FG-FGA	FT-FTA	0F	DE	TOT	PF	TP	Α	T0	BLK	S	MIN
10 Keith Bogans*	4-9	1-6	0-0	0	2	2	2	9	2	3	0	1	23
14 Erik Daniels*	5-7	0-0	0-1	3	3	6	2	10	1	1	0	1	29
04 Gerald Fitch*	6-12	2-5	3-4	2	1	3	1	17	1	1	0	3	31
44 Chuck Hayes*	2-6	0-1	5-7	2	2	4	1	9	1	2	0	1	28
50 Marquis Estill*	0-3	0-0	4-4	1	6	7	3	4	1	0	2	0	20
01 Cliff Hawkins	3-4	0-0	2-3	0	3	3	2	8	0	4	0	3	22
12 Bernard Cote	0-0	0-0	0-0	0	0	0	1	0	0	0	0	0	3
02 Ravi Moss	0-0	0-0	1-2	1	0	1	1	1	0	0	0	0	3
24 Kelenna Azubuike	0-3	0-0	0-0	0	0	0	1	0	0	1	0	0	4
03 Brandon Stockton	0-1	0-1	2-2	0	0	0	0	2	0	0	0	0	3
33 Antwain Barbour	0-0	0-0	2-2	0	1	1	0	2	0	0	0	0	9
40 Jules Camara	2-4	0-1	0-0	2	1	3	3	4	2	0	2	0	22
05 Josh Carrier	0-0	0-0	0-0	0	0	0	0	0	0	0	0	0	3
TEAM				1	4	5							
Totals	22-49	3-14	19-25	12	23	35	17	66	8	12	4	9	200

	1st Half: 12-23 52.2%	2nd Half: 10-26 38.5%	Game: 44.9%	DEADB
3-Pt. FG%	1st Half: 2-9 22.2%	2nd Half: 1-5 20.0%	Game: 21.4%	REBS
F Throw %	1st Half: 10-13 76.9%	2nd Half: 9-12 75.0%	Game: 76.0%	5
Arkansas	7-15, 2-9			

Arkansas /-15, 2-	9												
	TOT-FG	3-PT		RE	BOUN	IDS							
## Player Name	FG-FGA	FG-FGA	FT-FTA	0F	DE	TOT	PF	TP	Α	T0	BLK	S	MIN
11 Eric Ferguson*	5-11	2-6	1-4	0	1	1	1	13	2	2	1	2	35
02 Wenbos Mukubu*	0-4	0-3	0-2	2	4	6	1	0	1	3	0	1	22
24 Jonathon Modica*	3-13	1-4	3-5	3	2	5	3	10	0	2	0	0	28
31 Alonzo Lane*	2-4	0-0	0-0	2	3	5	4	4	1	2	0	0	21
50 Larry Satchell*	3-5	0-0	1-4	4	2	6	3	7	0	1	0	1	30
01 Michael Jones	1-3	0-2	0-0	0	0	0	0	2	0	0	0	0	13
12 Kendrick Davis	4-6	1-3	0-0	0	1	1	2	9	2	2	0	0	12
20 Rashard Sullivan	0-0	0-0	0-0	1	1	2	2	0	0	1	0	1	5
21 Blake Eddins	1-2	1-2	0-0	0	0	0	0	3	0	0	0	0	6
33 Dionisio Gomez	0-6	0-0	0-0	1	1	2	3	0	2	4	0	0	19
04 Carl Baker	0-0	0-0	0-0	1	1	2	1	0	1	0	0	0	6
43 Jamar Blackmon	1-1	0-0	0-0	0	0	0	1	2	0	0	0	0	3
TEAM				1	1	2							
Totals	20-55	5-20	5-15	15	17	32	21	50	9	17	1	5	200

TOTAL FG%	1st Half:	12-29 41.4%	2nd Half:	8-26 30.8%	Game: 36.4%	DEADB
3-Pt. FG%	1st Half:	4-11 36.4%	2nd Half:	1-9 11.1%	Game: 25.0%	REBS
F Throw %	1st Half:	1-3 33.3%	2nd Half:	4-12 33.3%	Game: 33.3%	6

Officials: Andre Pittillo, Larry Rose, J.B. Caldwell Technical fouls: Kentucky-None. Arkansas-None. Attendance: 18,813

1st 36 29 Arkansas

Arkansas 7-16, 2-10

#### LSU 75, Arkansas 56 Maravich Assembly Center // Feb. 22, 2003 Baton Rouge, La. // 6,167

	TOT-FG	3-PT		RE	BOUN	IDS							
## Player Name	FG-FGA	FG-FGA	FT-FTA	0F	DE	TOT	PF	TP	Α	T0	BLK	S	MIN
11 Eric Ferguson*	2-11	1-5	0-0	0	0	0	3	5	2	3	0	3	37
21 Blake Eddins*	0-1	0-0	0-0	0	0	0	1	0	0	0	0	0	9
24 Jonathon Modica*	4-15	0-3	0-0	6	0	6	1	8	0	0	0	0	21
33 Dionisio Gomez*	3-9	2-4	1-3	1	4	5	2	9	1	4	0	2	26
50 Larry Satchell*	0-3	0-0	1-6	4	5	9	2	1	0	4	1	0	29
01 Michael Jones	0-0	0-0	0-0	0	0	0	0	0	0	1	0	0	3
12 Kendrick Davis	6-12	3-7	1-2	1	2	3	4	16	0	2	0	0	21
02 Wenbos Mukubu	2-3	0-1	0-1	0	2	2	1	4	1	2	0	2	7
20 Rashard Sullivan	2-4	0-0	0-0	4	4	8	1	4	0	1	2	1	13
31 Alonzo Lane	1-4	0-0	3-4	2	1	3	3	5	1	1	0	1	17
04 Carl Baker	1-3	0-2	0-0	1	2	3	2	2	0	0	0	0	12
43 Jamar Blackmon	0-0	0-0	2-3	1	0	1	0	2	0	0	0	1	5
TEAM				1	1	2							
Totals	21-65	6-22	8-19	21	21	42	20	56	5	18	3	10	200
TOTAL FG% 1st Half:	6-32 18.8	%	2nd Half	: 15	33 4	5.5%		Gar	ne:	32.3°	%	DE	ADB
3-Pt. FG% 1st Half:	1-10 10.0	%	2nd Half	: 5-	12 41	.7%		Gar	ne:	27.39	%	RE	BS
F Throw % 1st Half:	6-9 66.7%	•	2nd Half	: 2-	10 20	0.0%		Gar	ne:	42.1°	%	4	
LSU 15-9, 4-8													
	TOT-FG	3-PT			BOUN								
## Player Name	FG-FGA	FG-FGA	FT-FTA	0F	DE	TOT		TP	Α	TO	BLK	S	MIN
12 Ronald Dupree*	7-13	2-2	9-9	3	10	13	1	25	1	2	2	1	32
14 Jaime Lloreda*	3-7	0-0	2-4	3	5	8	4	8	0	5	3	1	25
22 Xavier Whipple*	3-4	0-0	0-0	0	1	1	1	6	4	0	0	1	27
03 Torris Bright*	4-7	2-3	0-0	1	1	2	1	10	5	0	0	2	32
41 Collis Temple III*	2-9	0-3	4-4	0	3	3	2	8	2	1	0	1	23
00 Brian Green	0-1	0-0	1-2	0	0	0	0	1	0	0	0	0	2
10 Charlie Thompson	0-0	0-0	0-0	0	1	1	1	0	0	3	0	0	3
11 Josh Maravich	0-0	0-0	0-0	0	0	0	0	0	0	0	0	0	1
02 Darrel Mitchell	1-1	0-0	4-4	0	1	1	2	6	1	0	0	1	17
20 Tim Bush	0-1	0-0	0-0	0	2	2	1	0	0	1	0	0	3
42 Antonio Hudson	U-1	0-0	0-0	-	-	-			-				
in function induced	2-6	0-2	0-0	1	2	3	3	4	2	3	0	2	20
44 Thomas Davis				-	-	-		4	2	3	0	0	20 1
	2-6	0-2	0-0	1	2	3	3		_	-	-	-	
44 Thomas Davis	2-6 0-0	0-2 0-0	0-0 0-0	1	2	3	3	0	0	0	0	0	1
44 Thomas Davis 54 Brad Bridgewater	2-6 0-0	0-2 0-0	0-0 0-0	1	2 1 0	3 1 0	3	0	0	0	0	0	1
44 Thomas Davis 54 Brad Bridgewater TEAM Totals TOTAL FG% 1st Half:	2-6 0-0 3-3	0-2 0-0 0-0 4-10	0-0 0-0 1-2	1 0 0 8 8: 9-2	2 1 0 3 30	3 1 0 3 38	3 0 1	0 7 <b>75</b> Gar	0 0 15	0	0 0 5	0 0	1 14 200 ADB
44 Thomas Davis 54 Brad Bridgewater TEAM Totals  TOTAL FG% 1st Half: 3-Pt. FG% 1st Half:	2-6 0-0 3-3 25-52 16-29 55.3	0-2 0-0 0-0 4-10	0-0 0-0 1-2 21-25 2nd Half	1 0 0 8 8: 9-2	2 1 0 3 30 33 4 50.	3 1 0 3 38 .1%	3 0 1	0 7 <b>75</b> Gar Gar	0 0 15 ne:	0 0 15	0 0 5 %	0 0 9	1 14 200 ADB

Officials: Doug Shows, Bert Smith, David Day Technical fouls: Arkansas-None. Louisiana St.-None.
Attendance: 6,167


Score by Periods	1st	2nd	Total
Arkansas	19	37	56
Louisiana St.	49	26	75

#### Arkansas 60, Vanderbilt 50 Memorial Gym // Feb. 26, 2003 Nashville, Tenn. // 9,681

Arkansas 8-16, 3	-10												
	TOT-FG	3-PT		RE	BOUN	IDS							
## Player Name	FG-FGA	FG-FGA	FT-FTA	0F	DE	TOT	PF	TP	Α	T0	BLK	S	MI
11 Eric Ferguson*	3-10	1-3	7-9	1	7	8	2	14	5	4	0	2	36
20 Rashard Sullivan*	2-5	0-0	0-0	2	7	9	2	4	0	1	0	0	23
24 Jonathon Modica*	4-9	2-4	2-2	1	5	6	0	12	0	2	0	1	19
33 Dionisio Gomez*	4-9	0-2	2-4	3	2	5	2	10	0	1	1	0	25
50 Larry Satchell*	0-2	0-0	0-0	1	2	3	4	0	1	2	2	3	21
01 Michael Jones	1-2	0-1	0-0	1	1	2	0	2	1	1	0	1	8
12 Kendrick Davis	3-9	3-6	2-2	0	2	2	0	11	2	0	0	0	21
02 Wenbos Mukubu	0-0	0-0	0-0	0	1	1	0	0	0	0	0	0	2
31 Alonzo Lane	0-3	0-0	0-0	0	2	2	4	0	1	0	0	0	10
04 Carl Baker	3-6	1-2	0-0	0	5	5	1	7	1	1	2	0	28
43 Jamar Blackmon	0-1	0-0	0-0	1	0	1	0	0	1	0	0	0	7
TEAM				2		2				2			
Totals	20-56	7-18	13-17	12	34	46	15	60	12	14	5	7	200
TOTAL FG% 1st Half: 3-Pt. FG% 1st Half:	11-31 35.5 5-11 45.5 2-2 100.0	%	2nd Hali 2nd Hali 2nd Hali	f: 2-	7 28.	6%		Gar	ne: 3	35.7 38.9 76.5	%		ADB BS
TOTAL FG% 1st Half: 3-Pt. FG% 1st Half:	5-11 45.5° 2-2 100.0°	%	2nd Hal	f: 2-	7 28.	6%		Gar	ne: 3	38.9	%	RE	ADB BS
TOTAL FG% 1st Half: 3-Pt. FG% 1st Half: F Throw % 1st Half: Vanderbilt 10-14	5-11 45.5° 2-2 100.0°	%	2nd Hal	f: 2- f: 11- REI	7 28. -15 7	6% 3.3%		Gar	ne: 3	38.9	%	RE	
TOTAL FG% 1st Half: 3-Pt. FG% 1st Half: F Throw % 1st Half: Vanderbilt 10-14;	5-11 45.5° 2-2 100.0° , <b>3-10</b> TOT-FG FG-FGA	% % 3-PT FG-FGA	2nd Hali 2nd Hali FT-FTA	f: 2- f: 11- REI OF	7 28. -15 7 BOUN	6% 3.3% IDS TOT	• •	Gar Gar	ne: i	38.9 76.5	% % BLK	RE 1	BS MII
TOTAL FG% 1st Half: 3-Pt. FG% 1st Half: F Throw % 1st Half: Vanderbilt 10-14	5-11 45.5 2-2 100.0 3-10 TOT-FG	% % 3-PT	2nd Hali 2nd Hali	f: 2- f: 11- REI	7 28. -15 7	6% 3.3% IDS	PF 4	Gar	me: 1	38.9 76.5	%	RE 1	<b>MI</b> 35
TOTAL FG% 1st Half: 3-Pt. FG% 1st Half: F Throw % 1st Half: Vanderbilt 10-14;	5-11 45.5° 2-2 100.0° , <b>3-10</b> TOT-FG FG-FGA	% % 3-PT FG-FGA	2nd Hali 2nd Hali FT-FTA	f: 2- f: 11- REI OF	7 28. -15 7 BOUN	6% 3.3% IDS TOT	• •	Gar Gar	ne: i	38.9 76.5	% % BLK	RE 1	BS MII
TOTAL FG% 1st Half: 3-Pt. FG% 1st Half: F Throw % 1st Half: Vanderbilt 10-14; ## Player Name  11 Russell Lakey*	5-11 45.5° 2-2 100.0° , 3-10 TOT-FG FG-FGA 2-6	% % 3-PT FG-FGA 1-3	2nd Hali 2nd Hali FT-FTA 1-2	f: 2- f: 11- REI OF	7 28. -15 7 BOUN DE 4 2	6% 3.3% IDS TOT 5	4	Gar Gar TP	ne: i	38.9 76.5 TO	% % <b>BLK</b> 0	RE 1 S	<b>MI</b> 35
TOTAL FG% 1st Half: 3-Pt. FG% 1st Half: F Throw % 1st Half: Vanderbilt 10-14, ## Player Name 11 Russell Lakey* 22 Brian Thornton* 33 Jason Holwerda* 35 Matt Freije*	5-11 45.5° 2-2 100.0° 3-10 TOT-FG FG-FGA 2-6 3-11	% % 3-PT FG-FGA 1-3 0-0	2nd Hali 2nd Hali FT-FTA 1-2 2-4	f: 2- f: 11- REI OF 1	7 28. -15 7 BOUN DE 4	6% 3.3% IDS TOT 5 4	4	Gar Gar TP 6 8	ne: i	76.5° 76.6° 70 4	% % <b>BLK</b> 0	RE 1 S 1 1	MII 35 26
TOTAL FG% 1st Half: 3-Pt. FG% 1st Half: F Throw % 1st Half:  Vanderbilt 10-14; ## Player Name 11 Russell Lakey* 02 Brian Thornton* 03 Jason Holwerda*	5-11 45.5° 2-2 100.0° 3-10 TOT-FG FG-FGA 2-6 3-11 3-5	% % 3-PT FG-FGA 1-3 0-0 0-2	2nd Hali 2nd Hali FT-FTA 1-2 2-4 0-1	F: 2- F: 11- REI OF 1 2	7 28. -15 7 BOUN DE 4 2	6% 3.3% IDS TOT 5 4 1 3 4	4 2 3	Gar Gar TP 6 8 6	A 8 0	76.5 76.5 70 4 0	% % <b>BLK</b> 0 0	RE 1 1 1 0	MII 35 26 19
TOTAL FG% 1st Half: 3-Pt. FG% 1st Half: F Throw % 1st Half: Vanderbilt 10-14, ## Player Name 11 Russell Lakey* 22 Brian Thornton* 33 Jason Holwerda* 35 Matt Freije*	5-11 45.5° 2-2 100.0° , 3-10 TOT-FG FG-FGA 2-6 3-11 3-5 5-16	% % 3-PT FG-FGA 1-3 0-0 0-2 3-8	2nd Hali 2nd Hali FT-FTA 1-2 2-4 0-1 2-2	F: 2- F: 11- REI OF 1 2 0	7 28. -15 7 BOUN DE 4 2 1 2	6% 3.3% IDS TOT 5 4 1 3 4 0	4 2 3 3	<b>Gar Gar TP</b> 6 8 6 15	A 8 0 1 1	76.5° 76.5° 70 4 0	% % % BLK 0 0 2 2 2	S 1 1 0 1	MII 35 26 19 30
TOTAL FG% 1st Half: 3-PL. FG% 1st Half: FThrow % 1st Half: Vanderbilt 10-14, ## Player Name 11 Russell Lakey* 02 Brian Thornton* 03 Jason Holwerda* 35 Matt Freije* 44 Corey Smith*	5-11 45.5° 2-2 100.0° , 3-10 TOT-FG FG-FGA 2-6 3-11 3-5 5-16 1-4	3-PT FG-FGA 1-3 0-0 0-2 3-8 1-3	2nd Hali 2nd Hali FT-FTA 1-2 2-4 0-1 2-2 0-2	REI 0F 1 2 0 1	7 28. -15 7 BOUN DE 4 2 1 2 3	6% 3.3% IDS TOT 5 4 1 3 4	4 2 3 3 5	Gar Gar TP 6 8 6 15 3 0 4	A 8 0 1 1 0	76.5 76.5 70 4 0 1 2 2 1	% BLK 0 0 2 2 1	RE 1 1 0 1 0 0	MII 35 26 19 30 16
TOTAL F6% 1st Half: 3-Pt. F6% 1st Half: 1st Ha	5-11 45.5° 2-2 100.0° , 3-10 TOT-FG FG-FGA 2-6 3-11 3-5 5-16 1-4 0-6	3-PT FG-FGA 1-3 0-0 0-2 3-8 1-3 0-5	2nd Hali 2nd Hali FT-FTA 1-2 2-4 0-1 2-2 0-2 0-2	REI 0F 1 2 0 1 1	7 28. -15 7 BOUN DE 4 2 1 2 3 0	6% 3.3% IDS TOT 5 4 1 3 4 0	4 2 3 3 5 0	Gar Gar TP 6 8 6 15 3 0	A 8 0 1 1 0	76.5 76.5 4 0 1 2 2	BLK 0 0 2 2 1	S 1 1 0 1 0 0 0	MIII 35 26 19 30 16
TOTAL F6% 1st Half: 3-Pt. F6% 1st Half: F Throw % 1st Half: Vanderbilt 10-14, ## Player Name 11 Russell Lakey* 02 Brian Thornton* 03 Mant Freije* 44 Corey Smith* 01 Mario Moore 13 D. Przyłyszewski	5-11 45.5' 2-2 100.0' , 3-10 TOT-FG FG-FGA 2-6 3-11 3-5 5-16 1-4 0-6 2-4	3-PT FG-FGA 1-3 0-0 0-2 3-8 1-3 0-5	2nd Hali 2nd Hali FT-FTA 1-2 2-4 0-1 2-2 0-2 0-0 0-0	REI 0F 1 2 0 1 1 0 0	7 28. -15 7 BOUN DE 4 2 1 2 3 0 1	6% 3.3% IDS TOT 5 4 1 3 4 0	4 2 3 3 5 0	Gar Gar TP 6 8 6 15 3 0 4	A 8 0 1 1 0 0 0	76.5 76.5 70 4 0 1 2 2 1	BLK 0 0 2 1 0	S 1 1 0 1 0 0 1 1	MII 35 26 19 30 16 12
TOTAL FG% 1st Half: 3-Pt. FG% 1st Half: F Throw % 1st Half: Vanderbilt 10-14, ## Player Name 11 Russell Lakey' 20 Brian Thornton* 33 Jason Holwerta* 35 Matt Freije* 44 Corey Smith* 01 Mario Moore 13 D. Przybyszewski 24 Scott Hundley	5-11 45.5' 2-2 100.0' 7 3-10 TOT-FG FG-FGA 2-6 3-11 3-5 5-16 1-4 0-6 2-4 1-5	3-PT FG-FGA 1-3 0-0 0-2 3-8 1-3 0-5 0-1	PT-FTA 1-2 2-4 0-1 2-2 0-2 0-0 0-0 0-0	REI 0F 1 2 0 1 1 0 0 4	7 28. -15 7 BOUN DE 4 2 1 2 3 0 1 7	6% 3.3% IDS TOT 5 4 1 3 4 0 1	4 2 3 3 5 0 0 3	Gar Gar TP 6 8 6 15 3 0 4 2	A 8 0 1 1 0 0 0 3	76.5°  TO 4 0 1 2 1 0 2	BLK 0 0 2 2 1 0 0	S 1 1 0 0 1 0 0 1 0	MIII 35 26 19 30 16 12 14 25
TOTAL F6% 1st Half: 3-Pt. F6% 1st Half: F Throw % 1st Half: Vanderbilt 10-14, ## Player Name 11 Russell Lakey* 02 Brian Thornton* 35 Matt Freije* 44 Corey Smith* 01 Mario Moore 13 D. Przybyszewski 24 Scott Hundley 33 Julian Terrell	5-11 45.5' 2-2 100.0' 7 3-10 TOT-FG FG-FGA 2-6 3-11 3-5 5-16 1-4 0-6 2-4 1-5	3-PT FG-FGA 1-3 0-0 0-2 3-8 1-3 0-5 0-1	PT-FTA 1-2 2-4 0-1 2-2 0-2 0-0 0-0 0-0	REI 0F 1 2 0 1 1 0 4 2	7 28. -15 7 BOUN DE 4 2 1 2 3 0 1 7 4	6% 3.3% IDS TOT 5 4 1 3 4 0 1 111 6	4 2 3 3 5 0 0 3	Gar Gar TP 6 8 6 15 3 0 4 2	A 8 0 1 1 0 0 0 3	76.5°  TO 4 0 1 2 1 0 2	BLK 0 0 2 1 0 0 0 3	S 1 1 0 0 1 0 0 1 0	MI 35 26 19 30 16 12 14 25 23
TOTAL FG% 1st Half: 3-Pt. FG% 1st Half: F Throw % 1st Half: Vanderbilt 10-14, ## Player Name 11 Russell Lakey* 02 Brian Thornton* 03 Jason Holwerda* 35 Matt Freije* 44 Corey Smith* 10 Mario Moore 13 D. Przybyszewski 24 Scott Hundley 13 Julian Terrell TEAM Totals	5-11 45.5' 2-2 100.0' 3-10 TOT-FG FG-FGA 2-6 3-11 3-5 5-16 1-4 0-6 2-4 1-5 1-3 18-60	3-PT FG-FGA 1-3 0-0 0-2 3-8 1-3 0-5 0-1 0-1 0-1 0-0	2nd Hali 2nd Hali 2nd Hali 1-2 2-4 0-1 2-2 0-2 0-0 0-0 0-0 4-4	REI 0F 1 2 0 1 1 0 0 4 2 2 13	7 28. -15 7 BOUN DE 4 2 1 2 3 0 1 7 4 3 27	6% 3.3% IDS TOT 5 4 1 3 4 0 1 11 6 5 40	4 2 3 5 0 0 3	Gar Gar TP 6 8 6 15 3 0 4 2 6	A 8 0 1 1 0 0 0 3 1 14	70 4 0 1 2 1 0 2 1	BLK 0 0 2 2 1 0 0 0 3	S 1 1 0 0 1 0 2 6	MII 35 26 19 30 16 12 14 25 23
TOTAL FG% 1st Half: 3-Pt. FG% 1st Half: F Throw % 1st Half: Vanderbilt 10-14, ## Player Name 11 Russell Lakey' 20 Brian Thornton* 30 Jason Holwerfa* 35 Matt Freije* 44 Corey Smith* 01 Mario Moore 10 Mario Moore 13 D. Przybyszewski 24 Scott Hundley 33 Julian Terrell TEAM Totals  TOTAL FG% 1st Half:	5-11 45.5' 2-2 100.0' 3-10 TOT-FG FG-FGA 2-6 3-11 3-5 5-16 1-4 0-6 2-4 1-5 1-3 18-60	3-PT FG-FGA 1-3 0-0 0-2 3-8 1-3 0-5 0-1 0-1 0-0 5-23	2nd Hali 2nd Hali 1-2 2-4 0-1 2-2 0-2 0-0 0-0 0-0 4-4	REI 0F 1 2 0 1 1 0 0 4 2 2 13	7 28. -15 7 BOUN DE 4 2 1 2 3 0 1 7 4 3 27	6% 3.3% IDS TOT 5 4 1 3 4 0 1 111 6 5 40	4 2 3 5 0 0 3	Gar Gar TP 6 8 6 15 3 0 4 2 6	A 8 0 1 1 0 0 0 3 1 14 me:	76.5 TO 4 0 1 2 1 0 2 1	BLK 0 0 2 2 1 0 0 3 8	S 1 1 0 0 1 0 2 6 DE	MIII 35 26 19 30 16 12 14 25

Officials: Reggie Cofer, Mike Stuart, Ed Corbett Technical fouls: Arkansas-None. Vanderbilt-None

1st 29 29 Score by Periods Arkansas Vanderbilt



Eric Ferguson had 14 points, eight rebounds and five assists in the win at Vanderbilt, and secured the win by going seven of nine at the line.

#### Arkansas 53, No. 20 Mississippi St. 51 Bud Walton Arena // March 1, 2003 Fayetteville, Ark. // 16,983 // JP Sports TV

Miss	issippi	St.	18-7,	8-6
			TO	T-FG

	TOT-FG 3-PT REBOUNDS												
## Player Name	FG-FGA	FG-FGA	FT-FTA	0F	DE	TOT	PF	TP	Α	T0	BLK	S	MIN
15 Timmy Bowers*	9-17	6-9	0-0	3	2	5	2	24	0	1	0	1	36
22 D. Zimmerman*	1-4	1-2	0-0	1	3	4	2	3	9	2	0	2	35
31 Ontario Harper*	1-4	0-2	1-2	0	1	1	2	3	0	3	0	0	33
33 Mario Austin*	2-6	0-0	1-2	0	1	1	0	5	1	1	0	2	35
44 Michal Ignerski*	4-7	2-3	1-2	1	1	2	2	11	0	1	0	1	26
11 Marcus Campbell	0-1	0-0	0-0	0	1	1	0	0	0	0	2	0	3
23 Winsome Frazier	1-7	1-6	0-0	0	0	0	0	3	3	0	0	0	16
32 Branden Vincent	1-1	0-0	0-0	2	1	3	2	2	1	0	0	1	14
34 Lincoln Smith	0-1	0-0	0-0	0	1	1	0	0	0	0	0	0	2
TEAM				2	6	8							
Totals	19-48	10-22	3-6	9	17	26	10	51	14	8	2	7	200
TOTAL FG% 1st Half:	11-27 40.	7%	2nd Hal	f: 8-2	1 38	.1%		Gar	ne: 3	39.6°	%	DE	ADB
3-Pt. FG% 1st Half:	7-16 43.8	%	2nd Hal	f: 3-6	50.	0%		Gar	ne:	45.5°	%	RE	BS
F Throw % 1st Half:	1-2 50.0%		2nd Hal	f: 2-	4 50.	.0%		Gar	ne:	50.0°	%	2	

#### Arkansas 9-16, 4-10 TOT-FG 3-PT

	101-га	3-P1		nE	DUUI	พบจ							
## Player Name	FG-FGA	FG-FGA	FT-FTA	0F	DE	TOT	PF	TP	Α	T0	BLK	S	MIN
11 Eric Ferguson*	6-12	3-7	0-2	0	5	5	0	15	2	4	0	0	39
20 Rashard Sullivan*	1-1	0-0	0-0	0	2	2	3	2	0	2	0	0	11
24 Jonathon Modica*	3-7	2-5	0-2	2	5	7	2	8	2	1	0	0	27
33 Dionisio Gomez*	4-7	0-1	0-0	0	1	1	1	8	1	1	0	0	36
50 Larry Satchell*	4-4	0-0	2-3	3	6	9	3	10	1	2	4	2	37
01 Michael Jones	0-1	0-0	0-0	0	1	1	0	0	0	1	0	0	6
12 Kendrick Davis	3-7	2-4	1-1	0	0	0	1	9	3	1	0	0	15
02 Wenbos Mukubu	0-0	0-0	0-0	1	0	1	0	0	0	0	0	0	1
31 Alonzo Lane	0-1	0-0	0-0	0	0	0	0	0	0	0	0	0	3
04 Carl Baker	0-3	0-2	1-2	1	1	2	0	1	1	0	0	0	24
43 Jamar Blackmon	0-1	0-0	0-0	1	0	1	0	0	0	0	0	0	1
TEAM				1		1							
Totals	21-44	7-19	4-10	9	21	30	10	53	10	12	4	2	200
TOTAL FG% 1st Half:	9-26 34.6	%	2nd Hal	f: 12	-18 6	6.7%		Gar	ne:	47.7	%	DE	ADB
2 04 500/ 4-4 11-16	4 0 40 50		0-4 11-1		44 5	4 50/				20.00	n/	DE	ne

Officials: Andre Pattillo, Doug Shows, Mike Stuart Technical fouls: Mississippi St.-None. Arkansas-None. Attendance: 16,983

Score by Periods	1st	2nd	Total
Mississippi St.	30	21	51
Arkansas	22	31	53

#### Auburn 69, Arkansas 54 Beard-Eaves Coliseum // March 5, 2003 Auburn, Ala. // 6,814

#### Arkansas 9-17, 4-11 TOT-FG 3-PT

	101-ru	3°F I		nE	buui	iDo							
## Player Name	FG-FGA	FG-FGA	FT-FTA	0F	DE	TOT	PF	TP	Α	T0	BLK	S	MIN
11 Eric Ferguson*	4-14	2-7	1-2	1	2	3	2	11	2	1	0	3	36
20 Rashard Sullivan*	4-6	0-0	0-2	5	5	10	4	8	0	1	1	0	33
24 Jonathon Modica*	1-7	0-2	0-0	2	0	2	2	2	0	3	0	2	24
33 Dionisio Gomez*	2-5	0-0	3-4	4	9	13	2	7	1	4	0	1	30
50 Larry Satchell*	1-3	0-0	0-2	1	4	5	5	2	0	0	1	1	19
12 Kendrick Davis	4-13	2-7	2-2	0	1	1	1	12	2	1	0	0	22
02 Wenbos Mukubu	2-4	0-2	5-6	0	1	1	3	9	0	1	0	1	11
21 Blake Eddins	1-3	0-2	0-0	0	0	0	0	2	1	0	0	0	6
31 Alonzo Lane	0-0	0-0	0-0	0	0	0	0	0	0	1	0	0	2
04 Carl Baker	0-3	0-2	1-2	0	4	4	0	1	0	2	0	1	16
43 Jamar Blackmon	0-0	0-0	0-0	0	0	0	1	0	0	1	0	0	1
TEAM				2	1	3							
Totals	19-58	4-22	12-20	15	27	42	20	54	6	15	2	9	200
TOTAL FG% 1st Half:	8-26 30.8	%	2nd Hal	f: 11	-32 3	4.4%		Gar	ne:	32.8	%	DE	ADB
3-Pt. FG% 1st Half:	1-9 11.1%		2nd Hal	f: 3-	13 23	3.1%		Gar	ne:	18.2	%	RE	BS
F Throw % 1st Half:	1-4 25.0%	•	2nd Hal	f: 11	-16 6	8.8%		Gar	ne:	60.0	%	5,1	1
Auburn 19-9, 8-7													
	TOT-FG	3-PT		RE	BOUN	IDS							
## Diames Name	EC ECA	FO FOA	ET ETA	0.5	DE	TOT	nr	TD		TO	DI I/		

	101-FG	3-PI		KE	SUUI	เบร							
## Player Name	FG-FGA	FG-FGA	FT-FTA	0F	DE	TOT	PF	TP	Α	T0	BLK	S	MIN
11 Derrick Bird*	5-13	3-8	7-8	1	5	6	0	20	1	1	0	0	34
22 Lewis Monroe*	1-4	1-4	5-6	0	3	3	2	8	5	2	0	3	33
03 Marquis Daniels*	6-17	1-5	2-5	2	5	7	3	15	5	1	1	2	34
34 Kyle Davis*	3-5	0-0	1-3	0	2	2	4	7	0	1	4	0	20
04 M. Killingsworth*	2-5	1-1	3-5	1	2	3	5	8	0	2	0	0	18
13 Brandon Robinson	5-7	0-1	0-0	1	5	6	2	10	2	2	0	2	32
24 Nathan Watson	0-2	0-1	0-0	2	1	3	0	0	3	1	0	2	10
32 Rodney Tucker	0-0	0-0	0-0	0	1	1	0	0	0	0	1	0	3
33 Donny Calton	0-0	0-0	1-2	1	0	1	1	1	0	0	0	0	10
35 Jonathan Lewis	0-1	0-0	0-0	0	0	0	0	0	0	1	0	0	1
55 Chris Lollar	0-0	0-0	0-0	0	0	0	0	0	0	0	0	0	5
TEAM				1	2	3							
Totals	22-54	6-20	19-29	9	26	35	17	69	16	11	6	9	200

2nd Half: 0-5 00.0%

2nd Half: 12-20 60.0%

Game: 30.0% REBS

Game: 65.5%

Officials: Karl Hess, Rick Crawford, Keith Maxwell Technical fouls: Arkansas-None. Auburn-None. Attendance: 6,814

3-Pt. FG% 1st Half: 6-15 40.0% F Throw % 1st Half: 7-9 77.8%

Score by Periods	1st	2nd	Total
Arkansas	18	36	54
Auburn	35	34	69



Wen Mukubu came on down the stretch last year, scoring nine points at Auburn, and finishing with six points and four rebounds against LSU in the SEC Tournament.

#### Ole Miss 64, Arkansas 54 Bud Walton Arena // March 8, 2003 Fayetteville, Ark. // 17,236

#### Ole Miss 13-14, 4-12

	101-FG	3-PI		KE	RUUN	เบร							
## Player Name	FG-FGA	FG-FGA	FT-FTA	0F	DE	TOT	PF	TP	Α	T0	BLK	S	MIN
01 Aaron Harper*	4-7	1-3	1-2	0	1	1	0	10	1	1	1	2	30
15 David Sanders*	5-12	1-3	12-13	4	6	10	0	23	0	2	0	3	36
23 Justin Reed*	5-12	1-1	4-6	1	4	5	2	15	1	2	1	1	36
32 Emmanuel Wade*	3-4	1-1	3-4	0	1	1	1	10	1	3	0	0	33
40 Derrick Allen*	1-5	0-0	0-0	0	2	2	4	2	0	2	0	0	18
12 Justin Johnson	0-0	0-0	0-0	0	1	1	0	0	1	0	0	0	3
02 Trey Pearson	1-2	1-2	1-2	0	1	1	2	4	1	1	0	1	26
33 Chris Rhodes	0-1	0-0	0-0	1	1	2	4	0	0	1	0	0	16
04 Kendrick Fox	0-0	0-0	0-0	0	0	0	2	0	0	0	1	0	2
TEAM				2	2	4							
Totals	19-43	5-10	21-27	8	19	27	15	64	5	12	3	7	200
	11-24 45.8		2nd Hal							44.2			ADB
	4-5 80.0%		2nd Hal							50.0			BS
F Throw % 1st Half:	10-13 76.	9%	2nd Hal	f: 11	14 7	8.6%		Gai	ne:	77.8	%	6	

#### Arkansas 9-18, 4-12

	TOT-FG	3-PT		REE	BOUN	IDS							
Player Name	FG-FGA	FG-FGA	FT-FTA	0F	DE	TOT	PF	TP	Α	T0	BLK	S	MIN
Eric Ferguson*	2-8	2-5	2-3	1	0	1	5	8	5	3	0	2	35
Blake Eddins*	0-1	0-1	0-0	0	0	0	1	0	0	0	0	0	3
Alonzo Lane*	0-1	0-0	0-0	0	0	0	1	0	0	0	1	0	13
Dionisio Gomez*	6-10	1-1	2-4	1	6	7	2	15	0	3	0	1	32
Carl Baker*	2-7	0-3	0-0	1	2	3	4	4	2	1	0	0	22
Michael Jones	0-0	0-0	0-0	0	0	0	0	0	0	0	0	0	1
Kendrick Davis	6-14	3-8	1-2	2	1	3	2	16	2	3	0	1	28
Wenbos Mukubu	0-0	0-0	0-0	0	0	0	0	0	0	0	0	0	1
Rashard Sullivan	0-1	0-0	0-0	1	4	5	0	0	0	0	2	2	22
Jonathon Modica	1-6	0-4	1-2	0	4	4	2	3	0	2	0	0	21
Larry Satchell	3-4	0-0	2-4	3	1	4	3	8	0	0	4	1	22
TEAM				1		1							
Totals	20-52	6-22	8-15	10	18	28	20	54	9	12	7	7	200
TAL FG% 1st Half: !	9-25 36.09	%	2nd Half	: 11-	27 4	0.7%		Gar	ne:	38.5°	%	DE	ADB
Pt. FG% 1st Half:	1-10 10.09	%	2nd Half	: 5-	12 41	1.7%		Gar	ne:	27.3°	%	RE	BS
hrow % 1st Half: 4	4-8 50.0%		2nd Half	: 4-	7 57.	1%		Gar	ne:	53.3	%	8	
	Blake Eddins* Alonzo Lane* Dionisio Gomez* Carl Baker* Michael Jones Kendrick Jones Wentos Mukubu Rashard Sullivan Jonathon Modica Larry Satchell TEAM TOTALS TALE F6% 1st Half: PL F6% 1st Half:	Player Name   E6-EGA	Player Name	Player Name	Player Name	Player Kanne	Player Kanne	Player Name	Player Name	Player Kame	Player Kanea	Player Kanne	Player Manne

Officials: Bruce Benedict, Olandis Poole, Bert Smith Technical fouls: Ole Miss-None. Arkansas-None.

Score by Periods	1st	2nd	Tot
Ole Miss	36	28	64
Arkansas	23	31	54

#### LSU 85, Arkansas 56 Louisiana Superdome // March 13, 2003 New Orleans, La. // 11,430 // JP Sports TV **SEC Tournament**

## Arkansas 9-19

	101-FG	I-FG 3-PI				KEROONDS							
## Player Name	FG-FGA	FG-FGA	FT-FTA	0F	DE	TOT	PF	TP	Α	T0	BLK	S	MIN
11 Eric Ferguson*	0-3	0-2	0-0	0	0	0	5	0	3	5	0	0	23
12 Kendrick Davis*	5-12	3-5	0-0	0	3	3	2	13	1	2	0	0	21
20 Rashard Sullivan*	3-9	0-0	0-2	4	3	7	5	6	0	1	0	2	18
33 Dionisio Gomez*	0-4	0-0	0-2	0	1	1	4	0	0	1	0	1	13
50 Larry Satchell*	1-4	0-0	0-0	4	4	8	5	2	0	3	1	1	23
01 Michael Jones	2-6	2-5	0-0	1	4	5	0	6	0	0	0	0	17
02 Wenbos Mukubu	3-9	0-1	0-1	1	3	4	0	6	4	1	0	1	23
21 Blake Eddins	0-1	0-1	0-0	0	1	1	1	0	0	0	0	0	6
24 Jonathon Modica	6-12	3-5	3-4	3	1	4	5	18	0	0	0	1	22
31 Alonzo Lane	0-0	0-0	1-2	0	0	0	0	1	0	1	0	0	7
04 Carl Baker	2-7	0-2	0-0	0	5	5	1	4	0	1	1	0	23
43 Jamar Blackmon	0-1	0-1	0-0	0	0	0	0	0	1	0	0	0	4
TEAM				2		2							
Totals	22-68	8-22	4-11	15	25	40	28	56	9	15	2	6	200
TOTAL FG% 1st Half:	8-30 26.7	%	2nd Hali	f: 14	-38 3	6.8%		Gar	ne:	32.4	%	DE	ADB
3-Pt. FG% 1st Half:	1-7 14.3%		2nd Hali	f: 7-	15 46	6.7%		Gar	ne:	36.4	%	RE	BS
F Throw % 1st Half:	2-4 50.0%	•	2nd Hali	f: 2-	7 28.	6%		Gar	ne:	36.4	%	3,	2

#### Louisiana St. 20-9

	TOT-FG	3-PT		RE	BOUN	IDS							
## Player Name	FG-FGA	FG-FGA	FT-FTA	0F	DE	TOT	PF	TP	Α	T0	BLK	S	MIN
12 Ronald Dupree*	4-7	0-0	6-8	0	10	10	0	14	2	1	0	2	29
14 Jaime Lloreda*	2-6	0-0	1-2	4	2	6	2	5	2	5	1	0	24
22 Xavier Whipple*	2-2	0-0	3-4	0	1	1	2	7	2	0	0	1	23
03 Torris Bright*	5-9	4-7	3-9	0	3	3	3	17	5	2	0	1	29
41 Collis Temple III*	5-10	3-7	5-6	0	1	1	2	18	0	1	0	0	23
00 Brian Green	0-1	0-0	0-0	0	0	0	0	0	0	0	0	0	1
10 Charlie Thompson	2-2	0-0	0-0	0	1	1	0	4	0	1	0	0	8
11 Josh Maravich	0-0	0-0	0-0	0	0	0	0	0	0	1	0	0	1
02 Darrel Mitchell	3-5	2-4	1-2	0	2	2	1	9	1	0	0	0	22
20 Tim Bush	0-0	0-0	0-0	0	0	0	0	0	1	0	0	0	2
32 Paul Wolfert	0-0	0-0	0-0	0	0	0	0	0	1	0	0	0	1
42 Antonio Hudson	2-6	1-3	2-2	2	2	4	0	7	1	0	2	0	22
54 Brad Bridgewater	1-6	0-0	2-4	1	3	4	2	4	0	2	1	0	15
TEAM					4	4							
Totals	26-54	10-21	23-37	7	29	36	12	85	15	13	4	4	200

TOTAL F6% 1st Half: 15-27 55.6% 2nd Half: 26-54 48.1% Game: 48.1% 3-PL F6% 1st Half: 8-15 53.3% 2nd Half: 10-21 47.6% Game: 47.6% F Throw% 1st Half: 7-9 77.8% 2nd Half: 23-37 62.2% Game: 62.2%

Officials: John Clougherty, Rick Crawford, Pat Adams Technical fouls: Arkansas-None. Louisiana St.-None. Attendance: 11,430

1st	2nd	lota
19	37	56
45	40	85
		19 37







126



# 2003 SOUTHEASTERN CONFERENCE STANDINGS

Western Division												
	SEC	Pct.	Home	Away	Div.	ALL	Pct.	Home	Away	Neutral	Last 10	Streak
Mississippi State#	9-7	.563	7-1	2-6	7-3	21-10	.677	12-2	4-6	5-2	5-5	L2
Auburn	8-8	.500	5-3	3-5	6-4	22-12	.647	13-4	4-5	5-3	5-5	L1
LSU	8-8	.500	6-2	2-6	5-5	21-11	.656	16-2	2-6	3-3	7-3	L2
Alabama	7-9	.438	6-2	1-7	5-5	17-12	.586	13-2	1-8	3-2	4-6	L3
Arkansas	4-12	.250	3-5	1-7	3-7	9-19	.321	8-8	1-9	0-2	2-8	L3
Ole Miss	4-12	.250	2-6	2-6	4-6	14-15	.483	10-6	3-8	1-1	1-9	L1
# Western Division	r Champio	n										
<b>Eastern Division</b>												
	SEC	Pct.	Home	Away	Div.	ALL	Pct.	Home	Away	Neutral	Last 10	Streak
Kentucky*^!	16-0	1.000	8-0	8-0	10-0	32-4	.889	12-1	10-1	10-2	9-1	L1
Florida	12-4	.750	7-1	5-3	6-4	25-8	.758	15-1	7-4	3-3	5-5	L1
Georgia	11-5	.688	7-1	4-4	5-5	19-8	.704	12-1	5-6	2-1	7-3	W2
Tennessee	9-7	.563	5-3	4-4	5-5	17-12	.586	12-5	4-6	1-1	4-6	L2
South Carolina	5-11	.313	4-4	1-7	3-7	12-16	.429	11-4	1-11	0-1	5-5	L3
Vanderbilt	3-13	.188	3-5	0-8	1-9	11-18	.380	10-6	0-11	1-1	1-9	L1
* SEC Champion	^ Easte	rn Division (	Champion	! SEC To	urnament	Champion						

#### SEC TOURNAMENT RESULTS

March 13-16 • Louisiana Superdome New Orleans, La.

#### March 13 • FIRST ROUND Game 1

[W5] Ole Miss 62, [E4] South Carolina 56 Game 2

[W3] LSU 85, [W6] Arkansas 56 Game 3

[E5] Vanderbilt 82, [W4] Alabama 69

#### March 14 • QUARTERFINALS Game 5

[W1] Mississippi State 73, Ole Miss 64 Game 6

LSU 65, [E2] Florida 61 Game 7

[E1] Kentucky 81, Vanderbilt 63 Game 8

[W2] Auburn 66, [E3] Tennessee 53

#### March 15 • SEMIFINALS Game 9

Mississippi State 76, LSU 61 Game 10

Kentucky 78, Auburn 58

#### March 16 • FINALS

Game 11

Kentucky 64, Mississippi State 57

#### **SEC ALL-TOURNAMENT TEAM**

Keith Bogans, Kentucky — MVP Marquis Estill, Kentucky Ronald Dupree, LSU Timmy Bowers, Mississippi State Derrick Zimmerman, Mississippi State

#### COACHES' ALL-SEC TEAM

#### **First Team**

Matt Bonner, Florida Jarvis Hayes, Georgia\* Keith Bogans, Kentucky Mario Austin, Mississippi State Ron Slay, Tennessee

#### **Second Team**

Erwin Dudley, Alabama Marquis Daniels, Auburn Ezra Williams, Georgia Marquis Estill, Kentucky Ronald Dupree, LSU Matt Freije, Vanderbilt

#### **SEC All-Freshman Team**

Kennedy Winston, Alabama Jonathon Modica, Arkansas Anthony Roberson, Florida\* Matt Walsh, Florida\* C.J. Watson. Tennessee\*

#### **SEC Coach of the Year**

Tubby Smith, Kentucky

#### SEC Player of the Year

Keith Bogans, Kentucky

#### **SEC Freshman of the Year**

Anthony Roberson, Florida \*Unanimous Selection; Ties are not broken

#### **ASSOCIATED PRESS ALL-SEC TEAM**

#### **First Team**

Matt Bonner, Florida Jarvis Hayes, Georgia Keith Bogans, Kentucky Mario Austin, Mississippi State Ron Slay, Tennessee

#### **SECOND TEAM**

Erwin Dudley, Alabama Marquis Daniels, Auburn Ezra Williams, Georgia Marquis Estill, Kentucky Ronald Dupree, LSU

#### THIRD TEAM

Maurice Williams, Alabama Justin Reed, Ole Miss Timmy Bowers, Mississippi State Derrick Zimmerman, Mississippi State Matt Freije, Vanderbilt

#### AP SEC COACH OF THE YEAR

Tubby Smith, Kentucky

#### AP SEC PLAYER OF THE YEAR

Ron Slay, Tennessee

#### **AP SEC NEWCOMER** OF THE YEAR

Anthony Roberson, Florida

#### **SEC NCAA TOURNAMENT RESULTS**

#### **MIDWEST REGION** Nashville, Tenn.

1 Kentucky 95, 16 IUPUI 64 1 Kentucky 74, 9 Utah 54

#### Boston, Mass.

7 Indiana 67, 10 Alabama 62

#### Minneapolis, Minn.

1 Kentucky 63, Wisconsin 57 3 Marquette 83, 1 Kentucky 69

#### **SOUTH REGION**

#### Birmingham, Ala.

9 Purdue 80, 8 LSU 56

#### Tampa, Fla.

2 Florida 85. 15 Sam Houston State 55 7 Michigan State 68, 2 Florida 46

#### **EAST REGION**

#### Birmingham, Ala.

12 Butler 47, 5 Mississippi State 46

#### Tampa, Fla.

10 Auburn 65, 7 St. Joseph's 63 (ot) 10 Auburn 68, 2 Wake Forest 62

#### Albany, N.Y.

3 Syracuse 79, 10 Auburn 78

#### **SEC NIT RESULTS**

#### First Round

Georgetown 70, at Tennessee 60



# **SEC INDIVIDUAL STATISTICS (All Games)**

	ORING		F0	on.		DTO	AVO /O
1.	I <b>YER, TEAM</b> Ron Slay-UT	<b>G</b> 29	<b>FG</b> 211	<b>3P</b> 43	<b>FT</b> 151	<b>PTS</b> 616	AVG/G 21.2
2.	Marquis Daniels-AU	34	244	30	107	625	18.4
3.	Jarvis Hayes-UG	27	185	54	69	493	18.3
4.	Matt Freije-VU	29	178	65	99	520	17.9
5. 6.	Ezra Williams-UG Maurice Williams-UA	27 29	157 160	77 57	57 98	448 475	16.6 16.4
7.	Ronald Dupree-LS	32	199	13	93	504	15.8
8.	Keith Bogans-UK	36	194	80	96	564	15.7
9.	Mario Austin-MS	25	149	5	85	388	15.5
	Justin Reed-UM Matt Bonner-UF	28 33	159 182	20 63	92 74	430 501	15.4 15.2
	Erwin Dudley-UA	29	162	1	104	429	14.8
	Timmy Bowers-MS	31	162	70	60	454	14.6
	Marco Killingsworth-AU	34	170	13	98	451	13.3
	Carlos Powell-SC Jaime Lloreda-LS	28 30	135 144	30 0	53 82	353 370	12.6 12.3
	Gerald Fitch-UK	36	152	61	78	443	12.3
	Anthony Roberson-UF	33	141	74	50	406	12.3
	Matt Walsh-UF	33	128	60	88	404	12.2
20.	Aaron Harper-UM	29	118	65	53	354	12.2
RE	BOUNDING						
	YER, TEAM	G	0FF	DEF	TOT	AVG/G	
1. 2.	Erwin Dudley-UA Jaime Lloreda-LS	29 30	103 98	173 171	276 269	9.5 9.0	
3.	Ron Slay-UT	29	96 45	181	209	7.8	
4.	Ronald Dupree-LS	32	77	172	249	7.8	
5.	Mario Austin-MS	25	66	126	192	7.7	
6.	Chris Daniels-UG	26	59	125	184	7.1	
7. 8.	David Lee-UF Chuck Haves-UK	33 36	72 84	152 160	224 244	6.8 6.8	
9.	Dionisio Gomez-AR	28	75	111	186	6.6	
	Marco Killingsworth-AU	34	81	138	219	6.4	
	Rolando Howell-SC	28	64	112	176	6.3	
	Marquis Daniels-AU Matt Bonner-UF	34 33	63 70	147 131	210 201	6.2 6.1	
	Marguis Estill-UK	36	99	117	216	6.0	
	Kyle Davis-AU	34	87	115	202	5.9	
	Brandon Crump-UT	29	53	118	171	5.9	
	Brian Thornton-VU Kenny Walker-UA	29 29	68 77	96 84	164 161	5.7 5.6	
	Justin Reed-UM	28	47	100	147	5.2	
19.	Justin Reed-UM Ezra Williams-UG	28 27	47 51	85	136	5.2	
19. 20.	Ezra Williams-UG	27	51	85	136		
19. 20.		27 AGE (Min G	51	85	136		
19. 20. <b>FII</b> <b>PL</b> / 1.	Ezra Williams-UG ELD GOAL PERCENTA YER, TEAM Marco Killingsworth-AU	27 AGE (Min G 34	51 <b>. 5.0 ma</b> FG 170	85 de per ga FGA 309	136 <b>me)</b> PCT .550		
19. 20. <b>FII</b> <b>PL</b> 1. 2.	Ezra Williams-UG  ELD GOAL PERCENTA  IYER, TEAM  Marco Killingsworth-AU  Mario Austin-MS	27 AGE (Min G 34 25	51 <b>5.0 mac</b> <b>FG</b> 170 149	85 de per ga FGA 309 279	136 <b>me)</b> PCT .550 .534		
19. 20. <b>FII</b> <b>PL</b> / 1.	Ezra Williams-UG  ELD GOAL PERCENT/ IYER, TEAM  Marco Killingsworth-AU  Mario Austin-MS  Ronald Dupree-LS	27 <b>AGE (Min</b> <b>G</b> 34 25 32	51 <b>5.0 mac</b> <b>FG</b> 170 149 199	85 de per ga FGA 309 279 376	136 <b>me)</b> PCT .550 .534 .529		
19. 20. FII PLA 1. 2. 3.	Ezra Williams-UG  ELD GOAL PERCENTA  IYER, TEAM  Marco Killingsworth-AU  Mario Austin-MS	27 AGE (Min G 34 25	51 <b>5.0 mac</b> <b>FG</b> 170 149	85 de per ga FGA 309 279	136 <b>me)</b> PCT .550 .534		
19. 20. FII PLA 1. 2. 3. 4. 5. 6.	Ezra Williams-UG  ELD GOAL PERCENT/ IYER, TEAM  Marco Killingsworth-AU  Mario Austin-MS  Ronald Dupree-LS  Erwin Dudley-UA  Marquis Daniels-AU  Matt Bonner-UF	27  AGE (Min G 34 25 32 29 34 33	51  5.0 mac FG 170 149 199 162 244 182	85 de per ga FGA 309 279 376 313 476 357	136 <b>me) PCT</b> .550 .534 .529 .518 .513 .510		
19. 20. FII PLA 1. 2. 3. 4. 5. 6. 7.	Ezra Williams-UG  ELD GOAL PERCENT/ YER, TEAM  Marco Killingsworth-AU  Mario Austin-MS  Ronald Dupree-LS  Erwin Dudley-UA  Marquis Daniels-AU  Matt Bonner-UF  Jarvis Hayes-UG	27 AGE (Min G 34 25 32 29 34 33 27	51 5.0 mae FG 170 149 199 162 244 182 185	85 de per ga FGA 309 279 376 313 476 357 368	136  PCT .550 .534 .529 .518 .513 .510 .503		
19. 20. FII PL/ 1. 2. 3. 4. 5. 6. 7. 8.	Ezra Williams-UG  ELD GOAL PERCENT/ YER, TEAM  Marco Killingsworth-AU Mario Austin-MS Ronald Dupree-LS Erwin Dudley-UA Marquis Daniels-AU Matt Bonner-UF Jarvis Hayes-UG Justin Reed-UM	27  AGE (Min G 34 25 32 29 34 33 27 28	51 5.0 mae FG 170 149 199 162 244 182 185 159	85  de per ga FGA 309 279 376 313 476 357 368 326	136  PCT .550 .534 .529 .518 .513 .510 .503 .488		
19. 20. <b>FIII</b> 1. 2. 3. 4. 5. 6. 7. 8. 9.	Ezra Williams-UG  ELD GOAL PERCENT/ YER, TEAM  Marco Killingsworth-AU  Mario Austin-MS  Ronald Dupree-LS  Erwin Dudley-UA  Marquis Daniels-AU  Matt Bonner-UF  Jarvis Hayes-UG	27 AGE (Min G 34 25 32 29 34 33 27	51 5.0 mae FG 170 149 199 162 244 182 185	85 de per ga FGA 309 279 376 313 476 357 368	136  PCT .550 .534 .529 .518 .513 .510 .503		
19. 20. FII PLA 1. 2. 3. 4. 5. 6. 7. 8. 9. 10.	Ezra Williams-UG  ELD GOAL PERCENT/ YER, TEAM  Marco Killingsworth-AU Mario Austin-MS Ronald Dupree-LS Erwin Dudley-UA  Marquis Daniels-AU Matt Bonner-UF Jarvis Hayes-UG Justin Reed-UM Ron Slay-UT	27  AGE (Min G 34 25 32 29 34 33 27 28 29 31	51  5.0 mac FG 170 149 199 162 244 182 185 159 211 162	85  de per ga FGA 309 279 376 313 476 357 368 326 434 346	136  Me) PCT .550 .534 .529 .518 .513 .510 .503 .488 .486 .468		el
19. 20. <b>FIII PL</b> 1. 2. 3. 4. 5. 6. 7. 8. 9. 10. <b>TH PL</b> 1.	Ezra Williams-UG  ELD GOAL PERCENT/ YER, TEAM  Marco Killingsworth-AU Mario Austin-MS Ronald Dupree-LS Erwin Dudley-UA  Marquis Daniels-AU Matt Bonner-UF Jarvis Hayes-UG Justin Reed-UM Ron Slay-UT Timmy Bowers-MS  IREE-POINT FIELD GO YER, TEAM	27  AGE (Min G 34 25 32 29 34 33 27 28 29 31   OAL PER G	51  5.0 max FG 170 149 199 162 244 182 185 159 211 162 CENTAG 3FG	85  de per ga FGA 309 279 376 313 476 357 368 326 434 346  E (Min. 1. FGA	136  Me) PCT .550 .534 .529 .518 .513 .510 .503 .488 .486 .468  5 made PCT		e)
19. 20. <b>FIII PL</b> 1. 2. 3. 4. 5. 6. 7. 8. 9. 10. <b>TH PL</b> 1. 1.	Ezra Williams-UG  ELD GOAL PERCENT/ YER, TEAM  Marco Killingsworth-AU  Mario Austin-MS  Ronald Dupree-LS  Erwin Dudley-UA  Marquis Daniels-AU  Matty Bonner-UF  Jarvis Hayes-UG  Justin Reed-UM  Ron Slay-UT  Timmy Bowers-MS  IREE-POINT FIELD GO  WYER, TEAM  Matt Bonner-UF	27  AGE (Min G 34 25 32 29 34 33 27 28 29 31 OOAL PER G 33	51  5.5.0 mae FG 170 149 199 162 244 182 185 159 211 162  CENTAG 3FG 63	85  de per ga FGA 309 279 376 313 476 357 368 326 434 346  E (Min. 1- FGA 133	136  me) PCT .550 .534 .529 .518 .513 .510 .503 .486 .468  5 made PCT .474		e)
19. 20. <b>FIII</b> 1. 2. 3. 4. 5. 6. 7. 8. 9. 10. <b>TH PL</b> 1. 2.	Ezra Williams-UG  ELD GOAL PERCENT/ YER, TEAM  Marco Killingsworth-AU  Mario Austin-MS Ronald Dupree-LS Erwin Dudley-UA  Marquis Daniels-AU  Matt Bonner-UF  Jarvis Hayes-UG  Justin Reed-UM Ron Slay-UT Timmy Bowers-MS  IREE-POINT FIELD GO  WYER, TEAM  Matt Bonner-UF  Matt Walsh-UF	27  AGE (Min G 34 25 32 29 34 33 27 28 29 31  OAL PER G 33 33	51  5.5.0 mac FG 170 149 199 162 244 182 245 159 211 162 CENTAG 376 63 60	85  de per ga FGA 309 279 376 313 476 357 368 326 434 346  E (Min. 1. FGA 133 139	136  me) PCT .550 .534 .529 .518 .513 .510 .503 .488 .486 .468  5 made PCT .474 .432		e)
19. 20. <b>FIII PL</b> 1. 2. 3. 4. 5. 6. 7. 8. 9. 10. <b>TH PL</b> 1. 1.	Ezra Williams-UG  ELD GOAL PERCENT/ YER, TEAM  Marco Killingsworth-AU  Mario Austin-MS  Ronald Dupree-LS  Erwin Dudley-UA  Marquis Daniels-AU  Matty Bonner-UF  Jarvis Hayes-UG  Justin Reed-UM  Ron Slay-UT  Timmy Bowers-MS  IREE-POINT FIELD GO  WYER, TEAM  Matt Bonner-UF	27  AGE (Min G 34 25 32 29 34 33 27 28 29 31 OOAL PER G 33	51  5.5.0 mae FG 170 149 199 162 244 182 185 159 211 162  CENTAG 3FG 63	85  de per ga FGA 309 279 376 313 476 357 368 326 434 346  E (Min. 1- FGA 133	136  me) PCT .550 .534 .529 .518 .513 .510 .503 .486 .468  5 made PCT .474		ie)
19. 20. FIII PL/ 1. 2. 3. 4. 5. 6. 7. 8. 9. 10. TH PL/ 1. 2. 3. 4. 5.	EZRA Williams-UG  ELD GOAL PERCENT/ LYER, TEAM  Marco Killingsworth-AU  Mario Austin-MS  Ronald Dupree-LS  Erwin Dudley-UA  Marquis Daniels-AU  Matt Bonner-UF  Jarvis Hayes-UG  Justin Reed-UM  Ron Slay-UT  Timmy Bowers-MS  REE-POINT FIELD GO  WYER, TEAM  Matt Bonner-UF  Matt Walsh-UF  Jarvis Hayes-UG  Gerald Fitch-UK  EZRA Williams-UG	27  AGE (Min G 34 25 32 29 34 33 27 28 29 31   OAL PER G 33 33 27 36 27 36 27	51  50 mae FG 170 149 199 162 244 182 245 159 211 162 CENTAG 3FG 63 60 54 61 77	85  de per ga FGA 309 279 376 313 476 357 368 326 434 346  E (Min. 1. FGA 133 139 127 147 186	136  me) PCT .550 .534 .529 .518 .513 .510 .503 .488 .486 .466 PCT .474 .432 .425 .415 .414		e)
19. 20. <b>FIII PL</b> 1. 2. 3. 4. 5. 6. 7. 8. 9. 10. <b>TH PL</b> 1. 2. 3. 4. 5. 6.	Ezra Williams-UG  ELD GOAL PERCENT/ YER, TEAM  Marco Killingsworth-AU  Mario Austin-MS  Ronald Dupree-LS  Erwin Dudley-UA  Marquis Daniels-AU  Matt Bonner-UF  Jarvis Hayes-UG  Justin Reed-UM  Ron Slay-UT  Timmy Bowers-MS  IREE-POINT FIELD GO  YER, TEAM  Matt Bonner-UF  Matt Walsh-UF  Jarvis Hayes-UG  Gerald Fitch-UK  Ezra Williams-UG  Timmy Bowers-MS	27  AGE (Min G 34 25 32 29 34 33 27 28 29 31  OAL PER G 33 27 36 27 36 27	51  5.5.0 mac FG 170 149 199 162 244 182 245 159 211 162 CENTAG 3FG 63 60 54 61 77 70	85  de per ga FGA 309 279 376 313 476 357 368 326 434 346  E (Min. 1. FGA 133 139 127 147 186 170	136  me) PCT .550 .534 .529 .518 .513 .510 .503 .488 .486 .468  5 made PCT .474 .432 .425 .415 .414 .412		e)
19. 20. <b>FIII</b> 1. 2. 3. 4. 5. 6. 7. 8. 9. 10. <b>TH PL</b> 1. 2. 3. 4. 5. 6. 7.	Ezra Williams-UG  ELD GOAL PERCENT/ YER, TEAM  Marco Killingsworth-AU Mario Austin-MS Ronald Dupree-LS Erwin Dudley-UA Marquis Daniels-AU Matt Bonner-UF Jarvis Hayes-UG Justin Reed-UM Ron Slay-UT Timmy Bowers-MS  IREE-POINT FIELD GO IYER, TEAM Matt Bonner-UF Matt Walsh-UF Jarvis Hayes-UG Gerald Fitch-UK Ezra Williams-UG Timmy Bowers-MS Jon Higgins-UT	27  AGE (Min G 34 25 32 29 34 33 27 28 29 31  OAL PER G 33 33 27 36 27 36 27 31 27	51  5.0 mae FG 170 149 199 162 244 182 2185 159 211 162 CENTAG 63 60 54 61 77 70 53	85  de per ga FGA 309 279 376 313 476 357 368 326 434 346  E (Min. 1. FGA 133 139 127 147 186 170 129	136  me) PCT .550 .534 .529 .518 .513 .510 .503 .488 .486 .468  5 made PCT .474 .432 .425 .415 .414 .412 .411		ie)
19. 20. <b>FIII PL</b> 1. 2. 3. 4. 5. 6. 7. 8. 9. 10. <b>TH PL</b> 1. 2. 3. 4. 5. 6.	Ezra Williams-UG  ELD GOAL PERCENT/ YER, TEAM  Marco Killingsworth-AU  Mario Austin-MS  Ronald Dupree-LS  Erwin Dudley-UA  Marquis Daniels-AU  Matt Bonner-UF  Jarvis Hayes-UG  Justin Reed-UM  Ron Slay-UT  Timmy Bowers-MS  IREE-POINT FIELD GO  YER, TEAM  Matt Bonner-UF  Matt Walsh-UF  Jarvis Hayes-UG  Gerald Fitch-UK  Ezra Williams-UG  Timmy Bowers-MS	27  AGE (Min G 34 25 32 29 34 33 27 28 29 31  OAL PER G 33 27 36 27 36 27	51  5.5.0 mac FG 170 149 199 162 244 182 245 159 211 162 CENTAG 3FG 63 60 54 61 77 70	85  de per ga FGA 309 279 376 313 476 357 368 326 434 346  E (Min. 1. FGA 133 139 127 147 186 170	136  me) PCT .550 .534 .529 .518 .513 .510 .503 .488 .486 .468  5 made PCT .474 .432 .425 .415 .414 .412		(e)
19. 20. <b>FIII</b> PLA 1. 2. 3. 4. 5. 6. 7. 8. 9. 10. <b>THAPLA</b> 1. 2. 3. 4. 5. 6. 7. 8. 9.	Ezra Williams-UG  ELD GOAL PERCENT/ YER, TEAM  Marco Killingsworth-AU  Mario Austin-MS  Ronald Dupree-LS  Erwin Dudley-UA  Marquis Daniels-AU  Matt Bonner-UF  Jarvis Hayes-UG  Justin Reed-UM  Ron Slay-UT  Time Bowers-MS  IREE-POINT FIELD GO  INTER MART Walsh-UF  Jarvis Hayes-UG  Gerald Fitch-UK  Ezra Williams-UG  Timmy Bowers-MS  Jon Higgins-UT  Torris Bright-LS	27  AGE (Min G 34 25 32 29 34 33 27 28 29 31 OAL PER G 33 33 27 36 27 31 27 32 32	51  5.5.0 mae FG 170 149 199 162 244 182 245 159 211 162  CENTAG 3FG 63 60 54 61 77 70 53 62	85  de per ga FGA 309 279 376 313 476 357 368 326 434 346  E (Min. 1. FGA 133 139 127 147 186 170 129 152	136  PCT .550 .534 .529 .518 .513 .510 .603 .488 .486 .468  5 made PCT .474 .432 .425 .415 .414 .412 .411 .408		ie)
19. 20. FII PLA 1. 2. 3. 4. 5. 6. 7. 8. 9. 10. TH PLA 1. 2. 3. 4. 5. 6. 7. 8. 9. 10.	Ezra Williams-UG  ELD GOAL PERCENT/ YER, TEAM  Marco Killingsworth-AU  Mario Austin-MS  Ronald Dupree-LS  Erwin Dudley-UA  Marquis Daniels-AU  Matt Bonner-UF  Jarvis Hayes-UG  Justin Reed-UM  Ron Slay-UT  Timmy Bowers-MS  IREE-POINT FIELD GO  YER, TEAM  Matt Bonner-UF  Matt Walsh-UF  Jarvis Hayes-UG  Gerald Fitch-UK  Ezra Williams-UG  Timmy Bowers-MS  Jon Higgins-UT  Torris Bright-LS  Aaron Harper-UM  Thaydeus Holden-UT	27  AGE (Min G 34 25 32 29 34 33 27 28 29 31   OAL PER G 33 33 27 36 27 36 27 32 29 29 29	51  5.5.0 mae FG 170 149 199 162 244 182 185 159 211 162  CENTAG 3FG 63 60 54 61 77 70 53 62 65 48	85  de per ga FGA 309 279 376 313 476 357 368 326 434 346  E (Min. 1. FGA 133 139 127 147 186 170 129 152 160 119	136  me) PCT .550 .534 .529 .518 .513 .510 .503 .488 .486 .468 .5 made PCT .474 .432 .425 .415 .414 .412 .411 .408 .406		ie)
19. 20. FIII PLA 1. 2. 3. 4. 5. 6. 7. 8. 9. 10. THA 5. 7. 8. 9. 10. THA 5. 7. 8. 9. 10. THA 5. 7. 8. 9. 10. THA 5. 7. 8. 9. 10. THA 5. 7. 8. 9. 10. THA 5. 7. 8. 9. 10. THA 5. 7. 8. 9. 10. THA 5. 7. 8. 9. 10. THA 5. 7. 8. 9. 10. THA 5. 7. 8. 9. 10. THA 5. 7. 8. 9. 10. THA 5. 7. 8. 9. 10. THA 5. 7. 8. 9. 10. THA 5. 8. 9. 10. THA 5. 8. 9. 10. THA 5. 8. 9. 10. THA 5. 8. 9. 10. THA 5. 8. 9. 10. THA 5. 8. 9. 10. THA 5. 8. 9. 10. THA 5. 8. 9. 10. THA 5. 8. 9. 10. THA 5. 8. 9. 10. THA 5. 8. 9. 10. THA 5. 8. 9. 10. THA 5. 8. 9. 10. THA 5. 9. 10. THA 5. 9. 10. THA 5. 9. 10. THA 5. 9. 10. THA 5. 9. 10. THA 5. 9. 10. THA 5. 9. 10. THA 5. 10. THA 5. 10. THA 5. 10. THA 5. 10. THA 5. 10. THA 5. 10. THA 5. 10. THA 5. 10. THA 5. 10. THA 5. 10. THA 5. 10. THA 5. 10. THA 5. 10. THA 5. 10. THA 5. 10. THA 5. 10. THA 5. 10. THA 5.	Ezra Williams-UG  ELD GOAL PERCENT/ YER, TEAM  Marco Killingsworth-AU  Mario Austin-MS Ronald Dupree-LS Erwin Dudley-UA  Marquis Daniels-AU  Matt Bonner-UF  Jarvis Hayes-UG  Justin Reed-UM  Ron Slay-UT  Timmy Bowers-MS  REE-POINT FIELD GO  WYER, TEAM  Matt Bonner-UF  Matt Walsh-UF  Jarvis Hayes-UG  Gerald Fitch-UK  Ezra Williams-UG  Timmy Bowers-MS  Jon Higgins-UT  Torris Bright-LS  Aaron Harper-UM  Thaydeus Holden-UT  REE-POINT FIELD GO  YER, TEAM	27  AGE (Min G 34 25 32 29 34 33 27 28 29 31  OAL PER G 33 37 36 27 36 27 31 27 32 29 29  OALS MAG	51  5.5.0 mae FG 170 149 199 162 244 182 185 159 211 162  CENTAG 3FG 63 60 54 61 77 70 53 62 65 48	85  de per ga FGA 309 279 376 313 476 357 368 326 434 346  E (Min. 1. FGA 133 139 127 147 186 170 129 152 160 119  GAME AVG/G	136  me) PCT .550 .534 .529 .518 .513 .510 .503 .488 .486 .468 .5 made PCT .474 .432 .425 .415 .414 .412 .411 .408 .406		(e)
19. 20. FIII PLA 1. 2. 3. 4. 5. 6. 7. 8. 9. 10. TH PLA 1. 2. 3. 4. 5. 6. 7. 8. 9. 10. TH PLA 1.	Ezra Williams-UG  ELD GOAL PERCENT/ YER, TEAM  Marco Killingsworth-AU Mario Austin-MS Ronald Dupree-LS Erwin Dudley-UA Marquis Daniels-AU Matt Bonner-UF Jarvis Hayes-UG Justin Reed-UM Ron Slay-UT Timmy Bowers-MS  IREE-POINT FIELD GO YER, TEAM Matt Bonner-UF Matt Walsh-UF Jarvis Hayes-UG Gerald Fitch-UK Ezra Williams-UG Torris Bright-LS Aaron Harper-UM Thaydeus Holden-UT  IREE-POINT FIELD GO YER, TEAM Ezra Williams-UG	27  AGE (Min G 34 25 32 29 34 33 27 28 29 31  OAL PER G 33 33 27 36 27 36 27 31 27 32 29 29  OALS MA G 27	51  5.5.0 mac FG 170 149 199 162 244 182 2185 159 211 162 CENTAG 3FG 63 60 54 61 77 70 53 62 65 48  ADE PER 3FG 77	85  de per ga FGA 309 279 376 313 476 357 368 326 434 346  E (Min. 1. FGA 133 139 127 147 186 170 129 152 160 119  GAME AVG/G 2.85	136  me) PCT .550 .534 .529 .518 .513 .510 .503 .488 .486 .468 .5 made PCT .474 .432 .425 .415 .414 .412 .411 .408 .406		ie)
19. 20. FIII PLA 1. 2. 3. 4. 5. 6. 7. 8. 9. 10. TH PLA 1. 2. 3. 4. 5. 6. 7. 8. 9. 10. TH PLA 1. 2.	Ezra Williams-UG  ELD GOAL PERCENT/ YER, TEAM  Marco Killingsworth-AU  Mario Austin-MS  Ronald Dupree-LS  Erwin Dudley-UA  Marquis Daniels-AU  Matt Bonner-UF  Jarvis Hayes-UG  Justin Reed-UM  Ron Slay-UT  Timmy Bowers-MS  IYER, TEAM  Matt Bonner-UF  Matt Walsh-UF  Jarvis Hayes-UG  Gerald Fitch-UK  Ezra Williams-UG  Timmy Bowers-MS  Jon Higgins-UT  Torris Bright-LS  Aaron Harper-UM  Thaydeus Holden-UT  IREE-POINT FIELD GO  IVER, TEAM  Ezra Williams-UG  Timmy Bowers-MS  Jon Higgins-UT  Torris Bright-LS  Aaron Harper-UM  Thaydeus Holden-UT	27  AGE (Min G 34 25 32 29 34 33 27 28 29 31 27 36 27 31 27 32 29 29 29 29 29 29 29 29 29 27 31 31 31 27 32 32 39 31 31 27 31 31 31 31 31 31 31 31 31 31 31 31 31	51  5.5.0 mae FG 170 149 199 162 244 182 245 159 211 162  CENTAG 3FG 63 60 54 61 77 70 53 62 65 48  ABEPER 3FG 77 70	85  de per ga FGA 309 279 376 313 476 357 368 326 434 346  E (Min. 1. FGA 133 139 127 147 186 170 129 152 160 119  GAME AVG/G 2.85 2.26	136  me) PCT .550 .534 .529 .518 .513 .510 .503 .488 .486 .468 .5 made PCT .474 .432 .425 .415 .414 .412 .411 .408 .406		(e)
19. 20. <b>FIII</b> 1. 2. 3. 4. 5. 6. 7. 8. 9. 10. <b>THPL</b> 1. 2. 3. 4. 5. 6. 7. 8. 9. 10. <b>THPL</b> 1. 2. 3. 4. 5. 6. 7. 8. 9. 10.	EZRA WilliamS-UG  ELD GOAL PERCENT/ YER, TEAM  Marco Killingsworth-AU  Mario Austin-MS  Ronald Dupree-LS  Erwin Dudley-UA  Marquis Daniels-AU  Matt Bonner-UF  Jarvis Hayes-UG  Justin Reed-UM  Ron Slay-UT  Timmy Bowers-MS  REE-POINT FIELD GO  WYER, TEAM  Matt Bonner-UF  Matt Walsh-UF  Jarvis Hayes-UG  Gerald Fitch-UK  Ezra Williams-UG  Timmy Bowers-MS  Jon Higgins-UT  Torris Bright-LS  Aaron Harper-UM  Thaydeus Holden-UT  IREE-POINT FIELD GO  WYER, TEAM  EZRA WilliamS-UG  Timmy Bowers-MS  Anthony Roberson-UF	27  AGE (Min G 34 25 32 29 34 33 27 28 29 31 31 27 36 27 31 27 29 29 29  OALS MA G 27 31 33 33 33 33 34 35 36 37 37 38 38 38 38 38 38 38 38 38 38 38 38 38	51  50 mac FG 170 149 199 162 244 182 241 185 159 211 162 211 63 60 54 61 77 70 53 62 65 48  ADE PER 3FG 77 70 74	85  de per ga FGA 309 279 376 313 476 357 368 326 434 346  E (Min. 1. FGA 133 139 127 147 186 170 129 152 160 119  GAME AVG/G 2.85 2.26 2.24	136  me) PCT .550 .534 .529 .518 .513 .510 .503 .488 .486 .468 .5 made PCT .474 .432 .425 .415 .414 .412 .411 .408 .406		(e)
19. 20. FIII PLA 1. 2. 3. 4. 5. 6. 7. 8. 9. 10. TH PLA 1. 2. 3. 4. 5. 6. 7. 8. 9. 10. TH PLA 1. 2.	Ezra Williams-UG  ELD GOAL PERCENT/ YER, TEAM  Marco Killingsworth-AU  Mario Austin-MS  Ronald Dupree-LS  Erwin Dudley-UA  Marquis Daniels-AU  Matt Bonner-UF  Jarvis Hayes-UG  Justin Reed-UM  Ron Slay-UT  Timmy Bowers-MS  IYER, TEAM  Matt Bonner-UF  Matt Walsh-UF  Jarvis Hayes-UG  Gerald Fitch-UK  Ezra Williams-UG  Timmy Bowers-MS  Jon Higgins-UT  Torris Bright-LS  Aaron Harper-UM  Thaydeus Holden-UT  IREE-POINT FIELD GO  IVER, TEAM  Ezra Williams-UG  Timmy Bowers-MS  Jon Higgins-UT  Torris Bright-LS  Aaron Harper-UM  Thaydeus Holden-UT	27  AGE (Min G 34 25 32 29 34 33 27 28 29 31 27 36 27 31 27 32 29 29 29 29 29 29 29 29 29 27 31 31 31 27 32 32 39 31 31 27 31 31 31 31 31 31 31 31 31 31 31 31 31	51  5.5.0 mae FG 170 149 199 162 244 182 245 159 211 162  CENTAG 3FG 63 60 54 61 77 70 53 62 65 48  ABEPER 3FG 77 70	85  de per ga FGA 309 279 376 313 476 357 368 326 434 346  E (Min. 1. FGA 133 139 127 147 186 170 129 152 160 119  GAME AVG/G 2.85 2.26	136  me) PCT .550 .534 .529 .518 .513 .510 .503 .488 .486 .468 .5 made PCT .474 .432 .425 .415 .414 .412 .411 .408 .406		e)
19. 20. <b>FIL</b> 1. 2. 3. 4. 5. 6. 7. 8. 9. 10. <b>THPL</b> 1. 2. 3. 4. 5. 6. 7. 8. 9. 10. <b>THPL</b> 1. 2. 3. 4. 6.	EZRA WilliamS-UG  ELD GOAL PERCENT/ YER, TEAM  Marco Killingsworth-AU  Mario Austin-MS  Ronald Dupree-LS  Erwin Dudley-UA  Marquis Daniels-AU  Matt Bonner-UF  Jarvis Hayes-UG  Justin Reed-UM  Ron Slay-UT  Timmy Bowers-MS  IREE-POINT FIELD GO  WYER, TEAM  Matt Bonner-UF  Matt Walsh-UF  Jarvis Hayes-UG  Gerald Fitch-UK  EZRA WilliamS-UG  Timmy Bowers-MS  Jon Higgins-UT  Torris Bright-LS  Aaron Harper-UM  Thaydeus Holden-UT  IREE-POINT FIELD GO  YER, TEAM  EZRA WilliamS-UG  Timmy Bowers-MS  Anthony Roberson-UF  Aaron Harper-UM  Matt Freije-VU  Keith Bogans-UK	27  AGE (Min G 34 25 32 29 34 33 27 28 29 31 31 27 36 27 31 27 32 29 29 29 CALS MA G 27 31 33 29 29 36	51  50 mae FG 170 149 199 199 162 244 182 245 159 211 162 CENTAG 3FG 63 60 54 61 77 70 53 62 65 48 ADE PER 3FG 77 70 74 65 80	85  de per ga FGA 309 279 376 313 476 357 368 326 434 346  E (Min. 1. FGA 133 139 127 147 186 170 129 152 160 119  GAME AVG/G 2.85 2.24 2.24 2.24 2.22	136  me) PCT .550 .534 .529 .518 .513 .510 .503 .488 .486 .468 .5 made PCT .474 .432 .425 .415 .414 .412 .411 .408 .406		e)
19. 20. <b>FIII</b> 1. 2. 3. 4. 5. 6. 7. 8. 9. 10. <b>THPL!</b> 1. 2. 3. 4. 5. 6. 7. 8. 9. 10. <b>THPL!</b> 1. 2. 3. 4. 6. 7.	Ezra Williams-UG  ELD GOAL PERCENT/ YER, TEAM  Marco Killingsworth-AU  Mario Austin-MS  Ronald Dupree-LS  Erwin Dudley-UA  Marquis Daniels-AU  Matt Bonner-UF  Jarvis Hayes-UG  Justin Reed-UM  Ron Slay-UT  Timmy Bowers-MS  REE-POINT FIELD GO  WYER, TEAM  Matt Bonner-UF  Matt Walsh-UF  Jarvis Hayes-UG  Gerald Fitch-UK  Ezra Williams-UG  Timmy Bowers-MS  Jon Higgins-UT  Torris Bright-LS  Aaron Harper-UM  Thaydeus Holden-UT  REE-POINT FIELD GO  YER, TEAM  Ezra Williams-UG  Timmy Bowers-MS  Anthony Roberson-UF  Aaron Harper-UM  Matt Freije-VU  Keith Bogans-UK  Jarvis Hayes-UG	27  AGE (Min G 34 25 32 29 34 33 27 28 29 31  OAL PER G 33 27 36 27 31 27 32 29 29 OALS MA G 27 31 33 29 29 29 36 27	51  50 max FG 170 149 199 199 162 244 182 241 185 159 211 162 211 162 CENTAG 3FG 63 60 54 61 77 70 53 62 65 48  ADE PER 3FG 77 70 74 65 65 65 65 65 65 65 65 65 65 65 65 65	85  de per ga FGA 309 279 376 313 476 357 368 326 434 346  E (Min. 1. FGA 133 139 127 147 186 170 129 152 160 119  GAME AVG/G 2.85 2.26 2.24 2.24 2.22 2.00	136  me) PCT .550 .534 .529 .518 .513 .510 .503 .488 .486 .468 .5 made PCT .474 .432 .425 .415 .414 .412 .411 .408 .406		
19. 20. FII PL/ 1. 2. 3. 4. 5. 6. 7. 8. 9. 10. THPL/ 1. 2. 3. 4. 6. 7. 8. 9. 10. THPL/ 1. 2. 3. 4. 6. 7. 8.	Ezra Williams-UG  ELD GOAL PERCENT/ YER, TEAM  Marco Killingsworth-AU  Mario Austin-MS  Ronald Dupree-LS  Erwin Dudley-UA  Marquis Daniels-AU  Matt Bonner-UF  Jarvis Hayes-UG  Justin Reed-UM  Ron Slay-UT  Timmy Bowers-MS  IREE-POINT FIELD GO  YER, TEAM  Matt Bonner-UF  Matt Walsh-UF  Jarvis Hayes-UG  Gerald Fitch-UK  Ezra Williams-UG  Timmy Bowers-MS  Jon Higgins-UT  Torris Bright-LS  Aaron Harper-UM  Thaydeus Holden-UT  IREE-POINT FIELD GO  YER, TEAM  Ezra Williams-UG  Timmy Bowers-MS  Anthony Roberson-UF  Aaron Harper-UM  Matt Freije-VU  Keith Bogans-UK  Jarvis Hayes-UG  Maurice Williams-UA	27  AGE (Min G 34 25 32 29 34 33 27 28 29 31   OAL PER G 33 33 27 36 27 36 27 31 27 32 29 29 36 27 29 29 36 27 29 29 36 27 29 36 27 29 36 27 29 36 27 29	51  50 mae FG 170 149 162 244 182 185 159 211 162  CENTAG 3FG 63 60 54 61 77 70 73 62 65 48  DE PER 3FG 77 70 74 65 65 80 54 57	85  de per ga FGA 309 279 376 313 476 357 368 326 434 346  E (Min. 1. FGA 133 139 127 147 186 170 129 152 160 119  GAME AVG/G 2.85 2.26 2.24 2.22 2.00 1.97	136  me) PCT .550 .534 .529 .518 .513 .510 .503 .488 .486 .468 .5 made PCT .474 .432 .425 .415 .414 .412 .411 .408 .406		
19. 20. FII PL/ 1. 2. 3. 4. 5. 6. 7. 8. 9. 10. THPL/ 1. 2. 3. 4. 5. 6. 7. 8. 9. 10. THPL/ 1. 2. 3. 4. 6. 7. 8. 9. THPL/ 1. 2. 3. 4. 6. 7. 8. 9. THPL/ 1. 2. 3. 4. 6. 7. 8. 9. THPL/ 2. 4. 4. 5. 5. 5. 5. 5. 5. 5. 5. 5. 5. 5. 5. 5.	Ezra Williams-UG  ELD GOAL PERCENT/ YER, TEAM  Marco Killingsworth-AU  Mario Austin-MS  Ronald Dupree-LS  Erwin Dudley-UA  Marquis Daniels-AU  Matt Bonner-UF  Jarvis Hayes-UG  Justin Reed-UM  Ron Slay-UT  Timmy Bowers-MS  IREE-POINT FIELD GO  WYER, TEAM  Matt Bonner-UF  Matt Walsh-UF  Jarvis Hayes-UG  Gerald Fitch-UK  Ezra Williams-UG  Timmy Bowers-MS  Jon Higgins-UT  Torris Bright-LS  Aaron Harper-UM  Thaydeus Holden-UT  IREE-POINT FIELD GO  WYER, TEAM  Thaydeus Holden-UT  IREE-POINT FIELD GO  WYER, TEAM  AND  AND  AND  MATT FREIP  MATT FIELD  MATT FI	27  AGE (Min G 34 25 32 29 34 33 27 28 29 31  OAL PER G 33 27 36 27 31 27 32 29 29 OALS MA G 27 31 33 29 29 29 36 27	51  50 max FG 170 149 199 199 162 244 182 241 185 159 211 162 211 162 CENTAG 3FG 63 60 54 61 77 70 53 62 65 48  ADE PER 3FG 77 70 74 65 65 65 65 65 65 65 65 65 65 65 65 65	85  de per ga FGA 309 279 376 313 476 357 368 326 434 346  E (Min. 1. FGA 133 139 127 147 186 170 129 152 160 119  GAME AVG/G 2.85 2.26 2.24 2.24 2.22 2.00	136  me) PCT .550 .534 .529 .518 .513 .510 .503 .488 .486 .468 .5 made PCT .474 .432 .425 .415 .414 .412 .411 .408 .406		
19. 20. FII PL/ 1. 2. 3. 4. 5. 6. 7. 8. 9. 10. TH/ 1. 2. 3. 4. 6. 7. 8. 9. 10. TH/ 1. 2. 3. 4. 6. 7. 8. 9. 10.	Ezra Williams-UG  ELD GOAL PERCENT/ YER, TEAM  Marco Killingsworth-AU  Mario Austin-MS  Ronald Dupree-LS  Erwin Dudley-UA  Marquis Daniels-AU  Matt Bonner-UF  Jarvis Hayes-UG  Justin Reed-UM  RON Slay-UT  Timmy Bowers-MS  IREE-POINT FIELD GO  YER, TEAM  Matt Bonner-UF  Matt Walsh-UF  Jarvis Hayes-UG  Gerald Fitch-UK  Ezra Williams-UG  Timmy Bowers-MS  Jon Higgins-UT  Torris Bright-LS  Aaron Harper-UM  Matt Freije-VU  Keith Bogans-UK  Jarvis Hayes-UG  Maurice Williams-UA  Jon Higgins-UT  Torris Bright-LS  Anton Harper-UM  Matt Freije-VU  Keith Bogans-UK  Jarvis Hayes-UG  Maurice Williams-UA  Jon Higgins-UT  Torris Bright-LS	27  AGE (Min G 34 25 32 29 34 33 27 28 29 31  OAL PER G 33 27 36 27 31 27 32 29 29  OALS MA G 27 31 33 29 29 29 36 27 32	51  50 mac FG 170 149 199 199 162 244 182 245 159 211 162 211 162 CENTAG 3FG 63 60 54 61 77 70 53 62 65 48  DE PER 3FG 77 70 74 65 65 80 54 57 53 62	85  de per ga FGA 309 279 376 313 476 357 368 326 434 346  E (Min. 1. FGA 133 139 127 147 186 170 129 152 160 119  GAME AVG/G 2.85 2.26 2.24 2.24 2.22 2.00 1.97 1.96 1.94	136  me) PCT .550 .534 .529 .518 .513 .510 .503 .488 .486 .468  5 made PCT .474 .432 .425 .415 .411 .408 .400 .403		
19. 20. FIII PLA 1. 2. 3. 4. 5. 6. 7. 8. 9. 10. THPLA 1. 2. 3. 4. 5. 6. 7. 8. 9. 10. THPLA 1. 2. 3. 4. 6. 7. 8. 9. 10. FR	Ezra Williams-UG  ELD GOAL PERCENT/ YER, TEAM  Marco Killingsworth-AU  Mario Austin-MS  Ronald Dupree-LS  Erwin Dudley-UA  Marquis Daniels-AU  Matt Bonner-UF  Jarvis Hayes-UG  Justin Reed-UM  Ron Slay-UT  Timmy Bowers-MS  IREE-POINT FIELD GO  WYER, TEAM  Matt Bonner-UF  Matt Walsh-UF  Jarvis Hayes-UG  Gerald Fitch-UK  Ezra Williams-UG  Timmy Bowers-MS  Jon Higgins-UT  Torris Bright-LS  Aaron Harper-UM  Thaydeus Holden-UT  IREE-POINT FIELD GO  WYER, TEAM  Thaydeus Holden-UT  IREE-POINT FIELD GO  WYER, TEAM  AND  AND  AND  MATT FREIP  MATT FIELD  MATT FI	27  AGE (Min G 34 25 32 29 34 33 27 28 29 31  OAL PER G 33 27 36 27 31 27 32 29 29  OALS MA G 27 31 33 29 29 29 36 27 32	51  50 mac FG 170 149 199 199 162 244 182 245 159 211 162 211 162 CENTAG 3FG 63 60 54 61 77 70 53 62 65 48  DE PER 3FG 77 70 74 65 65 80 54 57 53 62	85  de per ga FGA 309 279 376 313 476 357 368 326 434 346  E (Min. 1. FGA 133 139 127 147 186 170 129 152 160 119  GAME AVG/G 2.85 2.26 2.24 2.24 2.22 2.00 1.97 1.96 1.94	136  me) PCT .550 .534 .529 .518 .513 .510 .503 .488 .486 .468  5 made PCT .474 .432 .425 .415 .411 .408 .400 .403		e)
19. 20. FIII PLA 1. 2. 3. 4. 5. 6. 7. 8. 9. 10. THPLA 1. 2. 3. 4. 5. 6. 7. 8. 9. 10. THPLA 1. 2. 3. 4. 6. 7. 8. 9. 10. FR	Ezra Williams-UG  ELD GOAL PERCENT/ YER, TEAM  Marco Killingsworth-AU  Mario Austin-MS  Ronald Dupree-LS  Erwin Dudley-UA  Marquis Daniels-AU  Matt Bonner-UF  Jarvis Hayes-UG  Justin Reed-UM  Ron Slay-UT  Timmy Bowers-MS  IREE-POINT FIELD GO  YER, TEAM  Matt Bonner-UF  Matt Walsh-UF  Jarvis Hayes-UG  Gerald Fitch-UK  Ezra Williams-UG  Timmy Bowers-MS  Jon Higgins-UT  Torris Bright-LS  Aaron Harper-UM  Matt Freije-VU  Keith Bogans-UK  Jarvis Hayes-UG  Maurice Williams-UA  Jon Higgins-UT  Torris Bright-LS  Aaron Harper-UM  Matt Freije-VU  Keith Bogans-UK  Jarvis Hayes-UG  Maurice Williams-UA  Jon Higgins-UT  Torris Bright-LS	27  AGE (Min G 34 25 32 29 34 33 27 28 29 31 31 32 27 36 27 36 27 31 27 32 29 29 36 27 31 33 29 29 36 27 32 29 27 32 29 27 32 29 27 32 27 32 27 32 29 27 32 27 32 27 32 27 32 27 33 33 29 29 36 27 32 29 27 32 27 27 32 27 27 32 27 27 27 27 27 27 27 27 27 27 27	51  50 mae FG 170 149 199 162 244 182 185 159 211 162  CENTAG 3FG 63 60 54 61 77 70 53 62 65 48  ABPER 3FG 77 70 74 65 65 80 54 57 53 62 65 80 54 65 80 80 80 80 80 80 80 80 80 80 80 80 80	85  de per ga FGA 309 279 376 313 476 357 368 326 434 346  E (Min. 1. FGA 133 139 127 147 186 170 129 152 160 119  GAME AVG/G 2.85 2.26 2.24 2.22 2.00 1.97 1.96 1.94  ade per g	136  me) PCT .550 .534 .529 .518 .513 .510 .503 .488 .486 .468  5 made PCT .474 .432 .425 .415 .414 .412 .411 .408 .406 .403		

•	tii Guillos,						
	3. Matt Freije-VU 4. Jarvis Hayes-UG 5. Ron Slay-UT 6. David Sanders-UM 7. Matt Walsh-UF 8. Keith Bogans-UK 9. Justin Reed-UM	29 27 29 29 33 36 28	99 69 151 88 88 96 92	124 88 193 113 119 130 126	.798 .784 .782 .779 .739 .738 .730		
	10. Kenny Walker-UA  ASSISTS	29	80	110	.727		
	PLAYER, TEAM  1. Derrick Zimmerman-MS  2. Rashad Wright-UG  3. C.J. Watson-UT  4. Torris Bright-LS  5. Chuck Eidson-SC  6. Maurice Williams-UA  7. Cliff Hawkins-UK  8. Justin Hamilton-UF  9. Russell Lakey-VU  10. Marquis Daniels-AU	G 31 27 29 32 28 29 29 33 29 34	NO. 172 149 160 150 125 112 111 118 99 113	AVG/G 5.55 5.52 5.52 4.69 4.46 3.86 3.83 3.58 3.41 3.32			
	BLOCKS PLAYER, TEAM  1. Kyle Davis-AU  2. Jaime Lloreda-LS  3. Marquis Estill-UK  4. Kenny Walker-UA  5. Chris Daniels-UG  6. Elgrace Wilborn-UT  7. David Lee-UF  8. Larry Satchell-AR  9. Jules Camara-UK  10. Brandon Crump-UT	G 34 30 36 29 26 29 33 24 36 29	NO. 124 61 64 51 41 45 48 29 38 30	AVG/G 3.65 2.03 1.78 1.76 1.58 1.55 1.45 1.21 1.06 1.03			
	STEALS PLAYER, TEAM  1. Marquis Daniels-AU  2. Chuck Eidson-SC  3. Derrick Zimmerman-MS  4. Eric Ferguson-AR  5. Torris Bright-LS  6. Russell Lakey-VU  7. Timmy Bowers-MS  8. Justin Hamilton-UF  9. Matt Walsh-UF  10. Chris Daniels-UG	G 34 28 31 28 32 29 31 33 33 26	NO. 78 60 58 52 59 52 55 54 50 39	AVG/G 2.29 2.14 1.87 1.86 1.84 1.79 1.77 1.64 1.52 1.50			
	ASSIST/TURNOVER RATIPLAYER, TEAM  1. Blake Eddins-AR  2. Rashad Wright-UG  3. Jon Higgins-UT  4. Justin Hamilton-UF  5. Jarod Gerald-SC  6. Torris Bright-LS  7. Antoine Pettway-UA  8. C.J. Watson-UT  9. Cliff Hawkins-UK  10. Trey Pearson-UM	G 23 27 27 33 25 32 29 29 29 29	ASST 10 149 79 118 37 150 71 160 111 78	AVG 0.4 5.5 2.9 3.6 1.5 4.7 2.4 5.5 3.8 2.7	T0 2 50 28 51 17 74 37 84 62 44	AVG 0.1 1.9 1.0 1.5 0.7 2.3 1.3 2.9 2.1 1.5	RAT 5.00 2.98 2.82 2.31 2.18 2.03 1.92 1.90 1.79
	OFFENSIVE REBOUNDS PLAYER, TEAM  1. Erwin Dudley-UA 2. Jaime Lloreda-LS 3. Marquis Estill-UK 4. Dionisio Gomez-AR 5. Kenny Walker-UA 6. Mario Austin-MS 7. Kyle Davis-AU 8. Ronald Dupree-LS 9. Marco Killingsworth-AU 10. Brian Thornton-VU	G 29 30 36 28 29 25 34 32 34 29	NO. 103 98 99 75 77 66 87 77 81 68	AVG/G 3.55 3.27 2.75 2.68 2.66 2.64 2.56 2.41 2.38 2.34			
	DEFENSIVE REBOUNDS PLAYER, TEAM  1. Ron Slay-UT 2. Erwin Dudley-UA 3. Jaime Lloreda-LS 4. Ronald Dupree-LS 5. Mario Austin-MS 6. Chris Daniels-UG 7. David Lee-UF 8. Chuck Hayes-UK 9. Marquis Daniels-AU 10. Brandon Crump-UT	<b>G</b> 29 29 30 32 25 26 33 36 34 29	NO. 181 173 171 172 126 125 152 160 147 118	AVG/G 6.24 5.97 5.70 5.38 5.04 4.81 4.61 4.44 4.32 4.07			



2003 REVIEW // SEC STATISTICS

# ARS IN BUI

# SEC INDIVIDUAL STATISTICS (SEC Games Only)

3LU	, ,,,,,,,	IVI	טט	7.	JIF		<b>.</b>
SCORING							
PLAYER, TEAM		G	FG	3FG	FT	PTS	AVG/G
<ol> <li>Ron Slay-UT</li> <li>Matt Freije-VU</li> </ol>		16 16	123 102	22 47	70 47	338 298	21.1 18.6
Jarvis Hayes-L		16	110	29	49	298	18.6
4. Marquis Danie		16	104	18	42	268	16.8
<ol><li>Ronald Dupree</li><li>Matt Bonner-U</li></ol>		16 16	104 95	10 27	46 46	264 263	16.5 16.4
7. Ezra Williams-		16	90	49	33	262	16.4
8. Erwin Dudley-I		16	95	1	61	252	15.8
<ol><li>Maurice Willian Justin Reed-Ul</li></ol>		16 16	83 94	28 9	51 48	245 245	15.3 15.3
11. Keith Bogans-l		16	80	32	39	231	14.4
12. Mario Austin-N		16	87	1	54	229	14.3
13. Timmy Bowers		16	79	37	29	224	14.0
<ol> <li>Gerald Fitch-U</li> <li>Aaron Harper-I</li> </ol>		16 16	69 70	34 41	46 29	218 210	13.6 13.1
16. Anthony Rober		16	65	37	27	194	12.1
17. Marco Killings		16	72	6	40	190	11.9
<ol> <li>Torris Bright-L</li> <li>Jaime Lloreda-</li> </ol>		16 15	63 67	34 0	29 43	189 177	11.8 11.8
20. David Lee-UF		16	76	0	34	186	11.6
PEROUNDING							
PLAYER, TEAM		G	OFF	DEF	тот	AVG/G	
1. Erwin Dudley-I		16	52	98	150	9.4	
2. Jaime Lloreda-		15	47	78	125	8.3	
<ol> <li>Ronald Dupree</li> <li>Mario Austin-N</li> </ol>		16 16	44 40	89 82	133 122	8.3 7.6	
5. David Lee-UF		16	41	78	119	7.4	
6. Chris Daniels-I		16	34	84	118	7.4	
<ol> <li>Ron Slay-UT</li> <li>Steve Thomas</li> </ol>		16 16	20 38	94 73	114	7.1 6.9	
9. Chuck Hayes-L		16	40	65	105	6.6	
10. Dionisio Gome	ez-AR	16	40	64	104	6.5	
11. Matt Bonner-U		16	39	64	103	6.4	
12. Marco Killings Marquis Estill-		16 16	39 48	56 47	95 95	5.9 5.9	
14. Rolando Howe		16	28	64	92	5.8	
15. Tony Kitchings		16	33	54	87	5.4	
Kyle Davis-AU 17. Marquis Danie		16 16	36 22	51 60	87 82	5.4 5.1	
Brian Thorntor		16	37	45	82	5.1	
19. Justin Reed-Ul	M	16	27	54	81	5.1	
			0.4				
Brandon Crum	ip-UT	16	24	57	81	5.1	
Brandon Crum	PERCENTAC	16 <b>3E (Min.</b>	5.0 ma	57 de per	81 game)		
Brandon Crum FIELD GOAL F PLAYER, TEAM	PERCENTAC	16 GE (Min. G	. <b>5.0 ma</b> FG	57 de per FGA	game) PCT		
Brandon Crum	PERCENTAC UA	16 <b>3E (Min.</b>	5.0 ma	57 de per	81 game)		
FIELD GOAL F PLAYER, TEAM 1. Erwin Dudley-I 2. Mario Austin-N 3. Matt Bonner-U	PERCENTAC UA MS IF	16 <b>GE (Min.</b> <b>G</b> 16 16 16	<b>5.0 ma FG</b> 95 87 95	57 <b>Ide per</b> <b>FGA</b> 166 156 181	<b>game) PCT</b> .572 .558 .525		
FIELD GOAL F PLAYER, TEAM 1. Erwin Dudley-I 2. Mario Austin-I 3. Matt Bonner-U 4. Ronald Dupree	PERCENTAC UA MS IF E-LS	16 GE (Min. G 16 16 16 16	<b>5.0 ma FG</b> 95 87 95 104	57  de per FGA 166 156 181 202	<b>game) PCT</b> .572 .558 .525 .515		
FIELD GOAL F PLAYER, TEAM 1. Erwin Dudley-I 2. Mario Austin-N 3. Matt Bonner-U	PERCENTAC UA MS IF e-LS	16 <b>GE (Min.</b> <b>G</b> 16 16 16	<b>5.0 ma FG</b> 95 87 95	57 <b>Ide per</b> <b>FGA</b> 166 156 181	<b>game) PCT</b> .572 .558 .525		
FIELD GOAL F PLAYER, TEAM 1. Erwin Dudley-1 2. Mario Austina 3. Matt Bonner-U 4. Ronald Dupree 5. Ron Slay-UT 6. Jarvis Hayes-U 7. Justin Reed-UI	PERCENTAC UA WS IF B-LS	16 GE (Min. G 16 16 16 16 16 16	95 87 95 104 123 110 94	57  de per FGA 166 156 181 202 252 231 198	81 <b>game)</b> <b>PCT</b> .572 .558 .525 .515 .488 .476 .475		
Brandon Crum  FIELD GOAL F PLAYER, TEAM  1. Erwin Dudley-I 2. Mario Austin-M 3. Matt Bonner-U 4. Ronald Dupree 5. Ron Slay-UT 6. Jarvis Hayes-L 7. Justin Reed-UI 8. Marquis Danie	PERCENTAC UA MS IF 3-LS JG M	16 <b>GE (Min. G</b> 16 16 16 16 16 16 16	95 87 95 104 123 110 94 104	57  de per FGA 166 156 181 202 252 231 198 227	81 <b>game)</b> <b>PCT</b> .572 .558 .525 .515 .488 .476 .475 .458		
FIELD GOAL F PLAYER, TEAM 1. Erwin Dudley-1 2. Mario Austina 3. Matt Bonner-U 4. Ronald Dupree 5. Ron Slay-UT 6. Jarvis Hayes-U 7. Justin Reed-UI	PERCENTAC UA MS IF IF I-LS JG M M	16 GE (Min. G 16 16 16 16 16 16	95 87 95 104 123 110 94	57  de per FGA 166 156 181 202 252 231 198	81 <b>game)</b> <b>PCT</b> .572 .558 .525 .515 .488 .476 .475		
Brandon Crum  FIELD GOAL F PLAYER, TEAM  1. Erwin Dudley- 2. Mario Austina 3. Matt Bonner-U 4. Ronald Dupree 5. Ron Slay-UT 6. Jarvis Hayes-U 7. Justin Reed-UI 8. Marquis Danie 9. Matt Freije-VU 10. Keith Bogans-U	PERCENTAC UA MS IF IF IF IS-LS JG M IS-AU	16 (Min. GE (Min. GE) (Min	95 87 95 104 123 110 94 104 102 80	57  de per FGA 166 156 181 202 252 231 198 227 188	81 <b>game) PCT</b> .572 .558 .525 .515 .488 .476 .475 .448 .426	5.1	
Brandon Crum  FIELD GOAL F PLAYER, TEAM  1. Erwin Dudley-1 2. Mario Austin-1 3. Matt Bonner-U 4. Ronald Dupree 5. Ron Slay-UT 6. Jarvis Hayes-L 7. Justin Reed-UI 8. Marquis Danie 9. Matt Freije-VU	PERCENTAC  UA MS F F -LS JG M Is-AU UK	16 (Min. GE (Min. GE) (Min	95 87 95 104 123 110 94 104 102 80	57  de per FGA 166 156 181 202 252 231 198 227 188	81 <b>game) PCT</b> .572 .558 .525 .515 .488 .476 .475 .448 .426	5.1	game)
FIELD GOAL F PLAYER, TEAM  1. Erwin Dudley-1 2. Mario Austin-2 4. Ronald Dupree 5. Ron Slay-UT 6. Jarvis Hayes-L 7. Justin Reed-UI 8. Marquis Danie 9. Matt Freije-VU 10. Keith Bogans-U THREE-POINT PLAYER, TEAM 1. Matt Bonner-U	PERCENTAC  UA  MS  F  -LS  JG  M  Is-AU  UK  F FIELD GO  IF	16 (Min. G)	5.0 ma FG 95 87 95 104 123 110 94 104 102 80 CENTAG 3FG 27	57  de per FGA 166 156 181 202 2252 231 198 227 227 188  GE (Min. 3FGA 54	81  game) PCT .572 .558 .525 .515 .488 .476 .475 .458 .449 .426  1.5 ma PCT .500	5.1	game)
Brandon Crum  FIELD GOAL F PLAYER, TEAM  1. Erwin Dudley-I 2. Mario Austin 4. Ronald Dupree 5. Ron Slay-UT 6. Jarvis Hayes-I 7. Justin Reed-UI 8. Marquis Danie 9. Matt Freije-VU 10. Keith Bogans-I THREE-POINT PLAYER, TEAM 1. Matt Bonner-U 2. Torris Bright-L	PERCENTAC UA MS MS IF IF IF IF IS-AU UK IF FIELD GO IF S	GE (Min. GE) (Mi	5.0 ma FG 95 87 95 104 1123 110 94 104 102 80 CENTAG 3FG 27	57  de per FGA 166 156 181 202 252 231 198 227 188  AE (Min. 3FGA 554 77	81  game) PCT .572 .558 .515 .488 .476 .475 .458 .449 .426  1.5 ma PCT	5.1	game)
FIELD GOAL F PLAYER, TEAM  1. Erwin Dudley-1 2. Mario Austin-2 4. Ronald Dupree 5. Ron Slay-UT 6. Jarvis Hayes-L 7. Justin Reed-UI 8. Marquis Danie 9. Matt Freije-VU 10. Keith Bogans-U THREE-POINT PLAYER, TEAM 1. Matt Bonner-U	PERCENTAC  UA  MS  IF  IF  IS  JG  M  Is-AU  UK  IF FIELD GO  S  den-UT	16 (Min. G)	5.0 ma FG 95 87 95 104 123 110 94 104 102 80 CENTAG 3FG 27	57  de per FGA 166 156 181 202 2252 231 198 227 227 188  GE (Min. 3FGA 54	81  game) PCT .572 .558 .525 .515 .488 .476 .475 .458 .449 .426  1.5 ma PCT .500	5.1	game)
FIELD GOAL F PLAYER, TEAM  1. Erwin Dudley-1 2. Mario Austina 4. Ronald Dupree 5. Ron Slay-UT 6. Jarvis Hayes-L 7. Justin Reed-UI 8. Marquis Danie 9. Matt Freije-VU 10. Keith Bogans-I THREE-POINT PLAYER, TEAM 1. Matt Bonner-U 2. Torris Bright-L 3. Thaydeus Hold 4. Gerald Fitch-U 5. Anthony Robe	PERCENTAC  UA MS IF 18-1-LS  JG M Is-AU  UK  F FIELD GO IF S Jen-UT K K rson-UF	GE (Min. GE) (Mi	. <b>5.0 ma FG</b> 95 87 95 104 123 110 94 104 102 80 <b>CENTAG</b> 3 <b>FG</b> 27 34 28 34 37	57  dde per FGA 166 156 158 1202 252 231 198 227 188 4E (Min. 3FGA 54 77 65 79 86	81  game) PCT .572 .5525 .515 .488 .476 .475 .458 .449 .426  1.5 ma PCT .500 .442 .431 .430 .430	5.1	game)
FIELD GOAL F PLAYER, TEAM  1. Erwin Dudley-I 2. Mario Austin-M 3. Matt Bonner-U 4. Ronald Dupree 5. Ron Slay-UT 6. Jarvis Hayes-L 7. Justin Reed-UI 8. Marquis Danie 9. Matt Freije-VU 10. Keith Bogans-I THREE-POINT PLAYER, TEAM 1. Thaydeus Hold 4. Gerald Fitch-U 5. Anthony Robe 6. Ezra Williams-	PERCENTAC  UA  MS  IF  IF  IS-LS  JG  M  Is-AU  UK  F FIELD GO  IF  S  den-UT  K  rson-UF  UG	GE (Min. GE) (Mi	. <b>5.0 ma FG</b> 95 87 95 104 123 110 94 104 102 80 <b>CENTAG</b> 3FG 27 34 28 34 37 49	57  de per FGA 166 156 158 1202 252 231 198 227 227 188 AE (Min. 3FGA 57 79 86 121	81 game) PCT .572 .558 .525 .515 .488 .476 .475 .458 .449 .426  1.5 ma PCT .442 .431 .430 .405	5.1	game)
FIELD GOAL F PLAYER, TEAM  1. Erwin Dudley-1 2. Mario Austina 4. Ronald Dupree 5. Ron Slay-UT 6. Jarvis Hayes-L 7. Justin Reed-UI 8. Marquis Danie 9. Matt Freije-VU 10. Keith Bogans-I THREE-POINT PLAYER, TEAM 1. Matt Bonner-U 2. Torris Bright-L 3. Thaydeus Hold 4. Gerald Fitch-U 5. Anthony Robe	PERCENTAC  UA MS IF IF IF IS UB MI IS-AU  UK F FIELD GO IF IS Selen-UT K RTSON-UF UG IS-MS	GE (Min. GE) (Mi	. <b>5.0 ma FG</b> 95 87 95 104 123 110 94 104 102 80 <b>CENTAG</b> 3 <b>FG</b> 27 34 28 34 37	57  dde per FGA 166 156 158 1202 252 231 198 227 188 4E (Min. 3FGA 54 77 65 79 86	81  game) PCT .572 .5525 .515 .488 .476 .475 .458 .449 .426  1.5 ma PCT .500 .442 .431 .430 .430	5.1	game)
Brandon Crum  FIELD GOAL F PLAYER, TEAM  1. Erwin Dudley-1 2. Mario Austine 4. Ronald Dupree 5. Ron Slay-UT 6. Jarvis Hayes-L 7. Justin Reed-UI 8. Marquis Danie 9. Matt Freije-VU 10. Keith Bogans-I THREE-POINT PLAYER, TEAM 1. Matt Bonner-U 2. Torris Bright-L 3. Thaydeus Hold 4. Gerald Fitch-U 5. Anthony Robei 6. Ezra Williams- 7. Timmy Bowen 7. Timmy Bowen 8. Matt Freije-VU 9. Aaron Harper-I	PERCENTAC  UA MS MS IF F-1-LS  JG M Is-AU  UK  F FIELD GO JE S Jen-UT K T STON-UF UG S-MS  UM	GE (Min. GE) (Mi	. 5.0 ma FG 95 87 95 104 123 110 994 104 102 80 CENTAG 3FG 27 34 49 37 49 47 41	57  de per FGA 166 156 158 1202 252 231 198 227 188  E (Min. 3FGA 77 65 79 86 121 92 119 105	81  game) PCT .572 .558 .515 .488 .476 .475 .458 .449 .426  1.5 ma PCT .430 .430 .405 .402 .395 .390	5.1	game)
Brandon Crum  FIELD GOAL F PLAYER, TEAM  1. Erwin Dudley-1 2. Mario Austina 3. Matt Bonner-U 4. Ronald Dupree 5. Ron Slay-UT 6. Jarvis Hayes-U 7. Justin Reed-UI 8. Marquis Danie 9. Matt Freije-VU 10. Keith Bogans-U 11. Matt Bonner-U 2. Torris Bright-U 3. Thaydeus Hold 4. Gerald Fitch-U 5. Anthony Robel 6. Ezra Williams- 7. Timmy Bower 8. Matt Freije-VU	PERCENTAC  UA MS MS IF F-1-LS  JG M Is-AU  UK  F FIELD GO JE S Jen-UT K T STON-UF UG S-MS  UM	GE (Min. GE) (Mi	5.0 ma FG 95 87 95 87 95 110 110 94 1102 80 <b>CENTAG</b> 3FG 27 34 37 49 37	57  dde per FGA 166 156 158 1202 252 231 198 227 188  EE (Min. 3FGA 54 77 65 79 86 121 92 119	81  game) PCT .572 .558 .515 .488 .476 .475 .458 .426  1.5 ma PCT .500 .442 .431 .430 .430 .430 .405 .402 .395	5.1	game)
Brandon Crum  FIELD GOAL F PLAYER, TEAM  1. Erwin Dudley-1 2. Mario Austina 3. Matt Bonner-U 4. Ronald Dupree 5. Ron Slay-UT 6. Jarvis Hayes-U 7. Justin Reed-UI 8. Marquis Danie 9. Matt Freije-VU 10. Keith Bogans-I THREE-POINT  THAYBER TEAM 1. Matt Bonner-U 2. Torris Bright-I 3. Thaydeus Hold 4. Gerald Fitch-U 5. Anthony Robe 6. Ezra Williams- 7. Timmy Bowers 8. Matt Freije-VU 9. Aaron Harper-I 10. Jon Higgins-U	PERCENTAC  UA MS MS IF F-LS JG M Is-AU UK  F FIELD GO IF S Jen-UT K K RSON-UF UG S-MS UM T F FIELD GO IF T FIELD G	GE (Min. GE) (Mi	. 5.0 ma FG 95 87 95 104 123 110 94 104 102 80 CENTAG 3FG 27 34 28 37 49 37 47 41 30 DE PER	57  dde per FGA 166 156 158 1202 252 231 198 227 188 4E (Min. 3FGA 54 77 65 79 86 121 92 119 105 77	81  game) PCT .572 .558 .515 .488 .476 .475 .458 .449 .426  1.5 ma PCT .430 .430 .405 .402 .395 .390	5.1	game)
Brandon Crum  FIELD GOAL F PLAYER, TEAM  1. Erwin Dudley-1 2. Mario Austine 4. Ronald Dupree 5. Ron Slay-UT 6. Jarvis Hayes-1 7. Justin Reed-UI 8. Marquis Danie 9. Matt Freije-VU 10. Keith Bogans-I THREE-POINT PLAYER, TEAM 1. Matt Bonner-U 2. Torris Bright-L 3. Thaydeus Hold 4. Gerald Fitch-U 5. Anthony Robe 6. Ezra Williams- 7. Timmy Bowers 8. Matt Freije-VU 9. Aaron Harper-1 10. Jon Higgins-U THREE-POINT PLAYER, TEAM	PERCENTAC  UA MS MS F F-LS JG M M Is-AU UK F FIELD GO Jen-UT K FSon-UF UG S-MS UM T FFIELD GO T FFIELD GO T T FFIELD GO T T FFIELD GO T T FFIELD GO T T FFIELD GO T T FFIELD GO	GE (Min. GE) (Mi	. 5.0 ma FG 95 87 95 104 123 110 94 104 102 80 CENTAG 3FG 27 34 49 37 47 441 30 DE PER 3FG 3FG 3FG 3FG	57  dde per FGA 166 156 156 181 202 252 231 198 227 188 3FGA 554 77 65 79 86 121 92 119 105 77  GAME AVG	81  game) PCT .572 .558 .515 .488 .476 .475 .458 .449 .426  1.5 ma PCT .430 .430 .405 .402 .395 .390	5.1	game)
Brandon Crum  FIELD GOAL F PLAYER, TEAM  1. Erwin Dudley-1 2. Mario Austina 3. Matt Bonner-U 4. Ronald Dupree 5. Ron Slay-UT 6. Jarvis Hayes-U 7. Justin Reed-UI 8. Marquis Danie 9. Matt Freije-VU 10. Keith Bogans-I THREE-POINT  THAYBER TEAM 1. Matt Bonner-U 2. Torris Bright-I 3. Thaydeus Hold 4. Gerald Fitch-U 5. Anthony Robe 6. Ezra Williams- 7. Timmy Bowers 8. Matt Freije-VU 9. Aaron Harper-I 10. Jon Higgins-U	PERCENTAC  UA  MS  IF  IF  IF  IF  IF  IS-AU  UK  FFIELD GO  IF  S  IF  S  IF  IF  IF  IF  IF  IF	GE (Min. GE) (Mi	. 5.0 ma FG 95 87 95 104 123 110 94 104 102 80 CENTAG 3FG 27 34 28 37 49 37 47 41 30 DE PER	57  dde per FGA 166 156 158 1202 252 231 198 227 188 4E (Min. 3FGA 54 77 65 79 86 121 92 119 105 77	81  game) PCT .572 .558 .515 .488 .476 .475 .458 .449 .426  1.5 ma PCT .430 .430 .405 .402 .395 .390	5.1	game)
Brandon Crum  FIELD GOAL F PLAYER, TEAM  1. Erwin Dudley-1 2. Mario Austine 4. Ronald Dupree 5. Ron Slay-UT 6. Jarvis Hayes-L 7. Justin Reed-UI 8. Marquis Danie 9. Matt Freije-VU 10. Keith Bogans-I THREE-POINT PLAYER, TEAM 1. Matt Bonner-U 2. Torris Bright-L 3. Thaydeus Horn 1. Matt Bonner-U 6. Ezra Williams-7. Timmy Bowers 7. Timmy Bowers 8. Matt Freije-VU 9. Aaron Harper-I 10. Jon Higgins-U THREE-POINT PLAYER, TEAM 1. Ezra Williams-2 Matt Freije-VU 3. Aaron Harper-I 3. Matt Freije-VU 3. Aaron Harper-I 4. Era Williams-2 4. Matt Freije-VU 3. Aaron Harper-I 4. Era Williams-2 4. Matt Freije-VU 5. Aaron Harper-I 6. Aarton Harper-I 7. Three-Point 8. Matt Freije-VU 9. Aaron Harper-I 10. Aaron Harper-I 10. Aaron Harper-I 10. Aaron Harper-I	PERCENTAC  UA MS MS IF F-1-LS  JG M Is-AU  UK FFIELD GO IF S Igen-UT K T FIELD GO IF UG UM T FFIELD GO IF UT UT UT UT UT UT UT UT UT UT UT UT UT	16 GE (Min. GE) 16 16 16 16 16 16 16 16 16 16 16 16 16	. 5.0 ma FG 95 87 95 104 123 110 994 104 102 80 CENTAG 3FG 47 47 41 30 DE PER 3FG 49 47 41	57  dde per FGA 166 156 158 1202 252 231 198 227 188 227 188 3FGA 54 77 65 79 86 121 199 105 77  GAME AVG 3.06 2.94 2.56	81  game) PCT .572 .558 .515 .488 .476 .475 .458 .449 .426  1.5 ma PCT .430 .430 .405 .402 .395 .390	5.1	game)
Brandon Crum  FIELD GOAL F PLAYER, TEAM  1. Erwin Dudley-I 2. Mario Austin 4. Ronald Dupree 5. Ron Slay-UT 6. Jarvis Hayes-I 7. Justin Reed-UI 8. Marquis Danie 9. Matt Freije-VU 10. Keith Bogans-I 11. Matt Bonner-U 2. Torris Bright-L 3. Thaydeus Hold 4. Gerald Fitch-IU 5. Anthony Robe 6. Ezra Williams- 7. Timmy Bowers 8. Matt Freije-VU 9. Aaron Harper-I 10. Jon Higgins-U  THREE-POINT PLAYER, TEAM 1. Ezra Williams- 2. Matt Freije-VU 3. Aaron Harper-I 4. Anthony Robe 4. Anthony Robe 4. Anthony Robe 6. Era Williams- 7. Timmy Bowers 8. Matt Freije-VU 9. Aaron Harper-I 10. Jon Higgins-U	PERCENTAC  UA  MS  MS  IF  IF  IF  IF  IF  IS  IN  IS  IS  IN  IS  IF  IS  IN  IN  IS  IN  IN  IN  IN  IN  IN	16 GE (Min. GE)	. 5.0 ma FG 95 87 95 104 123 110 994 1002 80 CENTAG 3FG 27 37 47 47 41 30 CENTAG 3FG 49 47 41 37	57  dde per FGA 166 156 156 181 202 252 231 198 227 227 188 AE (Min. 3FGA 77 65 79 65 121 92 119 105 77  GAME AVG 3.06 2.94 2.56 2.31	81  game) PCT .572 .558 .515 .488 .476 .475 .458 .449 .426  1.5 ma PCT .430 .431 .430 .405 .402 .395 .390	5.1	game)
Brandon Crum  FIELD GOAL F PLAYER, TEAM  1. Erwin Dudley-1 2. Mario Austine 4. Ronald Dupree 5. Ron Slay-UT 6. Jarvis Hayes-L 7. Justin Reed-UI 8. Marquis Danie 9. Matt Freije-VU 10. Keith Bogans-I THREE-POINT PLAYER, TEAM 1. Matt Bonner-U 2. Torris Bright-L 3. Thaydeus Horn 1. Matt Bonner-U 6. Ezra Williams-7. Timmy Bowers 7. Timmy Bowers 8. Matt Freije-VU 9. Aaron Harper-I 10. Jon Higgins-U THREE-POINT PLAYER, TEAM 1. Ezra Williams-2 Matt Freije-VU 3. Aaron Harper-I 3. Matt Freije-VU 3. Aaron Harper-I 4. Era Williams-2 4. Matt Freije-VU 3. Aaron Harper-I 4. Era Williams-2 4. Matt Freije-VU 5. Aaron Harper-I 6. Aarton Harper-I 7. Three-Point 8. Matt Freije-VU 9. Aaron Harper-I 10. Aaron Harper-I 10. Aaron Harper-I 10. Aaron Harper-I	PERCENTAC  UA  MS  IF  IF  IF  IF  IF  IF  IS-AU  UK  IF FIELD GO  IF  IF  IF  IF  IF  IF  IF  IF  IF  I	16 GE (Min. GE) 16 16 16 16 16 16 16 16 16 16 16 16 16	. 5.0 ma FG 95 87 95 104 123 110 994 104 102 80 CENTAG 3FG 47 47 41 30 DE PER 3FG 49 47 41	57  dde per FGA 166 156 158 1202 252 231 198 227 188 227 188 3FGA 54 77 65 79 86 121 199 105 77  GAME AVG 3.06 2.94 2.56	81  game) PCT .572 .558 .515 .488 .476 .475 .458 .449 .426  1.5 ma PCT .430 .431 .430 .405 .402 .395 .390	5.1	game)
Brandon Crum  FIELD GOAL F PLAYER, TEAM  1. Erwin Dudley-1 2. Mario Austina 4. Ronald Dupree 5. Ron Slay-UT 6. Jarvis Hayes-L 7. Justin Reed-UI 8. Marquis Danie 9. Matt Freije-VU 10. Keith Bogans-I THREE-POINT PLAYER, TEAM 1. Matt Bonner-U 2. Torris Bright-L 3. Thaydeus Hold 4. Gerald Fitch-U 5. Anthony Robei 6. Ezra Williams- 7. Timmy Bower 10. Jon Higgins-U THREE-POINT PLAYER, TEAM 1. Ezra Williams 1. Ezra Williams 2. Matt Freije-VU 9. Aaron Harper-1 10. Jon Higgins-U THREE-POINT PLAYER, TEAM 1. Ezra Williams 2. Matt Freije-VU 3. Aaron Harper-1 4. Anthony Robei Timmy Bower 6. Torris Bright-L Gerald Fitch-U Gerald Fitch-U	PERCENTAC  UA MS MS IF F-1-LS  JG M M Is-AU  UK  FFIELD GO JE JE JE JE JE JE JE JE JE JE JE JE JE	16 GE (Min. GE)	. 5.0 ma FG 95 87 95 104 123 110 994 104 102 80 CENTAG 3FG 27 37 47 47 41 30 DE PER 3FG 49 47 47 41 37 37 37 37 37 34 34 34	57  dde per FGA 166 156 158 1202 252 231 198 227 188 227 188 3FGA 554 77 65 79 86 121 92 119 105 77  GAME AVG 3.06 2.94 2.31 2.31 2.31 2.31 2.12	81  game) PCT .572 .558 .515 .488 .476 .475 .458 .449 .426  1.5 ma PCT .430 .431 .430 .405 .402 .395 .390	5.1	game)
Brandon Crum  FIELD GOAL F PLAYER, TEAM  1. Erwin Dudley-1 2. Mario Austina 3. Matt Bonner-U 4. Ronald Dupree 5. Ron Slay-UT 6. Jarvis Hayes-L 7. Justin Reed-Ul 8. Marquis Danie 9. Matt Freije-VU 10. Keith Bogans-I THREE-POINT PLAYER, TEAM 1. Matt Bonner-U 2. Torris Bright-U 5. Anthony Robe 6. Ezra Williams- 7. Timmy Bowers 8. Matt Freije-VU 9. Aaron Harper-I 10. Jon Higgins-U THREE-POINT PLAYER, TEAM 1. Ezra Williams- 2. Matt Freije-VU 3. Aaron Harper-I 4. Anthony Robe 1. Erra Williams- 2. Matt Freije-VI 3. Aaron Harper-I 4. Anthony Robe 1. Timmy Bowers 6. Torris Bright-L 6. Eral Bright-L 6. Eral Bright-L 6. Keith Bogans-I	PERCENTAC  UA  MS  IF  IF  IF  IF  IF  IS  IG  M  IS-AU  UK  IF  IF  IF  IF  IF  IF  IF  IF  IF  I	16  GE (Min. GE)  16  16  16  16  16  16  16  16  16  1	. 5.0 ma FG 95 87 95 104 123 110 994 102 80 CENTAG 3FG 27 47 47 47 41 30 CENTAG 3FG 49 47 47 41 37 37 34 34 32	57  dde per FGA 166 156 158 1202 2522 231 198 227 188  E (Min. 3FGA 54 77 65 79 86 121 192 119 105 77  GAME AVG 3.06 2.94 2.56 2.94 2.51 2.31 2.31 2.31 2.31 2.31 2.212 2.00	81  game) PCT .572 .558 .515 .488 .476 .475 .458 .449 .426  1.5 ma PCT .430 .431 .430 .405 .402 .395 .390	5.1	game)
Brandon Crum  FIELD GOAL F PLAYER, TEAM  1. Erwin Dudley-1 2. Mario Austina 4. Ronald Dupree 5. Ron Slay-UT 6. Jarvis Hayes-L 7. Justin Reed-UI 8. Marquis Danie 9. Matt Freije-VU 10. Keith Bogans-I THREE-POINT PLAYER, TEAM 1. Matt Bonner-U 2. Torris Bright-L 3. Thaydeus Hold 4. Gerald Fitch-U 5. Anthony Robei 6. Ezra Williams- 7. Timmy Bower 10. Jon Higgins-U THREE-POINT PLAYER, TEAM 1. Ezra Williams 1. Ezra Williams 2. Matt Freije-VU 9. Aaron Harper-1 10. Jon Higgins-U THREE-POINT PLAYER, TEAM 1. Ezra Williams 2. Matt Freije-VU 3. Aaron Harper-1 4. Anthony Robei Timmy Bower 6. Torris Bright-L Gerald Fitch-U Gerald Fitch-U	PERCENTAC  UA MS MS IF F-LS JG M Is-AU UK  F FIELD GO IF S Jen-UT K K RSON-UF UG S-MS UM T F FIELD GO UM T FFIELD GO UM TSSON-UF SSON-	16 GE (Min. GE)	. 5.0 ma FG 95 87 95 104 123 110 994 104 102 80 CENTAG 3FG 27 37 47 47 41 30 DE PER 3FG 49 47 47 41 37 37 37 37 37 34 34 34	57  dde per FGA 166 156 158 1202 252 231 198 227 188 227 188 3FGA 554 77 65 79 86 121 92 119 105 77  GAME AVG 3.06 2.94 2.31 2.31 2.31 2.31 2.12	81  game) PCT .572 .558 .515 .488 .476 .475 .458 .449 .426  1.5 ma PCT .430 .431 .430 .405 .402 .395 .390	5.1	game)
Brandon Crum  FIELD GOAL F PLAYER, TEAM  1. Erwin Dudley-I 2. Mario Austin 4. Ronald Dupree 5. Ron Slay-UT 6. Jarvis Hayes-I 7. Justin Reed-UI 8. Marquis Danie 9. Matt Freije-VU 10. Keith Bogans-I 11. Matt Bonner-U 12. Torris Bright-L 13. Thaydeus Hold 14. Gerald Fitch-U 15. Anthony Robe 16. Ezra Williams- 17. Timmy Bowers 18. Matt Freije-VU 19. Aaron Harper-I 10. Jon Higgins-U  THREE-POINT PLAYER, TEAM 1. Ezra Williams- 2. Matt Freije-VU 3. Aaron Harper-I 4. Anthony Robe 11. Timmy Bowers 6. Torris Bright-L 6. Erra Williams- 7. Timmy Bowers 10. Jon Higgins-U 10. Jon Higgins-U 10. Jon Higgins-U 10. Jon Higgins-U 10. Jon Higgins-U	PERCENTAC  UA MS MS MS IF F-LS JG M M Is-AU UK F FIELD GO IF S den-UT K FSON-UF UG S-MS UM T FFIELD GO I UM T FFIELD GO I UM T SON-UF S-MS S K UK III-LS T	16 GE (Min. GE)	5.0 ma FG 95 87 95 104 123 110 994 104 102 80 CENTAG 3FG 27 37 47 47 41 30 CENTAG 3FG 49 47 47 41 37 37 37 37 37 37 37 37 37 37 37 37 37	57  dde per FGA 166 156 156 158 202 231 198 227 188 227 188 3FGA 77 65 79 65 121 92 1105 77  GAME AVG 3.06 2.94 2.31 2.12 2.12 2.00 1.94 1.88	81  game) PCT .572 .558 .515 .488 .476 .475 .458 .449 .426 .431 .430 .405 .402 .395 .390 .390	5.1	game)
Brandon Crum  FIELD GOAL F PLAYER, TEAM  1. Erwin Dudley-1 2. Mario Austina 3. Matt Bonner-U 4. Ronald Dupree 5. Ron Slay-UT 6. Jarvis Hayes-L 7. Justin Reed-Ul 8. Marquis Danie 9. Matt Freije-VU 10. Keith Bogans-I 11. Matt Bonner-U 12. Torris Bright-L 13. Thaydeus Hold 14. Gerald Fitch-U 15. Anthony Robel 16. Ezra Williams- 17. Timmy Bowers 18. Matt Freije-VU 19. Aaron Harper-I 10. Jon Higgins-U 11. THREE-POINT PLAYER, TEAM 12. Matt Freije-VU 13. Aaron Harper-I 14. Anthony Robe 15. Timmy Bowers 16. Torris Bright-L Gerald Fitch-U 17. Gerald Fitch-U 18. Aaron Harper-I 19. Hatt Freije-VU 19. Aaron Harper-I 10. Jon Higgins-U 19. Keith Bogans-I 19. Collis Temple I 19. Collis Temple I 10. Collis Temple	PERCENTAC  UA  MS  MS  JG  M  Is-AU  UK  F FIELD GO  IF  S  Iden-UT  K  T FIELD GO  UM  T  F FIELD GO  UM  T  T  F FIELD GO  UM  T  T  T  T  T  T  T  T  T  T  T  T  T	16 GE (Min. GE)	5.0 ma FG 95 87 95 104 123 110 994 104 102 80 CENTAG 3FG 27 37 47 47 41 30 CENTAG 3FG 49 47 47 41 37 37 37 37 37 37 37 37 37 37 37 37 37	57  dde per FGA 166 156 156 158 202 231 198 227 188 227 188 3FGA 77 65 79 65 121 92 1105 77  GAME AVG 3.06 2.94 2.31 2.12 2.12 2.00 1.94 1.88	81  game) PCT .572 .558 .515 .488 .476 .475 .458 .449 .426 .431 .430 .405 .402 .395 .390 .390	5.1	game)
Brandon Crum  FIELD GOAL F PLAYER, TEAM  1. Erwin Dudley-1 2. Mario Austina 4. Ronald Dupree 5. Ron Slay-UT 6. Jarvis Hayes-L 7. Justin Reed-UI 8. Marquis Danie 9. Matt Freije-VU 10. Keith Bogans-I THREE-POINT PLAYER, TEAM 1. Matt Bonner-U 2. Torris Bright-L 3. Thaydeus Hold 4. Gerald Fitch-U 5. Anthony Robei 6. Ezra Williams- 7. Timmy Bowers 7. Timmy Bowers 8. Matt Freije-VU 9. Aaron Harper-I 10. Jon Higgins-U THREE-POINT PLAYER, TEAM 1. Ezra Williams 6. Torris Bright-L Gerald Fitch-U 8. Keith Bogans-I 10. Jon Higgins-U FREE THROW PLAYER, TEAM 1. FREE THROW PLAYER, TEAM 1. Matt Freije-VU  FREE THROW PLAYER, TEAM 1. Matt Freije-VU	PERCENTAC  UA MS MS MS F F-1-LS JG M M Is-AU UK F FIELD GO Jen-UT K FSON-UF UG S-MS UM T FIELD GO UM T UG UM TSON-UF S-MS K UK UK UK UK UK UF UF UF UF UF UF UF UF UF UF UF UF UF	16 GE (Min. GE)	. 5.0 ma FG 95 87 95 104 123 110 994 104 102 80 CENTAG 3FG 27 37 47 47 47 47 30 DE PER 3FG 49 47 47 37 37 37 37 37 37 37 37 37 37 37 37 37	57  de per FGA 166 156 156 158 202 252 231 198 227 188 227 188 3FGA 554 77 65 79 86 121 92 119 105 77  GAME AVG 3.06 2.31 2.31 2.31 2.31 2.31 2.31 2.31 2.31	81  game) PCT .572 .5525 .515 .488 .476 .475 .458 .449 .426  1.5 ma PCT .430 .430 .405 .402 .395 .390 .390  r game) PCT .870	5.1	game)
Brandon Crum  FIELD GOAL F PLAYER, TEAM  1. Erwin Dudley-1 2. Mario Austina 3. Matt Bonner-U 4. Ronald Dupree 5. Ron Slay-UT 6. Jarvis Hayes-L 7. Justin Reed-UI 8. Marquis Danie 9. Matt Freije-VU 10. Keith Bogans-I THREE-POINT PLAYER, TEAM 1. Matt Bonner-U 2. Torris Bright-L 3. Thaydeus Hold 4. Gerald Fitch-U 5. Anthony Robe 6. Ezra Williams- 7. Timmy Bowers 8. Matt Freije-VU 9. Aaron Harper-I 10. Jon Higgins-U THREE-POINT PLAYER, TEAM 1. Ezra Williams- 2. Matt Freije-VU 3. Aaron Harper-I 4. Anthony Robe 6. Torris Bright-L Gerald Fitch-U 8. Keith Bogans-I 9. Collis Temple I 10. Jon Higgins-U FREE THROW PLAYER, TEAM	PERCENTAC  UA MS MS MS F F-1-LS JG M M Is-AU UK F FIELD GO Jen-UT K FSON-UF UG S-MS UM T FIELD GO UM T UG UM TSON-UF S-MS K UK UK UK UK UK UF UF UF UF UF UF UF UF UF UF UF UF UF	16 GE (Min. GE)	. 5.0 ma FG 95 87 95 104 123 110 994 104 102 80 CENTAG 3FG 47 41 30 DE PER 37 37 34 34 34 34 37 37 37 37 37 37 31 30 n. 2.5 m	57  dde per FGA 166 156 158 1202 252 231 198 227 227 188 4E (Min. 3FGA 54 77 65 79 86 121 192 119 105 77  GAME AVG 3.06 2.31 2.12 2.10 2.11 2.12 2.00 1.94 1.88	81  game) PCT .572 .5525 .515 .488 .476 .475 .458 .449 .426  1.5 ma PCT .500 .442 .431 .430 .430 .402 .395 .390 .390	5.1	game)

3.	David Sanders-UM	16	62	77	.805		
4.	Jarvis Hayes-UG	16	49	61	.803		
5.	Damien Wilkins-UG	16	42	53	.792		
6.	Chuck Eidson-SC	16	40	52	.769		
			46				
7.	Matt Bonner-UF	16		61	.754		
	Gerald Fitch-UK	16	46	61	.754		
9.	Erwin Dudley-UA	16	61	84	.726		
10.	Ron Slay-UT	16	70	97	.722		
AS	SISTS						
PL	YER, TEAM	G	NO.	AVG/G			
1.	C.J. Watson-UT	16	87	5.44			
	Rashad Wright-UG	16	87	5.44			The same
3.	Derrick Zimmerman-MS	16	85	5.31			
4.	Torris Bright-LS	16	66	4.12			
5.	Chuck Eidson-SC	16	62	3.88			
6.	Maurice Williams-UA	16	52	3.25			
7.	Russell Lakey-VU	16	51	3.19			
8.	Cliff Hawkins-UK	16	50	3.12			
9.	Lewis Monroe-AU	16	49	3.06			
10.	Eric Ferguson-AR	16	48	3.00			
	Timmy Bowers-MS	16	48	3.00			
BL	OCKS						
	YER, TEAM	G	NO.	AVG/G			
1.	Kyle Davis-AU	16	51	3.19			
2.	Jaime Lloreda-LS	15	35	2.33			
3.			24				
э.	Larry Satchell-AR	16		1.50			
	David Lee-UF	16	24	1.50			
5.	Tony Kitchings-SC	16	23	1.44			
6.	Marquis Estill-UK	16	22	1.38			
7.	Kenny Walker-UA	16	21	1.31			
8.	Chris Daniels-UG	16	20	1.25			
9.	Chuck Hayes-UK	16	19	1.19			
	Steve Thomas-UG	16	18	1.12			
10.	Clove Montas Ga		.0	1			
e T	EALS						
	YER, TEAM	G	NO.	AVG/G			
1.	Torris Bright-LS	16	34	2.12			
2.	Marquis Daniels-AU	16	33	2.06			
3.	Chuck Eidson-SC	16	29	1.81			
	Derrick Zimmerman-MS	16	29	1.81			
5.	Eric Ferguson-AR	16	28	1.75			
		4.0	24	1.50			
6.	Justin Reed-UM	10	24				
	Justin Reed-UM Rashad Wright-UG	16 16					
6. 7.	Rashad Wright-UG	16	23	1.44			
	Rashad Wright-UG Cliff Hawkins-UK	16 16	23 23	1.44 1.44			
7.	Rashad Wright-UG Cliff Hawkins-UK Russell Lakey-VU	16 16 16	23 23 23	1.44 1.44 1.44			
7.	Rashad Wright-UG Cliff Hawkins-UK Russell Lakey-VU Chris Daniels-UG	16 16 16 16	23 23 23 22	1.44 1.44 1.44 1.38			
7.	Rashad Wright-UG Cliff Hawkins-UK Russell Lakey-VU	16 16 16	23 23 23	1.44 1.44 1.44			
7.	Rashad Wright-UG Cliff Hawkins-UK Russell Lakey-VU Chris Daniels-UG Antonio Hudson-LS	16 16 16 16 16	23 23 23 22	1.44 1.44 1.44 1.38			
7. 10.	Rashad Wright-UG Cliff Hawkins-UK Russell Lakey-VU Chris Daniels-UG Antonio Hudson-LS SSIST/TURNOVER RAT	16 16 16 16 16	23 23 23 22 22	1.44 1.44 1.44 1.38 1.38			
7. 10.	Rashad Wright-UG Cliff Hawkins-UK Russell Lakey-VU Chris Daniels-UG Antonio Hudson-LS SIST/TURNOVER RAT LYER, TEAM	16 16 16 16 16	23 23 23 22 22 22	1.44 1.44 1.38 1.38	TO	AVG	RATIO
7. 10. AS PLI 1.	Rashad Wright-UG Cliff Hawkins-UK Russell Lakey-VU Chris Daniels-UG Antonio Hudson-LS SSIST/TURNOVER RAT AYER, TEAM Blake Eddins-AR	16 16 16 16 16 16 <b>C</b>	23 23 23 22 22 22 ASST 6	1.44 1.44 1.44 1.38 1.38	1	0.1	6.00
7. 10.	Rashad Wright-UG Cliff Hawkins-UK Russell Lakey-VU Chris Daniels-UG Antonio Hudson-LS SIST/TURNOVER RAT LYER, TEAM	16 16 16 16 16	23 23 23 22 22 22	1.44 1.44 1.38 1.38			
7. 10. AS PLI 1.	Rashad Wright-UG Cliff Hawkins-UK Russell Lakey-VU Chris Daniels-UG Antonio Hudson-LS SSIST/TURNOVER RAT AYER, TEAM Blake Eddins-AR	16 16 16 16 16 16	23 23 23 22 22 22 ASST 6	1.44 1.44 1.44 1.38 1.38	1	0.1	6.00
7. 10. AS PLA 1. 2.	Rashad Wright-UG Cliff Hawkins-UK Russell Lakey-VU Chris Daniels-UG Antonio Hudson-LS ESIST/TURNOVER RAT WYER, TEAM Blake Eddins-AR Christian Drejer-UF	16 16 16 16 16 16 <b>TIO</b> <b>G</b> 12	23 23 23 22 22 22 <b>ASST</b> <b>6</b> 36	1.44 1.44 1.44 1.38 1.38 <b>AVG</b> <b>0.5</b> 2.6	<b>1</b> 10	<b>0.1</b> 0.7	<b>6.00</b> 3.60
7. 10. AS PLI 1. 2. 3.	Rashad Wright-UG Cliff Hawkins-UK Russell Lakey-VU Chris Daniels-UG Antonio Hudson-LS ESIST/TURNOVER RAT LYER, TEAM Blake Eddins-AR Christian Drejer-UF Rashad Wright-UG	16 16 16 16 16 16 <b>CIO</b> <b>G</b> 12 14 16	23 23 22 22 22 <b>ASST</b> <b>6</b> 36 87	1.44 1.44 1.38 1.38 1.38 <b>AVG</b> <b>0.5</b> 2.6 5.4	<b>1</b> 10 28	<b>0.1</b> 0.7 1.8	<b>6.00</b> 3.60 3.11
7. 10. ASPLA 1. 2. 3. 4.	Rashad Wright-UG Cliff Hawkins-UK Russell Lakey-VU Chris Daniels-UG Antonio Hudson-LS SSIST/TURNOVER RAT YER, TEAM Blake Eddins-AR Christian Drejer-UF Rashad Wright-UG Jon Higgins-UT Justin Hamilton-UF	16 16 16 16 16 16 16 <b>TIO</b> <b>G</b> 12 14 16	23 23 22 22 22 <b>ASST 6</b> 36 87 44	1.44 1.44 1.38 1.38 1.38 <b>AVG</b> <b>0.5</b> 2.6 5.4 2.8	1 10 28 15	<b>0.1</b> 0.7 1.8 0.9	<b>6.00</b> 3.60 3.11 2.93
7. 10. <b>ASPL</b> 1. 2. 3. 4. 5. 6.	Rashad Wright-UG Cliff Hawkins-UK Russell Lakey-VU Chris Daniels-UG Antonio Hudson-LS ESIST/TURNOVER RAT AVER, TEAM Blake Eddins-AR Christian Drejer-UF Rashad Wright-UG Jon Higgins-UT Justin Hamilton-UF Jarod Gerald-SC	16 16 16 16 16 16 <b>FIO</b> <b>G</b> 12 14 16 16 16	23 23 23 22 22 22 <b>ASST</b> 6 36 87 44 46 19	1.44 1.44 1.38 1.38 1.38 <b>AVG</b> 0.5 2.6 5.4 2.8 2.9 1.4	1 10 28 15 20 9	0.1 0.7 1.8 0.9 1.2 0.6	6.00 3.60 3.11 2.93 2.30 2.11
7. 10. <b>ASPLI</b> 1. 2. 3. 4. 5. 6. 7.	Rashad Wright-UG Cliff Hawkins-UK Russell Lakey-VU Chris Daniels-UG Antonio Hudson-LS SIST/TURNOVER RAT WER, TEAM Blake Eddins-AR Christian Drejer-UF Rashad Wright-UG Jon Higgins-UT Justin Hamilton-UF Jarod Gerald-SC Brett Nelson-UF	16 16 16 16 16 16 <b>CFIO</b> <b>G</b> 12 14 16 16 16	23 23 23 22 22 22 <b>ASST 6</b> 36 87 44 46 19 35	1.44 1.44 1.44 1.38 1.38 <b>AVG</b> 0.5 2.6 5.4 2.8 2.9 1.4 2.2	1 10 28 15 20 9 17	0.1 0.7 1.8 0.9 1.2 0.6 1.1	6.00 3.60 3.11 2.93 2.30 2.11 2.06
7. 10. <b>ASS PL</b> /1. 2. 3. 4. 5. 6. 7. 8.	Rashad Wright-UG Cliff Hawkins-UK Russell Lakey-VU Chris Daniels-UG Antonio Hudson-LS SIST/TURNOVER RAT AYER, TEAM Blake Eddins-AR Christian Drejer-UF Rashad Wright-UG Jon Higgins-UT Justin Hamilton-UF Jarod Gerald-SC Brett Nelson-UF Chris Daniels-UG	16 16 16 16 16 17 10 10 11 14 16 16 16 16 16 16 11 14 16 16 16 16 16 16 16 16 16 16 16 16 16	23 23 23 22 22 22 <b>ASST</b> 6 36 87 44 46 19 35 47	1.44 1.44 1.38 1.38 <b>AVG</b> 0.5 2.6 5.4 2.8 2.9 1.4 2.2 2.9	1 10 28 15 20 9 17 25	0.1 0.7 1.8 0.9 1.2 0.6 1.1 1.6	6.00 3.60 3.11 2.93 2.30 2.11 2.06 1.88
7. 10. <b>AS</b> PL. 1. 2. 3. 4. 5. 6. 7. 8. 9.	Rashad Wright-UG Cliff Hawkins-UK Russell Lakey-VU Chris Daniels-UG Antonio Hudson-LS SSIST/TURNOVER RAT YER, TEAM Blake Eddins-AR Christian Drejer-UF Rashad Wright-UG Jon Higgins-UT Justin Hamilton-UF Jarod Gerald-SC Brett Nelson-UF C.J. Watson-UT	16 16 16 16 16 16 16 16 11 14 16 16 16 16 16 16 16 16 16 16 16 16 16	23 23 23 22 22 22 <b>ASST 6</b> 36 87 44 46 19 35 47 87	1.44 1.44 1.44 1.38 1.38 <b>AVG</b> 0.5 2.6 5.4 2.8 2.9 1.4 2.2 2.9 5.4	1 10 28 15 20 9 17 25 48	0.1 0.7 1.8 0.9 1.2 0.6 1.1 1.6 3.0	6.00 3.60 3.11 2.93 2.30 2.11 2.06 1.88 1.81
7. 10. <b>AS</b> PL. 1. 2. 3. 4. 5. 6. 7. 8. 9.	Rashad Wright-UG Cliff Hawkins-UK Russell Lakey-VU Chris Daniels-UG Antonio Hudson-LS SIST/TURNOVER RAT AYER, TEAM Blake Eddins-AR Christian Drejer-UF Rashad Wright-UG Jon Higgins-UT Justin Hamilton-UF Jarod Gerald-SC Brett Nelson-UF Chris Daniels-UG	16 16 16 16 16 17 10 10 11 14 16 16 16 16 16 16 11 14 16 16 16 16 16 16 16 16 16 16 16 16 16	23 23 23 22 22 22 <b>ASST</b> 6 36 87 44 46 19 35 47	1.44 1.44 1.38 1.38 <b>AVG</b> 0.5 2.6 5.4 2.8 2.9 1.4 2.2 2.9	1 10 28 15 20 9 17 25	0.1 0.7 1.8 0.9 1.2 0.6 1.1 1.6	6.00 3.60 3.11 2.93 2.30 2.11 2.06 1.88
7. 10. <b>ASPL</b> /1. 2. 3. 4. 5. 6. 7. 8. 9.	Rashad Wright-UG Cliff Hawkins-UK Russell Lakey-VU Chris Daniels-UG Antonio Hudson-LS SIST/TURNOVER RAT AYER, TEAM Blake Eddins-AR Christian Drejer-UF Rashad Wright-UG Jon Higgins-UT Justin Hamilton-UF Jarod Gerald-SC Brett Nelson-UF Chris Daniels-UG C.J. Watson-UT Torris Bright-LS	16 16 16 16 16 16 16 <b>TIO</b> <b>G</b> <b>12</b> 14 16 16 16 16 16 16	23 23 23 22 22 22 <b>ASST 6</b> 36 87 44 46 19 35 47 87	1.44 1.44 1.44 1.38 1.38 <b>AVG</b> 0.5 2.6 5.4 2.8 2.9 1.4 2.2 2.9 5.4	1 10 28 15 20 9 17 25 48	0.1 0.7 1.8 0.9 1.2 0.6 1.1 1.6 3.0	6.00 3.60 3.11 2.93 2.30 2.11 2.06 1.88 1.81
7. 10. <b>ASPL</b> /1. 2. 3. 4. 5. 6. 7. 8. 9. 10.	Rashad Wright-UG Cliff Hawkins-UK Russell Lakey-VU Chris Daniels-UG Antonio Hudson-LS SIST/TURNOVER RAT AYER, TEAM Blake Eddins-AR Christian Drejer-UF Rashad Wright-UG Jon Higgins-UT Justin Hamilton-UF Jarod Gerald-SC Brett Nelson-UF Chris Daniels-UG C.J. Watson-UT Torris Bright-LS SFENSIVE REBOUNDS	16 16 16 16 16 16 16 16 16 16 16 16 16 1	23 23 23 22 22 22 22 <b>ASST 6</b> 36 87 44 46 19 35 47 87 66	1.44 1.44 1.44 1.38 1.38 1.38 <b>AVG</b> <b>0.5</b> 2.6 2.8 2.9 1.4 2.2 2.9 5.4	1 10 28 15 20 9 17 25 48	0.1 0.7 1.8 0.9 1.2 0.6 1.1 1.6 3.0	6.00 3.60 3.11 2.93 2.30 2.11 2.06 1.88 1.81
7. 10. AS PLI 1. 2. 3. 4. 5. 6. 7. 8. 9. 10.	Rashad Wright-UG Cliff Hawkins-UK Russell Lakey-VU Chris Daniels-UG Antonio Hudson-LS SIST/TURNOVER RAT EXPER, TEAM Blake Eddins-AR Christian Drejer-UF Rashad Wright-UG Jon Higgins-UT Justin Hamilton-UF Jarod Gerald-SC Brett Nelson-UF Chris Daniels-UG C.J. Watson-UT Torris Bright-LS  FENSIVE REBOUNDS EXPER, TEAM	16 16 16 16 16 16 16 <b>G</b> 12 14 16 16 16 16 16 16	23 23 23 22 22 22 22 <b>ASST 6</b> 36 87 44 46 19 35 47 66	1.44 1.44 1.38 1.38 1.38 1.38 1.4 2.6 5.4 2.8 2.9 1.4 2.2 2.9 4.1	1 10 28 15 20 9 17 25 48	0.1 0.7 1.8 0.9 1.2 0.6 1.1 1.6 3.0	6.00 3.60 3.11 2.93 2.30 2.11 2.06 1.88 1.81
7. 10. AS PLI 1. 2. 3. 4. 5. 6. 7. 8. 9. 10.	Rashad Wright-UG Cliff Hawkins-UK Russell Lakey-VU Chris Daniels-UG Antonio Hudson-LS SIST/TURNOVER RAT LYER, TEAM Blake Eddins-AR Christian Drejer-UF Rashad Wright-UG Jon Higgins-UT Justin Hamilton-UF Jarod Gerald-SC Brett Nelson-UF Chris Daniels-UG C.J. Watson-UT Torris Bright-LS SIFENSIVE REBOUNDS LYER, TEAM Erwin Dudley-UA	16 16 16 16 16 16 <b>TIO</b> <b>G</b> 12 14 16 16 16 16 16 16 16	23 23 23 22 22 22 22 <b>ASST 6</b> 36 87 44 46 49 19 35 47 87 66	1.44 1.44 1.44 1.38 1.38 1.38 <b>AVG</b> 0.5 2.6 5.4 2.8 2.9 5.4 4.1 <b>AVG/G</b> 3.25	1 10 28 15 20 9 17 25 48	0.1 0.7 1.8 0.9 1.2 0.6 1.1 1.6 3.0	6.00 3.60 3.11 2.93 2.30 2.11 2.06 1.88 1.81
7. 10. AS PLI 1. 2. 3. 4. 5. 6. 7. 8. 9. 10. OF PLI 1. 2.	Rashad Wright-UG Cliff Hawkins-UK Russell Lakey-VU Chris Daniels-UG Antonio Hudson-LS SIST/TURNOVER RAT AYER, TEAM Blake Eddins-AR Christian Drejer-UF Rashad Wright-UG Jon Higgins-UT Justin Hamilton-UF Jarod Gerald-SC Brett Nelson-UF Chris Daniels-UG C.J. Watson-UT Torris Bright-LS SYER, TEAM ETWIN DUGLEY-UA Jaime Lloreda-LS	16 16 16 16 16 16 16 17 10 16 16 16 16 16 16 16 16 16 16 16 16 16	23 23 23 22 22 22 22 22 22 22 24 ASST 6 36 87 44 46 19 35 47 87 66	1.44 1.44 1.44 1.38 1.38 1.38 1.38 AVG 0.5 2.6 2.8 2.9 1.4 2.2 2.9 5.4 4.1	1 10 28 15 20 9 17 25 48	0.1 0.7 1.8 0.9 1.2 0.6 1.1 1.6 3.0	6.00 3.60 3.11 2.93 2.30 2.11 2.06 1.88 1.81
7. 10. AS PLI 1. 2. 3. 4. 5. 6. 7. 8. 9. 10. OF PLI 1. 2. 3.	Rashad Wright-UG Cliff Hawkins-UK Russell Lakey-VU Chris Daniels-UG Antonio Hudson-LS SIST/TURNOVER RAT EXER, TEAM Blake Eddins-AR Christian Drejer-UF Rashad Wright-UG Jon Higgins-UT Justin Hamilton-UF Jarod Gerald-SC Brett Nelson-UF Chris Daniels-UG C.J. Watson-UT Torris Bright-LS EFENSIVE REBOUNDS EXER, TEAM Erwin Dudley-UA Jaime Lloreda-LS Marquis Estill-UK	16 16 16 16 16 16 16 16 16 16 16 16 16 1	23 23 23 22 22 22 22 22 22 22 22 22 24 44 46 19 35 47 87 66 NO. 52 47 48	1.44 1.44 1.44 1.38 1.38 1.38 <b>AVG</b> <b>0.5</b> 2.6 5.4 2.9 1.4 2.2 2.9 5.4 4.1 <b>AVG/G</b> 3.25 3.13 3.00	1 10 28 15 20 9 17 25 48	0.1 0.7 1.8 0.9 1.2 0.6 1.1 1.6 3.0	6.00 3.60 3.11 2.93 2.30 2.11 2.06 1.88 1.81
7. 10. ASPL/1. 2. 3. 4. 5. 6. 7. 8. 9. 10. OFPL/1. 2. 3. 4.	Rashad Wright-UG Cliff Hawkins-UK Russell Lakey-VU Chris Daniels-UG Antonio Hudson-LS ESIST/TURNOVER RAT EXER, TEAM Blake Eddins-AR Christian Drejer-UF Rashad Wright-UG Jon Higgins-UT Justin Hamilton-UF Jarod Gerald-SC Brett Nelson-UF Chris Daniels-UG C.J. Watson-UT Torris Bright-LS EFENSIVE REBOUNDS EXERNIVE REBOUNDS EXERNIVE REBOUNDS EXERNIVE RESULL Marquis Estill-UK Kenny Walker-UA	16 16 16 16 16 16 17 10 11 14 16 16 16 16 16 16 16 16 16 16 16 16 16	23 23 23 22 22 22 22 22 22 22 22 23 36 87 44 46 19 35 47 87 66 87 44 44 45 44 45	1.44 1.44 1.38 1.38 1.38 1.38 1.38 1.38 1.38 2.6 5.4 2.8 2.9 1.4 2.2 2.9 5.4 4.1 4.1	1 10 28 15 20 9 17 25 48	0.1 0.7 1.8 0.9 1.2 0.6 1.1 1.6 3.0	6.00 3.60 3.11 2.93 2.30 2.11 2.06 1.88 1.81
7. 10. AS PLI 1. 2. 3. 4. 5. 6. 7. 8. 9. 10. OF PLI 1. 2. 3.	Rashad Wright-UG Cliff Hawkins-UK Russell Lakey-VU Chris Daniels-UG Antonio Hudson-LS SIST/TURNOVER RAT EXER, TEAM Blake Eddins-AR Christian Drejer-UF Rashad Wright-UG Jon Higgins-UT Justin Hamilton-UF Jarod Gerald-SC Brett Nelson-UF Chris Daniels-UG C.J. Watson-UT Torris Bright-LS EFENSIVE REBOUNDS EXER, TEAM Erwin Dudley-UA Jaime Lloreda-LS Marquis Estill-UK	16 16 16 16 16 16 16 16 16 16 16 16 16 1	23 23 23 22 22 22 22 22 22 22 22 22 24 44 46 19 35 47 87 66 NO. 52 47 48	1.44 1.44 1.44 1.38 1.38 1.38 <b>AVG</b> <b>0.5</b> 2.6 5.4 2.9 1.4 2.2 2.9 5.4 4.1 <b>AVG/G</b> 3.25 3.13 3.00	1 10 28 15 20 9 17 25 48	0.1 0.7 1.8 0.9 1.2 0.6 1.1 1.6 3.0	6.00 3.60 3.11 2.93 2.30 2.11 2.06 1.88 1.81
7. 10. ASPL/1. 2. 3. 4. 5. 6. 7. 8. 9. 10. OFPL/1. 2. 3. 4.	Rashad Wright-UG Cliff Hawkins-UK Russell Lakey-VU Chris Daniels-UG Antonio Hudson-LS ESIST/TURNOVER RAT EXER, TEAM Blake Eddins-AR Christian Drejer-UF Rashad Wright-UG Jon Higgins-UT Justin Hamilton-UF Jarod Gerald-SC Brett Nelson-UF Chris Daniels-UG C.J. Watson-UT Torris Bright-LS EFENSIVE REBOUNDS EXERNIVE REBOUNDS EXERNIVE REBOUNDS EXERNIVE RESULL Marquis Estill-UK Kenny Walker-UA	16 16 16 16 16 16 17 10 11 14 16 16 16 16 16 16 16 16 16 16 16 16 16	23 23 23 22 22 22 22 22 22 22 22 23 36 87 44 46 19 35 47 87 66 87 44 44 45 44 45	1.44 1.44 1.38 1.38 1.38 1.38 1.38 1.38 1.38 2.6 5.4 2.8 2.9 1.4 2.2 2.9 5.4 4.1 4.1	1 10 28 15 20 9 17 25 48	0.1 0.7 1.8 0.9 1.2 0.6 1.1 1.6 3.0	6.00 3.60 3.11 2.93 2.30 2.11 2.06 1.88 1.81
7. 10. ASPL/1. 2. 3. 4. 5. 6. 7. 8. 9. 10. OFPL/1. 2. 3. 4. 5.	Rashad Wright-UG Cliff Hawkins-UK Russell Lakey-VU Chris Daniels-UG Antonio Hudson-LS SIST/TURNOVER RAT AYER, TEAM Blake Eddins-AR Christian Drejer-UF Rashad Wright-UG Jon Higgins-UT Justin Hamilton-UF Jarod Gerald-SC Brett Nelson-UF Chris Daniels-UG C.J. Watson-UT Torris Bright-LS YERNIVE REBOUNDS YER, TEAM Jaime Lloreda-LS Marquis Estill-UK Kenny Walker-UA Ronald Dupree-LS David Lee-UF	16 16 16 16 16 16 16 17 10 10 11 11 11 11 11 11 11 11 11 11 11	23 23 23 22 22 22 22 22 22 22 22 23 44 46 46 19 35 47 87 66 80 80 80 80 80 80 80 80 80 80 80 80 80	1.44 1.44 1.44 1.38 1.38 1.38 1.38 2.6 5.4 2.8 2.9 5.4 4.1 4.1 AVG/G 3.25 3.13 3.00 2.81 2.75	1 10 28 15 20 9 17 25 48	0.1 0.7 1.8 0.9 1.2 0.6 1.1 1.6 3.0	6.00 3.60 3.11 2.93 2.30 2.11 2.06 1.88 1.81
7. 10.  AS PLI 1. 2. 3. 4. 5. 6. 7. 8. 9. 10.  OF PLI 1. 2. 3. 4. 5. 6.	Rashad Wright-UG Cliff Hawkins-UK Russell Lakey-VU Chris Daniels-UG Antonio Hudson-LS SIST/TURNOVER RAT WER, TEAM Blake Eddins-AR Christian Drejer-UF Rashad Wright-UG Jon Higgins-UT Justin Hamilton-UF Jarod Gerald-SC Brett Nelson-UF Chris Daniels-UG C.J. Watson-UT Torris Bright-LS FENSIVE REBOUNDS WER, TEAM Erwin Dudley-UA Jaime Lloreda-LS Marquis Estill-UK Kenny Walker-UA Ronald Dupree-LS	16 16 16 16 16 16 16 16 16 16 16 16 16 1	23 23 23 22 22 22 22 22 22 22 22 22 24 44 46 19 35 47 87 66 80 87 47 87 66	1.44 1.44 1.44 1.38 1.38 1.38 1.38 1.38 1.38 2.9 1.4 2.9 5.4 4.1 AVG/G 3.25 3.25 3.13 3.00 2.81 2.75 2.56	1 10 28 15 20 9 17 25 48	0.1 0.7 1.8 0.9 1.2 0.6 1.1 1.6 3.0	6.00 3.60 3.11 2.93 2.30 2.11 2.06 1.88 1.81
7. 10.  AS PLI 1. 2. 3. 4. 5. 6. 7. 8. 9. 10.  OF PLI 1. 2. 3. 4. 5. 6.	Rashad Wright-UG Cliff Hawkins-UK Russell Lakey-VU Chris Daniels-UG Antonio Hudson-LS SIST/TURNOVER RAT EXER, TEAM Blake Eddins-AR Christian Drejer-UF Rashad Wright-UG Jon Higgins-UT Justin Hamilton-UF Jarod Gerald-SC Brett Nelson-UF Chris Daniels-UG C.J. Watson-UT Torris Bright-LS SIFENSIVE REBOUNDS EXERNIC RE	16 16 16 16 16 16 16 17 10 14 16 16 16 16 16 16 16 16 16 16 16 16 16	23 23 23 22 22 22 22 22 22 22 22 22 23 44 46 46 49 35 47 87 66 87 87 87 66 87 44 44 45 45 47 48 48 48 49 49 49 49 49 49 49 49 49 49 49 49 49	1.44 1.44 1.44 1.38 1.38 1.38 1.38 2.6 5.4 2.8 2.9 5.4 4.1 2.2 2.9 5.4 4.1 4.1 4.1 4.1 2.2 2.8 2.9 5.4 2.5 3.25 3.13 3.00 2.8 1.27 5.28 2.8 2.9 5.4 4.1 4.1 4.1 5.2 5.4 5.4 5.4 5.4 5.4 5.4 5.4 5.4 5.4 5.4	1 10 28 15 20 9 17 25 48	0.1 0.7 1.8 0.9 1.2 0.6 1.1 1.6 3.0	6.00 3.60 3.11 2.93 2.30 2.11 2.06 1.88 1.81
7. 10.  ASPLI 1. 2. 3. 4. 5. 6. 7. 8. 9. 10.  OFPLI 1. 2. 3. 4. 5. 6. 7.	Rashad Wright-UG Cliff Hawkins-UK Russell Lakey-VU Chris Daniels-UG Antonio Hudson-LS SIST/TURNOVER RAT AVER, TEAM Blake Eddins-AR Christian Drejer-UF Rashad Wright-UG Jon Higgins-UT Justin Hamilton-UF Jarod Gerald-SC Brett Nelson-UF Chris Daniels-UG C.J. Watson-UT Torris Bright-LS FENSIVE REBOUNDS AVER, TEAM Erwin Dudley-UA Jaime Lloreda-LS Marquis Estill-UK Kenny Walker-UA Ronald Dupree-LS David Lee-UF Chuck Hayes-UK Dionisio Gomez-AR Mario Austin-MS	16 16 16 16 16 16 16 17 10 16 16 16 16 16 16 16 16 16 16 16 16 16	23 23 23 22 22 22 22 22 22 22 22 22 22 2	1.44 1.44 1.44 1.38 1.38 1.38 1.38 1.38 2.6 2.6 2.8 2.9 5.4 2.2 2.9 5.4 4.1 4.1 4.1 4.1 4.1 4.1 4.1 4.1 4.1 4	1 10 28 15 20 9 17 25 48	0.1 0.7 1.8 0.9 1.2 0.6 1.1 1.6 3.0	6.00 3.60 3.11 2.93 2.30 2.11 2.06 1.88 1.81
7. 10.  ASPLI 1. 2. 3. 4. 5. 6. 7. 8. 9. 10.  OFPLI 1. 2. 3. 4. 5. 6. 7.	Rashad Wright-UG Cliff Hawkins-UK Russell Lakey-VU Chris Daniels-UG Antonio Hudson-LS SIST/TURNOVER RAT AVER, TEAM Blake Eddins-AR Christian Drejer-UF Rashad Wright-UG Jon Higgins-UT Justin Hamilton-UF Jarod Gerald-SC Brett Nelson-UF Chris Daniels-UG C.J. Watson-UT Torris Bright-LS  FENSIVE REBOUNDS AVER, TEAM Erwin Dudley-UA Jaime Lloreda-LS Marquis Estill-UK Kenny Walker-UA Ronald Dupree-LS David Lee-UF Chuck Hayes-UK Dionisio Gomez-AR Mario Austin-MS Matt Bonner-UF	16 16 16 16 16 16 16 16 16 16 16 16 16 1	23 23 23 22 22 22 22 22 22 22 22 22 22 2	1.44 1.44 1.44 1.38 1.38 1.38 1.38 1.38 1.38 2.6 2.9 1.4 2.9 5.4 4.1 2.9 5.4 4.1 2.9 5.4 2.9 5.4 2.9 5.4 2.9 5.4 2.9 5.4 2.9 5.4 2.9 5.4 2.9 5.4 2.9 5.4 2.9 5.4 2.9 5.4 2.9 5.4 2.9 5.4 2.9 5.4 5.4 5.4 5.4 5.4 5.4 5.4 5.4 5.4 5.4	1 10 28 15 20 9 17 25 48	0.1 0.7 1.8 0.9 1.2 0.6 1.1 1.6 3.0	6.00 3.60 3.11 2.93 2.30 2.11 2.06 1.88 1.81
7. 10.  ASPLI 1. 2. 3. 4. 5. 6. 7. 8. 9. 10.  OFPLI 1. 2. 3. 4. 5. 6. 7.	Rashad Wright-UG Cliff Hawkins-UK Russell Lakey-VU Chris Daniels-UG Antonio Hudson-LS SIST/TURNOVER RAT AVER, TEAM Blake Eddins-AR Christian Drejer-UF Rashad Wright-UG Jon Higgins-UT Justin Hamilton-UF Jarod Gerald-SC Brett Nelson-UF Chris Daniels-UG C.J. Watson-UT Torris Bright-LS FENSIVE REBOUNDS AVER, TEAM Erwin Dudley-UA Jaime Lloreda-LS Marquis Estill-UK Kenny Walker-UA Ronald Dupree-LS David Lee-UF Chuck Hayes-UK Dionisio Gomez-AR Mario Austin-MS	16 16 16 16 16 16 16 17 10 16 16 16 16 16 16 16 16 16 16 16 16 16	23 23 23 22 22 22 22 22 22 22 22 22 22 2	1.44 1.44 1.44 1.38 1.38 1.38 1.38 1.38 2.6 2.6 2.8 2.9 5.4 2.2 2.9 5.4 4.1 4.1 4.1 4.1 4.1 4.1 4.1 4.1 4.1 4	1 10 28 15 20 9 17 25 48	0.1 0.7 1.8 0.9 1.2 0.6 1.1 1.6 3.0	6.00 3.60 3.11 2.93 2.30 2.11 2.06 1.88 1.81
7. 10.  ASPLI 1. 2. 3. 4. 5. 6. 7. 8. 9. 10.  OFPLI 1. 2. 3. 4. 5. 6. 7.	Rashad Wright-UG Cliff Hawkins-UK Russell Lakey-VU Chris Daniels-UG Antonio Hudson-LS SIST/TURNOVER RAT IVER, TEAM Blake Eddins-AR Christian Drejer-UF Rashad Wright-UG Jon Higgins-UT Justin Hamilton-UF Jarod Gerald-SC Brett Nelson-UF Chris Daniels-UG C.J. Watson-UT Torris Bright-LS FENSIVE REBOUNDS IVER, TEAM Erwin Dudley-UA Jaime Lloreda-LS Marquis Estill-UK Kenny Walker-UA Ronald Dupree-LS David Lee-UF Chuck Hayes-UK Dionisio Gomez-AR Mario Austin-MS Matt Bonner-UF Marco Killingsworth-AU	16 16 16 16 16 16 16 16 16 16 16 16 16 1	23 23 23 22 22 22 22 22 22 22 22 22 22 2	1.44 1.44 1.44 1.38 1.38 1.38 1.38 1.38 1.38 2.6 2.9 1.4 2.9 5.4 4.1 2.9 5.4 4.1 2.9 5.4 2.9 5.4 2.9 5.4 2.9 5.4 2.9 5.4 2.9 5.4 2.9 5.4 2.9 5.4 2.9 5.4 2.9 5.4 2.9 5.4 2.9 5.4 2.9 5.4 2.9 5.4 5.4 5.4 5.4 5.4 5.4 5.4 5.4 5.4 5.4	1 10 28 15 20 9 17 25 48	0.1 0.7 1.8 0.9 1.2 0.6 1.1 1.6 3.0	6.00 3.60 3.11 2.93 2.30 2.11 2.06 1.88 1.81
7. 10.  AS PLI 1. 2. 3. 4. 5. 6. 7. 8. 9. 10.  OF PLI 1. 2. 3. 4. 5. 6. 7.	Rashad Wright-UG Cliff Hawkins-UK Russell Lakey-VU Chris Daniels-UG Antonio Hudson-LS SIST/TURNOVER RAT AYER, TEAM Blake Eddins-AR Christian Drejer-UF Rashad Wright-UG Jon Higgins-UT Justin Hamilton-UF Jarod Gerald-SC Brett Nelson-UF Chris Daniels-UG C.J. Watson-UT Torris Bright-LS SYER, TEAM Erwin Dudley-UA Jaime Lloreda-LS Marquis Estill-UK Kenny Walker-UA Ronald Dupree-LS David Lee-UF Chuck Hayes-UK Dionisio Gomez-AR Mario Austin-MS Matt Bonner-UF Marco Killingsworth-AU	16 16 16 16 16 16 16 16 16 16 16 16 16 1	23 23 23 22 22 22 22 22 22 22 22 22 22 2	1.44 1.44 1.44 1.38 1.38 1.38 1.38 1.38 1.38 2.6 2.8 2.9 1.4 2.2 2.9 5.4 4.1 4.1 4.1 4.1 4.1 4.1 4.1 4.1 4.1 4	1 10 28 15 20 9 17 25 48	0.1 0.7 1.8 0.9 1.2 0.6 1.1 1.6 3.0	6.00 3.60 3.11 2.93 2.30 2.11 2.06 1.88 1.81
7. 10. AS PLI 1. 2. 3. 4. 5. 6. 7. 8. 9. 10. OF PLI 1. 2. 3. 4. 5. 6. 7.	Rashad Wright-UG Cliff Hawkins-UK Russell Lakey-VU Chris Daniels-UG Antonio Hudson-LS ESIST/TURNOVER RAT EVER, TEAM Blake Eddins-AR Christian Drejer-UF Rashad Wright-UG Jon Higgins-UT Justin Hamilton-UF Jarod Gerald-SC Brett Nelson-UF Chris Daniels-UG C.J. Watson-UT Torris Bright-LS  FENSIVE REBOUNDS EVER, TEAM Erwin Dudley-UA Jaime Lloreda-LS Marquis Estill-UK Kenny Walker-UA Ronald Dupree-LS David Lee-UF Chuck Hayes-UK Dionisio Gomez-AR Mario Austin-MS Matt Bonner-UF Marco Killingsworth-AU EFENSIVE REBOUNDS EVER, TEAM	16 16 16 16 16 16 16 16 16 16 16 16 16 1	23 23 23 22 22 22 22 22 22 22 22 22 22 36 87 44 46 49 35 47 87 66 87 44 44 45 44 45 44 45 44 40 40 40 40 40 40 40 40 40 40 40 40	1.44 1.44 1.44 1.38 1.38 1.38 1.38 1.38 1.38 2.6 5.4 2.8 2.9 1.4 2.2 2.9 5.4 4.1 2.2 2.9 5.4 4.1 2.5 2.5 2.5 2.5 2.5 2.5 2.5 2.5 2.5 2.5	1 10 28 15 20 9 17 25 48	0.1 0.7 1.8 0.9 1.2 0.6 1.1 1.6 3.0	6.00 3.60 3.11 2.93 2.30 2.11 2.06 1.88 1.81
7. 10.  ASPLI 1. 2. 3. 4. 5. 6. 7. 8. 9. 10.  OFPLI 1. 2. 3. 4. 5. 6. 7.	Rashad Wright-UG Cliff Hawkins-UK Russell Lakey-VU Chris Daniels-UG Antonio Hudson-LS SIST/TURNOVER RAT IVER, TEAM Blake Eddins-AR Christian Drejer-UF Rashad Wright-UG Jon Higgins-UT Justin Hamilton-UF Jarod Gerald-SC Brett Nelson-UF Chris Daniels-UG C.J. Watson-UT Torris Bright-LS SIFENSIVE REBOUNDS IVER, TEAM Erwin Dudley-UA Jaime Lloreda-LS Marquis Estill-UK Kenny Walker-UA Ronald Dupree-LS David Lee-UF Chuck Hayes-UK Dionisio Gomez-AR Mario Austin-MS Matt Bonner-UF Marco Killingsworth-AU SIFENSIVE REBOUNDS IVER, TEAM Erwin Dudley-UA	16 16 16 16 16 16 16 16 16 16 16 16 16 1	23 23 23 22 22 22 22 22 22 22 22 22 27 44 46 46 19 35 47 87 66 87 44 44 45 44 45 44 44 40 40 40 40 40 39 39 39 40 40 40 40 40 40 40 40 40 40 40 40 40	1.44 1.44 1.44 1.38 1.38 1.38 1.38 2.6 5.4 2.8 2.9 5.4 4.1 2.2 2.9 5.4 4.1 2.2 2.9 5.4 2.1 2.9 5.4 4.1 2.2 2.9 5.4 4.1 2.5 2.5 3.13 3.00 2.81 2.81 2.81 2.81 2.81 2.81 2.81 2.81	1 10 28 15 20 9 17 25 48	0.1 0.7 1.8 0.9 1.2 0.6 1.1 1.6 3.0	6.00 3.60 3.11 2.93 2.30 2.11 2.06 1.88 1.81
7. 10.  ASS PLU 1. 2. 3. 4. 5. 6. 7. 8. 9. 10.  OF PLU 1. 2. 3. 4. 5. 6. 7.	Rashad Wright-UG Cliff Hawkins-UK Russell Lakey-VU Chris Daniels-UG Antonio Hudson-LS SIST/TURNOVER RAT IVER, TEAM Blake Eddins-AR Christian Drejer-UF Rashad Wright-UG Jon Higgins-UT Justin Hamilton-UF Jarod Gerald-SC Brett Nelson-UF Chris Daniels-UG C.J. Watson-UT Torris Bright-LS FENSIVE REBOUNDS IVER, TEAM Erwin Dudley-UA Jaime Lloreda-LS Marquis Estill-UK Kenny Walker-UA Ronald Dupree-LS David Lee-UF Chuck Hayes-UK Dionisio Gomez-AR Mario Austin-MS Matt Bonner-UF Marco Killingsworth-AU IFENSIVE REBOUNDS IVER, TEAM Erwin Dudley-UA SIERNSIVE REBOUNDS IVER, TEAM Erwin Dudley-UA FOR TEAM FO	16 16 16 16 16 16 16 16 16 16 16 16 16 1	23 23 23 22 22 22 22 22 22 22 22 22 22 2	1.44 1.44 1.44 1.38 1.38 1.38 1.38 1.38 1.38 2.6 2.6 2.8 2.9 5.4 4.1 2.2 2.9 5.4 4.1 4.1 4.1 4.1 4.1 4.1 4.1 4.1 4.1 4	1 10 28 15 20 9 17 25 48	0.1 0.7 1.8 0.9 1.2 0.6 1.1 1.6 3.0	6.00 3.60 3.11 2.93 2.30 2.11 2.06 1.88 1.81
7. 10.  ASPLI 1. 2. 3. 4. 5. 6. 7. 8. 9. 10.  OFPLI 1. 2. 3. 4. 5. 6. 7.	Rashad Wright-UG Cliff Hawkins-UK Russell Lakey-VU Chris Daniels-UG Antonio Hudson-LS SIST/TURNOVER RAT IVER, TEAM Blake Eddins-AR Christian Drejer-UF Rashad Wright-UG Jon Higgins-UT Justin Hamilton-UF Jarod Gerald-SC Brett Nelson-UF Chris Daniels-UG C.J. Watson-UT Torris Bright-LS SIFENSIVE REBOUNDS IVER, TEAM Erwin Dudley-UA Jaime Lloreda-LS Marquis Estill-UK Kenny Walker-UA Ronald Dupree-LS David Lee-UF Chuck Hayes-UK Dionisio Gomez-AR Mario Austin-MS Matt Bonner-UF Marco Killingsworth-AU SIFENSIVE REBOUNDS IVER, TEAM Erwin Dudley-UA	16 16 16 16 16 16 16 16 16 16 16 16 16 1	23 23 23 22 22 22 22 22 22 22 22 22 27 44 46 46 19 35 47 87 66 87 44 44 45 44 45 44 44 40 40 40 40 40 39 39 39 40 40 40 40 40 40 40 40 40 40 40 40 40	1.44 1.44 1.44 1.38 1.38 1.38 1.38 2.6 5.4 2.8 2.9 5.4 4.1 2.2 2.9 5.4 4.1 2.2 2.9 5.4 2.1 2.9 5.4 4.1 2.2 2.9 5.4 4.1 2.5 2.5 3.13 3.00 2.81 2.81 2.81 2.81 2.81 2.81 2.81 2.81	1 10 28 15 20 9 17 25 48	0.1 0.7 1.8 0.9 1.2 0.6 1.1 1.6 3.0	6.00 3.60 3.11 2.93 2.30 2.11 2.06 1.88 1.81
7. 10.  ASS PLU 1. 2. 3. 4. 5. 6. 7. 8. 9. 10.  OF PLU 1. 2. 3. 4. 5. 6. 7.	Rashad Wright-UG Cliff Hawkins-UK Russell Lakey-VU Chris Daniels-UG Antonio Hudson-LS SIST/TURNOVER RAT IVER, TEAM Blake Eddins-AR Christian Drejer-UF Rashad Wright-UG Jon Higgins-UT Justin Hamilton-UF Jarod Gerald-SC Brett Nelson-UF Chris Daniels-UG C.J. Watson-UT Torris Bright-LS FENSIVE REBOUNDS IVER, TEAM Erwin Dudley-UA Jaime Lloreda-LS Marquis Estill-UK Kenny Walker-UA Ronald Dupree-LS David Lee-UF Chuck Hayes-UK Dionisio Gomez-AR Mario Austin-MS Matt Bonner-UF Marco Killingsworth-AU IFENSIVE REBOUNDS IVER, TEAM Erwin Dudley-UA SIERNSIVE REBOUNDS IVER, TEAM Erwin Dudley-UA FOR TEAM FO	16 16 16 16 16 16 16 16 16 16 16 16 16 1	23 23 23 22 22 22 22 22 22 22 22 22 22 2	1.44 1.44 1.44 1.38 1.38 1.38 1.38 1.38 1.38 2.6 2.6 2.8 2.9 5.4 4.1 2.2 2.9 5.4 4.1 4.1 4.1 4.1 4.1 4.1 4.1 4.1 4.1 4	1 10 28 15 20 9 17 25 48	0.1 0.7 1.8 0.9 1.2 0.6 1.1 1.6 3.0	6.00 3.60 3.11 2.93 2.30 2.11 2.06 1.88 1.81
7. 10.  ASPPLI 1. 2. 3. 4. 5. 6. 7. 8. 9. 10.  OFPLI 1. 2. 3. 4. 5. 6. 7.	Rashad Wright-UG Cliff Hawkins-UK Russell Lakey-VU Chris Daniels-UG Antonio Hudson-LS SIST/TURNOVER RAT EXER, TEAM Blake Eddins-AR Christian Drejer-UF Rashad Wright-UG Jon Higgins-UT Justin Hamilton-UF Jarod Gerald-SC Brett Nelson-UF Chris Daniels-UG C.J. Watson-UT Torris Bright-LS  FENSIVE REBOUNDS EXERNIVE REBOUNDS	16 16 16 16 16 16 16 16 16 16 16 16 16 1	23 23 23 22 22 22 22 22 22 22 22 22 22 2	1.44 1.44 1.44 1.38 1.38 1.38 1.38 1.38 1.38 2.6 5.4 2.8 2.9 1.4 2.2 2.9 5.4 4.1 2.2 2.9 2.5 4.1 2.5 2.5 2.5 2.5 2.5 2.5 2.5 2.5 2.5 2.5	1 10 28 15 20 9 17 25 48	0.1 0.7 1.8 0.9 1.2 0.6 1.1 1.6 3.0	6.00 3.60 3.11 2.93 2.30 2.11 2.06 1.88 1.81
7. 10.  AS PLI 1. 2. 3. 4. 5. 6. 7. 8. 9. 10.  OF PLI 1. 2. 3. 4. 5. 6. 7.	Rashad Wright-UG Cliff Hawkins-UK Russell Lakey-VU Chris Daniels-UG Antonio Hudson-LS SIST/TURNOVER RAT LYER, TEAM Blake Eddins-AR Christian Drejer-UF Rashad Wright-UG Jon Higgins-UT Justin Hamilton-UF Jarod Gerald-SC Brett Nelson-UF Chris Daniels-UG C.J. Watson-UT Torris Bright-LS SIFENSIVE REBOUNDS LYER, TEAM Erwin Dudley-UA Jaime Lloreda-LS Marquis Estill-UK Kenny Walker-UA Ronald Dupree-LS David Lee-UF Chuck Hayes-UK Dionisio Gomez-AR Mario Austin-MS Matt Bonner-UF Marco Killingsworth-AU EFENSIVE REBOUNDS LYER, TEAM Erwin Dudley-UA Ron Slay-UT Ronald Dupree-LS Chris Daniels-UG Jaime Lloreda-LS	16 16 16 16 16 16 16 16 16 16 16 16 16 1	23 23 23 22 22 22 22 22 22 22 22 22 22 2	1.44 1.44 1.44 1.38 1.38 1.38 1.38 1.38 2.6 5.4 2.8 2.9 5.4 4.1 2.2 2.9 5.4 4.1 2.2 2.9 5.4 4.1 2.5 2.50 2.50 2.50 2.50 2.50 2.50 2.50	1 10 28 15 20 9 17 25 48	0.1 0.7 1.8 0.9 1.2 0.6 1.1 1.6 3.0	6.00 3.60 3.11 2.93 2.30 2.11 2.06 1.88 1.81
7. 10. <b>ASS</b> PLJ 1. 2. 3. 4. 5. 6. 7. 10. <b>DEP</b> PLJ 1. 2. 3. 4. 5. 6. 7. 10.	Rashad Wright-UG Cliff Hawkins-UK Russell Lakey-VU Chris Daniels-UG Antonio Hudson-LS SIST/TURNOVER RAT AVER, TEAM Blake Eddins-AR Christian Drejer-UF Rashad Wright-UG Jon Higgins-UT Justin Hamilton-UF Jarod Gerald-SC Brett Nelson-UF Chris Daniels-UG C.J. Watson-UT Torris Bright-LS SIFENSIVE REBOUNDS AVER, TEAM Erwin Dudley-UA Jaime Lloreda-LS Marquis Estill-UK Kenny Walker-UA Ronald Dupree-LS David Lee-UF Chuck Hayes-UK Dionisio Gomez-AR Mario Austin-MS Matt Bonner-UF Marco Killingsworth-AU EFENSIVE REBOUNDS AVER, TEAM Erwin Dudley-UA Ronald Dupree-LS Chris Daniels-UG Jaime Lloreda-LS Arquis Estill-UR Arco Killingsworth-AU EFENSIVE REBOUNDS AVER, TEAM Erwin Dudley-UA Ron Slay-UT Ronald Dupree-LS Chris Daniels-UG Jaime Lloreda-LS Mario Austin-MS	16 16 16 16 16 16 16 16 16 16 16 16 16 1	23 23 23 22 22 22 22 22 22 22 22 22 22 2	1.44 1.44 1.44 1.38 1.38 1.38 1.38 1.38 1.38 1.38 2.6 2.6 2.8 2.9 5.4 4.1 1.2 2.9 5.4 4.1 1.3 2.9 5.4 4.1 2.9 2.9 5.4 4.1 2.9 2.9 2.9 2.9 2.9 2.9 2.9 2.9 2.9 2.9	1 10 28 15 20 9 17 25 48	0.1 0.7 1.8 0.9 1.2 0.6 1.1 1.6 3.0	6.00 3.60 3.11 2.93 2.30 2.11 2.06 1.88 1.81
7. 10.  ASPLI 1. 2. 3. 4. 5. 6. 7. 8. 9. 10.  OFPLI 1. 2. 3. 4. 5. 6. 7.	Rashad Wright-UG Cliff Hawkins-UK Russell Lakey-VU Chris Daniels-UG Antonio Hudson-LS ESIST/TURNOVER RAT EVER, TEAM Blake Eddins-AR Christian Drejer-UF Rashad Wright-UG Jon Higgins-UT Justin Hamilton-UF Jarod Gerald-SC Brett Nelson-UF Chris Daniels-UG C.J. Watson-UT Torris Bright-LS  FENSIVE REBOUNDS EVER, TEAM Erwin Dudley-UA Jaime Lloreda-LS Marquis Estill-UK Kenny Walker-UA Ronald Dupree-LS David Lee-UF Chuck Hayes-UK Dionisio Gomez-AR Mario Austin-MS Matt Bonner-UF Marco Killingsworth-AU EFENSIVE REBOUNDS EVER, TEAM Erwin Dudley-UA Ronald Dupree-LS Chris Daniels-UG Jaime Lloreda-LS Chris Daniels-UG Jaime Lloreda-LS Chris Daniels-UG Jaime Lloreda-LS Mario Austin-MS Mario Austin-MS Mario Austin-MS Mario Austin-MS Mario Austin-MS David Lee-UF	16 16 16 16 16 16 16 16 16 16 16 16 16 1	23 23 23 22 22 22 22 22 22 22 22 22 22 2	1.44 1.44 1.44 1.38 1.38 1.38 1.38 1.38 1.38 2.6 5.4 2.8 2.9 1.4 2.2 2.9 5.4 4.1 2.2 2.9 5.4 4.1 2.5 2.5 2.50 2.50 2.50 2.50 2.50 2.50 2	1 10 28 15 20 9 17 25 48	0.1 0.7 1.8 0.9 1.2 0.6 1.1 1.6 3.0	6.00 3.60 3.11 2.93 2.30 2.11 2.06 1.88 1.81
7. 10.  ASPLI1. 2.3. 4.5.6. 7. 8. 9. 10.  OFPLI. 1. 2.3. 4. 5.6. 7. 10.	Rashad Wright-UG Cliff Hawkins-UK Russell Lakey-VU Chris Daniels-UG Antonio Hudson-LS SIST/TURNOVER RAT IVER, TEAM Blake Eddins-AR Christian Drejer-UF Rashad Wright-UG Jon Higgins-UT Justin Hamilton-UF Jarod Gerald-SC Brett Nelson-UF Chris Daniels-UG C.J. Watson-UT Torris Bright-LS SIFENSIVE REBOUNDS IVER, TEAM Erwin Dudley-UA Jaime Lloreda-LS Marquis Estill-UK Kenny Walker-UA Ronald Dupree-LS David Lee-UF Chuck Hayes-UK Dionisio Gomez-AR Mario Austin-MS Matt Bonner-UF Marco Killingsworth-AU FENSIVE REBOUNDS IVER, TEAM Erwin Dudley-UA Ron Slay-UT Ronald Dupree-LS Chris Daniels-UG Jaime Lloreda-LS Mario Austin-MS Matt Bonner-UF Marco Killingsworth-AU Ron Slay-UT Ronald Dupree-LS Chris Daniels-UG Jaime Lloreda-LS Mario Austin-MS David Lee-UF Steve Thomas-UG	16 16 16 16 16 16 16 16 16 16 16 16 16 1	23 23 23 22 22 22 22 22 22 22 22 22 22 2	1.44 1.44 1.44 1.38 1.38 1.38 1.38 1.38 2.6 5.4 2.8 2.9 5.4 4.1 2.2 2.9 5.4 4.1 2.2 2.9 5.4 4.1 2.5 2.50 2.50 2.50 2.50 2.50 2.50 2.50	1 10 28 15 20 9 17 25 48	0.1 0.7 1.8 0.9 1.2 0.6 1.1 1.6 3.0	6.00 3.60 3.11 2.93 2.30 2.11 2.06 1.88 1.81
7. 10.  ASPLI 1. 2. 3. 4. 5. 6. 7. 8. 9. 10.  DEPLI 1. 2. 3. 4. 5. 6. 7. 10.	Rashad Wright-UG Cliff Hawkins-UK Russell Lakey-VU Chris Daniels-UG Antonio Hudson-LS SIST/TURNOVER RAT IYER, TEAM Blake Eddins-AR Christian Drejer-UF Rashad Wright-UG Jon Higgins-UT Justin Hamilton-UF Jarod Gerald-SC Brett Nelson-UF Chris Daniels-UG C.J. Watson-UT Torris Bright-LS SIFENSIVE REBOUNDS SIYER, TEAM Erwin Dudley-UA Jaime Lloreda-LS Marquis Estill-UK Kenny Walker-UA Ronald Dupree-LS David Lee-UF Chuck Hayes-UK Dionisio Gomez-AR Mario Austin-MS Matt Bonner-UF Marco Killingsworth-AU SIFENSIVE REBOUNDS SIYER, TEAM Erwin Dudley-UA Ron Slay-UT Ronald Dupree-LS Chris Daniels-UG Jaime Lloreda-LS Mario Austin-MS David Lee-UF SCHRISTER SIVE Chris Daniels-UG Jaime Lloreda-LS Mario Austin-MS David Lee-UF Steve Thomas-UG Matt Walsh-UF	16 16 16 16 16 16 16 16 16 16 16 16 16 1	23 23 23 22 22 22 22 22 22 22 22 22 22 2	1.44 1.44 1.44 1.38 1.38 1.38 1.38 1.38 1.38 1.38 2.6 2.6 2.8 2.9 5.4 4.1 2.2 2.9 5.4 4.1 2.2 2.9 5.4 4.1 2.5 2.5 2.5 2.5 2.5 2.5 2.5 2.5 2.5 2.5	1 10 28 15 20 9 17 25 48	0.1 0.7 1.8 0.9 1.2 0.6 1.1 1.6 3.0	6.00 3.60 3.11 2.93 2.30 2.11 2.06 1.88 1.81
7. 10.  ASPLI 1. 2. 3. 4. 5. 6. 7. 8. 9. 10.  DEPLI 1. 2. 3. 4. 5. 6. 7. 10.	Rashad Wright-UG Cliff Hawkins-UK Russell Lakey-VU Chris Daniels-UG Antonio Hudson-LS SIST/TURNOVER RAT IVER, TEAM Blake Eddins-AR Christian Drejer-UF Rashad Wright-UG Jon Higgins-UT Justin Hamilton-UF Jarod Gerald-SC Brett Nelson-UF Chris Daniels-UG C.J. Watson-UT Torris Bright-LS SIFENSIVE REBOUNDS IVER, TEAM Erwin Dudley-UA Jaime Lloreda-LS Marquis Estill-UK Kenny Walker-UA Ronald Dupree-LS David Lee-UF Chuck Hayes-UK Dionisio Gomez-AR Mario Austin-MS Matt Bonner-UF Marco Killingsworth-AU FENSIVE REBOUNDS IVER, TEAM Erwin Dudley-UA Ron Slay-UT Ronald Dupree-LS Chris Daniels-UG Jaime Lloreda-LS Mario Austin-MS Matt Bonner-UF Marco Killingsworth-AU Ron Slay-UT Ronald Dupree-LS Chris Daniels-UG Jaime Lloreda-LS Mario Austin-MS David Lee-UF Steve Thomas-UG	16 16 16 16 16 16 16 16 16 16 16 16 16 1	23 23 23 22 22 22 22 22 22 22 22 22 22 2	1.44 1.44 1.44 1.38 1.38 1.38 1.38 1.38 2.6 5.4 2.8 2.9 5.4 4.1 2.2 2.9 5.4 4.1 2.2 2.9 5.4 4.1 2.5 2.50 2.50 2.50 2.50 2.50 2.50 2.50	1 10 28 15 20 9 17 25 48	0.1 0.7 1.8 0.9 1.2 0.6 1.1 1.6 3.0	6.00 3.60 3.11 2.93 2.30 2.11 2.06 1.88 1.81



# TI

# **SEC TEAM STATISTICS (All Games)**

SC TE/	ORING OFFENS	S <b>E</b> G	W-L	PTS	AVG/G
1.	Georgia	27	19-8	2138	79.2
2.	Kentucky Florida	36 33	32-4 25-8	2782 2484	77.3 75.3
4.	LSU	32	21-11	2326	72.7
5. 6.	Auburn Mississippi State	34 31	22-12 21-10	2408 2151	70.8 69.4
7.	Alabama	29	17-12	2002	69.0
8. 9.	Vanderbilt Tennessee	29 29	11-18 17-12	1998 1980	68.9 68.3
10.	Ole Miss	29	14-15	1933	66.7
	South Carolina Arkansas	28 <b>28</b>	12-16 <b>9-19</b>	1839 <b>1726</b>	65.7 <b>61.6</b>
TE/	ORING DEFENS	G	PTS	AVG/G	
1.	Mississippi State	31	1852	59.7	
2.	LSU Ole Miss	32 29	2030 1846	63.4 63.7	
	Kentucky	36	2309	64.1	
5. 6.	Florida Alabama	33 29	2128 1887	64.5 65.1	
7.	Auburn	34	2235	65.7	
8. <b>9.</b>	Tennessee Arkansas	29 <b>28</b>	1922 <b>1863</b>	66.3 <b>66.5</b>	
	South Carolina	28	1883	67.2	
	Vanderbilt Georgia	29 27	2091 1976	72.1 73.2	
DE	BOUNDING OF	EENGI			
TE/	M	G	REBS	AVG/G	
<b>1.</b> 2.	Arkansas Georgia	<b>28</b> 27	<b>1063</b> 1010	<b>38.0</b> 37.4	
3.	Alabama	29	1079	37.2	
4. 5.	Mississippi State Kentucky	31 36	1148 1324	37.0 36.8	
6.	Tennessee	29	1036	35.7	
7. 8.	Auburn LSU	34 32	1200 1124	35.3 35.1	
9.	Florida	33	1149	34.8	
	Vanderbilt South Carolina	29 28	962 910	33.2 32.5	
	Ole Miss	29	901	31.1	
	BOUNDING DE	FENSI			
TE#	M Ole Miss	<b>G</b> 29	<b>REBS</b> 882	AVG/G 30.4	
2.	Tennessee	29	893	30.8	
3.	Mississippi State Kentucky	31 36	957 1114	30.9 30.9	
5.	Arkansas	28	912	32.6	
6. 7.	LSU Auburn	32 34	1048 1131	32.8 33.3	
8.	Alabama	29	974	33.6	
9. 10.	Florida Vanderbilt	33 29	1112 1040	33.7 35.9	
11.	South Carolina	28	1005	35.9	
12.	Georgia	27	990	36.7	
FII TEA	ELD GOAL PERG	CENTA G	IGE FG	FGA	PCT
1.	Kentucky	36	1026	2102	.488
2. 3.	LSU Florida	32 33	851 883	1767 1856	.482 .476
4.	Mississippi State	31	806	1718	.469
5. 6.	Auburn Georgia	34 27	879 770	1890 1659	.465 .464
7.	Ole Miss	29	679	1487	.457
8. 9.	Tennessee Vanderbilt	29 29	692 717	1529 1640	.453 .437
	South Carolina	28	671	1592	.421
	Alabama Arkansas	29 <b>28</b>	695 <b>611</b>	1653 <b>1556</b>	.420 . <b>393</b>
FII	ELD GOAL PERG	ENTA	GE DE	FENSI	
TE/	M.	G	FG	FGA	PCT
1. 2.	Mississippi State LSU	31 32	670 736	1672 1792	.401 .411
3.	Kentucky	36	827	1993	.415
4. 5.	Auburn Alabama	34 29	809 670	1939 1603	.417 .418
6.	Arkansas	28	618	1475	.419
7. 8.	Tennessee Florida	29 33	676 795	1605 1877	.421 .424
9.	Georgia	27 28	716	1647 1513	.435 .440
11.	South Carolina Vanderbilt	29	666 756	1684	.449
	Ole Miss	29	651	1446	.450
	REE-POINT FIE				
TEA	I <b>M</b> Florida	<b>G</b> 33	<b>3FG</b> 287	<b>3FGA</b> 735	.390
2.	Georgia	27	181	476	.380

ľ	U	) (AII	uai	IIC	:21	
	11.	LSU Ole Miss Tennessee Kentucky Auburn Mississippi State Vanderbilt Alabama Arkansas South Carolina	32 29 29 36 34 31 29 29 28	215 182 181 208 198 173 181 183 <b>170</b>	571 489 493 585 573 507 551 568 <b>548</b> 487	.377 .372 .367 .356 .346 .341 .328 .322 .310 .296
	TH TEA	REE-POINT F	G PERC	ENTA 3FG	GE DEF 3FGA	ENSE PCT
	1. 2. 3. 4. 5. 6. 7. 8. 9. 10.	Mississippi State Auburn Florida <b>Arkansas</b> Kentucky Alabama Ole Miss Georgia Tennessee South Carolina LSU Vanderbilt		192 230 192 <b>160</b> 211 185 146 183 187 175 204 176	587 702 584 <b>482</b> 633 554 432 541 550 506 577 487	.327 .328 .329 .332 .333 .334 .338 .338 .340 .346 .354 .361
		IREE-POINT F				
	11.	IM Florida LSU Georgia Alabama Ole Miss Vanderbilt Tennessee Arkansas Auburn Kentucky Mississippi State South Carolina	G 33 32 27 29 29 29 29 28 34 36 31 28	3FG 287 215 181 183 182 181 181 170 198 208 173 144	<b>AVG/G</b> 8.70 6.72 6.70 6.31 6.28 6.24 6.24 5.82 5.78 5.58	
	FR TEA	EE THROW P	ERCENT	TAGE FTM	FTA	PCT
	11. <b>12</b> .	Ole Miss Tennessee Georgia Alabama Kentucky Florida Vanderbilt South Carolina Mississippi State Auburn LSU Arkansas	29 29 27 29 36 33 29 28 31 34 32 <b>28</b>	393 415 417 429 522 431 383 353 366 452 409 <b>334</b>	541 573 584 602 742 613 551 517 543 685 633 <b>548</b>	.726 .724 .714 .713 .704 .703 .695 .683 .674 .660 .646
	TEA	SSISTS	G	NO.	AVG/G	
	11.	Georgia Florida LSU Kentucky Tennessee Mississippi State Vanderbilt South Carolina Auburn Ole Miss Alabama <b>Arkansas</b>	27 33 32 36 29 31 29 28 34 29 29 29	483 542 515 574 452 445 413 388 457 388 352 <b>275</b>	17.89 16.42 16.09 15.94 15.59 14.35 14.24 13.86 13.44 13.38 12.14 <b>9.82</b>	
		OCKS	c	NO.	AVG/G	
	11. 12.	Auburn Kentucky Georgia LSU Florida Vanderbilt Alabama Mississippi State Arkansas Tennessee South Carolina Ole Miss	G 34 36 27 32 33 29 29 31 <b>28</b> 29 28	176 176 118 132 131 114 112 116 <b>99</b> 101 92 58	5.18 4.89 4.37 4.12 3.97 3.93 3.86 3.74 <b>3.54</b> 3.29 2.00	
	TEA 1. 2.	EALS M Mississippi State South Carolina LSU Auburn Kentucky Vanderbilt	. 31 28 32 34 36 29	NO. 268 234 255 269 281 226	<b>AVG/G</b> 8.65 8.36 7.97 7.91 7.81 7.79	

							1
7. 8.	Georgia Florida		27 33	206 249	7.63 7.55		
9.	Arkansas Alabama		<b>28</b> 29	<b>181</b> 187	<b>6.46</b> 6.45		
	Ole Miss		29	187	6.45		
	Tennessee		29	169	5.83		
SC TEA		RGI	G	OFF	DEF	MARG	IN
1. 2.	Kentucky Florida		36 33	77.3 75.3	64.1 64.5	+13.1 +10.8	
3. 4.	Mississippi Sta LSU	te	31 32	69.4 72.7	59.7 63.4	+9.6	
5.	Georgia		27	79.2	73.2	+6.0	
6. 7.	Auburn Alabama		34 29	70.8 69.0	65.7 65.1	+5.1 +4.0	
8. 9.	Ole Miss Tennessee		29 29	66.7 68.3	63.7 66.3	+3.0 +2.0	
10.	South Carolina Vanderbilt		28 29	65.7 68.9	67.2 72.1	-1.6 -3.2	
	Arkansas		28	61.6	66.5	-4.9	
	BOUNDING						
1.	Miss. State	<b>G</b> 31	<b>TEAM</b> 1148	<b>AVG</b> 37.0	<b>OPP</b> 957	<b>AVG</b> 30.9	<b>MAR</b> +6.2
2. <b>3.</b>	Kentucky Arkansas	36 <b>28</b>	1324 <b>1063</b>	36.8 <b>38.0</b>	1114 <b>912</b>	30.9 <b>32.6</b>	+5.8 <b>+5.4</b>
4. 5.	Tennessee Alabama	29 29	1036 1079	35.7 37.2	893 974	30.8 33.6	+4.9
6.	LSU	32	1124	35.1	1048	32.8	+2.4
7. 8.	Auburn Florida	34 33	1200 1149	35.3 34.8	1131 1112	33.3 33.7	+2.0 +1.1
9. 10.	Georgia Ole Miss	27 29	1010 901	37.4 31.1	990 882	36.7 30.4	+0.7 +0.7
11.	Vanderbilt South Carolina	29 28	962 910	33.2 32.5	1040 1005	35.9 35.9	-2.7 -3.4
	IRNOVER M			02.0	1000	00.0	-0.4
TEA	AM .	G	TEAM	AVG	OPP	AVG	MAR
1. 2.	South Carolina Kentucky	28 36	373 501	13.3 13.9	451 592	16.1 16.4	+2.79
3. 4.	Georgia Florida	27 33	312 438	11.6 13.3	363 494	13.4 15.0	+1.89
5. 6.	LSU Alabama	32 29	446 380	13.9 13.1	498 396	15.6 13.7	+1.62
7.	Ole Miss	29	395	13.6	410	14.1	+0.52
8. 9.	Miss. State Auburn	31 34	479 541	15.5 15.9	491 539	15.8 15.9	+0.39
	Vanderbilt Tennessee	29 29	465 441	16.0 15.2	460 370	15.9 12.8	-0.17 -2.45
12.	Arkansas	28	467	16.7	372	13.3	-3.39
AS TEA	SIST/TURN	OVI G	ER RA	TIO AVG	TO	AVG	RATIO
1.	Georgia	27	483	17.9	312	11.6	1.55
2. 3.	Florida LSU	33 32	542 515	16.4 16.1	438 446	13.3 13.9	1.24 1.15
4. 5.	Kentucky South Carolina	36 28	574 388	15.9 13.9	501 373	13.9 13.3	1.15 1.04
6. 7.	Tennessee Ole Miss	29 29	452 388	15.6 13.4	441 395	15.2 13.6	1.02
8.	Miss. State	31	445	14.4	479	15.5	0.93
	Alabama Vanderbilt	29 29	352 413	12.1 14.2	380 465	13.1 16.0	0.93 0.89
	Auburn Arkansas	34 <b>28</b>	457 <b>275</b>	13.4 <b>9.8</b>	541 <b>467</b>	15.9 <b>16.7</b>	0.84 <b>0.59</b>
OF	FENSIVE R	EBC	OUNDS				
TEA 1.			G 28	REBS 407	AVG/G 14.54		
2.	Alabama		29	389	13.41		
3. 4.	Kentucky Georgia		36 27	467 346	12.97 12.81		
5. 6.	Miss. State Auburn		31 34	388 417	12.52 12.26		
7. 8.	Tennessee South Carolina		29 28	325 307	11.21 10.96		
9.	LSU		32	346	10.81		
-11.	Florida Vanderbilt		33 29	352 304	10.67 10.48		
	Ole Miss		29	293	10.10		
DE TEA	FENSIVE R	EBC	G	REBS	AVG/G		
1.	Georgia Tennessee		27 29	664 711	24.59 24.52		
3.	Miss. State		31	760	24.52		
5.	LSU Florida		32 33	778 797	24.31 24.15		
	Kentucky Alabama		36 29	857 690	23.81 23.79		
<b>8.</b> 9.	Arkansas		<b>28</b> 34	<b>656</b> 783	<b>23.43</b> 23.03		
10.	Auburn Vanderbilt		29	658	22.69		
	South Carolina		28 29	603 608	21.54 20.97		
12.	Ole Miss		LU	000	20.01		



2003 REVIEW // SEC STATISTICS

# BIID

# **SEC TEAM STATISTICS (SEC Games Only)**

	JLU		HIV	ı	IAI
1. 2. 3. 4. 5. 6. 7. 8. 9.	Kentucky Florida LSU Alabama Tennessee Ole Miss Vanderbilt	FFENS G 16 16 16 16 16 16 16 16 16 16	W-L 11-5 16-0 12-4 8-8 7-9 9-7 4-12 3-13 9-7 5-11 8-8 4-12	PTS 1229 1197 1185 1114 1084 1080 1054 1051 1037 1028 1019 934	AVG/G 76.8 74.8 74.1 69.6 67.8 67.5 65.9 65.7 64.8 64.2 63.7 58.4
1. 2. 3. 5. <b>6.</b> 7. 8. 9. 10	Florida Auburn <b>Arkansas</b> Alabama Tennessee	15E G 16 16 16 16 16 16 16 16 16	PTS 942 969 1067 1067 1071 1080 1081 1108 1118 1167 1239	<b>AVG/G</b> 58.9 60.6 66.7 66.7 66.9 <b>67.5</b> 67.6 68.9 69.2 69.2 77.4	
1. 2. 3. 4. 5. 6. 7. 8. 9. 10	Georgia Alabama Florida Mississippi State LSU Auburn	FFENS G 16 16 16 16 16 16 16 16 16 16 16 16	<b>E REBS</b> 582 <b>580</b> 574 566 557 546 530 517 510 493 482 460	<b>AVG/G</b> 36.4 <b>36.2</b> 35.9 35.4 34.8 34.1 33.1 32.3 31.9 30.8 30.1 28.8	
1. 2. 3. 4. 5. 6. 7. <b>8.</b> 9. 10	Ole Miss Mississippi State Alabama Auburn Florida <b>Arkansas</b>	EFENS  16 16 16 16 16 16 16 16 16 16 16 16 16	REBS 473 481 493 499 523 528 529 532 554 580 599 606	<b>AVG/G</b> 29.6 30.1 30.8 31.2 32.7 33.0 33.1 <b>33.2</b> 34.6 36.2 37.4 37.9	
1. 2. 3. 4. 5. 6. 7. 8. 9. 10	ELD GOAL PER AM Kentucky Tennessee Florida LSU Mississippi State Georgia Ole Miss Auburn South Carolina . Alabama . Vanderbilt . Arkansas	RCENT. G 16 16 16 16 16 16 16 16 16 16	433 382 416 401 390 438 371 369 380 376 375 329	FGA 906 806 879 867 844 966 822 853 898 890 891 866	PCT .478 .474 .473 .463 .462 .453 .451 .433 .423 .422 .421
1. 2. 3. 4. 5. 6. 7. 8. 9. 10	Kentucky Mississippi State Florida Arkansas LSU Georgia Tennessee Alabama Auburn LSouth Carolina Ole Miss Vanderbilt	16 16 16 16 16 16 16 16 16 16 16	AGE DI FG 344 358 397 <b>355</b> 384 418 383 388 390 397 389 457	<b>EFENSI FGA</b> 838 838 933 <b>832</b> 897 962 858 863 867 874 793 920	PCT .411 .421 .426 .427 .428 .435 .446 .450 .454 .491 .497
	HREE-POINT FI AM Florida Tennessee	ELD G G 16 16	OAL PI 3FG 127 97	<b>3FGA</b> 325 253	TAGE PCT .391 .383


11.	LSU Ole Miss Georgia Kentucky Mississippi State Vanderbilt Auburn Alabama Arkansas South Carolina	16 16 16 16 16 16 16 16 16 16	110 108 100 95 89 108 91 97 <b>99</b> 78	289 289 276 267 260 316 274 305 <b>316</b> 283	.381 .374 .362 .356 .342 .342 .332 .318 .313 .276
TE# 1. 2. 3. 4. 5. 7. 8. 9. 10. 11. 12.	Kentucky Arkansas Florida Mississippi State Alabama Georgia Ole Miss Auburn LSU South Carolina Tennessee Vanderbilt	G 16 16 16 16 16 16 16 16 16 16 16 16	3FG 73 85 106 93 109 109 85 109 109 105 110 106	3FGA 258 261 320 280 317 243 308 302 284 297 266	PCT .283 .326 .331 .332 .344 .344 .350 .350 .351 .370 .370 .370 .398
1. 2. 3. 5. <b>6.</b> 7. 9. 10. 11.	IREE-POINT FIE M Florida LSU Vanderbilt Ole Miss Georgia Arkansas Tennessee Alabama Kentucky Auburn Mississippi State South Carolina		3FG 127 110 108 108 100 99 97 97 97 95 91 89 78	AADE AVG/G 7.94 6.88 6.75 6.75 6.25 6.19 6.06 6.06 5.94 5.69 4.88	
1. 2. 3. 4. 5. 6. 7. 8. 9. 10. 11.	EEE THROW PER IM Florida Ole Miss Tennessee Kentucky Georgia Alabama Vanderbilt South Carolina Mississippi State LSU Auburn Arkansas	16 16 16 16 16 16 16 16 16 16 16 16 16	FTM 226 204 219 236 253 235 190 168 202 190 177	FTA 302 275 305 331 355 336 282 282 282 252 309 293 287	PCT .748 .742 .718 .713 .713 .699 .684 .674 .667 .654 .648 .617
TEA 1. 2. 3. 4. 5. 6. 7. 8. 9. 10. 11.	Georgia Florida Kentucky Tennessee LSU South Carolina Mississippi State Ole Miss Vanderbilt Auburn Alabama Arkansas	G 16 16 16 16 16 16 16 16 16 16	NO. 260 251 246 237 230 222 216 214 212 185 182 141	AVG/G 16.25 15.69 15.38 14.81 14.88 13.88 13.50 13.38 13.25 11.56 11.38 8.81	
1. 2. 3. 4. 5. 6. <b>8.</b> 10. 11.	Auburn Kentucky LSU Georgia Mississippi State Florida South Carolina Arkansas Alabama Vanderbilt Tennessee Ole Miss	<b>G</b> 16 16 16 16 16 16 16 16 16 16 16 16 16	NO. 76 65 64 62 57 56 56 52 46 42 26	AVG/G 4.75 4.06 4.00 3.88 3.56 3.50 3.50 3.25 2.88 2.62 1.62	
1. 2. 3. 4. 5. 6. 7.	EALS IM Kentucky LSU Mississispi State Auburn Georgia South Carolina Vanderbilt	<b>G</b> 16 16 16 16 16 16 16	NO. 128 126 125 118 117 114 109	AVG/G 8.00 7.88 7.81 7.38 7.31 7.12 6.81	

"	<i>[ ]</i>						
	8. Ole Miss 9. Arkansas 10. Florida 11. Alabama 12. Tennessee		16 <b>16</b> 16 16 16	99 <b>98</b> 94 93 81	6.19 <b>6.12</b> 5.88 5.81 5.06		
	SCORING MAF TEAM  1. Kentucky 2. Florida 3. Mississippi Stat 4. Georgia 5. LSU 6. Alabama 7. Tennessee 8. Auburn 9. Ole Miss 10. South Carolina 11. Arkansas 12. Vanderbilt		N G 16 16 16 16 16 16 16 16 16 16 16 16 16	<b>OFF</b> 74.8 74.1 64.8 76.8 69.6 67.5 63.7 65.9 64.2 <b>58.4</b> 65.7	<b>DEF</b> 58.9 66.7 60.6 72.9 66.7 66.9 66.9 66.9 67.5 77.4	MARG +15.9 +7.4 +4.2 +3.9 +2.9 +0.2 -1.4 -3.2 -3.4 -5.6 -9.1	IN
	REBOUNDING TEAM  1. Kentucky 2. Arkansas 3. Miss. State 4. Alabama 5. Tennessee 6. Florida 7. Auburn 8. LSU 9. Georgia 10. Ole Miss 11. Vanderbilt 12. South Carolina	G 16 16 16 16 16 16 16 16 16 16	<b>TEAM</b> 582 <b>580</b> 546 566 510 557 517 530 574 460 493 482	<b>AVG</b> 36.4 <b>36.2</b> 34.1 35.4 31.9 34.8 32.3 33.1 35.9 28.8 30.8 30.1	<b>OPP</b> 473 <b>532</b> 499 523 481 529 528 554 606 493 580 599	<b>AVG</b> 29.6 <b>33.2</b> 31.2 32.7 30.1 33.0 34.6 37.9 30.8 36.2 37.4	MAR +6.8 +3.0 +2.9 +2.7 +1.8 +1.8 -0.7 -1.5 -2.0 -2.1 -5.4 -7.3
	TURNOVER MATEAM  1. Kentucky 2. South Carolina 3. Georgia 4. LSU 5. Florida 6. Alabama 7. Auburn 8. Miss. State 9. Ole Miss 10. Vanderbilt 11. Tennessee 12. Arkansas	<b>G</b> 16	TEAM 215 193 170 221 193 209 247 249 224 254 233 258	AVG 13.4 12.1 10.6 13.8 12.1 13.1 15.4 15.6 14.0 15.9 14.6 16.1	OPP 271 243 212 236 199 211 242 238 211 223 192 188	AVG 16.9 15.2 13.2 14.8 12.4 13.2 15.1 14.9 13.2 13.9 12.0 11.8	MAR +3.50 +3.12 +2.62 +0.94 +0.12 -0.31 -0.69 -0.81 -1.94 -2.56 -4.38
	5. LSU 6. Tennessee 7. Ole Miss 8. Alabama 9. Miss. State	<b>G</b> 16 16	260 251 222 246 230 237 214 182 216 212	16.2 15.7 13.9 15.4 14.4 14.8 13.4 11.4 13.5 13.2 11.6 8.8	T0 170 193 193 215 221 233 224 209 249 254 247 258	AVG 10.6 12.1 12.1 13.4 13.8 14.6 14.0 13.1 15.6 15.9 15.4 16.1	RATIO 1.53 1.30 1.15 1.14 1.04 1.02 0.96 0.87 0.87 0.83 0.75 <b>0.55</b>
	OFFENSIVE RITEAM  1. Arkansas 1. Arkansas 2. Kentucky 3. Alabama 4. Georgia 5. Auburn 6. Mississippi Stat 7. Florida 8. LSU 9. Ole Miss 10. Vanderbilt Tennessee 12. South Carolina		DUNDS G 16 16 16 16 16 16 16 16 16	REBS 223 211 208 199 188 181 167 158 155 152 151	AVG/G 13.94 13.00 12.44 11.75 11.31 10.44 9.88 9.69 9.50 9.50 9.44		
	DEFENSIVE RITEAM  1. Florida 2. Georgia 3. LSU 4. Kentucky 5. Mississippi Stat 6. Tennessee Alabama 8. Arkansas 9. Vanderbilt 10. South Carolina 11. Auburn 12. Ole Miss		16 16 16 16 16 16 16 16 16 16 16 16		AVG/G 24.38 23.44 23.25 23.19 22.81 22.38 22.38 22.31 21.31 20.69 20.56 19.06		

A.C.

1994 NCAA NATIODNAL CHAMPION





1,000-POINT SCORERS **132** REBOUNDING **142** TEAM COMPARISONS **152** 

SCORING 135 STEALS 144 100-PT GAMES & MISC. RECORDS 155

3-POINT SHOOTING **137** ASSISTS **145** ALL-TIME SERIES RESULTS **157** 

FIELD GOALS 138 BLOCKED SHOTS 146 YEAR-BY-YEAR RECORDS 164

FREE THROWS **140** TEAM RECORDS **147** SEASON-BY-SEASON RESULTS **147** 



**TODD DAY** 2,395 Points 1989-92

Seasons	G	FGM-FGA	Pct.	3FGM-3FGA	Pct.	FTM-FTA	Pct.	Reb.	Avg.	Pts.	Avg.
1988-89	32	148-328	.451	31-90	.344	98-137	.715	129	4.0	425	13.3
1989-90	35	237-483	.491	71-176	.403	139-183	.760	188	5.4	684	19.5
1990-91	38	277-586	.473	67-189	.354	165-221	.747	201	5.3	786	20.7
1991-92	22	173-347	.499	57-133	.429	97-127	.764	155	7.0	500	22.7
Totals	127	835-1744	.479	226-588	.384	499-668	.747	673	5.3	2395	18.9



SIDNEY MONCRIEF 2,066 Points 1976-79

Seasons	G	FGM-FGA	Pct.	3FGM-3FGA	Pct.	FTM-FTA	Pct.	Reb.	Avg.	Pts.	Avg.
1975-76	28	149-224	.665	_	_	56-77	.727	213	7.6	354	12.6
1976-77	28	157-242	.649	_	_	117-171	.684	235	8.4	431	15.4
1977-78	36	209-354	.590	_	_	203-256	.793	278	7.7	621	17.3
1978-79	30	224-400	.560	_	_	212-248	.855	289	9.6	660	22.0
Totals	122	739-1220	.616	_	_	588-752	.765	1015	8.3	2066	16.9



**LEE MAYBERRY** 1,940 Points 1989-92

Seasons	G	FGM-FGA	Pct.	3FGM-3FGA	Pct.	FTM-FTA	Pct.	Reb.	Ava.	Pts.	Avg.
1988-89	32	157-314	.500	33-74	.446	67-91	.736	102	3.2	414	12.9
1989-90	35	193-381	.507	65-129	.504	57-72	.792	100	2.6	508	14.5
1990-91	38	192-397	.484	57-149	.383	59-93	.634	129	3.4	500	13.2
1991-92	34	181-368	.492	63-162	.389	93-125	.744	78	2.3	518	15.2
Totals	139	723-1460	.495	218-514	.424	276-381	.724	409	2.9	1940	14.0



RECORDS // 1000-POINT SCORERS

SCOTT HASTINGS 1,779 Points 1979-82

G	FGM-FGA	Pct.	3FGM-3FGA	Pct.	FTM-FTA	Pct.	Reb.	Ava.	Pts.	Ava.
30	97-191	.508	_		54-74	.730	138	4.6	248	8.3
29	172-322	.534	_	_	125-160	.781	194	6.7	469	16.2
32	192-341	.563	_	_	139-189	.735	173	5.4	523	16.3
29	204-369	.553	_	_	131-177	.740	194	6.7	539	18.6
120	665-1223	.544	_	_	449-600	.748	699	5.8	1779	14.8
	29 32 29	29 172-322 32 192-341 29 204-369	30     97-191     .508       29     172-322     .534       32     192-341     .563       29     204-369     .553	30     97-191     .508     —       29     172-322     .534     —       32     192-341     .563     —       29     204-369     .553     —	30     97-191     .508     —     —       29     172-322     .534     —     —       32     192-341     .563     —     —       29     204-369     .553     —     —	30     97-191     .508     —     —     54-74       29     172-322     .534     —     —     125-160       32     192-341     .563     —     —     139-189       29     204-369     .553     —     —     131-177	30     97-191     .508     —     —     54-74     .730       29     172-322     .534     —     —     125-160     .781       32     192-341     .563     —     —     139-189     .735       29     204-369     .553     —     —     131-177     .740	30     97-191     .508     —     —     54-74     .730     138       29     172-322     .534     —     —     125-160     .781     194       32     192-341     .563     —     —     139-189     .735     173       29     204-369     .553     —     —     131-177     .740     194	30     97-191     .508     —     —     54-74     .730     138     4.6       29     172-322     .534     —     —     125-160     .781     194     6.7       32     192-341     .563     —     —     139-189     .735     173     5.4       29     204-369     .553     —     —     131-177     .740     194     6.7	30     97-191     .508     —     —     54-74     .730     138     4.6     248       29     172-322     .534     —     —     125-160     .781     194     6.7     469       32     192-341     .563     —     —     139-189     .735     173     5.4     523       29     204-369     .553     —     —     131-177     .740     194     6.7     539



PAT BRADLEY 1,765 Points 1996-99

Seasons	G	FGM-FGA	Pct.	3FGM-3FGA	Pct.	FTM-FTA	Pct.	Reb.	Avg.	Pts.	Avg.
1995-96	33	107-256	.418	82-198	.414	39-51	.765	67	2.0	335	10.2
1996-97	32	150-339	.442	98-230	.426	63-69	.913	72	2.3	461	14.4
1997-98	33	161-421	.382	98-242	.384	74-82	.902	88	2.7	489	14.8
1998-99	34	158-396	.399	93-245	.380	71-86	.826	86	2.5	480	14.1
Totals	132	576-1412	.408	366-915	.400	247-288	.858	313	2.4	1765	13.4



**JOE KLEINE** 1,753 Points 1983-85

Seasons	G	FGM-FGA	Pct.	3FGM-3FGA	Pct.	FTM-FTA	Pct.	Reb.	Avg.	Pts.	Avg.
1982-83	30	165-307	.538	_	_	69-109	.633	219	7.3	399	13.3
1983-84	32	209-351	.595	_	_	163-211	.773	293	9.2	581	18.2
1984-85	35	294-484	.607	_	_	185-257	.720	294	8.4	773	22.1
Totals	97	668-1142	.585	_	_	417-577	.723	806	8.3	1753	18.1



**MARVIN DELPH** 1,742 Points 1975-78

Seasons	G	FGM-FGA	Pct.	3FGM-3FGA	Pct.	FTM-FTA	Pct.	Reb.	Avg.	Pts.	Avg.
1974-75	26	68-135	.504	_	_	26-32	.813	66	2.5	162	6.2
1975-76	27	196-393	.499	_	_	48-58	.828	190	7.0	440	16.3
1976-77	28	245-460	.533	_	_	62-84	.738	154	5.5	552	19.7
1977-78	35	253-452	.560	_	_	82-94	.872	199	5.7	588	16.8
Totals	116	762-1440	.529	_	_	218-268	.813	609	5.3	1742	15.0



CORLISS WILLIAMSON 1,728 Points 1993-95

Seasons	G	FGM-FGA	Pct.	3FGM-3FGA	Pct.	FTM-FTA	Pct.	Reb.	Ava.	Pts.	Avg.
1992-93	18	101-176	.574	0-0	.000	61-98	.622	92	5.1	263	14.6
1993-94	34	273-436	.626	0-0	.000	149-213	.700	262	7.7	695	20.4
1994-95	39	283-515	.550	1-6	.167	203-304	.668	293	7.5	770	19.7
Totals	91	657-1127	.583	1-6	.167	413-615	.672	647	7.1	1728	19.0



**OLIVER MILLER** 1,674 Points 1989-92

Seasons	G	FGM-FGA	Pct.	3FGM-3FGA	Pct.	FTM-FTA	Pct.	Reb.	Avg.	Pts.	Avg.
1988-89	30	88-161	.547	4-12	.333	50-78	.641	112	3.7	230	7.7
1989-90	35	152-238	.639	0-4	.000	86-132	.652	219	6.3	390	11.1
1990-91	38	254-361	.704	1-3	.333	87-135	.644	294	7.7	596	15.7
1991-92	34	186-309	.602	0-11	.000	86-133	.647	261	7.7	458	13.5
Totals	137	680-1069	.636	5-30	.167	309-478	.645	886	6.5	1674	12.2

						•				
Seasons	G	FGM-FGA	Pct.	3FGM-3FGA	Pct.	FTM-FTA	Pct.	Reb.	Avg.	P
1992-93	31	204-439	.465	80-181	.442	52-65	.800	136	4.4	5
1993-94	34	201-429	.469	85-198	.429	52-71	.732	153	4.5	
1994-95	37	206-450	.458	102-239	.427	57-73	.781	145	3.9	
Totals	102	611-1318	.464	267-618	.432	161-209	.770	434	4.3	1
Seasons	G	FGM-FGA	Pct.	3FGM-3FGA	Pct.	FTM-FTA	Pct.	Reb.	Avg.	
1944-45	24	192	NA	_		65-95	.684	na	na	
1945-46	23	154	NA	_	_	80-107	.748	na	na	
1946-47	24	136	NA	_	_	66-97	.680	na	na	
1947-48	23	191	NA	_	_	87-128	.680	na	na	
Totals	94	673	NA	_	_	298-427	.698	na	na	1
Seasons	G	FGM-FGA	Pct.	3FGM-3FGA	Pct.	FTM-FTA	Pct.	Reb.	Avg.	
1986-87	33	129-291	.443	22-61	.361	106-137	.774	117	3.5	
1987-88	30	147-324	.454	27-69	.391	82-113	.726	121	4.0	
1989-90	33	119-257	.463	17-52	.327	74-94	.787	98	3.0	
1990-91	38	139-284	.489	28-73	.384	126-150	.840	124	3.3	
Totals	134	534-1156	.462	94-255	.369	388-494	.785	460	3.4	1
_			<b>.</b>							
Seasons	G_	FGM-FGA 141-357	Pct.	3FGM-3FGA	Pct.	FTM-FTA	Pct.	Reb.	Avg.	
1995-96	33		.395	28-108	.259	116-169	.686	101	3.1	
1996-97	32	112-271	.413	17-73	.233	74-106	.698	86	2.7	
1997-98	32	127-295	.431	39-113	.345	88-119	.738	68	2.1	
1998-99	34	117-293	.399	36-112	.321	83-108	.769	86	2.5	
Totals	131	497-1216	.409	120-406	.296	361-502	.719	427	2.6	1
Seasons	G	FGM-FGA	Pct.	3FGM-3FGA	Pct.	FTM-FTA	Pct.	Reb.	Avg.	
1975-76	28	130-226	.575	_	_	74-99	.748	105	3.8	
1976-77	27	199-326	.610	_	_	61-97	.629	85	3.1	
1977-78	36	258-486	.531	_	_	131-157	.834	112	3.1	
Totals	91	587-1038	.566	_	_	266-353	.754	302	3.3	1
Seasons	G	FGM-FGA	Pct.	3FGM-3FGA	Pct.	FTM-FTA	Pct.	Reb.	Avg.	
1971-72	26	213-454	.464	_	_	207-261	.793	141	5.4	
1972-73	26	264-508	.520			207-242	.855	95	3.7	
Totals	52	477-962	.496			414-503	.823	236	4.5	1

FGM-FGA

137-269

162-316

197-374

496-959

FGM-FGA

164-340

183-356

204-373

551-1069

Seasons

1980-81

1981-82

1982-83

Totals

Seasons

1971-72

1972-73

1973-74

Totals

31

29

30

90

G

26

25

21

72

3FGM-3FGA

3FGM-3FGA

Pct.

.509

.513

.527

.517

Pct.

.482

.514

.547

.515



Pts.

349

430

546

1325

Pts.

404

440

472

1316

Avg.

17.4

15.9

15.4

16.2

Avg.

18.7

16.8

14.1

20.4

17.5

Avg.

11.7

13.4

10.0

11.4

11.6

Avg.

12.9

9.8

11.9

10 4

11.3

Avg.

11.9

17.0

18.0

15.8

Avg.

24.3

28.3

26.3

Avg.

11.3

14.8

18.2

14.7

Avg.

15.5

17.6


22.5

17.0

I 0 N



**GEORGE KOK** 1,644 Points 1945-48



**RON HUERY** 1,550 Points 1987-91



**KAREEM REID** 1,475 Points 1996-99



**RON BREWER** 1,440 Points 1976-78



**MARTIN TERRY** 1,368 Points 1972-73



**DARRELL WALKER** 1,325 Points 1981-83



**DEAN TOLSON** 1,316 Points 1972-74



U.S. REED 1,260 Points 1978-81





Seasons	G	FGM-FGA	Pct.	3FGM-3FGA	Pct.	FTM-FTA	Pct.	Reb.	Avg.	Pts.	Avg.
1977-78	31	27-48	.563	_	_	31-45	.689	37	1.2	85	2.7
1978-79	30	128-238	.538	_	_	97-141	.688	95	3.2	353	11.8
1979-80	29	166-298	.557	_	_	74-93	.796	108	3.7	406	14.0
1980-81	32	155-302	.513	_	_	106-140	.757	131	4.1	416	13.0
Totals	122	427-886	.482	_	_	308-419	.735	371	3.0	1260	10.3

FTM-FTA

75-125

106-161

152-238

333-524

FTM-FTA

76-155

74-142

64-115

214-412

Pct.

.600

.658

.639

.635

Pct.

.490

.521

.557

.585

Reb.

139

152

172

463

Reb.

257

310

278

845

Avg.

4.5

5.2

5.7

5.1

Avg.

9.9

12.4

13.2

11.7

Pct.

Pct.





**DEREK HOOD**1,247 Points
1996-99

FGM-FGA 3FGM-3FGA Seasons Pct. FTM-FTA Reb. Avg Avg. 1995-96 105-222 .473 0-0 .000 36-82 .439 200 6.1 246 7.5 1996-97 32 130-269 .483 0-1 .000 50-79 .633 257 8.0 310 9.7 1997-98 .502 270 8.4 32 119-237 0-0 .000 32-60 .533 196 6.1 1998-99 421 34 173-306 .565 0-2 .000 75-110 .682 349 10.3 12.4 Totals 527-1034 .510 0-3 .000 193-331 .583 1002 7.6 1247 9.5



MARIO CREDIT 1,162 Points 1987-90

G	FGM-FGA	Pct.	3FGM-3FGA	Pct.	FTM-FTA	Pct.	Reb.	Avg.	Pts.	Avg.
32	77-126	.611	0-0	.000	39-60	.650	92	2.9	193	6.0
30	107-183	.585	0-0	.000	79-118	.669	141	4.7	293	9.8
32	149-246	.606	0-0	.000	68-117	.581	146	4.6	366	11.4
33	106- 185	.573	0-0	.000	98-126	.778	129	3.9	310	9.4
127	439-740	.593	0-0	.000	284-421	.675	508	4.0	1162	9.1
	30 32 33	30 107-183 32 149-246 33 106-185	30     107-183     .585       32     149-246     .606       33     106-185     .573	30     107-183     .585     0-0       32     149-246     .606     0-0       33     106-185     .573     0-0	30     107-183     .585     0-0     .000       32     149-246     .606     0-0     .000       33     106-185     .573     0-0     .000	30     107-183     .585     0-0     .000     79-118       32     149-246     .606     0-0     .000     68-117       33     106-185     .573     0-0     .000     98-126	30     107-183     .585     0-0     .000     79-118     .669       32     149-246     .606     0-0     .000     68-117     .581       33     106-185     .573     0-0     .000     98-126     .778	30     107-183     .585     0-0     .000     79-118     .669     141       32     149-246     .606     0-0     .000     68-117     .581     146       33     106-185     .573     0-0     .000     98-126     .778     129	30     107-183     .585     0-0     .000     79-118     .669     141     4.7       32     149-246     .606     0-0     .000     68-117     .581     146     4.6       33     106-185     .573     0-0     .000     98-126     .778     129     3.9	30     107-183     .585     0-0     .000     79-118     .669     141     4.7     293       32     149-246     .606     0-0     .000     68-117     .581     146     4.6     366       33     106-185     .573     0-0     .000     98-126     .778     129     3.9     310



BRANDON DEAN 1,130 Points 1999-02

Seasons	G	FGM-FGA	Pct.	3FGM-3FGA	Pct.	FTM-FTA	Pct.	Reb.	Avg.	Pts.	Avg.
1998-99	33	92-202	.455	30-82	.366	17-33	.515	75	2.3	231	7.0
1999-00	34	112-254	.441	33-109	.303	33-53	.623	69	2.0	290	8.5
2000-01	31	91-211	.431	38-105	.362	34-55	.618	67	2.2	254	8.2
2001-02	29	132-273	.484	48-135	.356	43-59	.729	83	3.0	355	12.2
Totals	127	427-940	.454	149-431	.346	127-200	.635	294	2.3	1130	8.3



RECORDS // 1000-POINT SCORERS

ALVIN ROBERTSON 1,097 Points 1982-84

Seasons	G	FGM-FGA	Pct.	3FGM-3FGA	Pct.	FTM-FTA	Pct.	Reb.	Avg.	Pts.	Avg.
1981-82	28	84-159	.528	_	_	35-58	.603	62	2.2	203	7.3
1982-83	28	161-294	.548	_	_	76-115	.661	137	4.9	398	14.2
1983-84	32	187-375	.499	_	_	122-182	.670	175	5.5	496	15.5
Totals	88	432-828	.522	_	_	233-355	.656	374	4.3	1097	12.4



JAMES ELDRIDGE 1,090 Points 1968-70

Seasons	G	FGM-FGA	Pct.	3FGM-3FGA	Pct.	FTM-FTA	Pct.	Reb.	Avg.	Pts.	Avg.
1967-68	24	155-305	.508	_	_	88-128	.688	173	7.2	398	16.6
1968-69	24	141-308	.458	_	_	46-73	.630	170	7.1	328	13.7
1969-70	24	149-339	.440	_	_	58-81	.716	174	7.3	364	15.2
Totals	72	445-952	.467	_	_	192-282	.681	517	7.2	1090	15.1



**TOMMY BOYER** 1,067 Points 1961-63

G	FGM-FGA	Pct.	3FGM-3FGA	Pct.	FTM-FTA	Pct.	Reb.	Avg.	Pts.	Avg.
23	99-229	.432	_	_	43-58	.741	105	4.6	241	10.5
23	131-308	.425	_	_	125-134	.933	111	4.8	387	16.8
24	146-326	.448	_	_	147-161	.913	76	3.2	439	18.3
70	376-863	.436	_	_	315-353	.892	292	4.2	1067	15.2
	23 23 24	23 99-229 23 131-308 24 146-326	23 99-229 .432 23 131-308 .425 24 146-326 .448	23     99-229     .432     —       23     131-308     .425     —       24     146-326     .448     —	23     99-229     .432     —     —       23     131-308     .425     —     —       24     146-326     .448     —     —	23     99-229     .432     —     —     43-58       23     131-308     .425     —     —     125-134       24     146-326     .448     —     —     147-161	23     99-229     .432     —     —     43-58     .741       23     131-308     .425     —     —     125-134     .933       24     146-326     .448     —     —     147-161     .913	23     99-229     .432     —     —     43-58     .741     105       23     131-308     .425     —     —     125-134     .933     111       24     146-326     .448     —     —     147-161     .913     76	23     99-229     .432     —     —     43-58     .741     105     4.6       23     131-308     .425     —     —     125-134     .933     111     4.8       24     146-326     .448     —     —     147-161     .913     76     3.2	23     99-229     .432     —     —     43-58     .741     105     4.6     241       23     131-308     .425     —     —     125-134     .933     111     4.8     387       24     146-326     .448     —     —     147-161     .913     76     3.2     439



JERRY CARLTON 1,042 Points 1960-62

Seasons	G	FGM-FGA	Pct.	3FGM-3FGA	Pct.	FTM-FTA	Pct.	Reb.	Avg.	Pts.	Avg.
1959-60	24	100-231	.433	_	_	59-80	.738	105	4.4	259	10.8
1960-61	23	122-281	.434	_	_	101-117	.863	96	4.2	345	15.0
1961-62	24	149-355	.419	_	_	140-159	.880	119	5.0	438	18.2
Totals	71	371-867	.428	_	_	300-356	.843	320	4.5	1042	14.7



ROBERT McKENZIE 1,006 Points 1968-70

Seasons	G	FGM-FGA	Pct.	3FGM-3FGA	Pct.	FTM-FTA	Pct.	Reb.	Avg.	Pts.	Avg.
1967-68	24	125-283	.442	_	_	109-132	.826	150	6.3	359	15.0
1968-69	21	108-242	.446	_	_	68-84	.810	104	5.0	284	13.5
1969-70	24	135-305	.443	_	_	95-145	.655	182	7.6	365	15.2
Totals	69	367-830	.442	_	_	272-361	.753	436	6.3	1006	14.6

#### **SCORING**

Gar	Game							
1.	47	Martin Terry vs. SMU, 1973						
2.	46	Martin Terry vs. Texas A&M, 1972						
3.	45	Dean Tolson vs. Texas A&M, 1974						
4.	43	Todd Day vs. LSU, 1992						
	43	Martin Terry vs. Memphis, 1973						
Sea	son							
1.	786	Todd Day, 1991						
2.	773	Joe Kleine, 1985						
3.	770	Corliss Williamson, 1995						
4.	735	Martin Terry, 1973						
5.	695	Corliss Williamson, 1994						
6.	684	Todd Day, 1990						
7.	660	Sidney Moncrief, 1979						
8.	647	Ron Brewer, 1978						

633

621

Car	reer	
1.	2,395	Todd Day, 1988-92
2.	2,066	Sidney Moncrief, 1975-79
3.	1,940	Lee Mayberry, 1988-92
4.	1,779	Scott Hastings, 1978-82
5.	1,765	Pat Bradley, 1995-96
6.	1,753	Joe Kleine, 1982-85
7.	1,742	Marvin Delph, 1974-78
8.	1,728	Corliss Williamson, 1992-95
9.	1,674	Oliver Miller, 1988-92

10. 1,650 Scotty Thurman, 1993-95

Martin Terry, 1972

Sidney Moncrief, 1978

#### SEC Game

1.	43	Todd Day vs. LSU, 1992
2.	39	Todd Day vs. Alabama, 1992
3.	35	Jannero Pargo at Miss. St., 2/27/02
	35	Jannero Pargo vs. Florida, 1/26/02
	35	Lee Mayberry vs. LSU, 1992
	35	Todd Day vs. Auburn, 1992
7.	34	Scotty Thurman vs. Ole Miss, 1993

#### SEC Season

1.	368	Todd Day, 1992
2.	348	Corliss Williamson, 1995
3.	333	Corliss Williamson, 1994
4.	275	Scotty Thurman, 1994
5.	273	Scotty Thurman, 1993

SEC Career						
866	Corliss Williamson, 1993-95					
834	Pat Bradley, 1996-99					
819	Scotty Thurman, 1993-95					
668	Kareem Reid, 1996-99					
592	Derek Hood, 1996-99					
	866 834 819 668					

#### **SEASON SCORING AVERAGE**

Sea	ason	
1.	28.3	Martin Terry, 1972-73
		(735 Pts., 26 games)
2.	24.3	Martin Terry, 1971-72
		(633 Pts., 26 games)
3.	22.5	Dean Tolson, 1973-74
		(472 Pts., 26 games)

Dlavor

4.	22.1	Joe Kleine, 1984-85
		(773 Pts., 35 games)
5.	22.0	Sidney Moncrief, 1978-79
		(660 Pts., 30 games)

#### Career

1.	26.3	Martin Terry, 1971-73
		(1,368 Pts., 52 games)
2.	19.7	Corliss Williamson, 1992-95
		(1,728 Pts., 91 games)
3.	18.9	Todd Day, 1988-92
		(2,395 Pts., 127 games)
4.	18.3	Dean Tolson, 1971-74
		(1,316 Pts., 72 games)
5.	18.1	Joe Kleine, 1982-85
		(1,753 Pts., 97 games)

#### SEC Season

1.	23.0	Todd Day, 1992
2.	21.8	Corliss Williamson, 1995
3.	20.8	Corliss Williamson, 1994
4.	17.2	Scotty Thurman, 1994
5.	17.1	Scotty Thurman, 1993

#### **SEC Career**

1.	23.0	Todd Day, 1992
2.	19.7	Corliss Williamson, 1993-95
3.	17.1	Scotty Thurman, 1993-95
4.	16.3	Lee Mayberry, 1992
5.	15.3	Jannero Pargo, 2001-02
6.	14.5	Joe Johnson, 2000-01

#### **SEASON SCORING LEADERS**

Year	Player	G	Pts.	Avg.
2002-03	Jonathon Modica	28	323	11.5
2001-02	Jannero Pargo	29	482	16.6
2000-01	Joe Johnson	30	427	14.2
1999-00	Joe Johnson	23	368	16.0
1998-99	Pat Bradley	34	480	14.1
1997-98	Pat Bradley	33	489	14.8
1996-97	Pat Bradley	32	461	14.4
1995-96	Kareem Reid	33	426	12.9
1994-95	Corliss Williamson	39	770	19.7
1993-94	Corliss Williamson	34	695	20.4
1992-93	Scotty Thurman	31	540	17.4
1991-92	Lee Mayberry	34	500	15.2
1990-91	Todd Day	38	786	20.7
1989-90	Todd Day	35	684	19.5
1988-89	Lenzie Howell	32	466	14.6
1987-88	Ron Huery	30	403	13.4
1986-87	Tim Scott	33	393	11.9
1985-86	Mike Ratliff	28	368	13.1
1984-85	Joe Kleine	35	773	22.1
1983-84	Joe Kleine	32	581	18.2
1982-83	Darrell Walker	30	546	18.2
1981-82	Scott Hastings	29	539	18.6
1980-81	Scott Hastings	32	523	16.3
1979-80	Scott Hastings	29	469	16.2
1978-79	Sidney Moncrief	30	660	22.0
1977-78	Ron Brewer	36	647	18.0
1976-77	Marvin Delph	28	552	19.7
1975-76	Marvin Delph	27	440	16.3
1974-75	Kent Allison	26	393	15.1
1973-74	Dean Tolson	21	472	22.5

<u>Year</u>	Player	G	Pts.	Avg.
1972-73	Martin Terry	26	735	28.3
1971-72	Martin Terry	26	633	24.3
1970-71	Almer Lee	23	441	19.2
1969-70	Almer Lee	24	409	17.0
1968-69	James Eldridge	24	328	13.7
1967-68	James Eldridge	24	398	16.6
1966-67	Tommy Rowland	24	443	18.5
1965-66	Ricky Sugg	24	328	13.6
1964-65	Ricky Sugg	24	340	14.2
1963-64	Jim Magness	24	356	14.8
1962-63	Tommy Boyer	24	439	18.3
1961-62	Jerry Carlton	24	438	18.2
1960-61	Pat Foster	23	355	15.4
1959-60	Clyde Rhoden	24	389	16.2
1958-59	Clyde Rhoden	24	350	14.6
1957-58	Fred Grim	27	380	14.1
1956-57	Terry Day	24	301	12.5
1955-56	Manuel Whitley	24	407	17.0
1954-55	Jerald Barnett	24	247	10.3
1953-54	Jerald Barnett	23	225	9.8
1952-53	Eugene Lambert, J	r. 21	270	12.9
1951-52	Walter Kearns	24	216	9.0
1950-51	Billy Hester	22	201	9.1
1949-50	Jim Cathcart	23	233	10.1
1948-49	Bob Ambler	26	259	10.0
1947-48	George Kok	23	469	20.4
1946-47	Al Williams	24	380	15.8

#### **CAREER SCORING LEADERS**


7. 13.0 Pat Bradley, 1996-99



**Todd Day** 2,395 1989-92



**Sidney Moncrief** 2,066 1976-79



Lee Mayberry 1,940 1989-92









Most Recent: 2/27/02 (Jannero Pargo, 35 points at Mississippi St.,

Most in Same Season: 10 by Martin Terry, 1973 Most in Career: 18 by Martin Terry, 1972-73

Last with Five or More in Same Season: Jannero Pargo, 2002 (five) Most Recent Consecutive 30-Point Games: Jannero Pargo, 35 vs.

Florida (1/26/02); 33 at Alabama (1/30/02)

Last Game with Multiple Players Scoring 30 Points: 2/8/89 vs. Texas (Keith Wilson, 31 points, Mario Credit, 30 points, W 105-82)

Martin Terry         47         SMU         2/24/73           Martin Terry         46         Texas A&M         1/22/72           Dean Tolson         45         Texas A&M         3/2/74           Todd Day         43         LSU         1/11/92           Martin Terry         43         Memphis         12/23/73           Joe Kleine         41         lowa St.         12/27/84           Dean Tolson         41         Indiana St.         1/5/74           Ricky Sugg         41         Centenary         12/13/85           Martin Terry         40         Southern Illinois         12/11/73           Al Dillard         39         Delaware St.         12/11/73           Todd Day         39         Alabama         3/14/92           Sidney Moncrief         39         Southern Mississippi         12/23/78           Vernon Murphy         39         Missouri-St. Louis         12/27/70           Joe Kleine         37         North Texas         12/21/78           Alvin Robertson         37         North Texas         12/21/78           Martin Terry         36         Missouri-St. Louis         12/27/78           Joe Kleine         36         Texas Tech <th>Player</th> <th>Points</th> <th>Opponent</th> <th>Year</th>	Player	Points	Opponent	Year
Martin Terry         46         Texas A&M         3/2/74           Doan Tolson         45         Texas A&M         3/2/74           Todd Day         43         LSU         1/11/92           Martin Terry         43         Memphis         12/23/73           Joe Kleine         41         lowa St.         12/27/84           Dean Tolson         41         Indiana St.         1/5/74           Ricky Sugg         41         Centenary         12/13/65           Martin Terry         40         Southern Illinois         12/11/73           Al Dillard         39         Delaware St.         12/11/73           Todd Day         39         Alabama         3/14/92           Sidney Moncrief         39         Mabama         3/14/92           Sidney Moncrief         39         Malabama         3/14/92           Sidney Moncrief         39         Malabama         3/14/92           Sidney Moncrief         39         Malabama         3/14/92           Sidney Moncrief         39         Missouri-St. Louis         1/2/21/78           Alvin Robertson         37         TCU         2/9/85           Alvin Robertson         37         North Texas         1	Martin Terry	47	SMU	2/24/73
Todd Day		46	Texas A&M	1/22/72
Martin Terry         43         Memphis         12/23/73           Joe Kleine         41         lowa St.         12/27/84           Dean Tolson         41         Indiana St.         1/5/74           Ricky Sugg         41         Centenary         12/13/65           Martin Terry         40         Southern Illinois         12/11/71           Al Dalama         31/4/92         12/11/73           Sidney Moncrief         39         Alabama         3/14/92           Sidney Moncrief         39         Southern Mississippi         12/23/78           Vernon Murphy         39         Missouri-St. Louis         12/21/70           Joe Kleine         37         TCU         2/9/85           Alvin Robertson         37         North Texas         12/17/83           Martin Terry         37         Southern Illinois         12/30/72           Joe Kleine         36         Texas Tech         3/10/85           Martin Terry         36         Baylor         3/2/71           Johnny Adams         36         TCU         2/2/14           Jannero Pargo         35         Mississispipi St.         2/2/270           Lee Mayberry         35         LSU         3/3/9	Dean Tolson	45	Texas A&M	3/2/74
Martin Terry         43         Memphis         12/23/73           Joe Kleine         41         Iowa St.         12/27/84           Dean Tolson         41         Indiana St.         1/5/74           Ricky Sugg         41         Centenary         12/13/65           Martin Terry         40         Southern Illinois         12/11/73           Al Dillard         39         Delaware St.         12/11/73           Todd Day         39         Alabama         3/4/92           Sidney Moncrief         39         Southern Mississippi         12/23/78           Vernon Murphy         39         Missouri-St. Louis         12/21/70           Joe Kleine         37         TCU         2/9/85           Alvin Robertson         37         North Texas         12/17/83           Martin Terry         37         Southern Illinois         12/23/07/2           Joe Kleine         36         Texas Tech         3/10/85           Vernon Murphy         36         Texas Tech         3/10/85           Vernon Murphy         36         Baylor         3/2/71           Johnny Adams         36         TCU         2/2/14           Jannero Pargo         35         Missouri-St	Todd Day	43	LSU	1/11/92
Joe Kleine         41         lowa St.         12/27/84           Dean Tolson         41         Indiana St.         1/5/74           Ricky Sugg         41         Centenary         12/13/65           Martin Terry         40         Southern Illinois         12/11/71           Al Dillard         39         Delaware St.         12/11/73           Todd Day         39         Alabama         3/14/92           Sidney Moncrief         39         Southern Mississippi         12/23/78           Vernon Murphy         39         Missouri-St. Louis         12/21/70           Joe Kleine         37         TCU         2/9/85           Alvin Robertson         37         North Texas         12/17/83           Martin Terry         36         Missouri-St. Louis         1/27/07/27           Joe Kleine         36         Texas Tech         3/10/85           Martin Terry         36         Missouri-St. Louis         1/6/73           Vernon Murphy         36         Baylor         3/2/71           Johnny Adams         36         TCU         2/21/14           Jannero Pargo         35         Missouri-St. Louis         1/6/73           Vernon Murphy         36	•	43	Memphis	12/23/73
Dean Tolson         41         Indiana St.         1/5/74           Ricky Sugg         41         Centenary         12/13/65           Martin Terry         40         Southern Illinois         12/11/71           Al Dillard         39         Delaware St.         12/11/93           Todd Day         39         Alabama         3/14/92           Sidney Moncrief         39         Southern Mississippi         12/23/78           Vernon Murphy         39         Missouri-St. Louis         12/21/70           Joe Kleine         37         TCU         2/9/85           Alvin Robertson         37         North Texas         12/17/83           Martin Terry         36         Texas Tech         3/10/85           Martin Terry         36         Texas Tech         3/10/85           Martin Terry         36         Missouri-St. Louis         1/6/73           Vernon Murphy         36         Baylor         3/2/71           Jannero Pargo         35         Mississippi St.         2/27/02           Jannero Pargo         35         Florida         1/26/02           Lee Mayberry         35         LSU         3/392           Todd Day         35         Auburn <td>•</td> <td>41</td> <td></td> <td>12/27/84</td>	•	41		12/27/84
Ricky Sugg         41         Centenary         12/13/65           Martin Terry         40         Southern Illinois         12/11/71           Al Dillard         39         Delaware St.         12/11/93           Todd Day         39         Alabama         3/14/92           Sidney Moncrief         39         Southern Mississippi         12/23/78           Vernon Murphy         39         Missouri-St. Louis         12/27/79           Joe Kleine         37         TCU         2/9/85           Alvin Robertson         37         North Texas         12/17/83           Martin Terry         36         Texas Tech         3/10/85           Martin Terry         36         Missouri-St. Louis         1/6/73           Vernon Murphy         36         Baylor         3/2/71           Johnny Adams         36         TCU         2/2/1/10           Jannero Pargo         35         Mississippi St.         2/2/70           Jannero Pargo         35         Florida         1/26/02           Lee Mayberry         35         LSU         3/392           Todd Day         35         Alabama         1         1/4/92           Darrell Walker         35 <t< td=""><td>Dean Tolson</td><td></td><td></td><td></td></t<>	Dean Tolson			
Martin Terry         40         Southern Illinois         12/11/71           Al Dillard         39         Delaware St.         12/11/93           Todd Day         39         Alabama         3/14/92           Sidney Moncrief         39         Southern Mississippi         12/23/78           Vernon Murphy         39         Missouri-St. Louis         12/21/70           Joe Kleine         37         TCU         2/9/85           Alvin Robertson         37         North Texas         12/17/83           Martin Terry         36         Texas Tech         3/10/85           Martin Terry         36         Missouri-St. Louis         1/6/73           Vernon Murphy         36         Baylor         3/2/71           Johnny Adams         36         TCU         2/21/41           Jannero Pargo         35         Mississippi St.         2/27/02           Jannero Pargo         35         Florida         1/26/02           Lee Mayberry         35         LSU         3/392           Todd Day         35         Alabama St.         12/15/82           Martin Terry         35         Texas A&M         1/13/73           Martin Terry         35         TCU	Ricky Suga	41	Centenary	
Al Dillard         39         Delaware St.         12/11/93           Todd Day         39         Alabama         3/14/92           Sidney Moncrief         39         Southern Mississippi         12/23/78           Vernon Murphy         39         Missouri-St. Louis         12/21/70           Joe Kleine         37         North Texas         12/17/83           Martin Terry         36         Texas Tech         3/10/85           Martin Terry         36         Missouri-St. Louis         1/6/73           Vernon Murphy         36         Baylor         3/2/71           Johnny Adams         36         TCU         2/21/41           Jannero Pargo         35         Mississippi St.         2/27/02           Jannero Pargo         35         Florida         1/26/02           Lee Mayberry         35         LSU         3/3/92           Todd Day         35         Auburn         1/4/92           Darrell Walker         35         Aubarna St.         12/15/82           Martin Terry         35         TCU         2/20/73           Martin Terry         35         TCU         2/20/73           Martin Terry         35         TCU         2/20/73 </td <td></td> <td>40</td> <td>•</td> <td></td>		40	•	
Todd Day         39         Alabama         3/14/92           Sidney Moncrief         39         Southern Mississippi         12/23/78           Vernon Murphy         39         Missouri-St. Louis         12/21/70           Joe Kleine         37         TCU         2/9/85           Alvin Robertson         37         North Texas         12/17/83           Martin Terry         36         Texas Tech         3/10/85           Martin Terry         36         Missouri-St. Louis         1/6/73           Vernon Murphy         36         Baylor         3/2/71           Johnny Adams         36         TCU         2/21/41           Jannero Pargo         35         Mississippi St.         2/27/02           Jannero Pargo         35         Florida         1/26/02           Lee Mayberry         35         LSU         3/3/92           Todd Day         35         Auburn         1/4/92           Darrell Walker         35         Alabama St.         12/15/82           Martin Terry         35         Texas A&M         1/13/73           Martin Terry         35         TCU         2/20/73           Martin Terry         35         LSU         12/19/62<	•	39		
Sidney Moncrief         39         Southern Mississippi         12/23/78           Vernon Murphy         39         Missouri-St. Louis         12/21/70           Joe Kleine         37         TCU         2/9/85           Alvin Robertson         37         North Texas         12/17/83           Martin Terry         36         Texas Tech         3/10/85           Martin Terry         36         Missouri-St. Louis         1/6/73           Vernon Murphy         36         Missouri-St. Louis         1/6/73           Vernon Murphy         36         Missouri-St. Louis         1/6/73           Vernon Murphy         36         Missouri-St. Louis         1/6/73           Vernon Murphy         36         Missouri-St. Louis         1/6/73           Vernon Murphy         36         Baylor         3/2/71           Johnny Adams         36         TCU         2/2/1/14           Jannero Pargo         35         Mississippi St.         2/2/7/02           Jannero Pargo         35         Mississippi St.         2/2/7/02           Jannero Pargo         35         Alabama St.         12/15/82           Martin Terry         35         Texas A&M         1/13/73           Martin	Todd Day	39	Alabama	
Vernon Murphy         39         Missouri-St. Louis         12/21/70           Joe Kleine         37         TCU         2/9/85           Alvin Robertson         37         North Texas         12/17/83           Martin Terry         36         Texas Tech         3/10/85           Martin Terry         36         Missouri-St. Louis         1/6/73           Vernon Murphy         36         Baylor         3/2/71           Johnny Adams         36         TCU         2/2/1/41           Jannero Pargo         35         Mississippi St.         2/27/02           Jannero Pargo         35         Florida         1/26/02           Lee Mayberry         35         LSU         3/3/92           Todd Day         35         Auburn         1/4/92           Darrell Walker         35         Alabama St.         12/15/82           Martin Terry         35         Texas A&M         1/13/73           Martin Terry         35         Tout         2/20/73           Martin Terry         35         Tulane         12/15/62           Scotty Thurman         34         Ole Miss         1/6/93           Scotty Thurman         34         Texas         1/25/90	•			
Joe Kleine         37         TCU         2/9/85           Alvin Robertson         37         North Texas         12/17/83           Martin Terry         36         Texas Tech         3/10/85           Martin Terry         36         Missouri-St. Louis         1/6/73           Vernon Murphy         36         Baylor         3/2/71           Johnny Adams         36         TCU         2/2/1/41           Jannero Pargo         35         Mississippi St.         2/27/02           Jannero Pargo         35         Florida         1/26/02           Lee Mayberry         35         LSU         3/3/92           Todd Day         35         Auburn         1/4/92           Darrell Walker         35         Alabama St.         12/15/82           Martin Terry         35         Texas A&M         1/13/73           Martin Terry         35         TCU         2/20/73           Martin Terry         35         TCU         2/20/73           Martin Terry         35         LSU         12/19/62           Scotty Thurman         34         Ole Miss         1/6/93           Scotty Thurman         34         Missouri         12/19/92			• • •	
Alvin Robertson         37         North Texas         12/17/83           Martin Terry         37         Southern Illinois         12/30/72           Joe Kleine         36         Texas Tech         3/10/85           Martin Terry         36         Missouri-St. Louis         1/6/73           Vernon Murphy         36         Baylor         3/2/71           Johnny Adams         36         TCU         2/21/41           Jannero Pargo         35         Mississippi St.         2/27/02           Jannero Pargo         35         Florida         1/26/02           Lee Mayberry         35         LSU         3/3/92           Todd Day         35         Auburn         1/4/92           Darrell Walker         35         Alabama St.         12/15/82           Martin Terry         35         Texas A&M         1/13/73           Martin Terry         35         TCU         2/20/73           Martin Terry         35         TUlane         12/9/72           Tommy Rowland         35         Centenary         12/12/62           Scotty Thurman         34         Ole Miss         1/6/93           Scotty Thurman         34         Die Miss         1/25/90				
Martin Terry         37         Southern Illinois         12/30/72           Joe Kleine         36         Texas Tech         3/10/85           Martin Terry         36         Missouri-St. Louis         1/6/73           Vernon Murphy         36         Baylor         3/2/71           Johnny Adams         36         TCU         2/21/141           Jannero Pargo         35         Mississippi St.         2/27/02           Jannero Pargo         35         Florida         1/26/02           Lee Mayberry         35         LSU         3/3/92           Todd Day         35         Auburn         1/4/92           Darrell Walker         35         Alabama St.         12/15/82           Martin Terry         35         Texas A&M         1/13/73           Martin Terry         35         Texas A&M         1/13/73           Martin Terry         35         Texas         12/19/02           Scotty Thurman         34         Ole Miss         16/93           Scotty Thurman         34         Ole Miss         1/26/90           Mario Credit         34         Loyola-Marymount         3/16/89           Tim Scott         34         Kansas         1/26/86<		_		
Joe Kleine         36         Texas Tech         3/10/85           Martin Terry         36         Missouri-St. Louis         1/6/73           Vernon Murphy         36         Baylor         3/2/71           Johnny Adams         36         TCU         2/21/41           Jannero Pargo         35         Mississippi St.         2/27/02           Jannero Pargo         35         Florida         1/26/02           Lee Mayberry         35         LSU         3/3/92           Todd Day         35         Auburn         1/4/92           Darrell Walker         35         Alabama St.         12/15/82           Martin Terry         35         Texas A&M         1/13/73           Martin Terry         35         TCU         2/20/73           Martin Terry         35         TCU         2/20/73           Martin Terry         35         LSU         12/12/66           Tommy Boyer         35         LSU         12/19/62           Scotty Thurman         34         Ole Miss         1/6/93           Scotty Thurman         34         Missouri         12/19/92           Todd Day         34         Texas         1/25/90           M		_		
Martin Terry         36         Missouri-St. Louis         1/6/73           Vernon Murphy         36         Baylor         3/2/71           Johnny Adams         36         TCU         2/2/1/41           Jannero Pargo         35         Mississispipi St.         2/27/02           Jannero Pargo         35         Florida         1/26/02           Lee Mayberry         35         LSU         3/3/92           Todd Day         35         Auburn         1/4/92           Darrell Walker         35         Alabama St.         12/15/82           Martin Terry         35         Texas A&M         1/13/73           Martin Terry         35         TCU         2/20/73           Martin Terry         35         TCU         2/20/73           Martin Terry         35         TCU         2/20/73           Martin Terry         35         LSU         12/19/62           Scotty Thurman         34         Ole Miss         1/6/93           Scotty Thurman         34         Texas         1/25/90           Mario Credit         34         Loyola-Marymount         3/16/89           Tim Scott         34         Kansas         12/26/86	•	_		
Vernon Murphy         36         Baylor         3/2/71           Johnny Adams         36         TCU         2/21/41           Jannero Pargo         35         Mississispipi St.         2/27/02           Jannero Pargo         35         Florida         1/26/02           Lee Mayberry         35         LSU         3/3/92           Todd Day         35         Auburn         1/4/92           Darrell Walker         35         Alabama St.         12/15/82           Martin Terry         35         Texas A&M         1/13/73           Martin Terry         35         TCU         2/20/73           Martin Terry         35         TCU         2/20/73           Martin Terry         35         TUlane         12/19/72           Tommy Rowland         35         Centenary         12/19/62           Scotty Thurman         34         Ole Miss         1/6/93           Scotty Thurman         34         Missouri         12/19/962           Scotty Thurman         34         Texas         1/25/90           Mario Credit         34         Loyola-Marymount         3/16/89           Tim Scott         34         Kansas         12/26/86 <tr< td=""><td></td><td></td><td></td><td></td></tr<>				
Johnny Adams         36         TCU         2/21/41           Jannero Pargo         35         Mississippi St.         2/27/02           Jannero Pargo         35         Florida         1/26/02           Lee Mayberry         35         LSU         3/3/92           Todd Day         35         Auburn         1/4/92           Darrell Walker         35         Alabama St.         12/15/82           Martin Terry         35         Texas A&M         1/13/73           Martin Terry         35         TCU         2/20/73           Martin Terry         35         TCU         2/20/73           Martin Terry         35         Tulane         12/9/72           Tommy Boyer         35         LSU         12/19/62           Scotty Thurman         34         Ole Miss         1/6/93           Scotty Thurman         34         Missouri         12/19/96           Scotty Thurman         34         Missouri         12/19/92           Todd Day         34         Texas         1/25/90           Martin Terry         34         Kansas         12/6/86           Martin Terry         34         Kansas         12/6/86           Martin	•			
Jannero Pargo         35         Mississippi St.         2/27/02           Jannero Pargo         35         Florida         1/26/02           Lee Mayberry         35         LSU         3/3/92           Todd Day         35         Auburn         1/4/92           Darrell Walker         35         Alabama St.         12/15/82           Martin Terry         35         Texas A&M         1/13/73           Martin Terry         35         TCU         2/20/73           Martin Terry         35         TCU         2/20/73           Martin Terry         35         Tulane         12/9/72           Tommy Rowland         35         Centenary         12/12/66           Tommy Boyer         35         LSU         12/19/62           Scotty Thurman         34         Ole Miss         1/6/93           Scotty Thurman         34         Missouri         12/19/92           Todd Day         34         Texas         1/25/90           Mario Credit         34         Loyola-Marymount         3/16/89           Tim Scott         34         Kansas         12/16/86           Martin Terry         34         Texas         2/22/72           <			-	
Jannero Pargo         35         Florida         1/26/02           Lee Mayberry         35         LSU         3/3/92           Todd Day         35         Auburn         1/4/92           Darrell Walker         35         Alabama St.         12/15/82           Martin Terry         35         Texas A&M         1/13/73           Martin Terry         35         TCU         2/20/73           Martin Terry         35         TCU         2/20/73           Martin Terry         35         Tulane         12/9/72           Tommy Rowland         35         Centenary         12/19/62           Scotty Thurman         34         Ole Miss         1/6/93           Scotty Thurman         34         Ole Miss         1/6/93           Scotty Thurman         34         Missouri         12/19/92           Todd Day         34         Texas         1/25/90           Mario Credit         34         Loyola-Marymount         3/16/93           Tim Scott         34         Kansas         12/6/86           Martin Terry         34         Texas         2/22/72           Dean Tolson         34         Baylor         2/22/72           Jan	•			
Lee Mayberry         35         LSU         3/3/92           Todd Day         35         Auburn         1/4/92           Darrell Walker         35         Alabama St.         12/15/82           Martin Terry         35         Texas A&M         1/13/73           Martin Terry         35         TCU         2/20/73           Martin Terry         35         Tulane         12/97           Tommy Rowland         35         Centenary         12/19/62           Scotty Thurman         34         Ole Miss         1/6/93           Scotty Thurman         34         Ole Miss         1/6/93           Scotty Thurman         34         Missouri         12/19/92           Todd Day         34         Texas         1/25/90           Mario Credit         34         Loyola-Marymount         3/16/89           Tim Scott         34         Kansas         12/6/86           Martin Terry         34         Texas         2/22/72           Dean Tolson         34         Baylor         2/22/72           Jannero Pargo         33         Alabama         1/30/02           Pat Bradley         33         AlaBirmingham         1/30/91	•			
Todd Day         35         Auburn         1/4/92           Darrell Walker         35         Alabama St.         12/15/82           Martin Terry         35         Texas A&M         1/13/73           Martin Terry         35         TCU         2/20/73           Martin Terry         35         Tulane         12/9/72           Tommy Rowland         35         Centenary         12/12/66           Tommy Boyer         35         LSU         12/19/62           Scotty Thurman         34         Ole Miss         1/6/93           Scotty Thurman         34         Missouri         12/19/62           Scotty Thurman         34         Missouri         12/19/62           Scotty Thurman         34         Missouri         12/19/62           Scotty Thurman         34         Missouri         12/19/93           Todd Day         34         Texas         1/25/90           Martin Terry         34         Kansas         12/6/86           Martin Terry         34         Texas         2/22/72           Dean Tolson         34         Baylor         2/29/72           Jannero Pargo         33         Alabama         1/30/91	•			
Darrell Walker         35         Alabama St.         12/15/82           Martin Terry         35         Texas A&M         1/13/73           Martin Terry         35         TCU         2/20/73           Martin Terry         35         Tulane         12/9/72           Tommy Rowland         35         Centenary         12/12/66           Tommy Boyer         35         LSU         12/19/62           Scotty Thurman         34         Ole Miss         1/6/93           Scotty Thurman         34         Missouri         12/19/92           Todd Day         34         Texas         1/25/90           Mario Credit         34         Loyola-Marymount         3/16/89           Tim Scott         34         Loyola-Marymount         3/16/89           Tim Scott         34         Loyola-Marymount         3/16/89           Martin Terry         34         Texas         12/2/872           Dean Tolson         34         Baylor         2/22/72           Dean Tolson         34         Baylor         2/29/72           Janero Pargo         33         Alabama         1/30/02           Pat Bradley         33         AlaBirmingham         1/30/91				
Martin Terry         35         Texas A&M         1/13/73           Martin Terry         35         TCU         2/20/73           Martin Terry         35         Tulane         12/9/72           Tommy Rowland         35         Centenary         12/12/66           Tommy Boyer         35         LSU         12/19/62           Scotty Thurman         34         Ole Miss         1/6/93           Scotty Thurman         34         Missouri         12/19/92           Todd Day         34         Texas         1/25/90           Mario Credit         34         Loyola-Marymount         3/16/89           Tim Scott         34         Kansas         12/6/86           Martin Terry         34         ToU         1/27/73           Martin Terry         34         Texas         2/22/72           Dean Tolson         34         Baylor         2/29/72           Jannero Pargo         33         Alabama         1/30/02           Pat Bradley         33         South Carolina         2/18/98           Todd Day         33         AlaBirmingham         1/30/91           Joe Kleine         33         Texas-San Antonio         12/18/84 <tr< td=""><td>•</td><td></td><td></td><td></td></tr<>	•			
Martin Terry         35         TCU         2/20/73           Martin Terry         35         Tulane         12/9/72           Tommy Rowland         35         Centenary         12/12/66           Tommy Boyer         35         LSU         12/19/62           Scotty Thurman         34         Ole Miss         1/6/93           Scotty Thurman         34         Missouri         12/19/92           Todd Day         34         Texas         1/25/90           Mario Credit         34         Loyola-Marymount         3/16/89           Tim Scott         34         Kansas         12/6/86           Martin Terry         34         TCU         1/27/73           Martin Terry         34         Texas         2/22/72           Dean Tolson         34         Baylor         2/29/72           Jannero Pargo         33         Alabama         1/30/02           Pat Bradley         33         South Carolina         2/18/98           Todd Day         33         AlaBirmingham         1/30/91           Joe Kleine         33         Texas-San Antonio         12/18/84           Sidney Moncrief         33         Rice         2/3/79				
Martin Terry         35         Tulane         12/9/72           Tommy Rowland         35         Centenary         12/12/66           Tommy Boyer         35         LSU         12/19/62           Scotty Thurman         34         Ole Miss         1/6/93           Scotty Thurman         34         Missouri         12/19/92           Todd Day         34         Texas         1/25/90           Mario Credit         34         Loyola-Marymount         3/16/89           Tim Scott         34         Kansas         12/6/86           Martin Terry         34         TCU         1/27/73           Martin Terry         34         Texas         2/22/72           Dean Tolson         34         Baylor         2/29/72           Jannero Pargo         33         Alabama         1/30/02           Pat Bradley         33         South Carolina         2/18/98           Todd Day         33         AlaBirmingham         1/30/91           Joe Kleine         33         Texas-San Antonio         12/18/84           Sidney Moncrief         33         Texas         1972           Martin Terry         33         Rice         2/29/72	•			
Tommy Rowland         35         Centenary         12/12/66           Tommy Boyer         35         LSU         12/19/62           Scotty Thurman         34         Ole Miss         1/6/93           Scotty Thurman         34         Missouri         12/19/92           Todd Day         34         Texas         1/25/90           Mario Credit         34         Loyola-Marymount         3/16/89           Tim Scott         34         Kansas         12/6/86           Martin Terry         34         TCU         1/27/73           Martin Terry         34         Texas         2/22/72           Dean Tolson         34         Baylor         2/29/72           Jannero Pargo         33         Alabama         1/30/02           Pat Bradley         33         South Carolina         2/18/98           Todd Day         33         AlaBirmingham         1/30/91           Joe Kleine         33         Texas-San Antonio         12/18/84           Sidney Moncrief         33         Texas         1972           Martin Terry         33         Rice         2/3/79           Martin Terry         33         Baylor         2/29/72	•			
Tommy Boyer         35         LSU         12/19/62           Scotty Thurman         34         Ole Miss         1/6/93           Scotty Thurman         34         Missouri         12/19/92           Todd Day         34         Texas         1/25/90           Mario Credit         34         Loyola-Marymount         3/16/89           Tim Scott         34         Kansas         12/6/86           Martin Terry         34         TCU         1/27/73           Martin Terry         34         Texas         2/22/72           Dean Tolson         34         Baylor         2/29/72           Jannero Pargo         33         Alabama         1/30/02           Pat Bradley         33         South Carolina         2/18/98           Todd Day         33         AlaBirmingham         1/30/91           Joe Kleine         33         Texas-San Antonio         12/18/84           Sidney Moncrief         33         Rice         2/3/79           Dean Tolson         33         Texas         1972           Martin Terry         33         Rice         3/4/72           Martin Terry         33         Baylor         2/29/72 <td< td=""><td>•</td><td></td><td></td><td></td></td<>	•			
Scotty Thurman         34         Ole Miss         1/6/93           Scotty Thurman         34         Missouri         12/19/92           Todd Day         34         Texas         1/25/90           Mario Credit         34         Loyola-Marymount         3/16/89           Tim Scott         34         Kansas         12/6/86           Martin Terry         34         TCU         1/27/73           Martin Terry         34         Texas         2/22/72           Dean Tolson         34         Baylor         2/29/72           Jannero Pargo         33         Alabama         1/30/02           Pat Bradley         33         South Carolina         2/18/98           Todd Day         33         AlaBirmingham         1/30/91           Joe Kleine         33         Texas-San Antonio         12/18/84           Sidney Moncrief         33         Rice         2/3/79           Dean Tolson         33         Texas         1972           Martin Terry         33         Rice         3/4/72           Martin Terry         33         Baylor         2/29/72           Vernon Murphy         33         Oklahoma         1/5/71			•	
Scotly Thurman         34         Missouri         12/19/92           Todd Day         34         Texas         1/25/90           Mario Credit         34         Loyola-Marymount         3/16/89           Tim Scott         34         Kansas         12/6/86           Martin Terry         34         TCU         1/27/73           Martin Terry         34         Texas         2/22/72           Dean Tolson         34         Baylor         2/29/72           Jannero Pargo         33         Alabama         1/30/02           Pat Bradley         33         South Carolina         2/18/98           Todd Day         33         AlaBirmingham         1/30/91           Joe Kleine         33         Texas-San Antonio         12/18/84           Sidney Moncrief         33         Rice         2/3/79           Dean Tolson         33         Texas         1972           Martin Terry         33         Rice         3/4/72           Martin Terry         33         Baylor         2/29/72           Vernon Murphy         33         Oklahoma         1/5/71           Robert McKenzie         33         Oklahoma         1/5/71				
Todd Day         34         Texas         1/25/90           Mario Credit         34         Loyola-Marymount         3/16/89           Tim Scott         34         Kansas         12/6/86           Martin Terry         34         TCU         1/27/73           Martin Terry         34         Texas         2/22/72           Dean Tolson         34         Baylor         2/29/72           Jannero Pargo         33         Alabama         1/30/02           Pat Bradley         33         South Carolina         2/18/98           Todd Day         33         AlaBirmingham         1/30/91           Joe Kleine         33         Texas-San Antonio         12/18/84           Sidney Moncrief         33         Rice         2/3/79           Dean Tolson         33         Texas         1972           Martin Terry         33         Rice         3/4/72           Martin Terry         33         Baylor         2/29/72           Vernon Murphy         33         Oklahoma         1/5/71           Robert McKenzie         33         Oklahoma         1/5/71           Robert McKenzie         33         TCU         1962           G	•	34	Missouri	
Mario Credit         34         Loyola-Marymount         3/16/89           Tim Scott         34         Kansas         12/6/86           Martin Terry         34         TCU         1/27/73           Martin Terry         34         Texas         2/22/72           Dean Tolson         34         Baylor         2/29/72           Jannero Pargo         33         Alabama         1/30/02           Pat Bradley         33         South Carolina         2/18/98           Todd Day         33         AlaBirmingham         1/30/91           Joe Kleine         33         Texas-San Antonio         12/18/84           Sidney Moncrief         33         Rice         2/3/79           Dean Tolson         33         Texas         1972           Martin Terry         33         Rice         3/4/72           Martin Terry         33         Baylor         2/29/72           Vernon Murphy         33         Oklahoma         1/5/71           Robert McKenzie         33         Oklahoma         1/5/71           Robert McKenzie         33         TCU         1962           George Kok         33         Rice         2/28/48	-	_		
Tim Scott         34         Kansas         12/6/86           Martin Terry         34         TCU         1/27/73           Martin Terry         34         Texas         2/22/72           Dean Tolson         34         Baylor         2/29/72           Jannero Pargo         33         Alabama         1/30/02           Pat Bradley         33         South Carolina         2/18/98           Todd Day         33         AlaBirmingham         1/30/91           Joe Kleine         33         Texas-San Antonio         12/18/84           Sidney Moncrief         33         Rice         2/3/79           Dean Tolson         33         Texas         1972           Martin Terry         33         Rice         3/4/72           Martin Terry         33         Baylor         2/29/72           Vernon Murphy         33         Oklahoma         1/5/71           Robert McKenzie         33         Oklahoma         1/5/71           Robert McKenzie         33         TCU         1962           George Kok         33         Rice         2/28/48           Jannero Pargo         32         Tennessee-Chattanooga12/20/01           Pat Bradley	,	34	Lovola-Marvmount	
Martin Terry         34         Texas         2/22/72           Dean Tolson         34         Baylor         2/29/72           Jannero Pargo         33         Alabama         1/30/02           Pat Bradley         33         South Carolina         2/18/98           Todd Day         33         AlaBirmingham         1/30/91           Joe Kleine         33         Texas-San Antonio         12/18/84           Sidney Moncrief         33         Rice         2/3/79           Dean Tolson         33         Texas         1972           Martin Terry         33         Rice         3/4/72           Martin Terry         33         Baylor         2/29/72           Vernon Murphy         33         Oklahoma         1/5/71           Robert McKenzie         33         Oklahoma         1/5/71           Robert McKenzie         33         TCU         1962           George Kok         33         Rice         2/28/48           Jannero Pargo         32         Tennessee-Chattanooga12/20/01           Pat Bradley         32         Western Carolina         12/7/98           Pat Bradley         32         North Texas         12/30/98	Tim Scott	34		
Martin Terry         34         Texas         2/22/72           Dean Tolson         34         Baylor         2/29/72           Jannero Pargo         33         Alabama         1/30/02           Pat Bradley         33         South Carolina         2/18/98           Todd Day         33         AlaBirmingham         1/30/91           Joe Kleine         33         Texas-San Antonio         12/18/84           Sidney Moncrief         33         Rice         2/3/79           Dean Tolson         33         Texas         1972           Martin Terry         33         Rice         3/4/72           Martin Terry         33         Baylor         2/29/72           Vernon Murphy         33         Oklahoma         1/5/71           Robert McKenzie         33         Oklahoma         1/5/71           Robert McKenzie         33         TCU         1962           George Kok         33         Rice         2/28/48           Jannero Pargo         32         Tennessee-Chattanooga12/20/01           Pat Bradley         32         Western Carolina         12/7/98           Pat Bradley         32         North Texas         12/30/98	Martin Terry	34	TCU	1/27/73
Dean Tolson         34         Baylor         2/29/72           Jannero Pargo         33         Alabama         1/30/02           Pat Bradley         33         South Carolina         2/18/98           Todd Day         33         AlaBirmingham         1/30/91           Joe Kleine         33         Texas-San Antonio         12/18/84           Sidney Moncrief         33         Rice         2/3/79           Dean Tolson         33         Texas         1972           Martin Terry         33         Rice         3/4/72           Martin Terry         33         Baylor         2/29/72           Vernon Murphy         33         Oklahoma         1/5/71           Robert McKenzie         33         Oklahoma City         1/25/68           Tommy Boyer         33         TCU         1962           George Kok         33         Rice         2/28/48           Jannero Pargo         32         Tennessee-Chattanooga12/20/01           Pat Bradley         32         Western Carolina         12/7/98           Pat Bradley         32         North Texas         12/30/98           Scotty Thurman         32         Auburn         1/15/94 <td>•</td> <td>34</td> <td>Texas</td> <td>2/22/72</td>	•	34	Texas	2/22/72
Jannero Pargo         33         Alabama         1/30/02           Pat Bradley         33         South Carolina         2/18/98           Todd Day         33         AlaBirmingham         1/30/91           Joe Kleine         33         Texas-San Antonio         12/18/84           Sidney Moncrief         33         Rice         2/3/79           Dean Tolson         33         Texas         1972           Martin Terry         33         Rice         3/4/72           Martin Terry         33         Baylor         2/29/72           Vernon Murphy         33         Oklahoma         1/5/71           Robert McKenzie         33         Oklahoma         1/5/71           Robert McKenzie         33         TCU         1962           George Kok         33         Rice         2/28/48           Jannero Pargo         32         Tennessee-Chattanooga12/20/01           Pat Bradley         32         Western Carolina         12/7/98           Pat Bradley         32         North Texas         12/30/98           Scotty Thurman         32         Auburn         1/15/94		34	Baylor	2/29/72
Pat Bradley         33         South Carolina         2/18/98           Todd Day         33         AlaBirmingham         1/30/91           Joe Kleine         33         Texas-San Antonio         12/18/84           Sidney Moncrief         33         Rice         2/3/79           Dean Tolson         33         Texas         1972           Martin Terry         33         Rice         3/4/72           Martin Terry         33         Baylor         2/29/72           Vernon Murphy         33         Oklahoma         1/5/71           Robert McKenzie         33         Oklahoma City         1/25/68           Tommy Boyer         33         TCU         1962           George Kok         33         Rice         2/28/48           Jannero Pargo         32         Tennessee-Chattanooga12/20/01           Pat Bradley         32         Western Carolina         12/7/98           Pat Bradley         32         North Texas         12/30/98           Scotty Thurman         32         Auburn         1/15/94	Jannero Pargo	33		1/30/02
Todd Day         33         AlaBirmingham         1/30/91           Joe Kleine         33         Texas-San Antonio         12/18/84           Sidney Moncrief         33         Rice         2/3/79           Dean Tolson         33         Texas         1972           Martin Terry         33         Rice         3/4/72           Martin Terry         33         Baylor         2/29/72           Vernon Murphy         33         Oklahoma         1/5/71           Robert McKenzie         33         Oklahoma City         1/25/68           Tommy Boyer         33         TCU         1962           George Kok         33         Rice         2/28/48           Jannero Pargo         32         Tennessee-Chattanooga12/20/01           Pat Bradley         32         Western Carolina         12/7/98           Pat Bradley         32         North Texas         12/30/98           Scotty Thurman         32         Auburn         1/15/94			South Carolina	2/18/98
Joe Kleine         33         Texas-San Antonio         12/18/84           Sidney Moncrief         33         Rice         2/3/79           Dean Tolson         33         Texas         1972           Martin Terry         33         Rice         3/4/72           Martin Terry         33         Baylor         2/29/72           Vernon Murphy         33         Oklahoma         1/5/71           Robert McKenzie         33         Oklahoma City         1/25/68           Tommy Boyer         33         TCU         1962           George Kok         33         Rice         2/28/48           Jannero Pargo         32         Tennessee-Chattanooga12/20/01           Pat Bradley         32         Western Carolina         12/7/98           Pat Bradley         32         North Texas         12/30/98           Scotty Thurman         32         Auburn         1/15/94		33	AlaBirmingham	1/30/91
Sidney Moncrief         33         Rice         2/3/79           Dean Tolson         33         Texas         1972           Martin Terry         33         Rice         3/4/72           Martin Terry         33         Baylor         2/29/72           Vernon Murphy         33         Oklahoma         1/5/71           Robert McKenzie         33         Oklahoma City         1/25/68           Tommy Boyer         33         TCU         1962           George Kok         33         Rice         2/28/48           Jannero Pargo         32         Tennessee-Chattanooga12/20/01           Pat Bradley         32         Western Carolina         12/7/98           Pat Bradley         32         North Texas         12/30/98           Scotty Thurman         32         Auburn         1/15/94	,	33	•	
Dean Tolson         33         Texas         1972           Martin Terry         33         Rice         3/4/72           Martin Terry         33         Baylor         2/29/72           Vernon Murphy         33         Oklahoma         1/5/71           Robert McKenzie         33         Oklahoma City         1/25/68           Tommy Boyer         33         TCU         1962           George Kok         33         Rice         2/28/48           Jannero Pargo         32         Tennessee-Chattanooga12/20/01           Pat Bradley         32         Western Carolina         12/7/98           Pat Bradley         32         North Texas         12/30/98           Scotty Thurman         32         Auburn         1/15/94	Sidney Moncrief		Rice	
Martin Terry         33         Rice         3/4/72           Martin Terry         33         Baylor         2/29/72           Vernon Murphy         33         Oklahoma         1/5/71           Robert McKenzie         33         Oklahoma City         1/25/68           Tommy Boyer         33         TCU         1962           George Kok         33         Rice         2/28/48           Jannero Pargo         32         Tennessee-Chattanooga12/20/01           Pat Bradley         32         Western Carolina         12/7/98           Pat Bradley         32         North Texas         12/30/98           Scotty Thurman         32         Auburn         1/15/94		33	Texas	1972
Martin Terry         33         Baylor         2/29/72           Vernon Murphy         33         Oklahoma         1/5/71           Robert McKenzie         33         Oklahoma City         1/25/68           Tommy Boyer         33         TCU         1962           George Kok         33         Rice         2/28/48           Jannero Pargo         32         Tennessee-Chattanooga12/20/01           Pat Bradley         32         Western Carolina         12/7/98           Pat Bradley         32         North Texas         12/30/98           Scotty Thurman         32         Auburn         1/15/94				
Vernon Murphy         33         Oklahoma         1/5/71           Robert McKenzie         33         Oklahoma City         1/25/68           Tommy Boyer         33         TCU         1962           George Kok         33         Rice         2/28/48           Jannero Pargo         32         Tennessee-Chattanooga12/20/01           Pat Bradley         32         Western Carolina         12/7/98           Pat Bradley         32         North Texas         12/30/98           Scotty Thurman         32         Auburn         1/15/94			Baylor	
Robert McKenzie         33         Oklahoma City         1/25/68           Tommy Boyer         33         TCU         1962           George Kok         33         Rice         2/28/48           Jannero Pargo         32         Tennessee-Chattanooga12/20/01           Pat Bradley         32         Western Carolina         12/7/98           Pat Bradley         32         North Texas         12/30/98           Scotty Thurman         32         Auburn         1/15/94			-	
Tommy Boyer         33         TCU         1962           George Kok         33         Rice         2/28/48           Jannero Pargo         32         Tennessee-Chattanooga12/20/01           Pat Bradley         32         Western Carolina         12/7/98           Pat Bradley         32         North Texas         12/30/98           Scotty Thurman         32         Auburn         1/15/94	, ,			
George Kok         33         Rice         2/28/48           Jannero Pargo         32         Tennessee-Chattanooga12/20/01           Pat Bradley         32         Western Carolina         12/7/98           Pat Bradley         32         North Texas         12/30/98           Scotty Thurman         32         Auburn         1/15/94			•	
Jannero Pargo32Tennessee-Chattanooga12/20/01Pat Bradley32Western Carolina12/7/98Pat Bradley32North Texas12/30/98Scotty Thurman32Auburn1/15/94			Rice	
Pat Bradley 32 Western Carolina 12/7/98 Pat Bradley 32 North Texas 12/30/98 Scotty Thurman 32 Auburn 1/15/94	•			
Pat Bradley 32 North Texas 12/30/98 Scotty Thurman 32 Auburn 1/15/94				· ·
Scotty Thurman 32 Auburn 1/15/94				
	•			

Joe Kleine	32	Texas	1/12/85
Joe Kleine	32	Texas Tech	1/16/85
Joe Kleine	32	Alabama St.	12/21/83
Joe Kleine	32	North Texas	12/17/83
Ted Thompson	32	Western Kentucky	12/3/73
Dean Tolson	32	TCU	2/12/72
Martin Terry	32	Texas A&M	2/15/72
Jerry Carlton	32	Rice	1962
George Kok	32	Sedalia AAB	1946
George Kok	32	Rice	1946
George Kok	32	Texas A&M	1945
Todd Day	31	Jackson St.	12/21/90
Todd Day	31	Alabama	3/21/91
Lee Mayberry	31	U.S. International	12/9/89
Lenzie Howell	31	Texas A&M	3/11/89
Keith Wilson	31	Texas	2/8/89
Joe Kleine	31	Ohio St.	12/1/84
Martin Terry	31	Texas	2/13/73
Martin Terry	31	Rice	3/4/72
Tommy Rowland	31	Michigan	12/30/66
Tommy Boyer	31	Baylor	1963
Tommy Boyer	31	TCU	1963
Pete Butler	31	Texas	1955
George Kok	31	Pepperdine	1948
Johnny Adams	31	Warrensburg (Mo.)	1940
Jannero Pargo	30	Memphis	1/2/02
Joe Johnson	30	Mississippi St.	1/22/00
Pat Bradley	30	Missouri	12/7/96
Corliss Williamson	30	Georgia	3/11/94
Todd Day	30	Florida St.	1/21/91
Todd Day	30	Houston	2/7/91
Mario Credit	30	Texas	2/8/89
Sidney Moncrief	30	Oklahoma	12/2/78
Steve Schall	30	North Texas	1/4/79
Marvin Delph	30	Texas	2/1/78
Marvin Delph	30	SMU	2/2/77
Rickey Medlock	30	SMU	2/16/74
Martin Terry	30	Missouri Western	12/4/72
Martin Terry	30	Rice	2/5/72
Dean Tolson	30	Rice	3/4/72
Donnie Watts	30	Rice	1971
Almer Lee	30	Texas A&M	1971
Tommy Boyer	30	Texas Tech	2/19/63
Manuel Whitley	30	Texas A&M	1956



Jonathon Modica just missed a pair of 30-point games last year, scoring 26 in consecutive games against No. 4 Florida and No. 22 Alabama.



#### **THREE-POINT FIELD GOALS MADE**

Gar	ne	
1.	#12	Al Dillard vs. Delaware St., 1993
2.	10	Pat Bradley vs. North Texas, 1999
3.	9	Lee Mayberry vs. LSU, 1992
4.	8	Tarik Wallace vs. Auburn, 1998
	8	Pat Bradley vs. Troy State, 1996
	8	Pat Bradley vs. Western Carolina, 1999
# S	FC Reci	ord

#### Season

300	3011		
1.	102	Scotty Thurman, 1995	
2.	98	Pat Bradley, 1997	
3.	95	Jannero Pargo, 2002	
4.	93	Pat Bradley, 1998	
	93	Pat Bradley, 1999	
6.	85	Scotty Thurman, 1994	

Care	Career				
1.	#366	Pat Bradley, 1996-99			
2.	267	Scotty Thurman, 1993-95			
3.	226	Todd Day, 1989-92			
4.	218	Lee Mayberry, 1989-92			
5.	168	Jannero Pargo, 2001-02			
6.	149	Brandon Dean, 1999-02			
7.	138	Al Dillard, 1994-95			
8.	132	Tarik Wallace, 1997-98			
9.	125	Clint McDaniel, 1992-95			
10.	120	Kareem Reid, 1996-99			
# SE	# SEC Record				

#### SEC Game 9

1.	9	Lee Mayberry vs. LSU, 1992
2.	8	Tarik Wallace vs. Auburn, 1998
3.	7	Jannero Pargo at Mississippi St. (2/27/02)
	7	Jannero Pargo at Alabama (1/30/02)
	7	Todd Day vs. Auburn, 1992
	7	Scotty Thurman vs. Auburn, 1995
	7	Pat Bradley vs. South Carolina, 1998

#### SEC Season

1.	52	Jannero Pargo, 2002
2.	47	Scotty Thurman, 1995
	47	Pat Bradley, 1998
4.	44	Scotty Thurman, 1993
	44	Pat Bradley, 1997
	41	Jannero Pargo, 2001

#### SEC Career

1.	159	Pat Bradley, 1996-99
2.	130	Scotty Thurman, 1993-95
3.	93	Jannero Pargo, 2001-02
4.	76	Brandon Dean, 1999-02
5.	66	Tarik Wallace, 1997-98
6	57	Kareem Reid 1996-99

#### **THREE-POINT FIELD GOALS ATTEMPTED**

Gar	Game				
1.	#24	Pat Bradley vs. North Texas, 1998			
2.	22	Al Dillard vs. Delaware St., 1993			
3.	14	Jannero Pargo at Alabama (1/30/02)			
4.	14	Pat Bradley vs. Mississippi St., 1999			
5.	13	Jason Gilbert vs. Santa Clara, 1999			
	13	Pat Bradley vs. N. Arizona, 1997			
	13	Scotty Thurman vs. LSU, 1994			
	13	Scotty Thurman vs. Auburn, 1995			
	13	Scotty Thurman vs. Ole Miss, 1993			
# S	EC Rec	ord			

I	Sea	son		
	1.	245	Pat Bradley, 1999	
	2.	242	Pat Bradley, 1998	
	3.	239	Scotty Thurman, 1995	
	4.	230	Pat Bradley, 1997	
	5.	220	Jannero Pargo, 2002	
ı	Car	eer		
	1.	#915	Pat Bradley, 1996-99	
	2.	618	Scotty Thurman, 1993-95	
١	3.	588	Todd Day 1989-92	

3.	588	Todd Day, 1989-92
4.	514	Lee Mayberry, 1989-92
5.	431	Brandon Dean, 1999-02
6.	406	Kareem Reid, 1996-99
7.	395	Jannero Pargo, 2001-02
8.	375	Tarik Wallace, 1997-98
9.	355	Clint McDaniel, 1992-95
10.	344	Al Dillard, 1994-95
# SF	C Reco	ord

SEC Game				
1.	14	Jannero Pargo at Alabama (1/30/02)		
	14	Pat Bradley vs. Mississippi St., 1999		
3.	3. 13 Tarik Wallace vs. Kentucky, 199			
	13	Scotty Thurman vs. Auburn, 1995		
	13	Scotty Thurman vs. LSU, 1994		
	13	Scotty Thurman vs. Ole Miss, 1993		

#### SEC Season

1.	119	Jannero Pargo, 2002
	119	Pat Bradley, 1998
3.	117	Pat Bradley, 1997
4.	107	Scotty Thurman, 1995
6.	106	Pat Bradley, 1996
7.	102	Jannero Pargo, 2001
8.	101	Scotty Thurman, 1993

#### SEC Career

1.	429	Pat Bradley, 1996-99
2.	303	Scotty Thurman, 1993-95
3.	223	Brandon Dean, 1999-02
4.	221	Jannero Pargo, 2001-02
5.	191	Tarik Wallace, 1997-98

#### **THREE-POINT FIELD GOAL PERCENTAGE**

#### Game (Minimum 4 Attempts)

1.	1.000	Brandon Dean vs. Northwestern (La.)
		St. (12/20/00), 2001

1.000	Chris Walker vs. Mississippi St.
	(4-4), 2000
1.000	Chris Walker vs. Texas-Arlington
	(4-4), 2000
1.000	Jason Gilbert vs. Providence
	(4-4), 1999
1.000	Dwight Stewart vs. Georgetown
	(4-4), 1994
1.000	Arlyn Bowers vs. SMU (4-4), 1989
1.000	Lee Mayberry vs. Rice (4-4), 1989

#### Season (Minimum 33 Attempts)

1.	.504	Lee Mayberry (65-129), 1990
2.	.490	Corey Beck (24-49), 1995
3.	.489	Arlyn Bowers (23-47), 1989
4.	.485	Mike Ratliff (16-33), 1987
5.	.477	Arlyn Bowers (41-86), 1991

#### Career (Minimum 300 Attempts)

1.	.432	Scotty Thurman (267-618), 1993-9
2.	.425	Jannero Pargo (168-395), 2001-02
3.	.424	Lee Mayberry (218-514), 1989-92
4.	.401	Al Dillard (138-344), 1994-95
5.	.400	Pat Bradley (366-915), 1996-99
6.	.384	Todd Day (226-588), 1989-92

#### SEC Game (Minimum 5 Attempts)

1.	.875	Jannero Pargo (7-8) vs. Florida (1/26/02)
2.	.800	Jannero Pargo (4-5) vs. Alabama (1/20/01)
	.800	Tarik Wallace (8-10) vs. Auburn, 1998
	.800	Scotty Thurman (4-5) vs. Kentucky, 1995
	.800	Al Dillard (4-5) vs. Vanderbilt, 1995
6.	.777	Todd Day (7-9) vs. Auburn, 1992

#### SEC Season (Minimum 50 Attempts)

1.	.465	Al Dillard (33-71), 1995	
2.	.451	Teddy Gipson (23-51), 2000	
3.	.440	Joe Johnson (22-50), 2000	
4.	.439	Scotty Thurman (47-107), 1995	
5.	.437	Jannero Pargo (52-119), 2002	
6.	.436	Lee Mayberry (34-78), 1992	
	.436	Scotty Thurman (44-101), 1993	

#### SEC Career (Minimum 75 Attempts)

1.	.436	Lee Mayberry (34-78), 1992		
2.	.433	Joe Johnson (39-90), 2000-01		
3.	.429	Scotty Thurman (130-303), 1993-95		
4.	.421	Jannero Pargo (93-221), 2001-02		
5.	.408	Todd Day (40-98), 1992		
6.	392	Al Dillard (51-130) 1994-95		

#### **SEASON THREE-POINT FIELD GOAL** PERCENTAGE LEADERS

(Minimum 50 Attempts)

,				
Season	Player	3PTM	3PTA	Pct.
2002-03	Jonathon Modica	31	86	.360
2001-02	Jannero Pargo	95	220	.432
2000-01	Joe Johnson	35	79	.443
1999-00	Joe Johnson	35	79	.443
1999-00	T. J. Cleveland	49	118	.415
1998-99	Chris Walker	33	72	.458
1997-98	Pat Bradley	93	242	.384
1996-97	Pat Bradley	98	230	.426
1995-96	Pat Bradley	82	198	.414
1994-95	Scotty Thurman	102	239	#.427
1993-94	Scotty Thurman	85	198	.429
1992-93	Scotty Thurman	80	181	.442
1991-92	Todd Day	57	133	.428
1990-91	Arlyn Bowers	41	86	.477
1989-90	Lee Mayberry	65	129	.504
1988-89	Lee Mayberry	33	74	.446
1987-88	Ron Huery	27	69	.391
1986-87	Philip McKellar	31	72	.431
# Led the S	SEC			

#### **CAREER THREE-POINT GOALS LEADERS**







**Scotty Thurman** 267, 1993-95







1 ( )



#### **FIELD GOALS MADE**

	Game	
1.	20	Dean Tolson vs. Texas A&M, 1974
2.	17	Martin Terry vs. So. Illinois, 1972
3.	16	Todd Day vs. LSU, 1992
	16	Dean Tolson vs. Indiana St., 1974
	16	Martin Terry vs. SMU, 1973
	16	Vernon Murphy vs. Missouri-
		St. Louis, 1971

Sea:	son	
1.	294	Joe Kleine, 1985
2.	283	Corliss Williamson, 1995
3.	277	Todd Day, 1991
4.	273	Corliss Williamson, 1994
5.	264	Martin Terry, 1973
6.	258	Ron Brewer, 1978
7.	254	Oliver Miller, 1991
8.	253	Marvin Delph, 1978
9.	245	Marvin Delph, 1977
10.	237	Todd Day, 1990
11.	224	Sidney Moncrief, 1979
12.	213	Martin Terry, 1972
13.	209	Joe Kleine, 1984
	209	Sidney Moncrief, 1978
15.	206	Scotty Thurman, 1995

Scotty Thurman, 1993

Scott Hastings, 1982

Dean Tolson, 1974

Todd Day, 1988-92

Marvin Delph, 1974-78

19.	201	Scotty Thurman, 1994
20.	199	Ron Brewer, 1977

#### Career

**16.** 204

204

204

835

762

3.	739	Sidney Moncrief, 1975-79
4.	723	Lee Mayberry, 1988-91
5.	680	Oliver Miller, 1988-91
6.	668	Joe Kleine, 1982-85
7.	665	Scott Hastings, 1978-82
8.	657	Corliss Williamson, 1993-95
9.	611	Scotty Thurman, 1993-95
10.	587	Ron Brewer, 1975-78
11.	576	Pat Bradley, 1996-99
12.	551	Dean Tolson, 1972-74
13.	534	Ron Huery, 1986-91
14.	527	Derek Hood, 1996-99
15.	497	Kareem Reid, 1996-99

CI	=_	Ga	ma	

1.	16	Todd Day vs. LSU, 1992
2.	14	Todd Day vs. Alabama, 1992
3.	12	Six times (last by Pat Bradley vs.
		South Carolina, 1998)

#### SEC Season

Ι.	129	Coriiss Williamson, 1994
2.	128	Todd Day, 1992
3.	119	Corliss Williamson, 1995
4.	103	Scotty Thurman, 1994
5.	102	Scotty Thurman, 1993

#### SEC Career

1.		Corliss Williamson, 1993-95
2.	300	Scotty Thurman, 1993-95
3.	269	Pat Bradley, 1996-99
4.	251	Derek Hood, 1996-99
5.	227	Kareem Reid, 1996-99

FIELD GOALS ATTEMPTED			
ne			
30	Dean Tolson vs. TCU, 1972		
29	Martin Terry vs. SMU, 1973		
29	Terry Day vs. Oklahoma, 1957		
28	Pat Bradley vs. North Texas, 1999		
28	Ronnie Garner vs. SMU, 1960		
27	Martin Terry vs. TCU, 1973		
586	Todd Day, 1991		
515	Corliss Williamson, 1995		
508	Martin Terry, 1973		
486	Ron Brewer, 1978		
484	Joe Kleine, 1985		
483	Todd Day, 1990		
460	Marvin Delph, 1977		
454	Martin Terry, 1972		
452	Marvin Delph, 1978		
450	Scotty Thurman, 1995		
	ne 30 29 28 28 27 28 27 586 515 508 486 484 483 460 454 452		

റം	ro	_	,

1.	1,744	Todd Day, 1988-92
2.	1,460	Lee Mayberry, 1988-92
3.	1,440	Marvin Delph, 1974-78
4.	1,412	Pat Bradley, 1996-99
5.	1,318	Scotty Thurman, 1993-95
6.	1,223	Scott Hastings, 1978-82
7.	1,220	Sidney Moncrief, 1975-79
8.	1,216	Kareem Reid, 1996-99
9.	1,156	Ron Huery, 1986-91
10.	1,142	Joe Kleine, 1982-85
11.	1,127	Corliss Williamson, 1993-95
12.	1,069	Oliver Miller, 1988-92
13.	1,069	Dean Tolson, 1972-74
14.	1,038	Ron Brewer, 1975-78

15. 1,034 Derek Hood, 1996-99

#### SEC Game

1.	26	Todd Day vs. LSU, 1992
2.	25	Scotty Thurman vs. Ole Miss, 1993
3.	23	Scotty Thurman vs. Alabama, 1995
	23	Todd Day vs. Vanderbilt, 1992
5.	22	Pat Bradley vs. Kentucky, 1998

#### **SEC Season**

<u>J</u>	SEC Season				
1.	257	Todd Day, 1992			
2.	226	Pat Bradley, 1998			
3.	223	Corliss Williamson, 1995			
4.	221	Scotty Thurman, 1993			
5.	219	Scotty Thurman, 1994			

SEC Caree		
	CEC	C

1.	695	Pat Bradley, 1996-99
2.	645	Scotty Thurman, 1993-95
3.	545	Kareem Reid, 1996-99
4.	540	Corliss Williamson, 1993-95
5.	506	Derek Hood, 1996-99

#### FIELD-GOAL PERCENTAGE

Game (Minimum 8 Attempts)				
1. 1.000 Lee Wilson vs. Montevallo				
		(9-9), 1995		
	1.000	Isaiah Morris vs. Mississippi St.		
		(8-8), 1992		
	1.000	Daryll Saulsberry vs. MacMurray		
		(10-10), 1975		
	1.000	Steve Schall vs. Weber St.		
		(9-9), 1979		
	1.000	Joe Kleine vs. St. Peter's		

Season	(Minimum	60	Attem	ots'	١

(8-8), 1984

1.	*.704	Oliver Miller (254-361), 1991	
2.	.699	Leroy Sutton (79-113), 1983	
3.	.691	Charles Balentine (47-68), 1983	
4.	.687	Sidney Moncrief (90-131), 1976	
5.	.662	Leroy Sutton (100-151), 1984	
* Led the NCAA			

#### Career (Minimum 700 Attempts)

1.	.636	Oliver Miller (680-1,069), 1988-92
2.	.606	Sidney Moncrief (739-1,220), 1975-79
3.	.593	Mario Credit (439-740), 1987-90
4.	.585	Joe Kleine (668-1,142), 1983-85
5.	.583	Corliss Williamson (657-1.127), 1993-95

#### SEC Game (Minimum 9 Attempts)

1.	.889	Corliss Williamson (8-9) vs. LSU,
		1993
2.	.846	Corliss Williamson (11-13) vs.
		LSU, 1994
3.	.833	Corliss Williamson (10-12) vs.
		South Carolina, 1994
4.	.818	Derek Hood (9-11) vs. Auburn,
		1999
5.	.818	Oliver Miller (9-11) vs. Mississippi
		St., 1992

#### SEC Season (Minimum 90 Attempts)

1.	.652	Corliss Williamson (129-198), 1994
2.	.594	Oliver Miller (82-138), 1992
3.	.592	Dwight Stewart (58-98), 1993
4.	.588	Corliss Williamson (70-119), 1993
5.	.560	Sunday Adebayo (51-91), 1996

SE	C Care	er (Minimum 200 Attempts)
1.	.585	Corliss Williamson (626-1,070),
		1993-95
2.	.569	Roger Crawford (124-218), 1993-94
3.	.530	Lee Wilson (166-313), 1994-97
4.	.517	Corey Beck (226-437), 1993-95
5.	.513	Darrell Hawkins (123-240), 1992-93



#### **SEASON FIELD-GOAL PERCENTAGE LEADERS**


(Minimum 100 Attempts)

Season	Player	FGM	FGA	Pct.
2002-03	Dionisio Gomez	91	195	.467
2001-02	Dionisio Gomez	61	116	.526
2000-01	Alonzo Lane	88	171	.515
1999-00	Alonzo Lane	108	193	.560
1998-99	Derek Hood	173	306	#.565
1997-98	Landis Williams	84	139	.604
1996-97	Lee Wilson	84	157	.535
1995-96	Lee Wilson	86	162	.531
1994-95	Corliss Williamson	283	515	.550
1993-94	Corliss Williamson	273	436	.626
1992-93	Corliss Williamson	101	176	.574
1991-92	Oliver Miller	186	309	.602
1990-91	Oliver Miller	254	361	*.704
1989-90	Oliver Miller	152	238	.639
1988-89	Mario Credit	149	246	.606
1987-88	Mario Credit	107	183	.585
1986-87	Mario Credit	77	126	.611
1985-86	Eric Poerschke	56	113	.496
1984-85	Joe Kleine	294	484	.607
1983-84	Leroy Sutton	100	151	.662
1982-83	Leroy Sutton	79	113	.699
1981-82	Tony Brown	109	185	.589
1980-81	Scott Hastings	192	341	.563
1979-80	U.S. Reed	166	298	.557
1978-79	Steve Schall	138	223	.619
1977-78	Sidney Moncrief	209	354	.590
1976-77	Sidney Moncrief	157	242	.649
1975-76	Sidney Moncrief	149	224	.665
1974-75	Kent Allison	172	282	.610
1973-74	Dean Tolson	204	373	.547
1972-73	Martin Terry	264	508	.520
1971-72	Doug Campbell	73	142	.514
1970-71	Donnie Watts	149	290	.514
1969-70	Ricky Tanneberger	75	161	.460
1968-69	Ricky Tanneberger	94	200	.470
1967-68	James Eldridge	155	305	.508
1966-67	Tommy Rowland	148	300	.483
1965-66	J.D. McConnell	120	259	.463
1964-65	John Talkington	107	220	.486
1963-64	Warren Vogel	111	242	.459
	Ricky Sugg	85	185	.459
1962-63	Jim Magness	87	183	.475
1961-62	Jim Wilson	74	163	.454
1960-61	Ronnie Garner	102	212	.482
1959-60	Jerry Carlton	100	231	.433
1958-59	Clyde Rhoden	131	314	.417
1957-58	Jay Carpenter	71	183	.388
1956-57	Fred Grim	107	297	.360
1955-56	Manuel Whitley	135	322	.419
1954-55	Jerald Barnett	88	199	.442
1953-54	Norman Smith	61	155	.393
1952-53	Raymond Shaw	60	151	.398
1951-52	Eugene Lambert Jr.	74	166	.445
1950-51	Billy Hester	71	149	.476
# Led the SEC				
* Led the NCAA	<u> </u>			






**Todd Day** 835, 1989-92



Marvin Delph 762, 1975-78



Sidney Moncrief 739, 1976-79



In 11 non-conference games last year, Jonathon Modica made a team-high 58.8 percent of his shots.





#### **FREE THROWS MADE**

	Game	
1.	22	Martin Terry vs. Texas A&M, 1972
2.	19	Vernon Murphy vs. Missouri
		St. Louis, 1971
3.	18	Tommy Boyer vs. Texas Tech, 1963
4.	17	Corliss Williamson vs. Ole Miss, 1995
	17	Martin Terry vs. Tulane, 1973

Season

1.	212	Sidney Moncrief, 1979
2.	207	Martin Terry, 1973
	207	Martin Terry, 1972
4.	203	Corliss Williamson, 1995
	203	Sidney Moncrief, 1978
6.	185	Joe Kleine, 1985
7.	165	Todd Day, 1991
8.	163	Joe Kleine, 1984
9.	152	Darrell Walker, 1983
10.	149	Corliss Williamson, 1994

#### Career

588

2.	499	Todd Day, 1988-92
3.	449	Scott Hastings, 1978-82
4.	417	Joe Kleine, 1982-85
5.	414	Martin Terry, 1972-73
6.	413	Corliss Williamson, 1993-95
7.	388	Ron Huery, 1986-91
8.	361	Kareem Reid, 1996-99
9.	333	Darrell Walker, 1980-83
10.	315	Tommy Boyer, 1961-63
11.	309	Oliver Miller, 1988-92
12.	308	U.S. Reed, 1977-81
13.	300	Jerry Carlton, 1960-62

Sidney Moncrief, 1975-79

#### **SEC Game**

**14.** 280

**15.** 276

**1.** 17

		1995
2.	13	Corliss Williamson vs. Mississippi
		St., 1994
	13	Corliss Williamson vs LSU, 1995
4.	12	Lee Mayberry vs. Kentucky, 1992
	12	Todd Day vs. LSU, 1992
	12	Corey Beck vs. Alabama, 1994

Corey Beck, 1993-95

Lee Mayberry, 1988-92

Corliss Williamson vs. Ole Miss,

#### SEC Season

1.	109	Corliss Williamson, 1995
2.	75	Corliss Williamson, 1994
3.	72	Todd Day, 1992
4.	56	Kareem Reid, 1996
5.	54	Lee Mayberry, 1992

#### **SEC Career**

1.	229	Corliss Williamson, 1993-99
2.	157	Kareem Reid, 1996-99
3.	137	Pat Bradley, 1996-99
4.	126	Corey Beck, 1993-95
5	109	Clint McDaniel 1992-95

#### **FREE THROWS ATTEMPTED**

Ga	me	
1.	24	Martin Terry vs. Texas A&M, 1972
2.	23	Vernon Murphy vs. Oklahoma, 1971
3.	22	Corliss Williamson vs. Ole Miss, 1995
	22	Lawrence Stolzer vs. Ft. Chaffee, 1957
5.	21	Martin Terry vs. Tulane, 1973
Sea	ason	
1.	304	Corliss Williamson, 1995
2.	261	Martin Terry, 1972
_	0	1 1/1 : 4005

2.	261	Martin Terry, 1972
3.	257	Joe Kleine, 1985
4.	256	Sidney Moncrief, 1978
5.	248	Sidney Moncrief, 1979
6.	242	Martin Terry, 1973
7.	238	Darrell Walker, 1983
8.	221	Todd Day, 1991
9.	213	Corliss Williamson, 1994
10.	211	Joe Kleine, 1984

Car	eer	
1.	752	Sidney Moncrief, 1975-79
2.	668	Todd Day, 1988-92
3.	615	Corliss Williamson, 1993-95
4.	600	Scott Hastings, 1978-82
5.	577	Joe Kleine, 1982-85
6.	524	Darrell Walker, 1980-83
7.	503	Martin Terry, 1972-73
8.	502	Kareem Reid, 1996-99
9.	494	Ron Huery, 1986-91
10.	478	Oliver Miller, 1988-92
11.	419	U.S. Reed, 1977-81
12.	418	Corey Beck, 1993-95
13.	412	Dean Tolson, 1972-74

SE	SEC Game			
1.	22	Corliss Williamson vs Ole		
		1995		

2.	18	Corliss Williamson vs. Kentucky,
		1994
2	17	Carlies Williamson vs. LSII 100

Clyde Rhoden, 1959-61

Miss,

4.	16	Corey Beck vs. Alabama, 1994
5.	15	Corliss Williamson vs Mississippi St., 1994

#### Todd Day vs. LSU, 1992 15

#### SEC Season

**14.** 401

SE	SEC Season				
1.	158	Corliss Williamson, 1995			
2.	98	Corliss Williamson, 1994			
3.	94	Todd Day, 1992			
4.	83	Corey Beck, 1994			
5.	75	Kareem Reid, 1996			

#### SEC Career

3E	SEC Career			
1.	323	Corliss Williamson, 1993-95		
2.	210	Kareem Reid, 1996-99		
3.	192	Corey Beck, 1993-95		
4.	163	Pat Bradley, 1996-99		
5.	150	Derek Hood, 1996-99		

#### **FREE-THROW PERCENTAGE**

Gar	ne (Mini	mum 11	Attemp	ots)
1.	1.000	Tommy I	Bover v	vs. Te

•	Tommy Boyer vs. Texas Tech
	(18-18), 1963
1.000	Kareem Reid vs. Memphis
	(14-14), 1999
1.000	Scott Hastings vs. Rice
	(14-14), 1982
1.000	Ron Huery vs. California
	(12-12), 1986
1.000	Sidney Moncrief vs. Houston
	(11-11), 1979
1.000	Ron Brewer vs. TCU
	(11-11), 1978

_			
Season	(Minimum	20	Attempts)

1.	.952	Charles Tatum (20-21), 2001
2.	.939	Rickey Medlock (62-66), 1975
3.	.933	Tommy Boyer (125-134), 1962
4.	.916	Rickey Medlock (87-95), 1974
5.	.915	Robert Birden (65-71), 1975
6.	.914	Darrell Hawkins (74-81), 1992

#### Career (Minimum 150 Attempts)

١.	.904	Rickey Mediock (178-197), 1973-75
2.	.892	Tommy Boyer (315-353), 1961-63
3.	.858	Pat Bradley (247-288), 1996-99
4.	.843	Jerry Carlton (300-356), 1960-62
5.	.840	Darrell Hawkins (194-231), 1989-93

SEC	Game	(Minimum 8 Attempts)
1.	1.000	Robert Shepherd (10-10) vs.
		Kentucky, 1993
	1.000	Ali Thompson (9-9) vs. Mississippi
		St., 1997
	1.000	Jannero Pargo (8-8) at Alabama
		(1/30/02)
	1.000	Jannero Pargo (8-8) vs. Florida
		(1/26/02)
	1.000	Kareem Reid (8-8) vs. South
		Carolina, 1998

1.000	Pat Bradley (8-8) vs. Kentucky,
	1996
1.000	Scotty Thurman (8-8) vs.

	,
	Kentucky, 1995
1.000	Scotty Thurman (8-8) vs.
	Al-I 4000

	Alabama, 1993
1.000	Isaiah Morris (8-8) vs. Mississippi
	St., 1992

#### SEC Season (Minimum 30 Attempts)

1.	.941	Pat Bradley (32-34), 1997	
	.941	Darrell Hawkins (32-34), 1992	
3.	.881	Jannero Pargo (37-42), 2002	
4.	.867	Pat Bradley (39-45), 1998	
5.	.864	Robert Shepherd (38-44), 1993	

JEU	Career	(Millimum 60 Attempts)
	.885	Darrell Hawkins (77-87), 1992-93
2.	.863	Jannero Pargo (63-73), 2001-02
3.	.840	Pat Bradley (137-163), 1996-99
4.	.797	Robert Shepherd (51-64), 1992-93
5.	.783	Lee Mayberry (54-69), 1992







**SEASON FREE-THROW PERCENTAGE LEADERS** 

(Minimum 45 Attempts)

Season	Player	FTM	FTA	Pct.
2002-03	Kendrick Davis	53	67	.791
2001-02	Jannero Pargo	57	73	.781
2000-01	Jannero Pargo	43	49	.878
1999-00	Joe Johnson	60	79	.759
1998-99	Pat Bradley	71	86	.826
1997-98	Pat Bradley	74	82	.902
1996-97	Pat Bradley	63	69	.913
1995-96	Pat Bradley	39	51	.765
1994-95	Scotty Thurman	57	73	.781
1993-94	Clint McDaniel	52	69	.754
1992-93	Darrell Hawkins	96	116	.828
1991-92	Darrell Hawkins	74	81	.914
1990-91	Ron Huery	126	150	.840
1989-90	Arlyn Bowers	54	68	.794
1988-89	Lenzie Howell	134	176	.761
1987-88	Allie Freeman	47	55	.855
1986-87	Philip McKellar	51	59	.864
1985-86	Mike Ratliff	94	126	.746
1984-85	William Mills	43	59	.729
1983-84	Joe Kleine	163	211	.773
1982-83	Ricky Norton	36	46	.783
1981-82	Tony Brown	52	68	.765
1980-81	U.S. Reed	106	140	.757
1979-80	U.S. Reed	74	93	.796
1978-79	Sidney Moncrief	212	248	.855
1977-78	Marvin Delph	82	94	.872
1976-77	Jim Counce	35	45	.778
1975-76	Marvin Delph	48	58	.828
1974-75	Rickey Medlock	62	66	.939
1973-74	Rickey Medlock	87	95	*.916
1972-73	Martin Terry	207	242	.855
1971-72	Vernon Murphy	98	119	.824
1970-71	Donnie Watts	62	76	.816
1969-70	James Eldridge	58	81	.716
1968-69	Robert McKenzie	68	84	.810
1967-68	Robert McKenzie	109	132	.826
1966-67	David Self	40	51	.784
1965-66	J.D. McConnell	37	46	.804
1964-65	Steve Rousseau	88	12	.786
1963-64	Ricky Sugg	39	47	.830
1962-63	Tommy Boyer	147	161	*.913
1961-62	Tommy Boyer	125	134	*.933
1960-61	Jerry Carlton	101	117	.863
1959-60	Ronnie Garner	89	112	.794
1958-59	Jay Carpenter	70	96	.729
1957-58	Fred Grim	86	102	.843
1956-57	Larry Grisham	89	113	.788
1955-56	Jerald Barnett	69	93	.742
1954-55	Jerald Barnett	71	95	.747
1953-54	Raymond Shaw	49	69	.710
1952-53	Walter Kearns	46	54	.852
1951-52	Eugene Lambert Jr.	57	86	.663
1950-51	D.L. Miller	57	76	.750
1949-50	Jim Cathcart	63	108	.583
* Led the NCAA				



Kendrick Davis led the team with a .791 percentage last year and was even better in SEC play, hitting 80.8 percent.




In Arkansas' wins last year, Michael Jones made 75 percent of his free throws (9-12).

#### **CAREER FREE THROW LEADERS**



Sidney Moncrief 588, 1976-79



**Todd Day** 499, 1989-92



Scott Hastings 449, 1979-82





#### REBOUNDING

	Game	
1.	23	Nick Davis vs. Jackson State, 1997
2.	22	Dean Tolson vs. Texas, 1973
	22	Dean Tolson vs. Rice, 1973
	22	Dean Tolson vs. TCU, 1972
5.	21	Three times, last by Tolson vs. Rice, 1973

1.	349	Derek Hood, 1999
2.	322	Nick Davis, 1998
3.	310	Dean Tolson, 1973
4.	294	Oliver Miller, 1991
	294	Joe Kleine, 1985
6.	293	Corliss Williamson, 1995
	293	Joe Kleine, 1984
8.	289	Sidney Moncrief, 1979
9.	278	Sidney Moncrief, 1978
	278	Dean Tolson, 1974
11.	262	Corliss Williamson, 1994
12.	261	Oliver Miller, 1992
13.	257	Derek Hood, 1997
	257	Dean Tolson, 1972

15.	240	Andrew Lang, 1987
16.	235	Sidney Moncrief, 1977
17.	233	Ronnie Garner, 1960
	233	Manuel Whitley, 1956
19.	230	Vernon Murphy, 1971
	230	Ronnie Garner, 1960

#### Career

RECORDS // REBOUNDING

2.	1,002	Derek Hood, 1996-99
3.	886	Oliver Miller, 1988-92
4.	845	Dean Tolson, 1972-74
5.	806	Joe Kleine, 1982-85
6.	693	Andrew Lang, 1985-88
7.	680	Scott Hastings, 1978-82
8.	673	Todd Day, 1988-92
9.	647	Corliss Williamson, 1993-95
10.	609	Marvin Delph, 1974-78
11.	523	Nick Davis, 1996-98
12.	516	James Eldridge, 1968-70
13.	488	Terry Day, 1955-57

1,015 Sidney Moncrief, 1975-79

#### **14.** 484 **SEC Game**

16

1.	17	Dionisio Gomez vs. Georgia, 1/18/03
	17	Derek Hood vs. Mississippi St., 1999
	17	Nick Davis vs. Alabama, 1998
	17	Nick Davis vs. Auburn, 1998
5.	16	Nick Davis vs. Georgia, 1996
	16	Corliss Williamson vs. Kentucky,
		1994

Todd Day vs. Tennessee, 1992

Dennis White, 1972-74

#### **SEC Season**

1.	152	Derek Hood, 1999	
2.	148	Nick Davis, 1998	
3.	125	Corliss Williamson, 1994	
4.	110	Todd Day, 1992	
5.	109	Corliss Williamson, 1995	
SEC Career			

1.	468	Derek Hood, 1996-99
2.	297	Corliss Williamson, 1993-95
3.	247	Nick Davis, 1996-98
4.	227	Scotty Thurman, 1993-95
5.	225	Dionisio Gomez, 2000-03
6.	181	Joe Johnson, 2000-01
7.	167	Dwight Stewart, 1993-95

#### **REBOUNDING AVERAGE**

S	ea	S	o	r
_	vu		•	•

30	asun	
1.	13.2	Dean Tolson, 1974
2.	12.4	(278 in 21 games) Dean Tolson, 1973
		(310 in 25 games)
3.	#10.3	Derek Hood, 1999
4	9.9	(349 in 34 games) Dean Tolson, 1972
٦.	3.3	(257 in 26 games)
5.	#9.8	Nick Davis, 1998
		(322 in 33 games)

#### # Led the SEC

#### Career

Cal	Career					
1.	11.0	Dean Tolson, 1972-74				
		(845 in 77 games)				
2.	8.3	Sidney Moncrief, 1975-79				
		(1,015 in 122 games)				
	8.3	Vernon Murphy, 1970-71				
		(282 in 34 games)				
4.	8.2	Kent Allison, 1975				
		(213 in 26 games)				
5.	7.7	Manuel Whitley, 1953-56				
		(374 in 45 games)				

#### SEC Season

1.	9.5	Derek Hood (152 in 16 games),
		1999
2.	9.3	Nick Davis (148 in 16 games), 1998
3.	7.8	Corliss Williamson (125 in 16
		games), 1994
4.	6.9	Todd Day (110 in 16 games), 1992
5.	6.8	Corliss Williamson (109 in 16
		games), 1995

SEC Career							
1.	7.3	Derek Hood (468 in 64 games), 1996-99					
2.	6.9	Todd Day (110 in 16 games), 1992					
3.	6.6	Corliss Williamson (297 in 44 games), 1993-95					
4.	6.5	Oliver Miller (104 in 16 games), 1992					
5.	6.0	Joe Johnson (181 in 30 games), 2000-01					
6.	5.8	Roosevelt Wallace (93 in 16					

games), 1992

#### **ARKANSAS' 18-REBOUND EFFORTS**

Player	Reb.	Opponent	<u>Year</u>
Nick Davis	23	Jackson St.	1997
Dean Tolson	22	Texas	1973
Dean Tolson	22	Rice	1973
Dean Tolson	22	TCU	1972
Dean Tolson	21	Southern Illinois	1973
Dean Tolson	21	Rice	1973
Doug Campbell	21	Rockhurst	1972
Dean Tolson	20	Rice	1974
John Talkington	20	Texas	1966
Dean Tolson	19	Baylor	1974
Dean Tolson	19	Texas	1974
Dean Tolson	19	TCU	1974
Dean Tolson	19	Rice	1972
Sidney Moncrief	18	Oklahoma	1979
Dean Tolson	18	TCU	1974
Jay Carpenter	18	Wichita St.	1957



Rashard Sullivan was Arkansas' leading rebounder over the last six games last year, averaging 6.8 per outing.




### **SEASON REBOUNDING LEADERS**

2002-03         Dionisio Gomez         28         186           2001-02         Dionisio Gomez         28         139	6.6 5.0 6.4
	6 /
2000-01 Joe Johnson 30 193	0.4
1999-00 Joe Johnson 23 132	5.7
1998-99 Derek Hood 34 349	<sup>‡</sup> 10.3
1997-98 Nick Davis 33 322	#9.8
1996-97 Derek Hood 32 257	#8.0
1995-96 Derek Hood 33 200	6.1
1994-95 Corliss Williamson 39 293	7.5
1993-94 Corliss Williamson 34 262	7.7
1992-93 Darrell Hawkins 31 140	4.5
1991-92 Oliver Miller 34 261	7.7
1990-91 Oliver Miller 38 294	7.7
1989-90 Oliver Miller 35 219	6.3
1988-89 Lenzie Howell 32 224	7.0
1987-88 Andrew Lang 30 218	7.3
1986-87 Andrew Lang 32 240	7.5
1985-86 Andrew Lang 26 168	6.5
1984-85 Joe Kleine 35 294	8.4
1983-84 Joe Kleine 32 293	9.2
1982-83 Joe Kleine 30 219	7.3
1981-82 Scott Hastings 29 175	6.0
1980-81 Scott Hastings 32 173	5.4
1979-80 Scott Hastings 29 194	6.7
1978-79 Sidney Moncrief 30 289	9.6
1977-78 Sidney Moncrief 36 278	7.7
1976-77 Sidney Moncrief 28 235	8.4
1975-76 Sidney Moncrief 28 213	7.6
1974-75 Kent Állison 26 213	8.2
1973-74 Dean Tolson 21 278	13.2
1972-73 Dean Tolson 25 310	12.4
1971-72 Dean Tolson 26 257	9.9
1970-71 Vernon Murphy 26 230	8.8
1969-70 Robert McKenzie 24 181	7.5
1968-69 James Eldridge 24 169	7.0
1967-68 Gary Stephens 24 182	7.6
1966-67 Tommy Rowland 23 206	9.0
1965-66 John Talkington 23 196	8.5
J. D. McConnell 23 196	8.5
1964-65 J. D. McConnell 22 153	7.0
1963-64 Jim Magness 23 129	5.6
1962-63 Jim Wilson 24 181	7.5
1961-62 Jim Wilson 24 158	6.6
1960-61 Ronnie Garner 23 180	7.8
1959-60 Ronnie Garner 24 230	9.6
1958-59 Jay Carpenter 24 211	8.8
1957-58 Harry Thompson 24 204	8.5
1956-57 Terry Day 24 216	9.0
1955-56 Manuel Whitley 24 233	9.7
1954-55 Pete Butler 24 173	7.2
1953-54 Raymond Shaw 23 138	6.0
1952-53 Walter Kearns 21 143	6.8
# Led the SEC	







Sidney Moncrief 1,015, 1976-79



**Derek Hood** 1,002, 1996-99



Oliver Miller 886, 1989-92



Junior Michael Jones is one of three current Razorbacks with a doublefigure rebounding game to his credit. Jonathon Modica had 13 boards against Jackson State and Rashard Sullivan had 10 at Auburn last year, and Jones had 10 at Alabama in 2002.



Dean Tolson averaged double figures in rebounds in 1974 (13.2) and 1973 (12.4), and just missed in 1972 (9.9).



### STEALS

	Game	
1.	9	Robert Shepherd vs. Arizona, 1994
2.	8	Clint McDaniel vs. Florida A&M, 1994
	8	Darrell Hawkins vs. Holy Cross, 1993
	8	Keith Wilson vs. Rice, 1989
	8	Alvin Robertson vs. Virginia, 1984
	8	Alvin Robertson vs. Purdue, 1983
	8	Todd Day vs. Texas A&M, 1991

Season
--------

1. #102 Clint McDaniel, 1995

### # SEC Record

### Career

RECORDS // STEALS

1.	291	Lee Mayberry, 1988-92
2.	271	Todd Day, 1988-92
3.	251	Kareem Reid, 1996-99
4.	230	Darrell Walker, 1980-83
5.	226	Clint McDaniel, 1992-95
6.	217	Alvin Robertson, 1981-84
7.	207	Ron Huery, 1986-91
8.	188	Keith Wilson, 1986-88
9.	182	Corey Beck, 1993-95
10.	171	Ron Brewer, 1975-78

### SEC Game

1.	7	Todd Day vs. Vanderbilt, 1992
2.	6	Clint McDaniel vs. Ole Miss, 1995
	6	Clint McDaniel vs. Ole Miss, 1994
	6	Todd Day vs. LSU, 1992
	6	Lee Mayberry vs. Vanderbilt, 1992

### SEC Season

1.	45	Robert Shepherd, 199
2.	43	Todd Day, 1992
3.	36	Lee Mayberry, 1992
	36	Clint McDaniel, 1995
5.	35	Corey Beck, 1994

### SEC Career


1.	121	Kareem Reid, 1996-99
2.	87	Clint McDaniel, 1992-95
3.	75	Corey Beck, 1993-95
4.	72	Pat Bradley, 1996-99
5.	71	Robert Shepherd, 1992-93

### **SEASON STEALS LEADERS**


Season	Player	Games	Steals	Avg.
2002-03	Eric Ferguson	28	52	1.86
2001-02	T.J. Cleveland	29	56	1.93
2000-01	T. J. Cleveland	31	61	1.97
1999-00	T. J. Cleveland	26	70	2.70
1998-99	Kareem Reid	34	57	1.68
1997-98	Kareem Reid	32	61	1.91
1996-97	Kareem Reid	32	68	2.13
1995-96	Kareem Reid	33	65	1.97
1994-95	Clint McDaniel	37	102	2.76
1993-94	Corey Beck	34	68	2.00
1992-93	Robert Shephero	31	87	#2.81
1991-92	Lee Mayberry	34	75	2.21
1990-91	Lee Mayberry	38	100	2.63
1989-90	Todd Day	35	82	2.34
1988-89	Keith Wilson	32	97	3.03
1987-88	Tim Scott	30	52	1.73
1986-87	Ron Huery	33	59	1.79
1985-86	Byron Irvin	28	31	1.11
1984-85	Charles Balentine	e 35	45	1.29
1983-84	Alvin Robertson	32	92	2.88
1982-83	Alvin Robertson	າ 28	88	3.14
1981-82	Darrell Walker	29	67	2.31
1980-81	Darrell Walker	31	79	2.55
1979-80	U.S. Reed	29	36	1.24
1978-79	Sidney Moncrief	30	44	1.47
1977-78	Ron Brewer	36	77	2.14
# Led the SEC				



Charles Tatum has had four steals in a game three times in his career.



Clint McDaniel holds the single-season steals record with 102 in 1995.




Eric Ferguson ranked fourth in the SEC last year with 1.86 steals per game.


### **CAREER STEALS LEADERS**



Lee Mayberry 291, 1989-92



Todd Day 271, 1989-92



Kareem Reid 251, 1996-99



### **ASSISTS**

Gar	ne	
1.	15	Kareem Reid vs Jackson St., 1996
2.	14	Kareem Reid vs. Troy St., 1996
	14	Kareem Reid vs. LSU, 1996
4.	13	Lee Mayberry vs Texas A&M, 1991
5.	12	Kareem Reid vs Florida, 1996
Sea	son	
1.	219	Kareem Reid, 1996
2.	209	Lee Mayberry, 1991
3.	207	Corey Beck, 1995
4.	202	Lee Mayberry, 1992
5.	191	Alvin Robertson, 1984
6.	183	Lee Mayberry, 1990
7.	182	Kareem Reid, 1997
8.	181	Kareem Reid, 1999
9.	169	Corey Beck, 1994
10.	166	Kareem Reid, 1998
Car	eer	
1.	748	Kareem Reid, 1996-99
2.	729	Lee Mayberry, 1988-92

9.	296
10	254

483

351

319

303

302

3.

4.

5. 341

6.

7.

8.

SE	C Game	1
1.	14	Kareem Reid vs. LSU, 1996
2.	12	Kareem Reid vs. Florida, 1995
	12	Oliver Miller vs. LSU, 1992
4.	10	Five times (last by Kareem Reid
		vs Auburn 1999)

Corey Beck, 1993-95

Ron Huery, 1986-91

Todd Day, 1988-92

Keith Wilson, 1986-89

Darrell Walker, 1980-83 Oliver Miller, 1988-92

Scotty Thurman, 1993-95

Alvin Robertson, 1981-84

### SEC Season

1.	107	Kareem Reid, 1996
2.	93	Lee Mayberry, 1992
3.	87	Corey Beck, 1994
4.	84	Clint McDaniel, 1995
5.	75	Kareem Reid, 1997
	75	Kareem Reid, 1998

### SEC Career

1.	326	Kareem Reid, 1996-99
2.	231	Corey Beck, 1993-95
3.	107	Scotty Thurman, 1993-95
4.	98	Clint McDaniel, 1992-95
5.	93	Lee Mayberry, 1992

### **SEASON ASSISTS LEADERS**

Season	Player	Games	Assists	Avg.
2002-03	Eric Ferguson	28	91	3.25
2001-02	Jannero Pargo	29	96	3.31
2000-01	T. J. Cleveland	31	83	2.68
1999-00	T. J. Cleveland	26	76	2.92
1998-99	Kareem Reid	34	181	5.32
1997-98	Kareem Reid	32	166	5.18
1996-97	Kareem Reid	32	183	#5.72
1995-96	Kareem Reid	33	219	6.64
1994-95	Corey Beck	39	207	5.31
1993-94	Corey Beck	34	169	4.97
1992-93	Corey Beck	30	107	3.57
1991-92	Lee Mayberry	34	202	5.94
1990-91	Lee Mayberry	38	209	5.50
1989-90	Lee Mayberry	35	183	5.23
1988-89	Keith Wilson	32	138	4.31
1987-88	Keith Wilson	28	80	2.86
1986-87	Ron Huery	33	89	2.70
1985-86	Scott Rose	24	60	2.50
1984-85	William Mills	32	143	4.47
1983-84	Alvin Robertson	32	191	5.97
1982-83	Alvin Robertson	28	101	3.61
1981-82	Darrell Walker	29	101	3.48
1980-81	Darrell Walker	31	103	3.32
1979-80	Alan Zahn	29	74	2.55
1978-79	Sidney Moncriet	f 30	80	2.67
1977-78	Jim Counce	36	119	3.31
# Led the	SEC			



In conference play only, Eric Ferguson was 10th in the SEC with 3.0




Kendrick Davis led the team in assists five times last year.




Alvin Robertson led the Razorbacks in assists in 1983 and '84, and ranks fifth on the career chart with 341.


### **CAREER ASSISTS LEADERS**



Kareem Reid 748, 1996-99



Lee Mayberry 729, 1989-92



Corey Beck 483, 1993-95





### **BLOCKED SHOTS**

5		122 011010
	Game	
1.	10	Oliver Miller vs. Texas, 1990
2.	9	Oliver Miller vs. Louisiana Tech, 1991
	9	Oliver Miller vs. South Alabama, 1991
4.	8	Andrew Lang vs. Texas Tech, 1987
	8	Andrew Lang vs. Rice, 1987
6.	7	Nick Davis vs. Alabama St., 1998
	7	Nick Davis vs. Mississippi St., 1998
	7	Oliver Miller vs. Rice, 1990
Se	ason	
1.	112	Oliver Miller, 1991
2.	88	Oliver Miller, 1992
3.	85	Oliver Miller, 1990
	85	Andrew Lang, 1987
5.	80	Nick Davis, 1998

### Career

1.	345	Oliver Miller, 1988-92
2.	252	Andrew Lang, 1985-88
3.	130	Nick Davis, 1996-98
4.	103	Derek Hood, 1996-99
5.	102	Todd Day, 1988-92
6.	97	Lee Wilson, 1994-97
7.	94	Corliss Williamson, 1993-95

### **SEC Game** 9

RECORDS // BLOCKED SHOTS

1.	9	Nick Davis, vs. Mississippi St., 1998
2.	6	Nick Davis vs. Tennessee, 1998
	6	Nick Davis vs. Tennessee, 1998
4.	5	Larry Satchell vs. Auburn, 2001
	5	Alonzo Lane vs. Alabama, 2000
	5	Nick Davis vs. Auburn, 1997
	5	Corliss Williamson vs. LSU, 1993
	5	Oliver Miller vs. Ole Miss, 1992
	5	Oliver Miller vs. Tennessee, 1992

### **SEC Season**

1.	44	Nick Davis, 1998
2.	40	Oliver Miller, 1992
3.	30	Larry Satchell, 2001
4.	28	Chris Jefferies, 1999
5.	24	Larry Satchell, 2003
6.	18	Corliss Williamson, 1993
7.	18	Lee Wilson, 1996

### SEC Career


74	Larry Satchell, 2000-03
65	Nick Davis, 1996-98
45	Corliss Williamson, 1993-95
43	Derek Hood, 1996-99
40	Oliver Miller, 1992
37	Alonzo Lane, 2000-03
35	Lee Wilson, 1994-97
	65 45 43 40 37

### **SEASON BLOCKED SHOTS LEADERS**

Season	Player	Games	<b>Blocks</b>	Avg.
2002-03	Larry Satchell	24	29	1.21
2001-02	Larry Satchell	26	20	0.78
2000-01	Larry Satchell	31	45	1.50
1999-00	Alonzo Lane	34	34	1.00
1998-99	Chris Jefferies	34	46	1.35
1997-98	Nick Davis	33	80	2.42
1996-97	Nick Davis	27	31	1.15
1995-96	Lee Wilson	33	32	0.97
1994-95	Corliss Williamso	n 39	33	0.85
1993-94	Corliss Williamso	n 34	39	1.15
1992-93	Corliss Williamso	n 18	22	1.22
1991-92	Oliver Miller	34	88	2.59
1990-91	Oliver Miller	38	112	2.95
1989-90	Oliver Miller	35	85	2.43
1988-89	Oliver Miller	30	60	2.00
1987-88	Andrew Lang	30	79	2.63
1986-87	Andrew Lang	32	85	2.66
1985-86	Andrew Lang	26	65	2.50
1984-85	Andrew Lang	33	23	0.70
1983-84	Joe Kleine	32	21	0.66
1982-83	Darrell Walker	30	11	0.37
1981-82	Scott Hastings	29	23	0.79
1980-81	Darrell Walker	31	28	0.90
1979-80	Scott Hastings	29	17	0.59
1978-79	U.S. Reed	30	19	0.63
	Steve Schall	30	19	0.63
1977-78	Steve Schall	36	47	1.31



Michael Jones had a career-high two blocked shots last year against Troy State.



Rashard Sullivan is the top returning shot blocker for Arkansas with 14 rejections in 2003.



Oliver Miller holds the top three single-game blocked shot efforts for the Razorbacks with 10 against Texas in 1990 and nine in a pair of games in 1991.

### **CAREER BLOCKED SHOTS LEADERS**



Oliver Miller 345, 1989-92



**Andrew Lang** 252, 1985-88



**Nick Davis** 130, 1996-98



### **ALL-TIME TEAM RECORDS**

Most Points

166 vs. U.S. International, 12/9/89 Game:

Season: \*3,783, 1991

SEC Game: 117 vs. Auburn, 1/15/94

SEC Season: 1.468. 1992

**Best Scoring Average** 

99.6, 1991 Season: SEC Season: 91.8, 1992

**Most Field Goals** 

Game: 101 vs. U.S. International, 12/9/89 1,414, 1991 Season:

88 vs. Mississippi St., 2/20/93 SFC Game:

SEC Season: 1,075, 1992

Most Field Goals Attempted Game:

101 vs. U.S. International,

12/9/89 Season: 2,820, 1991

SEC Game: 88 vs. Mississippi St., 2/20/93

SEC Season: 1,075, 1992

**Best Field-Goal Percentage** 

.794 vs. Texas Tech (27-34), 2/20/79 Game: Season: \*.546, 1978 (1,060-1,943) .621 vs. Mississippi St. (41-66), SEC Game:

2/20/93

.497, 1993 (521-1,049) SEC Season:

Most Three-Point Field Goals

21 vs. Troy St., 12/10/96 Game:

Season: \*\*361, 1995

SEC Game: 17 vs. Auburn, 1/15/95; vs. Auburn, 2/21/98

SEC Season: 143, 1995

Most Three-Point Field Goals Attempted

Game: 54 vs. North Texas, 12/30/98

Season: 917, 1995

36 vs. Auburn, 1/15/95; vs. LSU. SEC Game:

1/27/99 391, 2002

Best Three-Point Field Goal Percentage

.667 vs. Western Carolina (Min. 8 Game:

Att.) (14-21), 12/7/98 Season: .395 (210-532), 1993 SEC Game: .625 vs. Auburn (10-16), 1/4/92

.400 (110-275), 1992 SEC Season:

**Most Free Throws** 

SEC Season:

46 vs. TCU, 3/1/55 Game:

Season: 713, 1991

41 vs. Kentucky, 1/25/92 SEC Game:

SEC Season: 300, 1992

Most Free Throws Attempted

65, vs. TCU, 3/1/55 Game:

Season: 975, 1991

SEC Game: 49 vs. Kentucky, 1/25/92

SEC Season: 400, 1992

Best Free-Throw Percentage

Game: 1.000 vs. Texas Tech (12 of 12),

1/8/66; 1.000 vs. Centenary (12-12), 1/9/75; 1,000 vs. S. Carolina

(1-1), 2001

.776, 1962 (502-646) Season: SEC Game: .923 vs. Vanderbilt (12-13),

2/8/97; .923 vs. Tennessee (12-

13), 2/16/93

.750 (300 of 400), 1992 SEC Season:

Most Rebounds

77 vs. Jackson St., 11/22/02 Game:

1,540, 1991 Season:

SEC Game: 61 vs. Ole Miss, 1/18/92

SEC Season: 616, 1994 **Best Rebound Average** 

Season: 52.0, 1974 SEC Season: 38.5. 1994

Steals

Game: 26 vs. La.-Monroe, 11/25/00

Season: \*467, 1991

21 vs. Mississippi St., 1/15/92 SEC Game:

SEC Season: 185, 1992

**Assists** 

47 vs. U.S. International, 12/9/89 Game:

Season: 819 1991

SEC Game: 32 vs. Mississippi St., 2/20/93

SEC Season: 299, 1993

**Blocked Shots** 

18 vs. Missouri, 12/5/95 Game:

Season: 229, 1991

SEC Game: 10 vs. Georgia, 2/15/97, vs.

Alabama, 1/19/00 78 1998

SEC Season:

Personal Fouls

Game: 38 vs. Missouri, 12/3/60

789, 1995 Season:

SEC Game: 33 vs. Ole Miss, 1/9/99

SEC Season: 364, 1993

**Turnovers** 

32 vs. Grambling, 11/28/86 Game:

Season: 633, 1995

SEC Game: 28 vs. Auburn, 2/5/00

258, 2003 SEC Season:

Led the NCAA

\*\* All-Time NCAA Record

### **GAMES**

Se	ason

1.	*39	1994-95 (32-7)
2.	38	1990-91 (34-4)
3.	35	1989-90 (30-5)
	35	1984-85 (22-13)
5.	34	1993-94 (31-3)
	34	1991-92 (26-8)
	34	1998-99 (23-11)
	34	1999-2000 (19-15)
9.	33	1997-98 (24-9)
	33	1995-96 (20-13)
	33	1986-87 (19-14)

\* Led the NCAA

SEC Season

16 12 Times

### WINS

### Season

JE	25UII		
1.	*34	1990-91 (4 loss)	
2.	32	1977-78 (4 loss)	
	32	1994-95 (7 loss)	
4.	31	1993-94 (3 loss)	
5.	30	1989-90 (5 loss)	
6.	26	1976-77 (2 loss)	
	26	1982-83 (4 loss)	
	26	1991-92 (8 loss)	
9.	25	1978-79 (5 loss)	
	25	1988-89 (7 loss)	
	25	1983-84 (7 loss)	

\* Led the NCAA

### SEC Season

1.	14	1994 (2 loss)
2.	13	1992 (3 loss)
3.	12	1995 (4 loss)
4.	11	1998 (5 loss)
5.	10	2001 (6 loss)
	10	1993 (6 loss)
6.	9	1999 (7 loss)
	9	1996 (7 loss)

### 1997 (8 loss) 2000 (9 loss)

### LOSSES

Season				
21	1970-71 (5 wins)			
19	2002-03 (9 wins)			
19	1969-70 (5 wins)			
18	1971-72 (8 wins)			
17	1966-67 (6 wins)			
16	1973-74 (10 wins)			
16	1985-86 (12 wins)			
15	1999-2000 (19 wins)			
14	1996-97 (18 wins)			
14	1963-64 (9 wins)			
14	1958-59 (9 wins)			
	21 19 19 18 17 16 16 15 14			

1968-69 (10 wins)

1967-68 (10 wins)

1951-52 (10 wins)

1986-87 (19 wins)

### 14 SEC Season

14

14

14

1.	12	2003 (4 wins)
2.	10	2002 (6 wins)
3.	9	2000 (7 wins)
4.	8	1997 (8 wins)
5.	7	1999 (9 wins)
	7	1996 (9 wins)
7.	6	2001 (10 wins)
	6	1993 (10 wins)
9.	5	1998 (11 wins)

### WINNING PERCENTAGE

1928-29 (19-1)

### Season 950

١.	.950	1920-29 (19-1)
	.950	1927-28 (19-1)
3.	.929	1976-77 (26-2)
4.	.920	1925-26 (23-2)
5.	.912	1993-94 (31-3)
6.	.895	1990-91 (34-4)
7.	.889	1935-36 (24-3)
	.889	1977-78 (32-4)
9.	.875	1926-27 (14-2)
10.	.870	1940-41 (20-3)

### SEC Season

1.	.875	1994 (14-2)
2.	.813	1992 (13-3)
3.	.750	1995 (12-4)
4.	.688	1998 (11-5)
5.	.625	2001 (10-6)
	.625	1993 (10-6)
7.	.563	1999 (9-7)
8.	.563	1996 (9-7)
9.	.500	1997 (8-8)
10.	.438	2000 (7-9)

### **POINTS**

### Game

166 vs. U.S. International (101), 12/9/89

137 vs. Troy St. (70), 1997

3. 131 vs. Montevallo (63), 1994 131 vs. Baylor (109), 1972

5. 129 vs. Texas Southern (63), 1994

128 vs. Bethune-Cookman (46), 1992

7. 127 vs. Jackson St. (74), 1997 126 vs. Jackson St. (66), 1991 8.

123 vs. Delaware St. (66), 1994 123 vs. Quincy College (60), 1992

123 vs. Jackson St. (76), 1992

### Season

\*3,783 1990-91 (38 games)

\*#3,416 1994-95 (39 games) 2.

1989-90 (35 games) 3. 3.345

4. 3.176 1993-94 (34 games)

3.053 1991-92 (34 games) 1988-89 (32 games)



L.



148

7.	2,716	1997-98 (33 games)
8.	2,705	1977-78 (36 games)
9.	2,695	1992-93 (31 games)
10.	2,675	1998-99 (34 games)
* Led the NCAA		
# SEC Record		

250	O	

1.	117	vs. Auburn (105), 1994
2.	115	vs. Mississippi St. (58), 1993
3.	114	vs. Ole Miss (93), 1992
4.	110	vs. Auburn (92), 1992
5.	108	vs. LSU (105), 1994
6.	107	vs. Auburn (83), 1998
7.	106	vs. LSU (92), 1992
8.	105	vs. LSU (81), 1995
	105	vs. Kentucky (88), 1992
10.	104	vs Auburn (88) 1999

### SEC Season

1.	1,468	1992 (16 games)
2.	1,408	1993 (16 games)
3.	1,390	1994 (16 games)
4.	1,362	1995 (16 games)
5.	1,293	1998 (16 games)
6.	1,198	1996 (16 games)
7.	1,191	1999 (16 games)
8.	1,163	2001 (16 games)
9.	1,162	1997 (16 games)
10	1 138	2000 (16 games)

### SCORING AVERAGE

S	eason	
_		

1.	99.6	1990-91 (3783 points - 38 games)	
2.	95.6	1989-90 (3345 points - 35 games)	
3.	#93.4	1993-94 (3176 points - 34 games)	
4.	#89.8	1991-92 (3053 points - 34 games)	
5.	89.7	1988-89 (2870 points - 32 games)	
6.	88.5	1971-72 (2301 points - 26 games)	
7.	#87.6	1994-95 (3416 points - 31 games)	
8.	86.9	1992-93 (2695 points - 31 games)	
9.	86.3	1970-71 (2245 points - 26 games)	
10.	85.1	1973-74 (2212 points - 26 games)	
# Led the SEC			

SEC	Season	L
1.	91.8	1992 (1,468 points - 16 games)
2.	88.0	1993 (1,408 points - 16 games)
3.	86.9	1994 (1,390 points - 16 games)
4.	85.1	1995 (1,362 points - 16 games)
5.	80.8	1998 (1,293 points - 16 games)
6.	74.9	1996 (1,198 points - 16 games)
7.	74.4	1999 (1,191 points - 16 games)
8.	72.7	2001 (1,163 points - 16 games)
9.	72.6	1997 (1,162 points - 16 games)
10.	71.2	2002 (1,140 points - 16 games)

### FIELD GOALS MADE

Gan	ne	
1.	68	vs. U.S. International, 12/9/89
2.	57	vs. Troy St., 1999
3.	51	vs. Baylor, 1972
4.	50	vs. Montevallo, 1994
	50	vs. Quincy College, 1992
6.	48	vs. Montevallo, 1995
	48	vs. Delaware St., 1994
	48	vs. Bethune-Cookman, 1992
	48	vs. TCU, 1976
	48	vs. Jackson St., 1992
11.	47	vs. Centenary, 1995
	47	vs. Oklahoma, 1991
	47	vs. Loyola-Marymount, 1989
	47	vs. Oklahoma, 1991
15.	46	vs. Texas Southern, 1994
	46	vs. Rice, 1974

### Season

1,414 1990-91 (2,820 attempts)

2.	1,229	1989-90 (2,440 attempts)
3.	1,223	1994-95 (2,634 attempts)
4.	1,154	1993-94 (2,363 attempts)
5.	1,128	1991-92 (2,275 attempts)
6.	1,071	1988-89 (2,172 attempts)
7.	1,060	1977-78 (1,943 attempts)
8.	995	1992-93 (2,039 attempts)
9.	984	1997-98 (2,208 attempts)
10.	980	1998-99 (2,206 attempts)

SE	C Game	
1.	43	vs. Auburn (83 attempts), 1994
2.	41	vs. Miss. St. (66 attempts), 1993
	41	vs. LSU (84 attempts), 1993
4.	40	vs. Auburn (73 attempts), 1998
5.	38	vs. Vanderbilt (76 attempts), 1993
	38	vs. Ole Miss (81 attempts), 1992
	38	vs. Ole Miss (83 attempts), 1992
8.	37	vs. LSU (64 attempts), 1992
	37	vs. Vanderbilt (68 attempts), 1993
	37	vs. Vanderbilt (73 attempts), 1992
	37	vs. Miss. St. (77 attempts), 1997
	37	vs. Florida (77 attempts), 1995
	37	vs. Florida (82 attempts), 1998

### SEC Season

1.	529	1992 (1,075 attempts)
2.	521	1993 (1,049 attempts)
3.	502	1994 (1,058 attempts)
4.	472	1998 (1,065 attempts)
5.	469	1995 (1,048 attempts)
6.	443	1996 (1,021 attempts)
7.	432	1999 (1,006 attempts)
8.	422	1997 (1,007 attempts)
9.	418	2000 (991 attempts)

### FIELD GOALS ATTEMPTED

### Game

1.	101	vs. U.S. International, 12/9/89
2.	99	vs. Troy St., 1999
3.	97	vs. Western Kentucky, 1974
4.	95	vs. Texas, 1957
5.	94	vs. Jackson St., 1991
	94	vs. TCU, 1964
	94	vs. Jackson St., 1992

Seas	son		
1.	2,820	1990-91 (1,414 made)	
2.	2,634	1994-95 (1,223 made)	
3.	2,440	1989-90 (1,229 made)	
4.	2,363	1993-94 (1,154 made)	
5.	2,275	1991-92 (1,128 made)	
6.	2,208	1997-98 (984 made)	
7.	2,206	1998-99 (980 made)	
8.	2,172	1988-89 (1,071 made)	
9.	2,168	1999-2000 (931 made)	
10.	2,143	1995-96 (947 made)	

### SEC Game

SE	. Game	
1.	88	vs. Tennessee (35 made), 1993
2.	84	vs. LSU (41 made), 1994
3.	83	vs. Auburn (43 made), 1994
4.	83	vs. Ole Miss (38 made), 1992
5.	82	vs. Florida (37 made), 1998
6.	81	vs. Ole Miss (38 made), 1992
7.	80	vs. Auburn (31 made), 1995
8.	78	vs. Alabama (36 made), 1994
9.	77	vs. Mississippi St. (37 made), 1997
	77	vs. Florida (37 made), 1995
	77	vs. LSU (35 made), 1999
	77	vs. Mississippi St. (26 made), 1994

SEC	Season	
1.	1,075	1992 (529 made)
2.	1,065	1998 (472 made)
3.	1,058	1994 (502 made)
4.	1,049	1993 (521 made)
5.	1,048	1995 (469 made)
6.	1,021	1996 (443 made)
7.	1,007	1997 (422 made)
8.	1,006	1999 (432 made)
9.	991	2000 (418 made)

### FIELD-GOAL PERCENTAGE

### Game

1.	.794	vs. Texas Tech, 1979 (27 of 34)
2.	.744	vs. Baylor, 1979 (29 of 39)
3.	.727	vs. Alabama St., 1984 (32 of 44)
4.	.707	vs. Rice, 1978 (29 of 41)
5.	.683	vs. SMU, 1984 (28 of 41)
6.	.680	vs. Wake Forest, 1977 (34 of 50)
7.	.679	vs. Rice, 1983 (36 of 53)
8.	.676	vs. Texas, 1985 (25 of 37)
9.	.673	vs. U.S. International, 1990 (68 of 101)
	.673	vs. SE Missouri St., 1984 (37 of 55)
11.	.671	vs. Baylor, 1990 (43 of 64)
12.	.667	vs. Texas A&M, 1982 (34 of 51)
	.667	vs. Nebraska, 1982 (26 of 39)
	.667	vs. TCU, 1978 (28 of 42)
	.667	vs. Southwest Missouri St., 1979 (38 of 57)

1.	*.546	1977-78 (1,060-1,943)
2.	*.545	1976-77 (849-1,558)
3.	.537	1983-84 (831-1,547)
4.	.535	1978-79 (849-1,587)
5.	.534	1981-82 (806-1,510)
6.	.531	1975-76 (910-1,715)
7.	.530	1974-75 (807-1,524)
8.	.525	1982-83 (833-1,586)
9.	.522	1980-81 (850-1,629)
10.	.515	1984-85 (899-1,744)
* Le	d the NC	CAA

### SEC Game

) SE	. Game	
1.	.621	vs. Mississippi St. (41-66), 1993
2.	.607	vs. Auburn (34-56), 1992
3.	.586	vs. LSU (34-58), 1993
4.	.578	vs. LSU (37-64), 1992
5.	.571	vs. Alabama (32-56), 1/20/01
	.571	vs. Georgia (36-63), 1993
7.	.564	vs. Mississippi St. (31-55), 1992
8.	.550	vs. Kentucky (33-60), 1993
9.	.548	vs. Auburn (40-73), 1998
10.	.547	vs. LSU (35-64), 1992
	.547	vs. Mississippi St. (35-64), 1992

### SEC Season

1.	.497	1993 (521-1,049)
2.	.492	1992 (529-1,075)
3.	.474	1994 (502-1,058)
4.	.448	1995 (469-1,048)
5.	.443	1998 (472-1,065)
6.	.434	1996 (443-1,021)
7.	.429	1999 (432-1,006)
8.	.423	2002 (404-956)



Kendrick Davis made one of two threes and the Razorbacks hit nine of 16 as a team in last year's win over No. 22 Alabama.

9.	.422	2000 (418-991)
10.	.420	2001 (409-973)

### **THREE-POINT FIELD GOALS**

Gan	ne	
1.	#21	vs. Troy State (37 attempts), 12/10/96
2.	20	vs. Texas Southern (36 attempts), 1994
3.	19	vs. North Texas (54 attempts), 1999
	19	vs. Montevallo (36 attempts), 1994
5.	18	vs. Delaware St. (45 attempts), 1994
6.	17	vs. Auburn (28 attempts), 1998
	17	vs. Auburn (36 attempts), 1995
8.	16	vs. Louisville (36 attempts), 1998
	16	vs. Missouri (25 attempts), 1994
10.	15	vs. Centenary (36 attempts), 11/28/00
	15	vs. Providence (27 attempts), 1999
	15	vs. Jackson St. (29 attempts), 1997
	15	vs. Northern Arizona (33 attempts), 1997
# SE	C Red	cord

1.	**361	1994-95 (917 attempts)
2.	301	1993-94 (777 attempts)
3.	296	1998-99 (808 attempts)
4.	292	1999-00 (832 attempts)
5.	274	1996-97 (736 attempts)
6.	273	2000-01 (741 attempts)
7.	242	1990-91 (633 attempts)
8.	237	1997-98 (671 attempts)
9.	232	2001-02 (694 attempts)
10.	210	1992-93 (532 attempts)
** A II	T: A1/	244 D

<sup>\*\*</sup> All-Time NCAA Record

### SEC Game

1.	17	vs. Auburn (28 attempts), 1998
	17	vs. Auburn (36 attempts), 1995
3.	14	vs. Vanderbilt (25 attempts), 1995
	14	vs. LSU (34 attempts), 1994
5.	13	at Miss. St. (28 attempts), 2/27/02
	13	at LSU (31 attempts), 1/13/02
	13	vs. LSU (24 attempts), 2/17/01
	13	vs. Georgia (26 attempts), 3/3/01
	13	vs. LSU (23 attempts), 1992
	13	vs. Alabama (31 attempts), 1994
	13	vs. LSU (36 attempts), 1999

### SEC Season

135	2002 (391 attempts)
133	2001 (366 attempts)
133	2000 (369 attempts)
130	1997 (377 attempts)
118	1999 (345 attempts)
117	1994 (340 attempts)
115	1998 (302 attempts)
110	1992 (275 attempts)
108	1993 (279 attempts)
	133 133 130 118 117 115 110

1. 143 1995 (364 attempts)

### **THREE-POINT FIELD GOAL ATTEMPTS**

Gar	Game			
1.	#54	vs. North Texas (19 made), 1999		
2.	45	vs. Delaware St. (18 made), 1994		
3.	38	vs. Texas-Arlington (14 made), 2000		
	38	vs. Montevallo (14 made), 1995		
5.	37	vs. UNT (10 made), 12/5/01		
	37	vs. lowa (12 made), 1999		
	37	vs. Troy St. (21 made), 1997		
8.	36	vs. Centenary (15 made), 11/28/00		
	36	vs. LSU (13 made), 1999		
	36	vs. Louisville (16 made), 1998		
	36	vs. Auburn (17 made), 1995		
	36	vs. Texas Southern (20 made), 1994		
	36	vs. Montevallo (19 made), 1994		
# 9	FC Rec	ord		

### # SEC Record

Season				
1	#917	1994-95 (361	made)	

2.	832	1999-00 (292 made)	
l	032		
3.	808	1998-99 (296 made)	
4.	777	1993-94 (301 made)	
5.	741	2000-01 (273 made)	
6.	736	1996-97 (274 made)	
7.	694	2001-02 (232 made)	
8.	671	1997-98 (237 made)	
9.	633	1990-91 (242 made)	
10.	586	1995-96 (190 made)	
# SI	# SEC Record		

### **SEC Game**

1.	36	vs. LSU (13 made), 1999
	36	vs. Auburn (17 made), 1995
3.	35	vs. Vanderbilt (11 made), 1997
4.	34	vs. LSU (14 made), 1994
5.	32	vs. LSU (11 made), 2000
6.	31	at LSU (13 made), 1/13/02
	31	vs. Alabama (13 made), 1994
8.	30	at Alabama (11 made), 1/30/02
	30	vs. Auburn (12 made), 1999
	30	vs. LSU (11 made), 1995
	30	vs. Kentucky (9 made), 1998
	30	vs. Tennessee (9 made), 1993

### SEC Season

1. 2. 3.	391 377 369	2002 (135 made) 1997 (130 made) 2000 (133 made)
4. 5.	366 364	2001 (133 made) 1995 (143 made)
6.	345	1999 (118 made)
7.	340	1994 (117 made)
8.	316	2003 (99 made)
9.	302	1998 (115 made)
10.	302	1996 (87 made)

# THREE-POINT FIELD GOAL PERCENTAGE

### Game (Minimum 8 Attempts)

	Hulli o Allembisi
.667	vs. Western Carolina (14-21), 1999
.640	vs. Missouri (16-25), 1994
.625	vs. Michigan St. (5-8), 1996
.625	vs. Bethune-Cookman (10-16), 1992
.625	vs. Auburn (10-16), 1992
.625	vs. Florida St. (10-16), 1991
.611	vs. Texas A&M (11-18), 1991
.607	vs. Auburn (17-28), 1998
.600	vs. South Carolina (12-20), 1998
.600	vs. Arizona (12-20), 1993
.600	vs. Georgetown (6-10), 1994
	.667 .640 .625 .625 .625 .625 .611 .607 .600

### **Season** (Minimum 320 Attempts). **1.** .395 1992-93 (210-532)

2.	#.394	1994-95 (361-917)			
	.394	1989-90 (197-500)			
4.	.387	1993-94 (301-777)			
5.	.382	1990-91 (242-633)			
6.	.374	1991-92 (193-516			
7.	.372	1996-97 (274-736)			
8.	.368	2000-01 (273-741)			
9.	.366	1998-99 (296-808)			
10.	.363	1987-88 (119-328)			
11.	.356	1986-87 (146-410			
# Led the SEC					

SEC	Game	(Minimum 8 Attempts)
1.	.625	vs. Auburn (10-16), 1992
2.	.607	vs. Auburn (17-28), 1998
3.	.600	vs. South Carolina (12-20), 1998
4.	.588	vs. Mississippi St. (10-17), 2000
5.	.571	vs. Auburn (8-14), 1993
6.	.565	vs. LSU (13-23), 1992
7.	.563	vs. Alabama (9-16), 2/5/03
	.563	vs. Mississippi St. (9-16), 1993
9.	.560	vs. Vanderbilt (14-25), 1995
10.	.556	vs. Kentucky (5-9), 1993

vs. Alabama (11-20), 1/20/01

**11.** .550

SEC	C Seaso	n (Minimum 250 Attempts)
1.	.400	1992 (110-275)
2.	.393	1995 (143-364)

3.	.387	1993 (108-279)
4.	.381	1998 (115-302)
5.	.363	2001 (133-366)
6.	.360	2000 (133-364)
7.	.345	2002 (135-391)
	.345	1997 (130-377)
9.	.344	1994 (117-340)
10.	.342	1999 (118-345)

### **FREE THROWS MADE**

Game				
1.	46	vs. TCU, 1955		
2	41	ve Kentucky 199		

vs. Rice, 1972

Seasoi	n			
				_

41

1.	713	1990-91 (975 attempts)
2.	690	1989-90 (942 attempts)
3.	621	1971-72 (882 attempts)
4.	616	1986-87 (892 attempts)
5.	609	1994-95 (902 attempts)
6.	604	1991-92 (815 attempts)
7.	587	1988-89 (868 attempts)
8.	585	1977-78 (781 attempts)
9.	583	1970-71 (820 attempts)
10.	567	1993-94 (834 attempts)

### SEC Game

SEC	Gaille	
1.	41	vs. Kentucky (49 attempts), 1992
2.	32	vs. Auburn (39 attempts), 1992
	32	vs. Ole Miss (41 attempts), 1994
	32	vs. Ole Miss (45 attempts), 1995
5.	30	vs. Ole Miss (39 attempts), 1992
	30	vs. Kentucky (40 attempts), 1993
7.	28	vs. Ole Miss (42 attempts), 1993
8.	27	vs. Kentucky (33 attempts), 1995
	27	vs. LSU (38 attempts), 1996
10.	26	vs. Miss. St. (34 attempts), 1998
	26	vs. Ole Miss (46 attempts), 1998

### SEC Season

1.	300	1992 (400 attempts)
2.	281	1995 (395 attempts)
3.	269	1994 (386 attempts)
4.	258	1993 (369 attempts)
5.	234	1998 (353 attempts)
6.	225	1996 (352 attempts)
7.	212	2001 (302 attempts)
8.	209	1999 (300 attempts)
9.	197	2002 (301 attempts)
10.	188	1997 (270 attempts)

### FREE THROWS ATTEMPTED

Ga	am	е
_		

1.	65	vs. TCU, 1955
2.	55	vs. Rice, 1972
3.	53	vs. Northeastern Illinois, 1997
4.	49	vs. Kentucky, 1992
	49	vs. Northeast Louisiana, 1991
Season		
1.	975	1990-91 (713 made)
_	~	1000 00 (000

1.	975	1990-91 (713 made)
2.	942	1989-90 (690 made)
3.	902	1994-95 (609 made)
4.	892	1986-87 (616 made)
5.	882	1971-72 (621 made)
6.	868	1988-89 (587 made)
7.	834	1993-94 (567 made)
8.	820	1970-71 (583 made)
9.	815	1991-92 (604 made)
10.	799	1982-83 (505 made)





150



SEC	Gaine	
1.	49	vs. Kentucky (41 made), 1992
2.	46	vs. Ole Miss (26 made), 1998
3.	45	vs. Ole Miss (32 made), 1995
4.	42	vs. Ole Miss (28 made), 1993
5.	41	vs. Ole Miss (32 made), 1994
6.	40	vs. Kentucky (30 made), 1993
7.	39	vs. Auburn (32 made), 1992
	39	vs. Ole Miss (30 made), 1992
9.	38	vs. LSU (27 made), 1996
10.	37	vs. Auburn (25 made), 1/17/01

SEC	Seasor	1
1.	400	1992 (300 made)
2.	395	1995 (281 made)
3.	386	1994 (269 made)
4.	369	1993 (258 made)
5.	353	1998 (234 made)
6.	352	1996 (225 made)
7.	302	2001 (212 made)
8.	301	2002 (197 made)
9.	300	1999 (209 made)
10.	287	2003 (177 made)

### FREE-THROW PERCENTAGE

Gam	Game (Minimum 10 Attempts)				
1.	1.000	vs. Centenary (12-12), 1975			
	1.000	vs. Texas Tech (12-12), 1966			
3.	.952	vs. SMU (20-21), 1978			
4.	.941	vs. Houston (16-17), 1978			
5.	.938	vs. Rice (30-32), 1982			
6.	.937	vs. TCU (15-16), 1959			
7.	.923	vs. SMU (12-13), 1978			
	.923	vs. SMU (12-13), 1961			
	.923	vs. Tennessee (12-13), 1993			
10.	.917	vs. Alabama (11-12), 1999			
	.917	vs. South Carolina (11-12), 1994			
	.917	vs. Texas (22-24), 1966			
	.917	vs. Texas Tech (33-36), 1963			

Seas	Season (Minimum 450 Attempts)			
1.	.776	1961-62 (502-647)		
2.	.750	1965-66 (411-548)		
3.	.749	1977-78 (585-781)		
4.	.746	1962-63 (434-582)		
5.	#.741	1991-92 (604-815)		
6.	.737	1967-68 (440-597)		
7.	.732	1989-90 (690-942)		
8.	.731	1990-91 (713-975)		
9.	.721	1975-76 (419-581)		
10.	.718	1979-80 (438-610)		
	.718	1966-67 (328-457)		
# Led the SEC				

SEC Game (Minimum12 Attempts)					
1.	.923	vs. Vanderbilt (12-13), 1997			
	.923	vs. Tennessee (12-13), 1993			
3.	.917	vs. Alabama (11-12), 1999			
	.917	vs. South Carolina (11-12), 1994			
5.	.875	vs. South Carolina (14-16), 1999			
	.875	vs. Alabama (14-16), 2000			
7.	.870	vs. Auburn (20-23), 1998			
	.870	vs. Mississippi St. (20-23), 1996			
9.	.857	vs. LSU (18-21), 2/17/01			
	.857	vs. Florida (18-21), 1994			
SEC	SEC Season (Minimum 250 Attempts)				

SEC Season (Minimum 250 Att						
1.	.750	1992 (300-400)				
2.	.711	1995 (281-395)				
3.	.702	2001 (212-302)				
4.	.699	1993 (258-369)				
5.	.697	1994 (269-386)				
	.697	1999 (209-300)				
7.	.696	1997 (188-270)				
8.	.663	1998 (234-353)				
9.	.654	2002 (197-301)				
10.	.639	1996 (225-352)				
		,				

### **REBOUNDING**

Gan	ne	
1.	77	vs. Jackson St., 11/22/02
2.	73	vs. Rice, 1960
3.	72	vs. Texas, 1957
4.	71	vs. Rockhurst, 1972
	71	vs. Ole Miss, 1965
_		
Sea		,
1.	1,540	1990-91 (38 games)
2.	1,528	` ,
3.	1,416	, ,
	1,352	` ` ` ,
	1,319	` ` ` ,
	1,314	
	1,306	1997-98 (33 games)
8.	1,296	1989-90 (35 games)
	1,266	1998-99 (34 games)
10.	1,261	1986-87 (33 games)
SEC	Game	
1.	61	vs. Ole Miss, 1992
2.	51	vs. Alabama. 1998
3.	49	vs. Auburn, 2/14/01
٥.	49	vs. Mississippi St., 1997
5.	48	vs. LSU, 1994
6.	47	vs. LSU, 1995
٥.	47	vs. Alabama. 1995
8.	46	at Vanderbilt, 2/26/03
0.	46	vs. Auburn, 1999
	46	vs. Tennessee, 1998
	40	vo. 16111165566, 1530

vs. Ole Miss, 1994

SEC Season					
1.	616	1994 (16 games)			
2.	615	1996 (16 games)			
3.	600	1998 (16 games)			
4.	592	1995 (16 games)			
5.	580	2003 (16 games)			
6.	572	1992 (16 games)			
7.	555	1999 (16 games)			
8.	549	2001 (16 games)			
	549	1997 (16 games)			
	549	1993 (16 games)			
11.	528	2000 (16 games)			

46



Blake Eddins led the Southeastern Conference in assist-to-turnover ratio last year.

### **REBOUNDING AVERAGE**

	٠.	10.0	1072 70 (1,100 20 games)	
	4.	45.5	1961-62 (1,092 - 24 games)	
	5.	44.0	1962-63 (1,056 - 24 games)	
	6.	43.9	1965-66 (1,010 - 23 games)	
_	7.	42.0	1971-72 (1,091 - 26 games)	
	8.	#41.6	1993-94 (1,416 - 34 games)	
	9.	39.9	1975-76 (1,118 - 28 games)	
	10.	39.8	1995-96 (1,314 - 33 games)	
	# Le	ed the SE	EC .	
	SEC	Seasor	1	
	1.	38.5	1994 (616 - 16 games)	
	2.	38.4	1996 (615 - 16 games)	
	3.	37.5	1998 (600 - 16 games)	
	4.	37.0	1995 (592 - 16 games)	
	5.	36.2	2003 (338 - 16 games)	
_	6.	35.8	1992 (572 - 16 games)	
	7.	34.7	1999 (555 - 16 games)	
	8.	34.3	2001 (549 - 16 games)	
		34.3	1997 (549 - 16 games)	
		34.3	1993 (549 - 16 games)	

1973-74 (1,352 - 26 games)

1971-72 (1,236 - 36 games)

1972-73 (1,193 - 26 games)

### STEALS

Season

52.0 47.5

45.9

1.

2.

3.

_		
Gan	ne	
1.	26	vs. La-Monroe, 11/25/00
2.	24	vs. Maryland-Eastern Shore, 1/2/01
3.	21	vs. Grambling, 12/31/00
	21	vs. Jackson St., 1997
	21	vs. Mississippi St., 1992
6.	20	vs. Ole Miss, 1995
	20	vs. Montevallo, 1994
	20	vs. Rice, 1991
	20	vs. Texas A&M, 1991
10.	19	vs. Maine, 11/12/01
	19	vs. Bethune-Cookman, 1998
	19	vs. Vanderbilt, 1992
	19	vs. Baylor, 1991

Season				
1.	*467	1990-91 (38 games)		
2.	*#445	1994-95 (39 games)		
3.	388	1989-90 (35 games)		
4.	#379	1999-00 (34 games)		
5.	372	1988-89 (32 games)		
6.	#365	2000-01 (31 games)		
7.	#358	1991-92 (34 games)		
8.	356	1997-98 (33 games)		
9.	#352	1992-93 (31 games)		
	352	1993-94 (34 games)		
* Led the NCAA				
# Le	# Led the SEC			

SEC	Game	
1.	21	vs. Mississippi St., 1992
2.	20	vs. Ole Miss, 1995
3.	19	vs. LSU, 2001
	19	vs. Vanderbilt, 1992
5.	18	vs. LSU, 1998
	18	vs. Mississippi St., 1993
7.	17	vs. Ole Miss, 2000 2/2/00
	17	vs. Ole Miss, 2000 1/5/00
	17	vs. LSU, 1999
	17	vs. Vanderbilt, 1996
11.	16	vs. Florida, 1/26/02
	16	vs. Alabama, 2/28/01
	16	vs. Alabama, 2000
	16	vs. LSU, 1995
	16	vs. Ole Miss, 1994
	16	vs. Alabama, 1993
	16	vs. Ole Miss, 1993
	16	vs. South Carolina, 1992
	16	vs. Ole Miss, 1992

SEC	Season	
1.	185	1992 (16 games)
2.	176	1995 (16 games)
3.	169	1993 (16 games)
4.	164	1998 (16 games)
5.	162	2001 (16 games)
6.	161	2000 (16 games)
7.	159	1999 (16 games)
8.	152	1997 (16 games)
9.	147	1994 (16 games)
10.	146	2002 (16 games)

### **ASSISTS**

Game			
1.	47	vs. U.S. International, 12/9/89	
2.	#40	vs. Troy St., 12/10/96	
3.	35	vs. Montevallo, 1994	
4.	32	vs. Jackson St., 1997	
	32	vs. Texas Southern, 1994	
	32	vs. Mississippi St., 1993	
	32	vs. Quincy College, 1992	
	32	vs. Bethune-Cookman, 1992	
	32	vs. Georgia St., 1991	
10.	31	vs. Centenary, 1995	
	31	vs. Tulsa, 1994	

## 31 vs. Jackson St., 1993 # SEC Record

Season			
1.	819	1990-91 (38 games)	
2.	*721	1994-95 (39 games)	
3.	*687	1993-94 (34 games)	
4.	674	1991-92 (34 games)	
5.	667	1989-90 (35 games)	
6.	582	1992-93 (31 games)	
7.	570	1988-89 (32 games)	
8.	563	1998-99 (33 games)	
9.	526	1997-98 (33 games)	
10.	518	1984-85 (35 games)	

### \* Led the NCAA

SEC	Game	
1.	32	vs. Mississippi St., 1993
2.	27	vs. Auburn, 1999
3.	26	vs. LSU, 1999
	26	vs. LSU, 1995
5.	25	vs. Auburn, 1995
	25	vs. South Carolina, 1992
7.	24	vs. Kentucky, 1993
	24	vs. Alabama, 1992
9.	23	vs. Florida, 1998
	23	vs. Auburn, 1998
	23	vs. South Carolina, 1994
	23	vs. LSU, 1994
	23	vs. LSU, 1993
	23	vs. Auburn, 1992
	23	vs. LSU, 1992

# SEC Season

1.	299	1993 (16 games)
2.	292	1994 (16 games)
	292	1992 (16 games)
4.	264	1995 (16 games)
5.	245	1998 (16 games)
6.	236	1999 (16 games)
7.	230	1996 (16 games)
8.	229	2002 (16 games)
9.	228	1997 (16 games)
10.	198	2000 (16 games)

### **BLOCKED SHOTS**

### Game

1.	#18	vs. Missouri, 1996	
2.	16	vs. Texas, 1990	
3.	15	vs. South Alabama, 1991	
4.	14	vs. Louisiana Tech, 1991	
5.	13	vs. Alabama St., 1998	
# S	FC Rec	ord	

Sea	Season				
1.	229	1990-91 (38 games)			
2.	172	1989-90 (35 games)			
3.	170	1991-92 (34 games)			
4.	158	1997-98 (33 games)			
5.	147	1988-89 (32 games)			
	147	1995-96 (33 games)			
	147	1998-99 (34 games)			
	147	1977-78 (36 games)			
9.	142	1986-87 (33 games)			
10.	139	1987-88 (30 games)			
SEC	Game				
4	10	va Alahama 1/10/00			

SEC	C Game	
1.	10	vs. Alabama, 1/19/00
	10	vs. Georgia, 1997
3.	9	vs. Tennessee, 1998
	9	vs. LSU, 1998
	9	vs. Florida, 1996
	9	vs. Ole Miss, 1995
	9	vs. Florida, 1992
8.	8	vs. Ole Miss, 1/10/01
	8	vs. Mississippi St., 1999
	8	vs. Mississippi St., 1998
	8	vs. South Carolina, 1996

SEC Season				
1.	78	1998 (16 games)		
2.	76	2001 (16 games)		
3.	71	1992 (16 games)		
4.	65	1999 (16 games)		
5.	59	1995 (16 games)		
6.	58	1996 (16 games)		
7.	56	1997 (16 games)		
8.	53	2000 (16 games)		
9.	52	2003 (16 games)		
10.	48	2002 (16 games)		

### **PERSONAL FOULS**

Game				
1.	38	vs. Missouri, 1961		
2.	37	vs. SMU, 1952		
3.	36	vs. TCU, 1976		
4.	35	at Illinois, 12/8/01		
	35	vs. Cincinnati, 1996		
	35	vs. Rice, 1957		
7.	33	vs. Ole Miss, 1999		
	33	vs. Texas, 1991		
9.	32	vs. Ole Miss, 2/2/00		
	32	vs. Vanderbilt, 1993		
	32	vs. Florida St., 1990		

Sea	son	
1.	789	1994-95 (39 games)
2.	775	1990-91 (38 games)
3.	728	1986-87 (33 games)
4.	708	1993-94 (34 games)
5.	707	1992-93 (31 games)
6.	705	1999-2000 (34 games)
7.	688	1989-90 (35 games)
8.	683	1984-85 (35 games)
9.	680	1997-98 (33 games)
10.	678	1995-96 (33 games)

ame	
s vs. Ole	Miss, 1999
at Miss	issippi St., 2/27/02
vs. Ole	Miss, 2/2/00
vs. Van	derbilt, 1993
vs. Ole	Miss, 1/31/01
vs. Alal	oama, 1/19/00
vs. LSU	J, 1/26/00
vs. Alal	oama, 1993
at Alab	ama, 1/30/02
vs. Flor	ida, 1/26/02
	at Miss vs. Ole vs. Van vs. Ole vs. Alal vs. Alal vs. Alal at Alab

SE	C Seaso	n
1.	364	1993 (16 games)
2.	361	2002 (16 games)
3.	350	1998 (16 games)

4.	347	1994 (16 games)
5.	345	2000 (16 games)
6.	338	2003 (16 games)
7.	334	1996 (16 games)
8.	333	1999 (16 games)
9.	332	2001 (16 games)
10.	324	1997 (16 games)

### **TURNOVERS**

Gar	ne	
1.	32	vs. Grambling, 1987
2.	31	vs. Alcorn St., 1996
3.	29	vs. Missouri, 1997
	29	vs. Mercer, 1983
	29	vs. Southern Miss., 1981
6.	28	vs. Auburn, 2/5/00
	28	vs. Cincinnati, 1996
	28	vs. Southeast Missouri St., 1993
9.	27	vs. Jackson St., 11/22/02
	27	vs. LSU, 2/17/01
	27	vs. McNeese St., 1997
	27	vs. Jackson St., 1994

Seas	son	
1.	633	1994-95 (39 games)
2.	575	1990-91 (38 games)
3.	563	1986-87 (33 games)
4.	560	1977-78 (36 games)
5.	558	1995-96 (33 games)
6.	548	1997-98 (33 games)
7.	539	1993-94 (34 games)
8.	538	1984-85 (35 games)
9.	525	1983-84 (32 games)
10.	519	1982-83 (30 games)

1.	28	vs. Auburn, 2/5/00
2.	27	vs. LSU, 2/17/01
3.	25	vs. Alabama, 1998
	25	vs. Ole Miss, 1997
	25	vs. Kentucky, 1997
6.	24	at Ole Miss, 1/25/03
	24	vs. Ole Miss, 1997
	24	vs. Kentucky, 1996
	24	vs. Ole Miss, 1994
10.	22	vs. LSU, 1/22/03
	22	vs. Vanderbilt, 1998
	22	vs. Auburn. 1998

SEC Game

SEC	Season	
1.	258	2003 (16 games)
2.	252	1998 (16 games)
3.	251	2001 (16 games)
4.	248	1995 (16 games)
5.	244	1996 (16 games)
6.	241	1994 (16 games)
7.	239	1997 (16 games)
8.	236	1999 (16 games)
9.	233	2000 (16 games)
10.	224	1993 (16 games)



### **RAZORBACKS**

Season	'49-50	'50-51	'51-52	'52-53	'53-54	'54-55	'55-56	'56-57	'57-58	'58-59	'59-60	'60-61	'61-62	'62-63	'63-64	'64-65	'65-66	'66-67	'67-68	'68-69
Games	24	24	24	21	23	24	24	24	27	24	24	23	24	24	23	23	23	23	24	24
Tot. Pts.	1139	1122	1187	1382	1496	1727	1616	755	1628	1491	1706	1738	1730	1734	1675	1730	1727	1388	1716	1601
Avg. Pts.	47.4	46.8	49.4	65.8	65.0	72.0	67.3	62.9	60.3	62.1	71.1	75.6	72.1	72.3	72.4	75.2	75.1	60.3	71.5	66.7
FG	425	408	435	484	505	565	571	541	625	571	599	655	614	650	647	649	658	530	638	621
FGA	NA	1312	1331	1558	1605	1579	1642	1749	1835	1572	1559	1497	1576	1556	1560	1471	1509	1188	1436	1415
FG Pct.	NA	.345	.326	.311	.314	.358	.347	.309	.341	.363	.384	.437	.390	.418	.415	.441	.436	.446	.444	.439
3-Pt. FG	-						7-5	4-0						أارجى	-	-	-			
3-Pt. Att.							-		-				-							/
3-Pt. Pct.							-	-		-					-		-		-	-4
FT	289	306	317	414	486	597	474	469	378	349	508	428	502	434	381	432	411	328	440	359
FTA	525	492	547	656	755	867	715	717	598	538	684	574	647	582	524	578	548	457	597	539
FT Pct.	.550	.622	.579	.632	.643	.689	.663	.654	.632	.648	.743	.745	.776	.746	.727	.747	.750	.718	.737	.666
Rebounds				924	872	1050	1147	1225	1228	1095	1117	1043	1092	1056	999	954	1010	746	952	916
Reb. Avg.				44.0	37.9	43.8	47.8	51.0	45.5	45.6	46.5	45.3	45.5	44.0	43.4	41.5	43.9	32.4	39.7	38.2
Assists																	3-3	-		
Steals	-	-		/ -	-				-				-	-	-		V-	7		#
Blocks	-		-	-							-	-	-	-		-		-	$\langle -$	4
Turnovers				-				/		4	7	-	-		-					
Fouls	492	516	577	518	618	517	376	483	530	444	486	476	535	507	520	455	434	383	481	470

OPPONENTS																				
Season	'49-50	'50-51	'51-52	'52-53	'53-54	'54-55	'55-56	'56-57	'57-58	'58-59	'59-60	'60-61	'61-62	'62-63	'63-64	'64-65	'65-66	'66-67	'67-68	'68-69
Tot. Pts.	1171	1101	1275	1322	1432	1715	1551	788	1580	1535	1676	1597	1665	1686	1732	1725	1631	1511	1760	1600
Avg. Pts.	48.8	45.8	53.1	62.9	62.3	71.4	64.6	65.6	58.5	63.9	69.8	69.5	69.4	70.3	75.3	75.0	71.0	65.7	73.3	66.7
FG	405	376	460	401	414	548	558	528	532	568	593	570	578	597	620	652	611	578	641	578
FGA	NA	1199	1363	1187	1269	1463	1478	1364	1500	1425	1482	1347	1430	1460	1448	1446	1407	1251	1468	1260
FG Pct.	NA	.314	.336	.337	.326	.374	.377	.387	.354	.398	.400	.423	.404	.409	.428	.451	.434	.462	.443	.459
3-Pt. FG						-														
3-Pt. Att.				-	-	d-														
3-Pt. Pct.													9"							
FT	361	349	355	520	604	619	435	523	516	399	490	457	509	492	492	421	409	355	458	444
FTA	589	561	571	796	953	889	633	793	753	591	703	666	716	700	696	602	573	495	639	625
FT Pct.	.613	.622	.622	.653	.634	.695	.687	.659	.685	.675	.697	.686	.712	.703	.707	.699	.714	.717	.717	.710
Rebounds				803	844	939	1012	1051	1090	1031	1064	931	1035	1089	1086	975	1014	838	979	879
Reb. Avg.				38.2	36.7	39.1	42.2	43.8	40.4	43.0	44.3	40.5	43.1	45.4	47.2	42.4	44.1	34.9	40.8	36.6
Assists															/-					
Steals			-											\-	4					
Blocks	-													7-7	//			#	33	
Turnovers				-	-									4						
Fouls	460	491	513	438	500	508	432	430	458	406	478	400	482	424	413	428	438	384	467	425

RECORDS // TEAM COMPARISONS

# RECORDS // TEAM COMPARISONS

### RAZORBACKS

Season	'69-70	'70-71	'71-72	'72-73	'73-74	'74-75	'75-76	'76-77	'77-78	'78-79	'79-80	'80-81	'81-82	'82-83	'83-84	'84-85	'85-86	'86-87	'87-88	'88-89
Games	24	26	26	26	26	26	28	28	36	30	29	32	29	30	32	35	28	33	30	32
Tot. Pts.	1724	2245	2301	2173	2212	1911	2239	2073	2705	2238	1938	2199	2054	2171	2154	2284	1955	2578	2264	2870
Avg. Pts.	71.8	86.3	88.5	83.5	85.1	73.5	80.0	74.0	75.1	74.6	66.8	68.7	70.8	72.4	67.3	65.3	69.8	78.1	75.5	89.7
FG	699	831	840	850	913	807	910	849	1060	849	750	850	806	833	831	899	754	908	839	1071
FGA	1597	1754	1830	1749	2014	1524	1715	1558	1943	1587	1486	1629	1510	1586	1547	1744	1644	1997	1734	2172
FG Pct.	.438	.474	.459	.486	.453	.530	.531	*.545	*.546	.535	.505	.522	.534	.525	.537	.515	.459	.455	.484	.493
3-Pt. FG																	-	146	119	141
3-Pt. Att.															-		-	410	328	387
3-Pt. Pct.	-		\ i															.356	.363	.354
FT	334	583	621	473	383	297	419	375	585	540	438	499	442	505	492	486	447	616	467	587
FTA	488	820	882	689	557	417	581	577	781	753	610	722	657	799	732	750	673	892	696	868
FT Pct.	.700	.711	.704	.687	.688	.712	.721	.650	.749	.717	.718	.691	.673	.632	.672	.648	.664	.691	.671	.676
Rebounds	934	1091	1236	1193	1352	931	1118	1031	1242	1133	895	1021	862	998	992	1021	977	1261	1077	1231
Reb. Avg.	38.9	42.0	47.5	45.9	52.0	35.8	39.9	36.8	34.5	37.8	30.9	31.9	29.7	33.3	31.0	29.2	34.9	38.2	35.9	38.5
Assists					-=-	269	NA	270	425	404	340	386	448	385	463	518	361	434	407	570
Steals		-				NA	NA	169	245	143	194	249	247	277	236	232	198	313	271	372
Blocks	-	//					-		147	97	76	95	64	38	55	67	114	142	139	147
Turnovers						NA	NA	438	560	459	404	479	431	519	525	538	431	563	433	463
Fouls	465	528	576	478	465	483	584	507	572	557	553	592	524	556	598	683	656	728	586	654

### **OPPONENTS**

Season	'69-70	'70-71	'71-72	'72-73	'73-74	'74-75	'75-76	'76-77	'77-78	'78-79	'79-80	'80-81	'81-82	'82-83	'83-84	'84-85	'85-86	'86-87	'87-88	'88-89
Tot. Pts.	1836	2344	2328	2055	2315	1707	1901	1701	2218	1878	1745	1913	1770	1836	1886	2158	1983	2434	1946	2414
Avg. Pts.	76.5	90.2	89.5	79.0	89.0	65.7	67.9	60.8	61.6	62.6	60.2	59.8	61.0	61.2	58.9	61.7	70.8	73.8	64.9	75.4
FG	693	927	901	877	1023	693	771	707	942	757	678	767	724	765	752	845	739	886	693	875
FGA	1540	1873	1861	1942	2162	1532	1698	1669	2195	1743	1442	1663	1519	1559	1557	1717	1580	2005	1626	1969
FG Pct.	.450	.495	.484	.452	.473	.452	.454	.424	.429	.434	.470	.461	.477	.491	.483	.492	.468	.442	.426	.444
3-Pt. FG					-													106	136	150
3-Pt. Att.											4						-	314	338	442
3-Pt. Pct.					-													.338	.402	.339
FT	440	491	526	301	269	321	359	287	334	364	389	379	323	306	382	468	505	556	424	514
FTA	610	686	787	448	398	459	542	423	486	523	563	569	464	495	555	676	761	849	628	753
FT Pct.	.738	.716	.668	.672	.676	.699	.662	.678	.687	.696	.691	.666	.696	.618	.688	.692	.664	.655	.675	.683
Rebounds	1109	1210	1236	1128	1188	808	878	865	1109	884	839	928	852	820	784	962	1022	1279	989	1246
Reb. Avg.	46.2	46.6	47.5	43.4	45.7	31.1	31.4	30.9	30.8	29.5	28.9	29.0	29.4	27.3	24.5	27.5	36.5	38.8	33.0	38.9
Assists						195	NA	NA	358	300	285	339	310	345	379	450	403	500	358	505
Steals						NA	NA	NA	182	144	151	166	186	207	196	197	153	248	164	194
Blocks	19-			-					60	52	62	80	68	92	78	82	71	64	57	76
Turnovers	./ <u>.</u>			1	-	NA	NA	NA	501	342	400	486	514	574	486	541	427	596	525	689
Fouls	391	630	620	694	544	482	569	543	724	679	605	661	586	676	692	723	612	743	630	725



154

# RAZORBACKS

Season	'89-90	'90-91	'91-92	'92-93	'93-94	'94-95	'95-96	'96-97	'97-98	'98-99	'99-00	'00-01	'01-02	'02-03
Games	35	38	34	31	34	39	33	32	33	34	34	31	29	28
Tot. Pts.	3345	*3783	3053	2695	3176	*3416	2560	2527	2716	2675	2529	2476	2171	1726
Avg. Pts.	95.6	99.6	89.8	86.9	93.4	87.6	77.6	79.0	82.3	78.7	74.4	79.9	74.9	61.6
FG	1229	1414	1128	995	1154	1223	947	919	984	980	931	881	775	611
FGA	2440	2820	2275	2039	2363	2634	2143	2078	2208	2206	2168	1990	1777	1556
FG Pct.	.504	.501	.496	.488	.488	.464	.442	.442	.446	.444	.429	.443	.436	.393
3-Pt. FG	197	242	193	210	*301	**361	190	274	237	*296	292	273	232	170
3-Pt. Att.	500	633	516	532	777	917	586	736	671	808	832	741	694	548
3-Pt. Pct.	.394	.382	.374	.395	.387	.394	.324	.372	.353	.366	.351	.368	.334	.310
FT	690	713	604	495	567	609	476	415	511	419	375	441	389	334
FTA	942	975	815	721	834	902	763	611	788	632	622	639	598	548
FT Pct.	.732	.731	.741	.687	.680	.675	.624	.679	.648	.663	.603	.690	.651	.609
Rebounds	1296	1540	1319	1065	1416	1528	1314	1155	1306	1266	1159	1100	930	1063
Reb. Avg.	37.0	40.5	38.8	34.4	41.6	39.2	39.8	36.1	39.6	37.2	34.1	35.5	32.1	38.0
Assists	667	819	674	582	*687	*721	501	509	526	563	458	476	445	275
Steals	388	*467	358	352	352	*445	300	318	356	332	379	365	305	181
Blocks	172	229	170	97	129	129	147	124	158	147	120	124	99	99
Turnovers	455	575	500	451	539	633	558	494	548	494	494	451	413	467
Fouls	688	775	614	707	708	789	678	638	680	633	705	654	654	588



Pat Bradley's 93 three-point goals in 1999 helped Arkansas lead the nation with a team total of 296.

### **OPPONENTS**

Season	'89-90	'90-91	'91-92	'92-93	'93-94	'94-9 <b>5</b>	'95-96	'96-97	'97-98	'98-99	'99-00	'00-01	'01-02	'02-03
Tot. Pts.	2792	3054	2613	2403	2569	3115	2442	2281	2389	2443	2372	2132	2108	1863
Avg. Pts.	79.8	80.4	76.9	77.5	75.6	79.9	74.0	71.3	72.4	71.9	69.8	68.8	72.7	66.5
FG	1016	1146	959	838	898	1094	832	801	844	858	799	712	676	618
FGA	2252	2558	2124	1856	2234	2503	2074	1886	2010	2056	1873	1763	1591	1475
FG Pct.	.451	.448	.452	.452	.402	.437	.401	.425	.420	.417	.427	.404	.425	.419
3-Pt. FG	190	184	233	190	217	312	219	194	220	250	206	180	190	160
3-Pt. Att.	472	511	519	510	732	858	696	568	619	705	570	590	570	482
3-Pt. Pct.	.403	.360	.409	.373	.296	.364	.315	.342	.355	.355	.361	.305	.333	.332
FT	570	578	462	537	556	615	559	485	481	477	568	528	566	467
FTA	807	895	707	843	817	914	838	742	736	721	834	794	810	686
FT Pct.	.706	.646	.653	.637	.681	.673	.667	.654	.654	.662	.681	.665	.699	.681
Rebounds	1399	1554	1196	1270	1377	1582	1362	1279	1325	1370	1374	1278	1182	911
Reb. Avg.	40.0	40.9	35.2	41.0	40.5	40.6	41.3	40.0	40.2	40.3	40.4	41.2	40.8	32.5
Assists	536	592	550	482	481	631	490	449	459	493	449	371	384	323
Steals	208	257	207	185	236	276	275	208	218	197	214	190	168	209
Blocks	88	91	119	86	101	128	109	78	112	111	97	106	91	109
Turnovers	724	854	645	680	725	785	650	663	749	618	720	666	571	372
Fouls	739	769	659	639	685	790	673	581	668	617	623	596	552	509

<sup>\*</sup> Led NCAA



Blocking out and tough interior defense helped Arkansas lead the Southeastern Conference with 38.0 rebounds a game last year while holding opponents to 66.5 points a game.

<sup>\*\*</sup> All-Time NCAA Record

# RECORDS // 100-POINT GAMES

# ARKANSAS' 125 CENTURY EFFORTS (Record: 120-5)

Opponent	Result	Score	Year
U.S. International	W	166-101	12/9/89
Troy State	W	137-70	12/10/96
Montevallo	W	131-63	2/5/94
Baylor	W	131-109	2/29/72
Texas Southern	W	129-63	12/28/93
Bethune-Cookman	W	128-46	12/4/91
Jackson State	W	126-88	12/29/89
Jackson State	W	124-74	11/22/96
Delaware State	W	123-66	12/11/93
Quincy College	W	123-60	1/2/91
Jackson State	W	123-76	12/21/92
Montevallo	W	122-64	2/25/95
Grambling	W	121-66	12/30/00
Centenary	W	121-94	12/6/94
Missouri	W	120-68	12/2/93
Texas	W	120-89	3/10/91
Loyola-Marymount	W	120-101	3/16/89
Providence	W	118-79	1/23/99
Tulsa	W	118-69	2/25/89
Auburn	W	117-105	1/15/94
Georgia State	W	117-76	3/15/91
Delaware State	W	117-75	12/26/89
Alcorn State	W	116-75	12/2/95
Northwestern (La.) State	W	115-47	12/20/00
Baylor	W	115-75	3/10/90
Mississippi State	W	115-58	2/20/93
Northeastern Illinois	W	114-56	11/16/97
Ole Miss	W	114-93	1/18/92
Louisiana Tech	W	114-97	12/15/90
Northeast Louisiana	W	114-92	12/31/90
Texas A&M	W	114-100	2/21/90
Texas Tech	W	113-86	1/12/91
Texas A&M	W	113-88	1/23/91
Rice	W	113-108	3/4/72
Kansas State	W	112-88	12/1/90
Rice	W	112-87	2/27/88
Northwestern (La.) State	W	111-76	12/4/93
Texas A&M	W	111-72	2/23/91
Rice	W	111-68	2/11/76
Auburn	W	110-92	1/4/91

Opponent	Result	Score	Year
Oklahoma	W	110-88	11/16/90
Baylor	L	110-111	3/2/71
Hardin Simmons	W	110-101	1/7/71
Florida State	W	109-92	1/21/91
Rice	W	109-80	3/9/91
Texas	W	109-100	1/25/90
Alabama-Birmingham	W	109-95	1/27/90
Southern Utah	W	109-76	1/24/89
TCU	W	109-99	2/19/74
Bethune-Cookman	W	108-42	12/2/97
LSU	W	108-105 (OT)	3/2/94
Texas A&M	W	108-61	3/8/91
Rice	W	108-72	3/10/89
Alabama State	W	108-65	12/15/82
TCU	W	108-65	2/10/79
TCU	W	108-77	3/5/64
Jackson State	W	107-78	11/22/00
Auburn	W	107-83	2/21/98
Vanderbilt	W	107-70	11/14/90
Houston	W	107-79	3/5/89
Pittsburg (Kan.) State	W	107-82	12/10/70
LSU	W	106-92	3/3/92
Baylor	W	106-74	2/26/91
Morgan State	W	106-57	12/13/86
Baylor	W	106-71	3/2/85
Rice	W	106-81	2/9/74
LSU	W	105-81	1/31/95
Kentucky	W	105-88	1/25/92
UNLV	L	105-112	2/10/91
South Alabama	W	105-90	11/29/89
Texas	W	105-82	2/8/89
Florida State	L	105-112 (OT)	1/18/89
Rice	W	105-79	3/3/73
Auburn	W	104-88	2/24/99
Missouri	W	104-93	12/5/95
Alabama-Birmingham	W	104-72	1/30/91
Rice	W	104-80	3/3/90
Missouri-St. Louis	W	104-78	1/6/73
TCU	W	104-94	3/5/63
Rice	W	104-84	1/30/62
Ole Miss	W	104-72	1953
Alabama Ctata	14/	102 40	10/01/07

Year	Opponent	Result	Score	Year
11/16/90	Jackson State	W	103-87	11/30/94
3/2/71	Tulsa	W	103-84	3/25/94
1/7/71	Texas	W	103-96 (OT)	2/4/90
1/21/91	South Alabama	W	103-71	1/2/89
3/9/91	Kansas	W	103-86	12/6/86
1/25/90	SMU	W	103-96	2/24/73
1/27/90	Rice	W	103-95	2/5/72
1/24/89	Alcorn State	W	102-59	12/28/99
2/19/74	Texas-Arlington	W	102-95	11/22/99
12/2/97	Tennessee	W	102-96	3/6/98
3/2/94	Alabama	W	102-81	2/16/94
3/8/91	Oregon	W	102-75	11/26/89
3/10/89	Eastern New Mexico	W	102-55	12/30/75
12/15/82	Rockhurst	W	102-72	12/9/71
2/10/79	Mississippi State	W	102-71	1953
3/5/64	Northern Arizona	W	101-75	3/12/96
11/22/00	Iowa	W	101-92	12/30/94
2/21/98	Tulsa	W	101-87	12/23/92
11/14/90	Kentucky	W	101-94	2/10/93
3/5/89	South Alabama	W	101-82	12/30/91
12/10/70	LSU	W	101-90	1/11/92
3/3/92	South Alabama	W	101-91	12/11/90
2/26/91	Texas	W	101-89	1/10/91
12/13/86	Alcorn State	W	101-55	12/15/87
3/2/85	Sedalia (Mo.) AAB	W	101-73	1946
2/9/74	Maryland-Eastern Shore	W	100-40	1/2/01
1/31/95	Texas A&M	W	100-84	1/20/90
1/25/92	Houston	W	100-89	1/22/90
2/10/91	Texas Tech	W	100-77	2/7/90
11/29/89	North Texas	W	100-77	12/30/98
2/8/89	Louisville	W	100-83	12/9/97
1/18/89	Ole Miss	W	100-87	2/5/98
3/3/73	Ole Miss	W	100-83	3/7/92
2/24/99	Rice	W	100-87	2/2/91
12/5/95	Texas	W	100-76	3/12/89
1/30/91	TCU	W	100-60	2/11/89
3/3/90	Texas A&M	W	100-97 (20T)	2/24/87
1/6/73	TCU	W	100-65	1/17/76
3/5/63	MacMurray (III.)	W	100-66	1/4/75
1/30/62	Western Kentucky	L	100-102	12/3/73
1953	Texas A&M	W	100-89	1/22/72
12/31/97	Oklahoma	L	100-115	1/5/71
11/30/95				

### **LARGEST WINNING MARGINS**

Winning Margin	Opponent	Score	Year
82	Bethune-Cookman	128-46	12/4/91
74	at Ozark Athletic Club	81-7	1925-26
68	Northwestern (La.) St.	115-47	12/20/00
68	Montevallo	131-63	2/5/94
67	Troy State	137-70	12/10/96
66	Bethune-Cookman	108-42	12/2/97
66	Texas Southern	129-63	12/28/93
66	Baylor	94-28	1944-45
65	U.S. International	166-101	12/9/89
64	Sedalia AAB	101-37	1945-46
63	Quincy College (PB)	123-60	1/2/92
61	Fort Smith High School Fac	ulty69-8	1923-24
60	Maryland-Eastern Shore	100-40	1/2/01
60	Baylor	90-30	1944-45
59	Texas A&M	80-21	1944-45
58	Northeastern Illinois	114-56	11/16/97
58	Fort Smith National Guard	64-6	1925-26

### LARGEST LOSING MARGINS

Losing Margin	Opponent	Score	Year
51	at Ole Miss	117-66	12/10/73
40	at Mississippi State	79-39	1951-52
38	Parks Clothiers AAU	66-28	1938-39
37	at Kentucky	76-39	1948-49
35	at Cincinnati	92-57	1/18/97
35	Cincinnati	97-62	1957-58

Losina			
Margin	Opponent	Score	Year
34	at Baylor	110-76	1/24/70
32	Pittsburgh (Honolulu, Hawai	ii)114-82	12/29/86
31	at Pittsburg State	51-20	1929-30
30	at Mississippi St.	84-54	2/8/03
30	at Oklahoma	87-57	12/5/98
30	at Texas Tech	98-68	1/12/71
29	LSU (New Orleans, La.)	85-56	3/13/03
29	at Cal Santa Barbara	109-80	12/1/73
29	at Kansas	81-52	12/1/65
29	Depaul (Buffalo, N.Y.)	59-30	1943-44

W

W

103-48

103-49

Alabama State

North Carolina A&T

### LARGEST SEC WINNING MARGINS

Winning Margin	Opponent	Score	Year
57	Mississippi State	115-58	2/20/93
34	Mississippi State	98-64	1/21/97
33	Auburn	75-42	2/11/97
29	Alabama	87-58	1/20/01
26	South Carolina	79-53	1/22/94
26	Ole Miss	87-61	1/5/94
25	LSU	82-57	1/11/97
24	Auburn	107-83	2/21/98
24	LSU	105-81	1/31/95
23	Tennessee	77-54	2/5/97
22	LSU	86-64	1/27/99
22	at Ole Miss	85-63	2/27/93
21	Alabama	102-81	2/16/94
21	at Ole Miss	114-93	1/18/92
21	Mississippi State	99-78	1/15/92

Winning Margin	Opponent	Score	Year
20	at Georgia	74-54	1/12/00
20	Mississippi State	82-62	2/13/99
20	Alabama	73-53	2/26/97
20	Vanderbilt	91-71	2/12/92

### LARGEST SEC LOSING MARGINS

Losing Margin	Opponent	Score	Year
30	at Mississippi St.	84-54	2/8/03
29	vs. LSU (New Orleans, La.)	85-56	3/13/03
25	at Auburn	101-76	1/6/96
21	at LSU	96-75	1/26/00
21	at Mississippi State	83-62	2/4/95
19	at LSU	75-56	2/22/03
19	at Ole Miss	73-54	1/25/03
19	at Ole Miss	71-52	1/29/97
18	at Auburn	73-55	2/5/00
18	Alabama	88-70	1/24/95
17	Georgia	81-64	1/18/03
17	at Vanderbilt	81-64	1/13/01
17	at Auburn	83-66	1/6/99
17	Ole Miss	91-74	1/2/97
16	Kentucky	66-50	2/19/03
16	at Ole Miss	81-65	2/25/98
16	at Georgia	86-70	2/10/98
16	at Mississippi State	93-77	2/23/97





### **INDIVIDUAL**

**Consecutive Games Started** 

96 Lee Mayberry, (11/27/88; 2/23/91) Most Games Played in a Career

139 Lee Mayberry, (89-92)

Consecutive Free Throws Made

48 Rickey Medlock, (12/21/74; 3/4/75, 20 games)

Consecutive Games with 3 pt. FG 60, Pat Bradley, (1997-98)

Most Points in Consecutive Games

82, Martin Terry, (35 at TCU, 2/20/73; 47 vs. SMU, 2/24/73)

### TEAM

**All-Time Record** 

1,377-742 (.650), 80 seasons

**All-Time Conference Record** 

701-408 (.632) All-Time SEC Record

113-79 (.589), 11 seasons

All-Time SWC Record

588-329 (.641), 68 seasons

All-Time Conference Tournament Record 37-21 (.638)

All-Time SEC Tournament Record 14-11 (.560)

All-Time SWC Tournament Record

23-10 (.697)

All-Time NCAA Tournament Record 39-26 (.600)

All-Time Record as a Banked Team

375-100 (.789): 168-12 at home (.933); 103-48 away (.682); 104-40 at neutral sites (.722)

All-Time Record as a Top 10 Ranked Team 190-43 (.815): 80-4 at home (.952); 47-21 away (.691); 63-18 at neutral sites (.778)

All-Time Record as a Top Five Team

113-24 (.825): 52-1 at home (.981); 28-15 away (.651); 33-8 at neutral sites (.805)

All-Time Record as the No. 1-Ranked Team

16-4 (.800): 8-0 at home (1.000); 6-2 away (.750); 2-2 at neutral sites (.500)

All-Time Record vs. Ranked Teams

63-86 (.423): 29-14 at home (.674); 6-37 away (.140); 28-35 (.444)

All-Time Record vs. Top 10 Teams

16-36 (.308): 10-3 at home (.769); 1-16 away (.059); 5-17 at neutral sites (.227)

All-Time Record vs. Top Five Teams

12-24 (.333): 6-3 at home (.667); 1-9 away (.100); 5-12 at neutral sites (.294)

All-Time Record vs. No. 1-Ranked Teams

1-7 (.125): 0-1 at home (.000); 0-2 away (.000); 1-4 at neutral sites (.200)

All-Time Record in Top 25 Match-ups (both teams ranked)

38-39 (.494): 13-4 at home (.765); 3-13 away (.188); 22-22 at neutral sites (.500)

**Barnhill Arena** 

313-103 (.752) **Bud Walton Arena** 

132-30 (.815)

All-Time Record at Little Rock/North Little Rock, Ark. 78-19 (.804)

All-Time Record at Pine Bluff, Ark.

28-2 (.933) **Consecutive Winning Seasons** 

26 (1924-49) Consecutive Non-Losing Seasons

28 (1924-51) Consecutive Season-Opening Wins

25 (1924-48)

Longest Winning Streak 31 Games (1927-29)

Consecutive Conference Wins 21 (1926-29)

**Consecutive Conference Losses** 9 (1970-71)

**Fewest Wins** 

5 (69-70, 70-71)

Fewest Losses

1 (27-28, 28-29)

**Fewest Points** 

519 (16 games 1926-27)

643 (20 games or more 1929-30)

Greatest Scoring Margin

19.2 (90-91)

**Lowest Scoring Average** 

28.0 (29-30, 643 in 23 games)

Worst Winning Percentage

.192 (5 wins 21 losses, 1970-71)

Most Points Allowed

3115 (1994-95; 39 games)

**Fewest Points Allowed** 374 (16 games; 1926-27)

448 (20 games or more 1925-26)

**Longest Losing Streak** 

10 games (1970-71)

**Fewest Personal Fouls** 

434 (1965-66)

**Fewest Rebounds** 

862 (1981-82)

**Smallest Victory Margin** 

61 one-point games (Last game 75-74 vs. Florida 3/5/99)

Smallest Defeat Margin

58 one-point games (61-60 vs. Tulsa, 11/30/02)

Most Points in a Loss

110 vs. Baylor 111 OT, 3/2/71

All-Time Overtime Record

33-23 (5-2 in 2 OT; 0-1 in 3OT)

**Last OT Game** 

Arkansas 94, Florida 92, 1/26/02

Last 2 OT Game

Arkansas 100, Texas A&M 97, 2/24/87

Last 3 OT Game

Houston 90, Arkansas 84, 2/9/80

Most OT Games in a Season

5 in 1985-86 (3 wins, 2 losses)

Most Points on Opponent Floor 117 (Arkansas 117, Auburn 105, 1/15/94)

Most Points Neutral Floor

120 (Arkansas 120, Texas 89, 3/10/91; Arkansas 120, Loyola-Marymount 101, 3/16/89)

Most Points 1st Half

78 vs. US International, 12/9/89

Most Points 2nd Half

88 vs. US International, 12/9/89

Most Points in OT

19 vs. LSU, 3/3/92; Arkansas 106, LSU 92

**Fewest Points, Both Teams** 

28 (SMU 17, Arkansas 11 in 1923)

**Fewest Points Allowed** 

6 (Arkansas 64, Fort Smith National Guard 6 in 1925) Modern Record for Fewest Points Allowed (since 1935)

14 (Arkansas 39, Baylor 14 in 1936)

**Fewest Turnovers** 

4 vs. Texas, 2/2/80

### **UA INDIVIDUAL HOME GAME RECORDS**

**Most Points Individual** 

47, Martin Terry vs. SMU, 2/24/73

Team

166 vs. U.S. International, 12/9/89

**Combined Teams** 

267, (UA 166, U.S. Int'l 101), 12/9/89

Most Field Goals Individual

20, Dean Tolson vs. Texas A&M, 3/2/74 Team

68 vs. U.S. International, 12/9/89

**Combined Teams** 

108, (UA 68, U.S. Int'l. 40), 12/9/89

Most Field Goals Attempted Individual 36, Dean Tolson vs. Texas A&M, 3/2/74

Team 101 vs. U.S. International, 12/9/89

**Combined Teams** 

201, (UA 97, W. Kentucky, 104), 12/3/74

Most Free Throws Individual

22, Martin Terry vs. Texas A&M, 1/22/72 Team

41, vs. Rice, 2/5/72

**Combined Teams** 

72, (UA 41, Rice 31), 2/5/72

Most Free Throws Attempted Individual:

24, Martin Terry vs. Texas A&M, 1/22/72

Team 55, vs. Rice, 2/5/72

**Combined Team** 

**Combined Teams** 

96, (UA 55, Rice 41), 2/5/72

Most Rebounds Individual

23, Nick Davis vs. Jackson State, 11/21/97

114, (UA 50, W. Kentucky 64), 2/3/74

Team

77 vs. Jackson St., 11/22/02



Charles Tatum scored a career-high 20 points in Arkansas' last win over a top-five ranked team, the 67-59 victory over No. 5 Alabama on



Arkansas played a school-record five overtime games in 1986. Mike Ratliff's 18 points helped the Hogs down Ohio State, 79-70, in one of



# **ALL-TIME SERIES**

STANDINGS	
Air Force	1-1
Alabama	21-15
Alabama-Birmingham Alabama State	2-0 6-0
Alaska-Anchorage	1-0
Alcorn State Albright (Pa.)	3-0 0-1
American University (PR)	0-1
Arizona Arizona State	6-2 1-0
Arkansas State	5-0
Arkansas Tech Auburn	1-0 <b>16-10</b>
Austin Peay	1-0
Baptist College Baylor	1-0 93-46
Bethune-Cookman	3-40
Biscayne Boise State	1-0 1-0
Brigham Young	0-1
Butler	0-1 1-0
California Cal State-Fullerton	1-0
California Hayward	1-0
Canisius (N.Y.) Centenary	0-1 21-4
Central Arkansas	4-0
Central Florida Central Missouri College	1-0 1-0
Central Missouri State	3-0
Central Oklahoma State Chaminade	2-0 1-0
Chicago State	1-0
Cincinnati City College, N.Y	1-3 2-0
Clemson	1-0
Coastal Carolina College of Ozarks	2-0 3-0
Connecticut	0-1
Cornell	0-1
Creighton Culver-Stockton (Mo.)	1-1 1-0
Dayton	1-0
Delaware State Denver University	2-0 1-0
DePaul	0-1
Drake Drury College	1-0 10-1
Duke	2-1
East Central Oklahoma Eastern Kentucky	3-0 1-0
East New Mexico	1-0
East Tennessee State Elon	1-0 1-0
Florida	7-6
Florida A&M Florida State	1-0 1-1
Fordham	1-1
Fresno State Georgetown	1-0 2-2
Georgia	11-6
Georgia Southern Georgia State	1-0 2-0
Georgia Tech	1-3
Grambling Hardin-Simmons	<b>2-0</b> 3-1
Hawaii	2-0
Hendrix Hofstra	8-0 2-0
Holy Cross	1-0
Houston Idaho State	21-16 0-2
Illinois	0-3
Illinois State Indiana	0-1 0-1
Indiana State	2-2
Iowa Iowa State	2-4 1-2
Jackson State	12-0
Kansas	4-8
Kansas State Kent State	3-7 1-0
Kentucky	7-17
Kentucky Wesleyan Lamar Tech	0-1 1-0
LaSalle	0-1
Long Island Louisiana-Lafayette	0-1 1-1
Louisiana-Monroe	6-1
Louisiana State Louisiana Tech	24-12 3-0
Louisville	3-3
Loyola (Calif.) Loyola (Chicago)	3-0 0-1
Loyola (New Orleans)	1-0

MacMurray (III.) Maine	1-0 1-0
Maryland	1-1
Marquette Maryland-Eastern Shore	1-0 1-0
Massachusetts	0-2
McNeese State Memphis	1-0 11-10
Mercer	4-0
Mexico University Miami, Florida	1-0 0-1
Michigan	2-3
Michigan State Minnesota	0-2 2-1
Mississippi (Ole Miss)	<b>34-18</b> 1-0
Mississippi College Mississippi State	22-12
Mississippi Valley Missouri	2-0 15-16
Missouri-St. Louis	4-1
Missouri Western Montevallo	1-0 3-0
Morgan State	1-0
Murray State Nebraska	4-2 6-2
Nevada-Las Vegas	1-2
New Mexico State New York University	2-0 0-3
North Carolina	3-3
North Carolina A&T North Carolina-Greensboro	2-0 1-0
North Carolina State	0-1
Northern Arizona North Texas	1-0 <b>11-0</b>
Northeastern Illinois	1-0
NE Oklahoma State NW Oklahoma State	24-0 1-0
Northwestern (La.) State	5-1
Notre Dame Ohio State	1-0 2-1
Oklahoma	12-9
Oklahoma State Oklahoma City	<b>14-35</b> 8-4
Oral Roberts	6-2
Oregon Oregon State	3-0 0-1
Ouachita Baptist	1-0
Penn State Pepperdine	1-0 1-0
Pittsburg (Kan.) State	15-8
Pittsburgh Princeton	2-2 1-0
Providence Purdue	1-1 1-1
Quincy College	1-0
Rice Rider College	100-40 1-0
Rockhurst	4-0
St. John's St. Peter's	1-1 2-0
Saint Louis	3-7
Samford Sam Houston State	2-0 2-0
San Diego State	2-0
San Francisco San Francisco State	2-0 0-1
Santa Clara	1-0
Siena Southeast Missouri State	1-0 <b>3-1</b>
Southeastern Louisiana	2-0
Southeastern Oklahoma State South Alabama	9-2 4-0
South Carolina	9-4
South Dakota Southern	1-0 1-0
Southern Colorado	1-0
Southern California Southern Illinois	0-2 2-2
Southern Methodist	94-58
Southern Mississippi Southern Utah	4-1 2-0
Southwest Texas St.	2-0
SW Kansas State Southwestern (Tenn.)	0-1 1-0
Southwest Missouri State	14-5
Stanford Stephen F. Austin	0-1 1-0
St. Joseph's (Pa.)	1-0
Syracuse Tennessee	1-0 <b>9-9</b>
Tennessee-Chattanooga Tennessee Martin	1-0
Tennessee Martin Tennessee State	2-0 2-0
Texas	84-64
Texas-Arlington Texas-Pan American	5-0 1-0
Texas A&M Texas Christian	96-50 104-38
ao omiotian	107 00

Texas-San Antonio	3-0
Texas Southern	3-0
Texas Tech	38-37
Texas Wesleyan	1-0
Toledo	1-0
Troy State	1-1
Tulane	5-0
Tulsa	33-23
U.C. Santa Barbara	0-1
UCLA	1-2
U.S. International	1-0
Utah	0-1
Utah State	0-1
Vanderbilt	9-6
Villanova	0-3
Virginia	3-4
Virginia Military	2-1
Wabash	1-0
Wake Forest	2-4
Washburn	0-1
Washington (Mo.)	2-0
Washington State	0-1
Weber State	2-0
Western Carolina	1-0
Western Illinois	2-0
Westminster (Pa.)	0-1
West Texas State	2-1
Western Kentucky	4-2
Wichita State	1-1
Wisconsin-Parkside	1-0
Wyoming	2-1
ALL-TIME SERIE	S

## **RESULTS**

Air Ford	e	
Tied 1-1		
Away: 0-	1	
Neutral:	1-0	
1975-76	L 59-58	Α
1976-77	W 72-54	N (LR)
		, ,

Alabama	a	
Arkansas	leads 21-15	5
Since UA	Joined the	SEC in '91-92: U/
leads 14-	12	
Home: 9-	3	
Away: 4-1	10	
Neutral: 8	3-2	
1947-48	W 42-35	N (Memphis)
1949-50	W 41-33	N (Okla. City)
1950-51	W 46-34	N (Okla. City)
1954-55	L 84-67	N (Houston)
1960-61	W 83-76	N (LR)
1967-68	L 82-65	A
1968-69	W 52-48	N (LR)
1986-87	L 87-76	Α
1987-88	W 80-55	N (LR)
1990-91	W 93-70	N (Charlotte)
1991-92	L 65-63	Α
	W 90-87	Н
	L 90-89	N (Birmingham)
1992-93	W 74-66	Н
	L 93-82	Α
1993-94	L 66-64	Α
	W 102-81	Н
1994-95	L 88-70	Н
	W 86-80	A
	111 00 50	

	VV 09-30	N (Allalli
1995-96	W 71-63	Α`
	L 98-89	Н
1996-97	W 72-68	Α
	W 73-53	Н
1997-98	W 77-70	H
	L 65-63	Α
1998-99	L 67-60	Н
	L 84-79	Α
1999-00	L 73-64	Α
	W 81-66	Н
2000-01	W 87-58	Н
	W 66-63	Α
2001-02	L 109-94	Α
	W 67-59	Н
2002-03	L 61-51	A
	W 81-70	Н

### Alabama-Birmingham Arkansas leads 2-0

Home: 1-	0		
Away: 1-0	)		
1989-90	W	109-95	Α
1990-91	W	104-72	Н

1982-83	W 108-65	Н	Austin F	Peav
1983-84	W 86-80	Н		leads 1-0
1985-86	W 87-69	N (LR)	Home: 1-	
1991-92 1997-98	W 96-80 W 103-48	N (PB) H	1983-84	W 68-63
1998-99	W 73-43	H	Baptist	College
				leads 1-0
	Anchorage		Home: 1-	
Neutral: 1	leads 1-0		1984-85	W 74-55
1980-81	W 92-58	N (PB)	Baylor	
				leads 93-
Alcorn S	it. leads 3-0		Home: 53 Away: 36	
Home: 2-			Neutral: 4	
	W 101-55	Н	1923-24	L 33-29
1995-96	W 116-75	Н	1004.05	W 28-14
1999-00	W 102-59	Н	1924-25	W 39-14 W 23-14
Albright	(Pa.)		1925-26	W 22-9
Albright I	eads 1-0			W 19-14
Away: 0-1 1943-44	L 47-40	Α	1927-28	W 59-21 W 34-21
1943-44	L 47-40	A	1928-29	W 59-24
America	n Universi	ity (PR)	100	W 71-23
	leads 1-0		1929-30	W 30-23
Away: 0-1 1997-98	L 64-59	A	1930-31	W 27-21 L 29-27
1331-30	L 04-33	^	1000 01	W 29-25
Arizona			1931-32	L 34-28
Arkansas Home: 2-	leads 6-2		1932-33	W 42-31 W 34-19
Away: 1-0			1002 00	W 39-30
Neutral: 3	3-1		1933-34	W 31-29
1948-49 1952-53	W 65-44 W 68-51	H N (Dallas)	1934-35	L 31-20 W 37-27
1966-67	W 65-61	N (Los Angeles)		W 48-30
	L 89-77	N (New York)	1935-36	W 44-26
1991-92	W 65-59 W 86-80	H A	1936-37	W 39-14 L 25-22
1993-94	W 91-82	N (Charlotte)		W 42-24
1995-96	L 83-73	Н	1937-38	L 54-47 W 54-45
Arizona	St.		1938-39	W 46-38
	leads 1-0		1000 40	W 40-36
Neutral: 1	I-0 W 97-90	N	1939-40	L 40-24 L 47-39
1330 31	W 37 30	14	1940-41	W 62-48
Arkansa	s St. leads 5-0		1941-42	W 36-31 W 53-43
Home: 4-			1341-42	W 50-45
Away: 1-0	)		1942-43	W 68-25
1924-25	W 31-9	Н	1943-44	W 40-38 W 45-28
1925-26 1926-27	W 32-14 W 42-12	H H	1943-44	W 36-34
1947-48	W 76-59	A	1944-45	W 94-28
1986-87	W 67-64	Н	1045 40	W 90-30
Arkansa	s Tech		1945-46	W 49-37 L 40-28
	leads 1-0		1946-47	W 55-50
Home: 1-1 1950-51	0 W 50-45	Н	1947-48	W 68-57 L 42-38
1930-31	W 30-43	La Company	1017 10	L 55-47
Auburn	11. 40 46	1 10 10 10 10	1948-49	L 41-37 W 52-46
	leads 16-10	SEC in '91-92: UA	1949-50	L 60-49
leads 16-9	9		1050 51	L 52-42
Home: 10 Away: 5-7			1950-51	W 69-55 W 55-44
Neutral: 1			1951-52	W 58-44
1967-68	L 65-58	N (Okla. City)		W 54-38
1991-92	W 110-92 W 82-74	H A	1952-53	L 44-39 W 49-47
1992-93	L 100-89	Н		L 74-68
1002.04	L 81-80	A	1953-54	L 63-59 W 73-51
1993-94	W 117-105 W 91-81	H	1954-55	W 73-63
1994-95	L 104-90	A	1055 50	W 75-72
1995-96	W 68-66 L 101-76	H A	1955-56	L 63-67 W 85-64
	W 87-77	Н	105-	W 36-31
1996-97	W 56-55 W 75-42	A H	1956-57	L 52-51 L 67-61
1997-98	W 75-42 W 79-65	A	1957-58	W 68-53
	W 107-83	Н	1050 50	W 79-55
1998-99	L 83-66	A	1958-59	W 60-57

Austin Peay Arkansas lea		
Home: 1-0 1983-84 W	68-63 I	

Dontiet Callege	
Baptist College	
Arkansas leads 1-0	
Home: 1-0	
1984-85 W 74-55	H

Baptist	College	
Arkansas	leads 1-0	
Home: 1-	0	
1984-85	W 74-55	H

1			
	Baylor		
ı	Arkansas	leads 93-4	6
ı	Home: 53	3-11	
	Away: 36	-33	
	Neutral: 4	4-2	
ı	1923-24	L 33-29	Α
ı		W 28-14	Α
ı	1924-25	W 39-14	Н
ı		W 23-14	Н
ı	1925-26	W 22-9	Α

	W 23-14	H
1925-26	W 22-9	1
	W 19-14	1
1927-28	W 59-21	1
	W 34-21	1
1928-29	W 59-24	H
	W 71-23	H
1929-30	W 30-23	1
	14/07/04	

Arizona Arkansas	St. leads 1-0	
Neutral:	1-0	
1990-91	W 97-90	N

Arkansa Arkansas Home: 4-	leads 5-0		
Away: 1-0	)		
1924-25	W 31-9	Н	
1925-26	W 32-14	Н	
1926-27	W 42-12	Н	
1947-48	W 76-59	Α	
1986-87	W 67-64	Н	

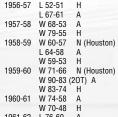
	leads 1-0	
Home: 1- 1950-51	W 50-45	Н
Auburn	loade 16 1	

Arkansas	ieaus io-it		
Since UA	Joined the	SEC in '91-92: L	J
leads 16-9	9		
<b>Home</b> : 10	-2		
Away: 5-7			
Neutral: 1	-1		
1967-68	L 65-58	N (Okla. City)	
1991-92	W 110-92	H	

1993-94	W 117-105	Α	
	W 91-81	Н	
1994-95	L 104-90	Α	
	W 68-66	Н	
1995-96	L 101-76	Α	
	W 87-77	Н	
1996-97	W 56-55	Α	
	W 75-42	Н	
1997-98	W 79-65	Α	
	W 107-83	Н	
1998-99	L 83-66	Α	
	W 104-88	Н	
1999-00	L 73-55	Α	
	W 64-55	Н	
	W 75-67	Ν	(Atlanta)
2000-01	W 82-72	Н	
	L 71-63	Α	
2001-02	W 83-77	Α	
	W 62-60	Н	
2002-03	L 52-37	Н	
	I CO E 4	Λ	

L 69-54

W 27		Α	
L 29-		Н	
W 29		Н	
L 34-		Α	
W 42		Α	
W 34	-19	Н	
W 39		Н	
W 31	-29	Α	
L 31-	20	Α	
W 37		Н	
W 48	-30	Н	
W 44	-26	Α	
W 39	-14	Α	
L 25-		Н	
W 42	-24	Н	
L 54-		Α	
W 54		Α	
W 46		Н	
W 40		Н	
L 40-		Α	
L 47-		Α	
W 62		Н	
W 36		Н	
W 53		Α	
W 50		Α	
W 68		H	
W 40		Н	
W 45		A	
W 36		A	
W 94	-28	Н	
W 90		Н	
W 49		A	
L 40-		A	
W 55		H	
W 68	-50 -57	H	
L 42-		Α	
L 55-		A	
L 41-		Ή	
W 52		А	
L 60-			(LR)
L 52-		A	(LN)
W 69		Н	
W 55		A	
W 58			(Dallas)
W 54		A	(Dallas)
L 44-			
W 49		Н	
		A	
L 74- L 63-		A	
W 73		Н	
W 73			
		H	
W 75		A	(Houston)
L 63-			(Houston)
W 85		A	
W 36	-31	н	







1963-64



A CONT



1964-65	L 84-75	Α
1965-66	W 78-73 W 78-59	Н
1900-00	W 76-59 L 82-71	H A
1966-67	L 65-53	A
1300 07	L 68-55	H
1967-68	L 80-69	A
	L 71-64	Ĥ
1968-69	L 74-72	Н
	L 66-54	Α
1969-70	L 110-76	Α
	W 76-75	Н
1970-71	L 92-91	Α
1071 75	L 110-111 (OT)	Н
1971-72	L 93-84	A
1070.70	W 131-109	Н
1972-73	L 76-70 W 76-74	Н
1973-74	W 76-74 L 94-68	A
1973-74	W 92-62	Н
1974-75	L 73-69	A
1314 13	W 83-64	H
1975-76	L 84-81	A
10.0.0	W 86-64	Ĥ
1976-77	W 68-59	Α
	W 77-73	Н
1977-78	W 56-55 (OT)	Α
	W 82-56	Н
1978-79	L 70-67	Н
	W 71-62	Α
1979-80	W 71-57	H
1000 03	W 70-51	Α
1980-81	L 67-58	A
1001 00	W 67-50	Н
1981-82	W 70-58 L 56-55 (OT)	H
1982-83	W 65-60	Н
1302-03	W 81-66	А
1983-84	W 57-50	A
. 500 0 1	W 63-44	H
1984-85	W 64-57 (OT)	Α
	W 106-71	Н
1985-86	W 81-76 (OT)	Н
	L 65-64	Α
1986-87	L 83-82	Α

### Bethune-Cookman Arkansas leads 3-0 Home: 3-0

1987-88

1988-89

1989-90

1990-91

W 71-67

W 70-62

L 58-57

W 88-58

W 89-54

W 99-84

L 82-77

W 73-68

W 115-75

W 106-74

н

A

Н

N (Dallas)

1989-90 W 91-61 H 1991-92 W 128-46 H 1997-98 W 108-42 H

Biscayne Arkansas leads 1-0 Neutral: 1-0

1981-82 W 91-61 N (LR) **Boise State** 

Arkansas leads 1-0 Home: 1-0 1975-76 W 72-56 H

**Brigham Young** Brigham Young leads 1-0 Neutral: 0-1 1947-48 L 68-58 N (Los Angeles)

Rutler Butler leads 1-0 Away: 0-1

1930-31 L 31-21 A California Arkansas leads 1-0

1986-87 W 74-58 N (Honolulu) Cal State-Fullerton

Arkansas leads 1-0 Neutral: 1-0 1977-78 W 61-58 N (Albuquerque, N.M.)

California Hayward Arkansas leads 1-0 Home: 1-0 W 89-59 H

Canisius (N.Y.) Canisius leads 1-0 Away: 0-1 1948-49 L 60-51

Centenary Arkansas leads 21-4 Home: 12-3 Away: 6-1 Neutral: 3-0 1925-26 W 69-21 W 43-9 1959-60 W 75-55 W 71-61 1960-61 W 90-61 1965-66 1966-67 L 81-80 W 85-65 1967-68

W 90-82 N (LR) 1968-69 W 64-61 W 79-50 W 56-48 N (LR) 1970-71 W 71-61 L 80-72 1972-73 1973-74 L 98-96 1974-75 1978-79 L 74-72 W 77-57 1979-80 W 65-53

W 70-62 W 78-64 1980-81 1981-82 W 87-60 1982-83 W 79-51 W 61-48 1997-98 1999-00 W 73-55 N (NLR) 2000-01 W 88-57 2002-03 W 75-51

Central Arkansas Arkansas leads 4-0 Home: 1-0

Away: 3-0 1933-34 W 54-30 1935-36 W 42-38 W 66-27 1946-47 W 59-39

Central Florida Arkansas leads 1-0 Neutral: 1-0 1984-85 W 59-45 N (PB)

Central Missouri College Arkansas leads 1-0

1951-52 W 52-42 H Central Missouri St.

Arkansas leads 3-0 Home: 3-0 1937-38 W 43-36 H 1939-40 W 60-46 H 1941-42 W 44-36

Central Oklahoma St. Arkansas leads 2-0 Home: 2-0 1941-42 W 43-23 W 42-25

Chaminade Arkansas leads 1-0 Neutral: 1-0 1991-92 W 99-84 N (Maui)

Chicago St. Arkansas leads 1-0 Neutral: 1-0 1987-88 W 78-68 N (PB)

Cincinnati Cincinnati leads 3-1 Home: 0-1 Away: 0-1 Neutral: 1-1 1957-58 L 97-62 N (Lawrence, Kan.) 1994-95 W 84-75 N (Honolulu) 1995-96 L 82-67 1996-97 L 92-57

City College, N.Y. Arkansas leads 2-0 Away: 2-0 1943-44 W 39-37 1944-45 W 59-47

Clemson Arkansas leads 1-0 Neutral: 1-0

1961-62 W 62-60 (Greenville, S.C.)

**Coastal Carolina** Arkansas leads 2-0 Neutral: 2-0

1987-88 W 81-59 N (LR) 1992-93 W 93-74 N (LR)

College of the Ozarks Arkansas leads 3-0 Away: 3-0 1924-25 W 27-18 1927-28 W 53-27

W 59-20 Connecticut Connecticut leads 1-0

Neutral: 0-1 1996-97 L 74-64 N (New York)

Cornell Cornell leads 1-0 Neutral: 0-1 1972-73 L 78-77 N (LR)

Creighton Tied 1-1 Away: 0-1 Neutral: 1-0 1932-33 L 29-28 A 1962-63 W 73-61 N (Okla. City)

Culver-Stockton (Mo.) Arkansas leads 1-0 Home: 1-0 1947-48 W 68-36 H

Davton Arkansas leads 1-0 1989-90 W 86-84 N (Austin)

Delaware St. Arkansas leads 2-0 Home: 1-0 Neutral: 1-0 1989-90 W 117-75 N (LR) 1993-94 W 123-66 H

Denver University Arkansas leads 1-0 Neutral: 1-0 1944-45 W 50-36 N (Okla City)

DePaul DePaul leads 1-0 Neutral: 0-1 1943-44 L 59-30 N (New York)

Arkansas leads 1-0 Home: 1-0 1936-37 W 31-22 H

**Drury College** Arkansas leads 10-1 Home: 7-0 Awav: 3-1 1927-28 W 39-20 1928-29 W 52-25 W 42-22 L 28-25 1929-30 W 45-26 1931-32 W 35-14 1938-39 W 44-21 W 27-19 1940-41 W 62-17 W 46-20 1942-43 W 42-29

Duke Arkansas leads 2-1 Neutral: 2-1 1989-90 L 97-83 1990-91 W 98-88 N (Denver) N (New York) 1993-94 W 76-72 N (Charlotte)

East Central Oklahoma Arkansas leads 3-0 Home: 2-0 Away: 1-0 Away: 1-0 1934-35 W 50-21 A 1041-42 W 54-28 H

W 50-35

1942-43

Eastern Kentucky Arkansas leads 1-0 Neutral: 1-0

1980-81 W 80-74 N (LR)

**Eastern New Mexico** Arkansas leads 1-0 Home: 1-0 1975-76 W 102-55 H

East Tennessee St. Arkansas leads 1-0 Home: 1-0 1983-84 W 79-50 H

Arkansas leads 1-0 Home: 1-0 2001-02 W 96-52 H

Florida Arkansas leads 7-6 Since UA Joined the SEC in '91-92: Same Away: 1-5 Neutral: 1-0 1991-92 W 75-62 1992-93 L 94-74 W 99-87 1993-94 1994-95 W 94-85 1995-96 W 75-60 1996-97 L 75-62 1997-98 W 89-84 1998-99 L 74-61 A N (Atlanta) W 75-74 1000-00 L 80-71 н

W 94-92 (OT) H 2001-02 2002-03 L 77-66 Florida A&M Arkansas leads 1-0

1994-95 W 97-57 H

L 73-63

2000-01

Home: 1-0

Florida St. Tied 1-1 Away: 1-0 Neutral: 0-1 1988-89 L 112-105 (OT) N (LR) 1990-91 W 109-92 A

Fordham Tied 1-1 Neutral: 1-1 1967-68 L 80-73 N (Okla. City) 1983-84 W 62-61 N (Anchorage)

Fresno St. Arkansas leads 1-0 Neutral: 1-0 1997-98 W 70-69 N (Phoenix)

Georgetown Tied 2-2 Awav: 0-1 Neutral: 2-1 1984-85 L 56-39 A 1993-94 W 85-73 N (Okla. City) N (Memphis) N (Boise, Idaho) W 97-79 1994-95 2000-01 L 63-61

Georgia Arkansas leads 11-6 Since UA Joined the SEC in '91-92: Same Home: 5-1 Away: 2-4 Neutral: 4-1 1991-92 L 87-78 W 73-60 A N (Birmingham) 1992-93 W 97-79 W 65-60 W 74-65 N (Lexington) 1993-94 N (Memphis) W 95-83 1994-95 W 84-82 1995-96 L 71-59 W 79-74 1996-97 L 65-63 N (Memphis) 1997-98 L 86-70 1998-99 W 82-79 W 74-54 W 71-64 1999-00 N (Atlanta) 2000-01 W 82-67 2001-02 L 81-67 2002-03 L 81-64

Georgia Southern Arkansas leads 1-0 Home: 1-0 1971-72 W 93-91 H

Georgia St. Arkansas leads 2-0 Home: 1-0 Neutral: 1-0 1972-73 W 70-39 H 1990-91 W 117-76 N (Atlanta)

Georgia Tech Georgia Tech leads 3-1 Away: 0-2 Neutral: 1-1 1961-62 W 72-42 N (Greenville, S.C.) 1964-65 L 93-83 1965-66 L 88-75 1984-85 L 72-52 N (Honolulu)

Grambling St. Arkansas leads 2-0 Home: 1-0 Neutral: 1-0 1986-87 W 84-65 N (PB) 2000-01 W 121-66 H

Hardin-Simmons Arkansas leads 3-1 Home: 3-0 Away: 0-1 1964-65 W 68-63 H 1970-71 L 112-96 W 110-101 H 1977-78 W 86-55

Hawaii Arkansas leads 2-0 Away: 2-0 1977-78 W 79-60 A W 78-53

Hendrix Arkansas leads 8-0 1923-24 W 28-18 W 39-21 1924-25 W 40-16 W 34-25 Н 1925-26 W 43-25 W 39-21 1927-28 W 69-30 Н

Hofstra Arkansas leads 2-0 Home: 1-0 Neutral: 1-0 1974-75 W 63-58 H 1977-78 W 95-70 N (PB)

W 50-24

**Holy Cross** Arkansas leads 1-0 Neutral: 1-0 1992-93 W 94-64 N (Winston Salem, N.C.)

Houston Arkansas leads 21-16 Home: 13-3 Away: 6-12 Neutral: 2-1 1975-76 L 72-71 W 92-47 W 81-70 1976-77 W 82-80 W 80-74 1977-78 W 84-65 L 84-75 L 70-69 W 62-61 1978-79 W 78-58 1979-80 W 60-57 L 90-84 (OT) A 1980-81 L 57-54 W 70-55 W 67-66 1981-82 L 55-53 W 84-69 L 75-60 N (Dallas) 1982-83 L 74-66 L 64-61 W 73-68 1983-84

L 57-56

L 78-73 W 73-59

1984-85

N (Dallas)



1985-86	L 87-85 (0 L 93-83	Á
1986-87	L 60-55 L 57-54	A H
1987-88	W 71-62 L 82-77	H A
1988-89	W 88-87 W 107-79	A H
1989-90	W 82-78 W 100-89	A H
1990-91	W 96-84 W 95-79	N (Dallas) H
1990-91	W 81-74	A
Idaho St Idaho St.		
Neutral: 0	-2	N (Oldo City)
1967-68 1971-72	L 88-73	N (Okla. City) N (Logan, Utah)
Illinois	ada 2 O	
Away: 0-1		
Neutral: 0 1949-50	L 65-53	A
2001-02 2002-03	L 94-91 L 62-58	N (Chicago) N (NLR)
Illinois S		` ′
Illinois St Home: 0-	. leads 1-0	
1972-73	L 81-67	Н
Indiana Indiana le	ads 1-0	
Away: 0-1 1949-50	L 75-50	Α
Indiana		
Tied 2-2 Home: 2-0		
Away: 0-1		
Neutral: 0 1972-73	W 80-75	Н
1973-74 1975-76	L 92-82 W 91-71	A H
1978-79	L 73-71	N (Cincinnati)
lowa lowa lead		
Neutral: 2 1965-66	L 77-75	N (El Paso)
1984-85	L 71-52 W 63-54	N (Honolulu) N (Salt Lake City)
1994-95 1998-99	W 101-92 L 82-72	N (Honolulu) N (Denver)
1333 00	L 77-71	N (Hilo, Hawaii)
Iowa St. I	eads 2-1	
Away: 0-1 Neutral: 1	-1	
1970-71 1971-72	L 86-77 L 96-93	A N (LR)
1984-85	W 84-79 (0	OT) N (Honolulu)
Jackson Arkansas	St. leads 12-0	
Home: 9-0 Neutral: 3	)	
1990-91	W 126-88	N (LR)
1991-92 1992-93	W 89-66 W 123-76	N (LR) N (PB)
1993-94 1994-95	W 96-80 W 103-87	H
1995-96	W 86-77	Н
1996-97 1997-98	W 124-74 W 97-71	H H
1998-99 1999-00	W 83-72 W 98-60	H H
2000-01 2002-03	W 107-78 W 81-44	H H
Kansas		
Kansas le Home: 2-2		
Away: 1-4 Neutral: 1		
1946-47	L 53-52	N (Kansas City)
1961-62 1962-63	L 85-74 W 64-62 (0	A OT) H
1963-64	L 73-60 L 65-60	A H

L 65-60 L 81-52

L 73-57

W 67-63 W 78-72

L 89-78

1986-87 W 103-86 H 1990-91 L 93-81 N

A N (LR)

N (Charlotte)

1964-65

1965-66

1966-67

1976-77

1977-78

1985-86

9 9 NCAA

Kansas State Kansas St. leads 7 Home: 2-0 Away: 1-2 Neutral: 0-5 1946-47 L 56-41	N (Kansas City)	1950-51 W 6 1958-59 L 67 1961-62 W 8 1962-63 L 72 1977-78 W 6 1979-80 L 56 1980-81 W 8
1956-57 L 70-56 1974-75 L 72-71		L 72
1976-77 W 80-65 1979-80 L 66-57	H N (PB)	1991-92 W 1 W 1
L 71-53	N (Lincoln, Neb.)	1992-93 W 9 W 8
1981-82 L 65-64 1990-91 W 112-8	(OT) N (Kansas City) N (Dallas) 8 H	1993-94 W 8 W 1
1991-92 W 70-59	A	1994-95 W 1 W 9
Kent St. Arkansas leads 1-0	افر	1995-96 W 7 W 9
Neutral: 1-0 1981-82 W 91-49	N (LR)	1996-97 W 8 L 66
	(2)	1997-98 W 6 W 8
Kentucky Kentucky leads 17- Since UA Joined th	7 e SEC: UK leads 12-7	1998-99 W 8 W 8
Home: 4-2 Away: 2-7 Neutral: 1-8		1999-00 L 96 L 78 W 6
1945-46 L 62-46	A	2000-01 W 5
1948-49 L 76-39 1949-50 L 57-53	A N (LR)	W 8 W 7
1977-78 L 64-59 1991-92 W 105-8	N (St. Louis)	2001-02 L 75 L 67
1992-93 W 101-9	4 H	2002-03 W 7 L 75
L 92-81 1993-94 W 90-82 L 90-78	A A N Memphis)	L 85
1994-95 W 94-92	H	Louisiana Te Arkansas leads
1995-96 L 88-73 L 95-75	(OT) N (Atlanta) A N (New Orleans)	Home: 1-0 Neutral: 2-0
1996-97 L 83-73 1997-98 L 80-77	H (OT) A	1986-87 W 9 1990-91 W 1
L 99-74 1998-99 W 74-70	N (Atlanta)	2002-03 W 7
L 76-63 1999-00 L 60-55	N (Atlanta) A	Louisville Tied 3-3
W 86-72 2000-01 W 82-78		Home: 0-1 Away: 1-0
L 87-78	N (Nashville)	Neutral: 2-2 1978-79 W 7
2001-02 L 71-58 2002-03 L 66-50	A H	1980-81 W 7
Kentucky Wesley		1981-82 L 65 (Kno
Kentucky Wesleyan Neutral: 0-1 1969-70 L 76-75		1988-89 L 93 1996-97 L 91 1997-98 W 1
	N (Lalayette, La.)	
Lamar Tech Arkansas leads 1-0		Loyola-Mary Arkansas leads
Home: 1-0 1963-64 W 86-80	н	Home: 1-0 Neutral: 2-0
LaSalle		1947-48 W 6 (Sar
LaSalle leads 1-0		1979-80 W 7 1988-89 W 1
<b>Away:</b> 0-1 1947-48 L 69-58	Α	
Long Island Long Island leads 1	1-0	Loyola-Chica Loyola-Chicag Home: 0-1
Away: 0-1 1948-49 L 56-42	A	1962-63 L 81
Louisiana-Lafay	ette	Loyola-New Arkansas leads
Tied 1-1 Home: 1-0		Neutral: 1-0 1965-66 W 6
Away: 0-1 1963-64 W 71-65 1969-70 L 94-85	H A	MacMurray ( Arkansas leads
Louisiana-Monro		<b>Home:</b> 1-0 1974-75 W 1
Arkansas leads 6-1 Home: 4-0		Maine
Neutral: 2-1 1979-80 W 74-51	N (PB)	Arkansas lead: Home: 1-0
1982-83 W 89-76	H ` ′	2001-02 W 6
1990-91 W 114-9 1992-93 L 87-78	2 N (PB) N (LR)	Maryland
1995-96 W 75-67 1998-99 W 92-70	Н `	Tied 1-1 Home: 1-0
2000-01 W 99-59		Away: 0-1

2000-01 W 99-59

Arkansas leads 24-12

1949-50 L 62-46 A

Since UA Joined the SEC in '91-92: UA

Louisiana St.

leads 20-7

Away: 9-5

Home: 10-2

Neutral: 5-5

	_	-	
			1
	1950-51 1958-59	W 64-50 L 67-58	N (LR) N (Shreveport)
	1961-62		OT)N (Shreveport)
	1962-63	L 72-70	N (LR)
l	1977-78 1979-80	W 67-62 L 56-55	A N (LR)
	1980-81	W 86-76	N N
	1991-92	L 72-56 W 101-90	N (New Orleans)
	1992-93	W 106-92 W 91-79 W 88-75	(OT) H A H
	1993-94	W 84-83 W 108-105	Н
	1994-95	W 105-81 W 92-90	H A
	1995-96	W 76-68 W 94-79	H A
	1996-97	W 82-57 L 66-64	H A
	1997-98	W 62-59 W 85-68	H A
	1998-99	W 80-75 W 86-64	A H
	1999-00	L 96-75 L 78-67	A H
	2000-01	W 69-67 W 59-52 W 87-70	N (Atlanta) A
		W 87-70 W 77-72	H N (Nashville)
	2001-02	L 75-69 L 67-63	A H
	2002-03	W 73-65 L 75-56	H A
		L 85-56	N (New Orleans)
		leads 3-0	
	Home: 1- Neutral: 2		
١	1986-87	W 90-64	N (LR)
١	1990-91	W 114-97	N (LR)
	2002-03	W 72-60	Н
	Louisvil Tied 3-3	le	
	Home: 0-	1	
	Away: 1-0		
	Neutral: 2 1978-79	W 73-62	N (Cincinnati)
L	1980-81	W 74-73	N (Austin, Texas)
	1981-82	L 65-63	N Topp
١	1988-89	(Knoxville, L 93-84	N (Indianapolis)
	1996-97	L 91-88 (0	T) H
	1997-98	W 100-83	A
	Arkansas	Marymoun leads 3-0	t
	Home: 1-	-	
	Neutral: 2 1947-48	W 60-47	N isoo)
	1979-80	(San Franc W 76-66	H
	1988-89		N (Indianapolis)
	Loyola-0	Chicago	1
	Home: 0-		
	1962-63		A
ŀ	Arkansas	Vew Orlea leads 1-0	119
	Neutral: 1	-0	
	1965-66	W 67-57	N (El Paso)
	MacMur Arkansas	ray (III.) leads 1-0	

MacMurray (III.) Arkansas leads 1-0	
Home: 1-0	
1974-75 W 100-66	ı

ds 1-0 64-47 H

Away: 0-1 1987-88 L 88-61 A 1988-89 W 73-68 H

Maryland-Eastern Shore Arkansas leads 1-0 Home: 1-0 2000-01 W 100-40 H

```
Marquette
Arkansas leads 1-0
Neutral: 1-0
1995-96 W 65-56 N
          (Providence, R.I.)
Massachusetts
Massachusetts leads 2-0
Neural: 0-2
1994-95 L 104-80 N
           (Springfield, Mass.)
1995-96 L 79-63 N (Atlanta)
McNeese St.
Arkansas leads 1-0
Home: 1-0
1996-97 W 95-68 H
Memphis
Arkansas leads 11-10
Home: 5-1
Away: 4-5
Neutral: 2-4
1966-67 L 43-36
1971-72 L 92-77
1972-73 L 87-86
                       A
N (LR)
1976-77 L 69-62
                       N (LR)
1977-78 W 95-70
1978-79 W 82-69
                      A
N (LR)
1979-80 L 74-67
1991-92 L 92-88
L 82-80
                       N (Milwaukee)
1992-93 W 81-76
1993-94 W 96-78
1994-95
          W 88-87
           W 96-91 (OT) N (Kansas City
1995-96 L 94-72
1996-97
           W 79-63
1997-98 W 75-72
1998-99 W 99-74
1999-00 L 76-71
2000-01 W 74-68
2001-02 W 90-73
2002-03 L 72-67
Mercer
Arkansas leads 4-0
Home: 2-0
Neutral: 2-0
1980-81 W 73-67 N (Austin, Texas)
1982-83 W 82-62 N (PB)
1999-00 W 71-54 N (Hilo, Hawaii)
                      N (Austin, Texas)
           W 85-60
Mexico University
Arkansas leads 1-0
Home: 1-0
1946-47 W 55-37 H
Miami (Fla.)
Miami leads 1-0
Neutral: 0-1
1999-00 L 75-71 N (Nashville)
Michigan
Michigan leads 3-2
Home: 1-0
Away: 0-1
Neutral: 1-2
1965-66 L 82-72
1980-81 L 78-65
                     N (Los Angeles)
1981-82 W 83-72
1993-94 W 76-68
1996-97 L 77-62
                      N (Dallas)
           (New York City)
Michigan St.
Michigan St. leads 2-0
Neutral: 0-2
1991-92 L 86-71
```

	(Providenc	e, R.I.)	1951-52	W 66-58 W 68-66	N (LR) N (Memphis)
Massach	nusetts		1952-53	W 104-72	
	isetts leads	2-0	1953-54	W 89-76	N (Memphis)
Neural: 0- 1994-95	-2 L 104-80	N	1954-55 1955-56	W 74-64 W 85-69	N (LR) N (Memphis)
1994-90	(Springfield		1957-58		N (LR)
1995-96	L 79-63	N (Atlanta)	1958-59	W 83-81(0	T)N (Memphis)
McNees	o Ct		1959-60 1960-61	L 78-63 W 77-71	N (LR) N (Blytheville, Ark.
Arkansas			1961-62	W 59-54	N (LR)
Home: 1-0	)		1962-63	W 90-60	N (Blytheville, Ark.
1996-97	W 95-68	Н	1963-64 1964-65	W 76-68 W 82-48	N (Shreveport) N (Shreveport)
Memphi	s		1967-68	W 64-62	N (LR)
Arkansas	leads 11-10		1968-69	L 65-61 (0	
Home: 5-1 Away: 4-5			1973-74 1974-75	L 117-66 L 84-73	A H
Neutral: 2			1978-79	W 67-66	N (Memphis)
1966-67		A	1979-80	W 67-59	N (LR)
1971-72 1972-73		A N (LR)	1986-87 1987-88	W 70-56 W 79-40	N (Memphis) N (PB)
1976-77		N (LR)	1988-89	W 74-68	N (Memphis)
1977-78		A N (I D)	1989-90	W 90-76	N (PB)
1978-79 1979-80	W 82-69 L 74-67	N (LR) A	1991-92	W 114-93 W 100-83	A H
1991-92		A	1992-93	W 90-78	H
1000.00	L 82-80	N (Milwaukee)	1993-94	W 85-63 W 87-61	A H
1992-93 1993-94	W 81-76 W 96-78	H A	1330-34	W 90-73	A
1994-95	W 88-87	Н	1994-95	L 76-71	A
1005.06		OT) N (Kansas City)	1995-96	W 85-70 W 63-62	H A
1995-96 1996-97	L 94-72 W 79-63	A H	1995-90	W 79-73	Ĥ
1997-98	W 75-72	A	1996-97	L 91-74	H
1998-99 1999-00		H A	1997-98	L 71-52 W 100-87	A H
2000-01	W 74-68	Ĥ	1007 00	L 81-65	A
2001-02	W 90-73	A	1998-99	L 76-65	H
2002-03	L 72-67	Н	1999-00	L 89-81 W 71-64	A H
Mercer		10.11		L 87-82	Α
Arkansas		3.1	2000-01	L 53-48	H
Home: 2-0 Neutral: 2			2001-02	L 84-73 L 70-64	A H
1980-81	W 73-67	N (Austin, Texas)		L 79-67	A
1982-83		N (PB)	2002-03	L 73-54	A H
1999-00	W 71-54 W 85-60	N (Hilo, Hawaii) H	Mississi	L 64-54	
	W 85-60	N (HIIO, HAWAII) H		ppi Colleg	
Mexico I	W 85-60 University		Arkansas Neutral: 1	ppi Colleg leads 1-0  -0	le
	W 85-60 University leads 1-0		Arkansas Neutral: 1 1990-91	ppi Colleg leads 1-0 -0 W 96-57	
Mexico I Arkansas Home: 1-(	W 85-60 University leads 1-0		Arkansas Neutral: 1 1990-91 Mississi	ppi Colleg leads 1-0 -0 W 96-57 ppi St.	N (PB)
Mexico I Arkansas Home: 1-0 1946-47	W 85-60 University leads 1-0 W 55-37	Н	Arkansas Neutral: 1 1990-91 Mississi Arkansas	ppi Colleg leads 1-0 -0 W 96-57 ppi St. leads 22-12	N (PB)
Mexico I Arkansas Home: 1-(	W 85-60 University leads 1-0 W 55-37 Fla.)	Н	Arkansas Neutral: 1 1990-91 Mississi Arkansas Since UA leads 16-9	ppi Colleg leads 1-0 -0 W 96-57 ippi St. leads 22-12 Joined the S	N (PB)
Mexico I Arkansas Home: 1-0 1946-47 Miami (I Miami lea Neutral: 0	W 85-60 University leads 1-0 0 W 55-37 Fla.) ads 1-0 i-1	н	Arkansas Neutral: 1 1990-91 Mississi Arkansas Since UA leads 16-9 Home: 13	ppi Colleg leads 1-0  -0   W 96-57   ppi St.   leads 22-12   Joined the S	N (PB)
Mexico I Arkansas Home: 1-0 1946-47 Miami (I Miami lea Neutral: 0	W 85-60 University leads 1-0 W 55-37 Fla.)	Н	Arkansas Neutral: 1 1990-91 Mississi Arkansas Since UA leads 16-9	ppi Colleg leads 1-0 -0 W 96-57 ppi St. leads 22-12 Joined the S	N (PB)
Mexico I Arkansas Home: 1-0 1946-47 Miami (I Miami lea Neutral: 0 1999-00 Michigal	W 85-60 University leads 1-0 ) W 55-37 Fla.) dds 1-0 I-1 L 75-71	н	Arkansas Neutral: 1 1990-91 Mississi Arkansas Since UA leads 16-9 Home: 13 Away: 5-1 Neutral: 4 1951-52	ppi Colleg leads 1-0 -0 W 96-57 ppi St. leads 22-12 Joined the S 9 -1 0 1-1 L 79-39	N (PB) SEC in '91-92: UA
Mexico I Arkansas Home: 1-0 1946-47 Miami (I Miami lea Neutral: 0 1999-00 Michigan Michigan	W 85-60 University leads 1-0 ) W 55-37 Fla.) ds 1-0 l-1 L 75-71 n leads 3-2	н	Arkansas Neutral: 1 1990-91 Mississi Arkansas Since UA leads 16-9 Home: 13 Away: 5-1 Neutral: 4 1951-52 1952-53	ppi Colleg leads 1-0 -0 W 96-57 ppi St. leads 22-12 Joined the 9 -1 0 l-1 L 79-39 W 102-71	N (PB)  SEC in '91-92: UA  A
Mexico I Arkansas Home: 1-0 1946-47 Miami (I Miami lea Neutral: 0 1999-00 Michigan Home: 1-0	W 85-60 University leads 1-0 W 55-37 Fla.) dds 1-0 I-1 L 75-71 n leads 3-2	н	Arkansas Neutral: 1 1990-91 Mississi Arkansas Since UA leads 16-6 Home: 13 Away: 5-1 Neutral: 4 1951-52 1952-53 1964-65 Miss.)	ppi Colleg leads 1-0  -0 W 96-57   ppi St.   leads 22-12   Joined the 5   9  -1   0   1-1   L 79-39   W 102-71   W 84-69	N (PB) SEC in '91-92: UA A H N (Jackson,
Mexico I Arkansas Home: 1-(1946-47 Miami (I Miami lea Neutral: 0 1999-00 Michigan Michigan Home: 1-(Away: 0-1 Neutral: 1	W 85-60 University leads 1-0 ) W 55-37 Fla.) nds 1-0 -1 L 75-71 n leads 3-2 )	H N (Nashville)	Arkansas Neutral: 1 1990-91 Mississi Arkansas Since UA leads 16-9 Home: 13 Away: 5-1 Neutral: 4 1951-52 1952-53 1964-65 Miss.) 1965-66	ppi Colleg leads 1-0 -0 W 96-57 ppi St. Joined the 19 -1 0 1-1 L 79-39 W 102-71 W 84-69 W 69-61	N (PB) SEC in '91-92: UA A H N (Jackson, N (LR)
Mexico I Arkansas Home: 1-(1946-47 Miami (I Miami lea Neutral: 0 1999-00 Michigan Home: 1-( Away: 0-1 1965-66	W 85-60 University leads 1-0 ) W 55-37 Fla.) uds 1-0 1-1 L 75-71 n leads 3-2 ) -2 L 82-72	H N (Nashville) N (Los Angeles)	Arkansas Neutral: 1 1990-91 Mississi Arkansas Since UA leads 16-6 Home: 13 Away: 5-1 1951-52 1952-53 1964-65 Miss.)	ppi Colleg leads 1-0 -0 W 96-57 ppi St. leads 22-12 Joined the 3 9 -1 0 1-1 L 79-39 W 102-71 W 84-69 W 69-61 L 76-74	N (PB) SEC in '91-92: UA A H N (Jackson, N (LR) N (Memphis)
Mexico I Arkansas Home: 1-(1946-47 Miami (I Miami lea Neutral: 0 1999-00 Michigan Michigan Home: 1-(Away: 0-1 Neutral: 1	W 85-60 University leads 1-0 ) W 55-37 Fla.) dds 1-0 -1 L 75-71 n leads 3-2 -2 L 82-72 L 78-65	H N (Nashville)	Arkansas Neutral: 1 1990-91 Mississi Arkansas Since UA leads 16-6 Home: 13 Away: 5-1 Neutral: 4 1951-52 1952-53 1964-65 Miss.) 1965-66 1969-70 1970-71 1971-72	ppi Colleg leads 1-0 -0 W 96-57 ppi St. leads 22-12 Joined the 3 -1 0 1-1 L 79-39 W 102-71 W 84-69 W 69-61 L 76-74 L 69-67 L 79-75	N (PB) SEC in '91-92: UA  A H N (Jackson, N (LR) N (Memphis) H A
Mexico I Arkansas Home: 1-(1946-47 Miami (I Miami lea Neutral: 0 1999-00 Michigan Home: 1-(Away: 0-1 Away: 0-1 1965-66 1980-81 1981-82 1993-94	W 85-60 University leads 1-0 ) W 55-37 Fla.) dds 1-0 -1 L 75-71 n leads 3-2 ) -2 L 82-72 L 78-62 W 83-72 W 76-68	H  N (Nashville)  N (Los Angeles) A H N (Dallas)	Arkansas Neutral: 1 1990-91 Mississi Arkansas Since UA leads 16-9 Home: 13 Away: 5-1 Neutral: 4 1951-52 1952-53 1964-65 Miss.) 1965-66 1969-70 1970-71 1971-72 1974-75	ppi Colleg leads 1-0 -0 W 96-57 ppi St. leads 22-12 Joined the 3 9 -1 10 1-1 L 79-39 W 102-71 W 84-69 W 69-61 L 76-74 L 69-67 T 79-75 W 75-72	N (PB) SEC in '91-92: UA  A H N (Jackson, N (LR) N (Memphis) H A A
Mexico I Arkansas Home: 1-0 1946-47 Miami (I Miami lea Neutral: 0 1999-00 Michigan Michigan Home: 1-0 Away: 0-1 Neutral: 1 1965-66 1980-81 1980-81	W 85-60 University leads 1-0 ) W 55-37 Fla.) dds 1-0 l-1 L 75-71 n leads 3-2 L 82-72 L 78-65 W 83-72 W 76-68 L 77-62	H N (Nashville) N (Los Angeles) A H N (Dallas) N	Arkansas Neutral: 1 1990-91 Mississi Arkansas Since UA leads 16-6 Home: 13 Away: 5-1 Neutral: 4 1951-52 1952-53 1964-65 Miss.) 1965-66 1969-70 1970-71 1971-72	ppi Colleg leads 1-0 -0 W 96-57 ppi St. leads 22-12 Joined the 3 -1 0 1-1 L 79-39 W 102-71 W 84-69 W 69-61 L 76-74 L 69-67 L 79-75	N (PB) SEC in '91-92: UA  A H N (Jackson, N (LR) N (Memphis) H A
Mexico I Arkansas Home: 1-(1946-47 Miami (I Miami lea Neutral: 0 1999-00 Michigan Home: 1-(Away: 0-1 Away: 0-1 1965-66 1980-81 1981-82 1993-94 1996-97	W 85-60 University leads 1-0 ) W 55-37 Fla.) idds 1-0 i-1 L 75-71 n leads 3-2 ) -2 L 82-72 L 78-65 W 93-72 W 76-68 L 77-62 (New York	H N (Nashville) N (Los Angeles) A H N (Dallas) N	Arkansas Neutral: 1 1990-91 Mississi Arkansas Since UA leads 16-4 Home: 13 Away: 5-1 Neutral: 4 1951-52 1952-53 1964-65 Miss.) 1965-66 1969-70 1970-71 1971-72 1974-75 1977-78	ppi Colleg leads 1-0 -0 W 96-57 ppi St. leads 22-12 Joined the 3 9-1 10 1-1 L 79-39 W 102-71 W 84-69 W 69-61 L 76-74 L 69-67 W 75-72 W 99-78 W 99-78 W 99-78 W 99-78 W 98-76	N (PB)  SEC in '91-92: UA  A H N (Jackson, N (LR) N (Memphis) H A A N (LR) H A
Mexico I Arkansas Home: 1-(1946-47 Miami (I Miami lea Neutral: 0 1999-00 Michigan Home: 1-(Away: 0-1 Neutral: 1 1965-66 1980-81 1981-82 1993-94 Michigan Michigan Michigan	W 85-60 University leads 1-0 ) W 55-37 Ffla.) dds 1-0 l-1 L 75-71 n leads 3-2 L 82-72 L 78-65 W 83-72 W 78-68 L 77-62 (New York n St.	H  N (Nashville)  N (Los Angeles) A H N (Dallas) N City)	Arkansas Neutral: 1 1990-91 Mississi Arkansas Since UA leads 16-5 Home: 13 Away: 5-1 Neutral: 4 1951-52 1952-53 1964-65 Miss.) 1965-66 1969-70 1970-71 1971-72 1974-75	ppi Colleg leads 1-0 -0 W 96-57 ppi St. leads 22-12 Joined the 9 -1 0 1-1 1. 79-39 W 102-71 W 84-69 W 69-61 L 76-74 L 69-67 L 79-75 W 75-72 W 94-61 W 94-61 W 94-61 C B 80-76 (O	N (PB) SEC in '91-92: UA  A H N (Jackson, N (LR) N (Memphis) H A A N (LR) H A T) A
Mexico I Arkansas Home: 1-(1946-47 Miami [Image	W 85-60 University leads 1-0 ) W 55-37 Fla.) dist 1-0 -1 L 75-71 n leads 3-2 ) -2 L 82-72 L 78-65 W 83-72 W 76-68 L 77-62 (New York n St. leads 2-	H  N (Nashville)  N (Los Angeles) A H N (Dallas) N City)	Arkansas Neutral: 1 1990-91 Mississi Arkansas Since UA leads 16-4 Home: 13 Away: 5-1 Neutral: 4 1951-52 1952-53 1964-65 Miss.) 1965-66 1969-70 1970-71 1971-72 1974-75 1977-78	ppi Colleg leads 1-0 -0 W 96-57 ppi St. leads 22-12 Joined the 9 -1 0 1-1 1. 79-39 W 102-71 W 84-69 W 69-61 L 76-74 L 69-67 L 79-75 W 75-72 W 94-61 W 94-61 W 94-61 C B 80-76 (O	N (PB)  SEC in '91-92: UA  A H N (Jackson, N (LR) N (Memphis) H A A N (LR) H A
Mexico I Arkansas Home: 1-(1946-47 Miami (I Miami lea Neutral: 0 1999-00 Michigan Home: 1-(Away: 0-1 Neutral: 1 1981-82 1981-82 1993-94 Michigan Michigan Michigan Methigan Neutral: 0 1991-92	W 85-60 University leads 1-0 ) W 55-37 Ffla.) dds 1-0 l-1 L 75-71 n leads 3-2 L 82-72 L 78-65 W 83-72 W 76-68 L 77-62 (New York n St. st. leads 2-1 L 86-71	H  N (Nashville)  N (Los Angeles) A H N (Dallas) N City)	Arkansas Neutral: 1 1990-91 Mississi Arkansas Since UA leads 16-4 Home: 13 Away: 5-1 Neutral: 4 1951-52 1952-53 1964-65 Miss.) 1965-66 1969-70 1970-71 1971-72 1974-75 1977-78 1991-92	ppi Colleg leads 1-0 -0 W 96-57 ppi St. leads 22-12 Joined the 9 -1 0 1-1 L 79-39 W 102-71 W 84-69 W 75-72 W 75-72 W 94-61 W 94-61 W 99-78 W 84-76 L 80-76 (0 W 115-58 L 72-71 W 80-62	N (PB)  SEC in '91-92: UA  A H N (Jackson, N (LR) N (Memphis) H A A N (LR) H A T) A H A H A H H A H H A H H A H A H H A H A H H A
Mexico I Arkansas Home: 1-(1946-47 Miami [I Miami lea Neutral: 0 1999-00 Michigan Home: 1-(Away: 0-1 Neutral: 1 1965-66 1980-81 1980-81 1980-87 Michigan Michigan Neutral: 1	W 85-60 University leads 1-0 ) W 55-37 Fla.) dds 1-0 1-1 L 75-71 n leads 3-2 ) -2 L 82-72 L 78-65 W 83-72 W 76-62 (New York n St. leads 22 L 86-71 L 75-72	H  N (Nashville)  N (Los Angeles) A H N (Dallas) N City)  O N (Maui, Hawaii) N	Arkansas Neutral: 1 1990-91 Mississi Arkansas Since UA leads 16-6 Home: 13 Away: 5-1 Neutral: 4 1951-52 1952-53 1964-65 Miss.) 1965-66 1969-70 1970-71 1971-72 1974-78 1991-92	ppi Colleg leads 1-0 -0 W 96-57 ppi St. leads 22-12 Joined the 19 -1 0 L 79-39 W 102-71 W 86-61 L 76-74 K 99-75 W 79-75 W 79-75 W 79-75 W 79-75 W 115-58 L 72-71 W 80-62 W 80-62 V 79-74	N (PB) SEC in '91-92: UA  A H N (Jackson, N (LR) N (Memphis) H A A N (LR) H A A H H H H
Mexico I Arkansas Home: 1-(1946-47 Miami (I Miami lea Neutral: 0 1999-00 Michigan Home: 1-(Away: 0-1 Neutral: 1 1981-82 1981-82 1993-94 Michigan Michigan Michigan Methigan Neutral: 0 1991-92	W 85-60 University leads 1-0 ) W 55-37 Ffla.) dds 1-0 l-1 L 75-71 n leads 3-2 L 82-72 L 78-65 W 83-72 W 76-68 L 77-62 (New York n St. st. leads 2-1 L 86-71	H  N (Nashville)  N (Los Angeles) A H N (Dallas) N City)  O N (Maui, Hawaii) N	Arkansas Neutral: 1 1990-91 Mississi Arkansas Since UA leads 16-4 Home: 13 Away: 5-1 Neutral: 4 1951-52 1952-53 1964-65 Miss.) 1965-66 1969-70 1970-71 1971-72 1974-75 1977-78 1991-92	ppi Colleg leads 1-0 -0 W 96-57 ppi St. leads 22-12 Joined the 9 -1 0 1-1 L 79-39 W 102-71 W 84-69 W 75-72 W 75-72 W 94-61 W 94-61 W 99-78 W 84-76 L 80-76 (0 W 115-58 L 72-71 W 80-62	N (PB)  SEC in '91-92: UA  A H N (Jackson, N (LR) N (Memphis) H A A N (LR) H A T) A H A H A H H A H H A H H A H A H H A H A H H A
Mexico I Arkansas Home: 1-(1946-47 Miami lea Miami lea Neutral: 0 1999-00 Michigan Home: 1-(Away: 0-1 Neutral: 1 1985-66 1980-81 1980-81 1998-97 Michigan Michigan Neutral: 0 1991-92 1991-92	W 85-60 University leads 1-0 ) W 55-37 Fla.) dds 1-0 1-1 L 75-71 n leads 3-2 ) -2 L 82-72 L 78-65 W 83-72 W 76-62 (New York n St. St. leads 2-2 -2 L 86-71 L 75-72 (Auburn Hi	H  N (Nashville)  N (Los Angeles) A H N (Dallas) N City)  O N (Maui, Hawaii) N	Arkansas Neutral: 1 1990-91 Mississi Arkansas Since UA leads 16-6 Home: 13 Away: 5-1 Neutral: 4 1951-52 1952-53 1964-65 Miss.) 1965-66 1969-70 1970-71 1971-72 1974-78 1991-92 1992-93 1993-94 1994-95	ppi Colleg leads 1-0 -0 W 96-57 ppi St. leads 22-12 Joined the : -1 0 L 79-39 W 102-71 W 86-69 L 76-74 K 99-75 W 79-75 W 79-75 W 79-75 W 79-75 W 79-75 W 94-76 W 94-76 W 94-76 W 80-62 W 80-68 L 72-71 W 80-62 W 80-68 L 78-63	N (PB) SEC in '91-92: UA  A H N (Jackson, N (LR) N (Memphis) H A A N (LR) H A A H A H A H A H A A H A A
Mexico I Arkansas Home: 1-(1946-47 Miami [Imminum] Miami lea Meutral: 0 1999-00 Michigan Home: 1-(Away: 0-1) Neutral: 1 1980-81 1980-81 1980-81 1993-94 1996-97 Michigan Michigan Meutral: 0 1991-92 1995-96 Minneso Arkansas	W 85-60 University leads 1-0 ) W 55-37 Fla.) dids 1-0 -1 L 75-71 n leads 3-2 ) -2 L 82-72 L 78-65 W 83-72 W 76-68 L 77-62 W 76-68 L 77-62 L 86-71 L 75-72 (Auburn Hi	H  N (Nashville)  N (Los Angeles) A H N (Dallas) N City)  O N (Maui, Hawaii) N	Arkansas Neutral: 1 1990-91 Mississi Arkansas Since UA leads 16-6 Home: 13 Away: 5-1 Neutral: 4 1951-52 1952-53 1964-65 Miss.) 1965-66 1969-70 1970-71 1971-72 1974-75 1977-78 1991-92	ppi Colleg leads 1-0 -0 W 96-57 ppi St. leads 22-12 Joined the s -1 0 1-1 1.79-39 W 102-71 W 84-69 W 69-61 L 76-74 L 69-67 L 79-72 W 94-61 W 94-61 W 94-61 W 84-76 U W 115-58 L 72-71 W 80-62 W 79-74 L 83-62 W 90-68	N (PB)  SEC in '91-92: UA  A H N (Jackson, N (LR) N (Memphis) H A A N (LR) H A H H A H H A H H H H A H H H H H H
Mexico I Arkansas Home: 1-(1946-47 Miami lea Miami lea Neutral: 0 1999-00 Michigan Home: 1-(Away: 0-1 Neutral: 1 1985-66 1980-81 1980-81 1998-97 Michigan Michigan Neutral: 0 1991-92 1991-92	W 85-60 University leads 1-0 ) W 55-37 Ffla.) dds 1-0 l-1 L 75-71 n leads 3-2 L 82-72 L 78-65 W 83-72 W 76-68 L 77-62 (New York n St. 88-71 L 75-72 (Auburn Hi dta leads 2-1	H  N (Nashville)  N (Los Angeles) A H N (Dallas) N City)  O N (Maui, Hawaii) N	Arkansas Neutral: 1 1990-91 Mississi Arkansas Since UA leads 16-6 Home: 13 Away: 5-1 Neutral: 4 1951-52 1952-53 1964-65 Miss.) 1965-66 1969-70 1970-71 1971-72 1974-78 1991-92 1992-93 1993-94 1994-95	ppi Colleg leads 1-0 -0 W 96-57 ppi St. leads 22-12 Joined the : -1 0 1-1 L 79-39 W 102-71 W 84-69 W 99-61 L 76-74 C 99-75 W 79-75 W 79-75 W 79-75 W 79-76 W 94-61 W 99-78 W 84-66 W 8	N (PB) SEC in '91-92: UA  A H N (Jackson, N (LR) N (Memphis) H A A N (LR) H A A H A H A H A H A H A H
Mexico I Arkansas Home: 1-(1946-47 Miami [Imminum] Miami lea Michigan Home: 1-(Away: 0-1 Neutral: 1980-81 1980-81 1980-81 1993-94 1993-94 1996-97 Michigan Michigan Neutral: 0 1991-92 1995-96 Minneso Arkansas Away: 0-1 Neutral: 2 1984-85	W 85-60 University leads 1-0 ) W 55-37 Fla.) dids 1-0 -1 L 75-71 n leads 3-2 ) -2 L 82-72 L 78-65 W 83-72 W 76-68 L 77-62 U 77-62 L 86-71 L 75-72 (Auburn Hi tta leads 2-1 -0 W 56-46	H  N (Nashville)  N (Los Angeles) A H N (Dallas) N City)  O N (Maui, Hawaii) N Ills, Mich.)	Arkansas Neutral: 1 1990-91 Mississi Arkansas Since UA leads 16-6 Home: 13 Away: 5-1 Neutral: 4 1952-53 1964-56 Miss.) 1965-66 1969-70 1970-71 1971-72 1974-75 1977-78 1991-92 1992-93 1993-94 1994-95 1995-96	ppi Colleg leads 1-0 -0 W 96-57 ppi St. leads 22-12 Joined the 19 -1 0 1-1 L 79-39 W 102-71 W 84-69 W 69-61 L 76-74 L 69-67 L 79-75 W 79-75 W 79-78 W 84-76 L 80-76 (0 W 115-58 L 72-71 W 80-63 W 79-74 L 83-63 W 98-64 L 93-77 W 83-70 W 83-70 W 83-70 W 83-70 W 83-70 W 83-70 W 83-70 W 83-70 W 83-70 W 87-73	N (PB)  SEC in '91-92: UA  A H N (Jackson, N (Jackson, N (LR) N (Memphis) H A A N (LR) H A A H A H A H A H A H A H A H A H A H
Mexico I Arkansas Home: 1-(1946-47 Miami Iea Neutral: 0 1999-00 Michigan Michigan Home: 1-(Away: 0-1 Neutral: 1 1981-82 1993-94 1996-97 Michigan Neutral: 0 1991-92 1995-96 Minnesso Arkansas Away: 0-1 Neutral: 0 1991-92	W 85-60 University leads 1-0 ) W 55-37 Ffla.) dds 1-0 l-1 L 75-71 n leads 3-2 l-2 L 82-72 L 78-65 W 83-72 W 76-68 L 77-62 (New York n St. 88-71 L 75-72 (Auburn Hi dta leads 2-1 l-0 W 56-46 L 71-64	H  N (Nashville)  N (Los Angeles) A H N (Dallas) City)  O N (Maui, Hawaii) N NIIs, Mich.)	Arkansas Neutral: 1 1990-91 Mississi Arkansas Since UA leads 164-65 Home: 13 Away: 5-1 Neutral: 4 1951-52 1952-53 1964-65 Miss.) 1965-60 1969-70 1970-71 1971-72 1991-92 1992-93 1993-94 1994-95 1995-96	ppi Colleg leads 1-0 -0 W 96-57 ppi St. leads 22-12 Joined the : -1 0 1-1 L 79-39 W 102-71 W 84-69 W 99-61 L 76-74 C 99-75 W 79-75 W 79-75 W 79-75 W 79-76 W 94-61 W 99-78 W 84-66 W 8	N (PB) SEC in '91-92: UA  A H N (Jackson, N (LR) N (Memphis) H A A N (LR) H A A H A H A H A H A H A H
Mexico I Arkansas Home: 1-(1946-47 Miami [Imminum] Miami lea Michigan Home: 1-(Away: 0-1 Neutral: 1980-81 1980-81 1980-81 1980-81 1993-94 1996-97 Michigan Michigan Meutral: 0 1991-92 1995-96 Minneso Arkansas Away: 0-1 Neutral: 2 1984-85 1984-85 1985-86 1991-92	W 85-60 University leads 1-0 ) W 55-37 Fla.) units 1-0 -1 L 75-71 n leads 3-2 0 -2 L 82-72 L 78-65 W 83-72 W 76-68 L 77-62 L 78-65 W 85-72 (New York n St. leads 2-1 -2 L 86-71 L 75-72 (Auburn Hi ota leads 2-1 -0 W 56-46 L 71-64 W 92-83	H  N (Nashville)  N (Los Angeles) A H N (Dallas) N City)  O N (Maui, Hawaii) N Ills, Mich.)  N (PB) A N (Maui, Hawaii)	Arkansas Neutral: 1 1990-91 Mississi Arkansas Since UA leads 16-6 Home: 13 Away: 5-1 Neutral: 4 1951-52 1952-53 1964-56 Miss.) 1965-66 1969-70 1970-71 1971-72 1974-75 1977-78 1991-92 1992-93 1993-94 1994-95 1995-96 1996-97	ppi Colleg leads 1-0 -0 W 96-57 ppi St. leads 22-12 Joined the 19 -1 0 1-1 L 79-39 W 102-71 W 84-69 W 69-61 L 76-74 L 69-67 L 79-75 W 75-75 W 75-76 W 99-78 W 84-76 C W 115-58 L 72-71 W 80-62 W 80-63 W 79-74 L 83-62 W 80-63 W 98-64 L 93-77 W 83-70 W 76-73 W 61-99 W 82-69 W 82-69 W 82-69 W 82-69 W 84-79 (C	N (PB) SEC in '91-92: UA  A H N (Jackson, N (LR) N (Memphis) H A A N (LR) H A A H H A A A A
Mexico I Arkansas Home: 1-(1 1946-47 Miami lea Neutral: 0 1999-00 Michigan Michigan Home: 1-(Away: 0-1 Neutral: 1 1981-82 1993-94 1996-97 Michigan Michigan Neutral: 0 1991-92 1995-96 Minnesso Arkansas Away: 0-1 Neutral: 2 1991-92 1995-96	W 85-60 University leads 1-0 ) W 55-37 Ffla.) dds 1-0 l-1 L 75-71 n leads 3-2 L 82-72 L 78-65 W 83-72 W 76-68 L 77-62 (New York n St. 8t. leads 2-1 L 75-72 (Auburn Hi ota leads 2-1 l-0 W 56-46 L 71-64 W 92-83 ppi (Ole N	H  N (Nashville)  N (Los Angeles) A H N (Dallas) N (Dallas) N City)  O N (Maui, Hawaii) N Ills, Mich.)	Arkansas Neutral: 1 1990-91 Mississi Arkansas Since UA leads 16-6 Home: 13 Away: 5-1 Neutral: 4 1952-53 1964-56 Miss.) 1965-66 1969-70 1970-71 1971-72 1974-75 1977-78 1991-92 1992-93 1993-94 1994-95 1995-96	ppi Collegieds 1-0 -0 -0 W 96-57 ppi St. leads 22-12 Joined the s -1 -1 0 l-1 L 79-39 W 102-71 W 84-69 W 76-74 L 69-67 L 79-75 W 94-61 W 94-61 W 94-61 W 94-61 W 94-61 W 94-61 W 94-61 W 94-61 W 94-61 W 94-61 W 94-61 W 94-61 W 94-70 W 84-70 W 84-70 W 84-70 W 80-62 W 76-73 W 61-59 W 82-63 W 84-79 W 84-79 ( W 84-79 W 84-79 ( W 84-79 W 84-79 ( W 84-79 W 84-79 ( W 84-79 W 84-79 W 84-79 W 84-79 W 84-79 W 84-79 W 84-79 W 84-79 W 84-79 W 84-79 W 84-79	N (PB)  SEC in '91-92: UA  A H N (Jackson, N (LR) N (Memphis) H A A N (LR) H A H H A H H A H A H A H A H A H A H
Mexico I Arkansas Home: 1-(1946-47) Miami leas Neutral: 0 1999-00 Michigan Home: 1-(1946-66) 1980-81 1981-82 1993-94 Michigan Neutral: 0 1991-92 1995-96 Minneso Arkansas Away: 0-1 Neutral: 2 1995-96	W 85-60 University leads 1-0 ) W 55-37 Fla.) dds 1-0 l-1 L 75-71 n leads 3-2 ) -2 L 82-72 L 78-65 W 83-72 W 76-68 W 76-68 C (New York n St. St. leads 2-1 L 75-72 (Auburn Hi ta leads 2-1 l-0 W 56-46 L 71-64 W 92-83 ppi (Ole N leads 34-18	H  N (Nashville)  N (Los Angeles) A H N (Dallas) N City)  N (Maui, Hawaii) N Ils, Mich.)	Arkansas Neutral: 1 1990-91 Mississi Arkansas Since UA leads 16-6 Home: 13 Away: 5-1 Neutral: 4 1951-52 1952-53 1964-56 Miss.) 1965-66 1969-70 1970-71 1971-72 1974-75 1977-78 1991-92 1992-93 1993-94 1994-95 1995-96 1996-97	ppi Colleg leads 1-0 -0 W 96-57 ppi St. leads 22-12 Joined the 19 -1 0 1-1 L 79-39 W 102-71 W 84-69 W 69-61 L 76-74 L 69-67 L 79-75 W 75-75 W 75-76 W 99-78 W 84-76 C W 115-58 L 72-71 W 80-62 W 80-63 W 79-74 L 83-62 W 80-63 W 98-64 L 93-77 W 83-70 W 76-73 W 61-99 W 82-69 W 82-69 W 82-69 W 82-69 W 84-79 (C	N (PB) SEC in '91-92: UA  A H N (Jackson, N (LR) N (Memphis) H A A N (LR) H A A H H A A A A
Mexico I Arkansas Home: 1-(1 1946-47 Miami lea Neutral: 0 1999-00 Michigan Michigan Home: 1-(Away: 0-1 Neutral: 1 1981-82 1993-94 1996-97 Michigan Neutral: 0 1991-92 1995-96 Minnesso Arkansas Away: 0-1 Neutral: 2 1994-85 1984-86 1984-86 1984-86 1984-86 1984-86 1984-86 1984-86 1984-86 1984-86 1984-86 1	W 85-60 University leads 1-0 ) W 55-37 Ffla.) dds 1-0 l-1 L 75-71 n leads 3-2 L 82-72 L 78-65 W 83-72 W 76-68 L 77-62 (New York n St. St. leads 2-1 L 75-72 (Auburn Hi dta leads 2-1 leads 3-12 Joined the s 13-11	H  N (Nashville)  N (Los Angeles) A H N (Dallas) N (Dallas) N City)  O N (Maui, Hawaii) N Ills, Mich.)	Arkansas Neutral: 1 1990-91 Mississi Arkansas Since UA leads 16-4 Home: 13 Away: 5-1 Neutral: 4 1951-52 1952-53 1964-65 Miss.) 1965-60 1970-71 1971-72 1971-73 1991-92 1992-93 1993-94 1994-95 1995-96 1996-97 1997-98 1998-99	ppi Collegieds 1-0 -0 -0 W 96-57 ppi St. leads 22-12 Joined the s -1 -1 0 1-1 L 79-39 W 102-71 W 84-69 W 76-74 L 69-67 L 79-75 W 94-61 W 94-61 W 94-61 W 94-61 W 94-61 W 94-61 W 94-61 W 94-61 W 94-61 W 94-61 W 94-61 W 94-61 W 94-70 W 84-70 W 84-70 W 84-70 W 84-70 W 87-73 W 87-73 W 88-73	N (PB)  SEC in '91-92: UA  A H N (Jackson, N (LR) N (Memphis) H A A N (LR) H A H H A H H A H A H A H A H A H A H
Mexico I Arkansas Home: 1-(1946-47) Miami leas Neutral: 0 1999-00 Michigan Michigan Home: 1-(1946-66) 1988-81 1981-82 1993-94 Michigan Michigan Michigan Michigan Meutral: 0 1991-92 1995-96 Minneso Arkansas Away: 0-1 Neutral: 2 1995-96	W 85-60 University leads 1-0 ) W 55-37 Fla.) dds 1-0 l-1 L 75-71 n leads 3-2 ) -2 L 82-72 L 78-65 W 83-72 W 76-68 W 76-68 C (New York n St. leads 2-1 L 86-71 L 75-72 (Auburn Hi ta leads 2-1 -0 W 56-46 L 71-64 W 92-83 ppi (Ole N leads 34-18 Joined the 5 13-11 5	H  N (Nashville)  N (Los Angeles) A H N (Dallas) N City)  N (Maui, Hawaii) N Ils, Mich.)	Arkansas Neutral: 1 1990-91 Mississi Arkansas Since UA leads 16-5 Home: 13 Away: 5-1 Meutral: 4 1951-52 1952-53 1964-65 Miss.) 1965-66 1969-70 1971-72 1971-72 1991-92 1992-93 1993-94 1994-95 1995-96 1996-97 1997-98	ppi Collegieds 1-0 -0 -0 W 96-57 ppi St. leads 22-12 Joined the 19 -1 0 L 79-39 W 102-71 W 84-69 W 69-61 L 76-74 W 99-78 W 99-78 W 94-76 W 99-78 W 84-76 U W 115-58 L 72-71 W 80-62 W 80-63 U W 15-58 U 79-74 U W 80-62 U W 80-63 U W 80-64 U 93-77 U W 80-62 U W 80-63 U W 80-64 U 93-77 U W 80-62 U W 80-63 U W 80-64 U 93-77 U W 76-73 U W 15-58 U 78-73 U W 80-64 U 93-77 U W 80-64 U 93-77 U W 80-64 U 93-77 U W 80-73 U W 80-73 U W 80-73 U W 80-73 U W 80-73 U W 80-73 U W 80-73 U W 80-73 U W 80-73 U W 80-73 U W 80-73	N (PB) SEC in '91-92: UA  A H N (Jackson, N (LR) N (Memphis) H A A N (LR) H A A H H A A H A A H A A H A A H A A H A A H A A H A A A A
Mexico I Arkansas Home: 1-(1 1946-47 Miami lea Neutral: 0 1999-00 Michigan Michigan Home: 1-(Away: 0-1 Neutral: 1 1981-82 1993-94 1996-97 Michigan Neutral: 0 1991-92 1995-96 Minnesso Arkansas Away: 0-1 Neutral: 2 1994-85 1984-86 1984-86 1984-86 1984-86 1984-86 1984-86 1984-86 1984-86 1984-86 1984-86 1	W 85-60 University leads 1-0 W 55-37 Fla.) W 55-37 Fla.) tds 1-0 -1 L 75-71 n leads 3-2 0 -2 L 82-72 L 78-65 W 83-72 W 76-68 L 77-62 (New York n St. St. leads 2-1 L 75-72 (Auburn Hi ta leads 2-1 -0 W 56-46 L 71-64 W 92-83 ppi (Ole N leads 34-14 Joined the s 13-11 5 0	H  N (Nashville)  N (Los Angeles) A H N (Dallas) N City)  N (Maui, Hawaii) N Ils, Mich.)	Arkansas Neutral: 1 1990-91 Mississi Arkansas Since UA leads 16-4 Home: 13 Away: 5-1 Neutral: 4 1951-52 1952-53 1964-65 Miss.) 1965-60 1970-71 1971-72 1971-73 1991-92 1992-93 1993-94 1994-95 1995-96 1996-97 1997-98 1998-99	ppi Collegieds 1-0 -0 -0 W 96-57 ppi St. leads 22-12 Joined the s -1 -1 0 1-1 L 79-39 W 102-71 W 84-69 W 75-72 W 94-61 L 79-74 L 89-76 L 80-76 (0 W 115-58 L 72-71 W 80-62 W 79-74 L 83-62 W 80-68 L 78-63 W 80-68 L 78-78 W 81-79 W 8	N (PB)  SEC in '91-92: UA  A H N (Jackson, N (LR) N (H) A A N (LR) H A A H H A A H A A H H A A H A A H H A A H H A A H A A H H A A H A A H H A A H H A A H H A A H H A A H H A A H H A A H H A A H H A A H H H A A H H H H

1937-38 W 47-43 W 48-46

1950-51 W 45-35

L 45-41

N (Memphis) N (LR)

N (Memphis)

N (LR)





RECORDS // SERIES RESULTS

Mississippi Valley St. Arkansas leads 2-0			
Home: 2-0			
1986-87	W 98-79	Н	
1987-88	W 91-71	Н	

Missour	i leads 16-1	
Home: 8-		•
Away: 6-9		
Neutral: 1		
1950-51	L 54-32	Α
1951-52	W 49-43	Н
1952-53	W 65-64	Α
1953-54	W 64-63	Н
1954-55	L 77-58	Α
1955-56	L 51-50	Н
1956-57	L 72-52	Α
1957-58	W 55-45	Н
1958-59	L 74-71	Α
1959-60	L 75-71	Н
1960-61	W 84-75	Α
1961-62	W 72-68	Н
1962-63	W 70-61	Α
1963-64	L 76-74	Н
1964-65	L 81-71	Α
1965-66	W 75-62	Н
1966-67	L 73-66	Α

1959-60	L 75-71	Н
1960-61	W 84-75	Α
1961-62	W 72-68	Н
1962-63	W 70-61	Α
1963-64	L 76-74	Н
1964-65	L 81-71	Α
1965-66	W 75-62	Н
1966-67	L 73-66	Α
1967-68	L 74-52	Н
1968-69	L 60-59	Н
1969-70	L 58-51	Α
1970-71	L 80-78	Н
1971-72	L 74-73	Α
1980-81	W 81-73	N
	(Anchorage	e, Alaska
1988-89	L 83-78	Α
1989-90	L 89-88	Н
1992-93	W 73-68	Α
1993-94	W 120-68	Н
1994-95	W 94-71	Α
1995-96	W 104-93	Н
1996-97	W 80-76	Α
1997-98	W 75-76	Н

Missouri-St. Louis Arkansas leads 4-1 Home: 4-0			
Away: 0-1			
1970-71	W 91-84	Н	
1971-72	L 85-79	Α	
1972-73	W 104-78	Н	
1977-78	W 87-65	Н	
1979-80	W 79-50	Н	

### Missouri Western Arkansas leads 1-0 Home: 1-0

1972-73 W 85-81 H Montevallo

### Arkansas leads 3-0 Home: 2-0 Neutral: 1-0 1991-92 W 91-70 N (LR) 1993-94 W 131-63 H 1994-95 W 122-64 H

### Morgan St. Arkansas leads 1-0 Home: 1-0 1986-87 W 106-57 H

Murray Arkansas	St. leads 4-2	
Home: 2-	0	
Away: 1-1		
Neutral: 1	1-1	
1937-38	L 43-40	A
1940-41	W 52-30	A
1991-92	W 80-69	N (Milwaukee)
1993-94	W 93-67	Н
1994-95	W 94-69	Н
1997-98	L 94-83	N (San Juan, P.R.)

Nebrask Arkansas	a leads 6-2	
Home: 0-	1	
Away: 2-1	1	
Neutral: 4	4-0	
1932-33	W 41-24	Α
1946-47	W 57-46	N (Kansas City)
1980-81	W 64-52	N (LR)
1981-82	W 51-50	Α ` ΄
1982-83	W 64-58	N (LR)
1983-84	L 67-54	A
1986-87	L 78-71	Н
1997-98	W 74-65	* *
1997-98	VV /4-05	N (Boise, Idaho)

A	K S	
UNLV lea		S
Home: 1-		
Away: 0-1	L 101-93	Α
	L 112-105	
1996-97	W 86-73	Н
Nam Ma	i.a. C4	
New Me	leads 2-0	
Home: 1-		
Neutral: 1		
	W 59-50	
1998-99	W 66-60	
	(Fairbanks	, Alasi
New Yor	k Univers	ity
NYU lead		
Away: 0-3		
	L 63-62	
1946-47	L 67-46	A A
1347-40	L 03-02	^
North Ca	arolina	

North Ca	rolina	
Tied 3-3		
Neutral: 3	-3	
1978-79	L 63-57	N
	(Greensbor	o, N.C.)
1980-81	L 64-58	N
	(Anchorage	
1983-84	W 65-64	N (PB)
1989-90	W 76-73	N (Dallas)
1992-93	L 80-74	N
	(E. Rutherf	ord, N.J.)
1994-95	W 75-67	N (Seattle

# North Carolina A&T Arkansas leads 2-0 Home: 1-0 Neutral: 1-0 1994-95 W 94-79 N (Okla. City) 1995-96 W 103-49 H

1333 30 W 100 43 11
North Carolina-Greensboro Arkansas leads 1-0
Home: 1-0
2001-02 W 89-74 H

	arolina Si	
N.C. St. I	eads 1-0	
Neutral: (	)-1	
1983-84	L 65-60	N
	(Anchora	ge, Alaska)

North Te	exas leads 11-0	
Home: 5-		
Away: 1-0	-	
Neutral: 5	5-0	
1932-33	W 34-20	H
	W 36-26	H
1937-38	W 32-21	N (Okla. Cit
1947-48	W 62-49	N (LR)
1960-61	W 94-80	H
1961-62	W 68-61	Α
1978-79	W 96-71	N (LR)
1983-84	W 93-64	N (PB)
1986-87	W 99-96(0	T) N (LR)
1998-99	W 100-77	H
2000-01	W 97-77	Н

Northeast Oklahoma S	i
Arkansas leads 24-0	
Home: 21-0	
Away: 3-0	
1023-24 W 10-13 A	

1923-24	W 19-13	Α
	W 33-12	Α
	W 43-22	Н
	W 42-14	Н
1926-27	W 27-13	Н
	W 25-19	Н
1927-28	W 59-29	Н
	W 61-24	Н
1928-29	W 54-28	Н
	W 54-34	H
1929-30	W 57-26	Н
	W 37-17	Н
1930-31	W 36-29	H
	W 39-21	Н
1931-32	W 46-28	H
.00.02	W 43-31	H
1932-33	W 31-16	A
.002 00	W 33-20	Н
1933-34	W 30-19	н
	W 27-23	н
1934-35	W 38-21	H
1004-00	W 53-14	H
	** 55-14	

1935-36 W 47-19 H 1949-50 W 50-19 H	L 44-36 N (LR)
Northeastern Illinois 1950-5 Arkansas leads 1-0	L 44-33 H
<b>Home:</b> 1-0 1997-98 W 114-56 H 1955-56	
1956-57	
Northern Arizona 1957-58 Arkansas leads 1-0 1959-60	
Home: 1-0 1960-6	
1996-97 W 101-75 H 1961-62	
1962-63	
Northwestern (La.) St. 1963-64 Arkansas leads 5-1 1964-68	
Home: 3-1 1965-66	
Neutral: 2-0 1966-67	7 W 51-46 A
1953-54 W 71-62 H	L 50-43 N (Memphis)
1954-55 L 74-68 H 1967-68 1969-70 W 81-74 N (LR) 1968-69	
1987-88 W 77-55 N (LR)	
1993-94 W 111-76 H 1970-7	1 L 67-65 A
2000-01 W 115-47 H 1971-72	
Northwestern Oklahoma St. 2000-0	,
Arkansas leads 1-0 2002-03	
Neutral: 1-0	0.11
	oma City as leads 8-4
Notre Dame Home:	
Arkansas leads 1-0 Away: 2	
Neutral: 1-0 1977-78 W 71-69 N (St. Louis) 1954-55	
1011 10 10 10 (01. 20010)	W 55-52 H
Ohio St. 1967-68	
Arkansas leads 2-1 1968-69 Away: 0-1 1969-70	9 L 84-73 H D L 73-70 A
Neutral: 2-0 1974-75	
1984-85 L 85-84 A 1975-76	
1985-86 W 79-70 (OT) N (PB) 1976-77	
1985-86 W 79-70 (OT) N (PB) 1976-77 1986-87 W 97-94 N (Honolulu) 1979-80	O W 86-65 H
1985-86 W 79-70 (OT) N (PB) 1976-7: 1979-8( 1980-8: 0klahoma	O W 86-65 H 1 W 76-70 H
1985-86 W 79-70 (OT) N (PB) 1976-7: 1986-87 W 97-94 N (Honolulu) 1979-8( 1980-8: Oklahoma Arkansas leads 12-9 Oral R	0 W 86-65 H 1 W 76-70 H <b>oberts</b>
1985-86 W 79-70 (OT) N (PB) 1976-7: 1986-87 W 97-94 N (Honolulu) 1979-8( 1980-8: 1980-	O W 86-65 H 1 W 76-70 H <b>oberts</b> as leads 6-2
1985-86 W 79-70 (OT) N (PB) 1976-7: 1979-8( 1980-8* W 97-94 N (Honolulu) 1980-8* Oklahoma  Arkansas leads 12-9 Oral R Arkansa Naway: 3-4 Neutral: 4-0 Away: 1	0 W 86-65 H 1 W 76-70 H <b>oberts</b> <b>ss leads 6-2</b> 3-0
1985-86 W 79-70 (OT) N (PB) 1976-7: 1979-8( 1980-8* W 97-94 N (Honolulu) 1979-8( 1980-8* W 97-94 N (Honolulu) 1980-8* Oral R Arkansas leads 12-9 Arkansas leads 12-9 Arkansas Home: 5-5 Away: 3-4 Home: 4-0 Away: 1938-39 W 39-31 A Neutral	0 W 86-65 H 1 W 76-70 H <b>oberts</b> <b>ss leads 6-2</b> 3-2 : 2-0
1985-86 W 79-70 (OT) N (PB) 1976-7: 1979-8( 1980-8* W 97-94 N (Honolulu) 1980-8* Oklahoma  Arkansas leads 12-9 Oral R Arkansa Naway: 3-4 Neutral: 4-0 Away: 1	0 W 86-65 H 1 W 76-70 H <b>oberts</b> as leads <b>6-2</b> 3-0 -2: 2-0 5 W 64-57 N (LR)
1985-86 W 79-70 (OT) N (PB) 1976-7: 1979-8( 1980-87 W 97-94 N (Honolulu) 1980-8: 1980-	0 W 86-65 H 1 W 76-70 H <b>oberts</b> <b>ss leads 6-2</b> 3-2 : 2-0 5 W 64-57 N (LR) 6 W 54-51 A 7 W 95-75 N (LR)
1986-86 W 79-70 (OT) N (PB) 1976-7: 1978-86 W 79-94 N (Honolulu) 1980-8: 0klahoma Arkansas leads 12-9 Arkansas - Away: 3-4 Neutral: 4-0 Away: 1938-39 W 39-31 A Weutral: 4-0 W 36-30 A 1939-40 L 49-36 H 1986-8: 1985-86 W 40-38 H 1985-86 1944-45 W 54-51 N (Okla. City) 1995-96	0 W 86-65 H 1 W 76-70 H   oberts as leads 6-2 3-0 -2 : 2-0 5 W 64-57 N (LR) 6 W 54-51 A 7 W 95-75 N (LR) 6 W 66-65 H
1985-86 W 79-70 (OT) N (PB) 1976-7: 1979-8( 1980-87 W 97-94 N (Honolulu) 1980-8: 1980-	0 W 86-65 H 1 W 76-70 H oberts ss leads 6-2 3-0 -2 : 2-0 5 W 64-57 N (LR) 6 W 54-51 A 7 W 95-75 N (LR) 6 W 66-65 H 7 L 86-81 A
1986-86 W 79-70 (OT) N (PB) 1976-7: 1978-86 W 79-94 N (Honolulu) 1980-8: Oklahoma Arkansas leads 12-9 Arkansas leads 12-9 Arkansa Home: 5-5 Away: 3-4 Neutral: 4-0 Away: 1938-39 W 39-31 A Weutral: 4-0 Away: 1938-39 W 36-30 A 1939-40 L 49-36 H 1985-86 W 40-38 H 1985-86 1985-86 L 69-59 H 1996-9: 1955-56 L 69-59 H 1996-9: 1956-57 W 59-55 H 1997-9: 1957-58 L 64-52 A 2001-02	0 W 86-65 H 1 W 76-70 H   Oberts as leads 6-2 3-2 : 2-0 5 W 64-57 N (LR) 6 W 54-51 A 7 W 95-75 N (LR) 6 W 66-65 H 7 L 86-81 A 8 W 81-75 H 2 W 71-57 H
1985-86 W 79-70 (OT) N (PB) 1976-7: 1978-86 W 79-794 N (Honolulu) 1979-86 (1980-8: 198	0 W 86-65 H 1 W 76-70 H   Oberts as leads 6-2 3-2 : 2-0 5 W 64-57 N (LR) 6 W 54-51 A 7 W 95-75 N (LR) 6 W 66-65 H 7 L 86-81 A 8 W 81-75 H 2 W 71-57 H
1986-86 W 79-70 (OT) N (PB) 1976-7: 1986-87 W 97-94 N (Honolulu) 1979-80 (1980-8: 1980-9: 1980	0 W 86-65 H 1 W 76-70 H   Oberts as leads 6-2 3-0 -2 : 2-0 5 W 64-57 N (LR) 6 W 54-51 A 7 W 95-75 N (LR) 6 W 66-65 H 7 L 86-81 A 8 W 81-75 H 2 W 71-57 H 3 L 76-64 A
1985-86 W 79-70 (OT) N (PB) 1976-7: 1986-87 W 97-94 N (Honolulu) 1979-80 (1980-8: 1980	0 W 86-65 H 1 W 76-70 H Oberts Is leads 6-2 3-0 1-2 : 2-0 5 W 64-57 N (LR) 6 W 54-51 A 7 W 95-75 N (LR) 6 W 66-65 H 7 L 86-81 A 8 W 81-75 H 2 W 71-57 H 3 L 76-64 A
1985-86 W 79-70 (OT) N (PB) 1976-7: 1979-86 (PB) 1978-87 (PB) N (Honolulu) 1980-8: 198	0 W 86-65 H 1 W 76-70 H oberts ss leads 6-2 3-0 -2 : 2-0 5 W 64-57 N (LR) 6 W 54-51 A 7 W 95-75 N (LR) 6 W 66-65 H 7 L 86-81 A 8 W 81-75 H 2 W 71-57 H 3 L 76-64 A ns leads 3-0 -0
1985-86 W 79-70 (OT) N (PB) 1976-7: 1986-87 W 97-94 N (Honolulu) 1979-80 (1980-8: 1980	0 W 86-65 H 1 W 76-70 H   Oberts as leads 6-2 3-0 1-2 : 2-0 5 W 64-57 N (LR) 6 W 54-51 A 7 W 95-75 N (LR) 6 W 66-65 H 7 L 86-81 A 8 W 81-75 H 2 W 71-57 H 3 L 76-64 A   In as leads 3-0 1-0 12-0 13-0 15-0 15-0 15-0 15-0 16-0 17-0 18-0 18-0 18-0 18-0 18-0 18-0 18-0 18
1985-86 W 79-70 (OT) N (PB) 1976-7: 1978-86 W 79-794 N (Honolulu) 1980-8: 1980	0 W 86-65 H 1 W 76-70 H   oberts ss leads 6-2 3-0 -2 : 2-0 5 W 64-57 N (LR) 5 W 54-51 A 7 W 95-75 N (LR) 6 W 66-65 H 7 L 86-81 A 8 W 81-75 H 2 W 71-57 H 3 L 76-64 A  n ss leads 3-0 -0 : 2-0 0 N (Kansas City) 0 W 102-75 N (LR)
1985-86 W 79-70 (OT) N (PB) 1976-7: 1986-87 W 97-94 N (Honolulu) 1979-80 (1980-8: 1980	0 W 86-65 H 1 W 76-70 H   oberts ss leads 6-2 3-0 -2 : 2-0 5 W 64-57 N (LR) 5 W 54-51 A 7 W 95-75 N (LR) 6 W 66-65 H 7 L 86-81 A 8 W 81-75 H 2 W 71-57 H 3 L 76-64 A  n ss leads 3-0 -0 : 2-0 0 N (Kansas City) 0 W 102-75 N (LR)
1985-86 W 79-70 (OT) N (PB) 1976-7: 1978-86 W 79-794 N (Honolulu) 1980-8: 1980-9: 1980	0 W 86-65 H 1 W 76-70 H   oberts ss leads 6-2 3-0 -2 : 2-0 5 W 64-57 N (LR) 5 W 54-51 A 7 W 95-75 N (LR) 6 W 66-65 H 7 L 86-81 A 8 W 81-75 H 2 W 71-57 H 3 L 76-64 A  n N  ss leads 3-0 -0 : 2-0 N (Kansas City) N (LR) N (Table 1) N (Table 2) N (Table 3) N (Table 4) N (Table 3) N (Table 4) N (Tab
1986-86 W 79-70 (OT) N (PB) 1986-87 W 97-94 N (Honolulu)  Oklahoma Arkansas leads 12-9 Home: 5-5 Away: 3-4 Neutral: 4-0 1938-39 W 39-31 A 1939-40 L 49-36 H 1986-87 1944-45 W 54-51 N (Okla. City) 1955-56 L 69-59 H 1955-56 L 69-59 H 1957-58 L 64-52 A 1958-59 W 61-52 H 1957-78 W 64-53 A 1977-78 W 64-55 A 1977-78 W 64-54 N (LR) 1978-79 W 80-74 H 1983-84 W 84-78 N 1990-91 W 110-88 H 1990-91 L 66-52 H 1990-90 Cregoi	0 W 86-65 H 1 W 76-70 H  oberts ss leads 6-2 3-0 -2 : 2-0 5 W 64-57 N (LR) 6 W 54-51 A 7 W 95-75 N (LR) 6 W 66-65 H 7 L 86-81 A 8 W 81-75 H 2 W 71-57 H 3 L 76-64 A  n st leads 3-0 -0 : 2-0 5 W 79-76 N (Kansas City) 0 W 102-75 N (LR) 1 W 71-68 A  n St. st. leads 1-0
1985-86 W 79-70 (OT) N (PB) 1976-7: 1978-86 W 79-794 N (Honolulu) 1980-8: 1980-9: 1980	0 W 86-65 H 1 W 76-70 H   Oberts ss leads 6-2 3-0 1-2 12-0 5 W 64-57 N (LR) 6 W 54-51 A 7 W 95-75 N (LR) 6 W 66-65 H 7 L 86-81 A 8 W 81-75 H 2 W 71-57 H 3 L 76-64 A   In as leads 3-0 10 10 10 10 10 10 10 11 11 11 11 11 11
1986-86 W 79-70 (OT) N (PB) 1986-87 W 97-94 N (Honolulu)  Oklahoma Arkansas leads 12-9 Home: 5-5 Away: 3-4 Neutral: 4-0 1938-39 W 39-31 A 1939-40 L 49-36 H 1985-86 1944-45 W 54-51 N (Okla. City) 1955-56 L 69-59 H 1955-56 L 69-59 H 1957-58 L 64-52 A 1958-59 W 61-52 H 1969-70 L 85-69 A 1970-71 L 115-100 H 1975-76 W 64-56 N (LR) 1977-78 W 64-55 A 1977-78 W 64-55 A 1977-79 W 80-74 H 1983-84 W 84-78 N 1990-91 W 110-88 H 1990-91 W 110-88 H 1999-90 L 66-52 H 2000-01 L 88-79 (OT) A 2001-02 L 69-54 H 1989-90 Coregon Neutral 1999-90 L 66-52 H 2000-01 L 88-79 (OT) A 2001-02 L 69-54 H 1988-84	0 W 86-65 H 1 W 76-70 H   oberts ss leads 6-2 3-0 -2 : 2-0 5 W 64-57 N (LR) 6 W 54-51 A 7 W 95-75 N (LR) 6 W 66-65 H 7 L 86-81 A 8 W 81-75 H 2 W 71-57 H 3 L 76-64 A  n St. 18
1986-86 W 79-70 (OT) N (PB) 1986-87 W 97-94 N (Honolulu) 1986-87 W 97-94 N (Honolulu) 1986-87 W 97-94 N (Honolulu) 1980-87  Oklahoma Arkansas leads 12-9 Home: 5-5 Away: 3-4 Neutral: 4-0 1938-39 W 39-31 A 1939-40 L 49-36 H 1944-45 W 54-51 N (Okla. City) 1955-56 L 69-59 H 1955-56 L 69-59 H 1955-56 L 69-59 H 1956-57 W 59-55 H 1969-70 L 85-69 A 1970-71 L 115-100 H 1978-79 W 80-74 H 1977-78 W 64-56 N (LR) 1977-78 W 64-56 N (LR) 1977-78 W 64-56 N (LR) 1977-78 W 64-56 N (LR) 1977-78 W 64-56 N (LR) 1978-79 W 80-74 H 1983-84 W 84-78 N (Anchorage, Alaska) 1990-91 W 110-88 H 1994-95 W 86-84 N (Honolulu) 1998-99 L 87-57 A 2001-02 L 69-54 H  Oklahoma St.  Oklahoma St.	0 W 86-65 H 1 W 76-70 H   Oberts ss leads 6-2 3-0 1-2 12-0 5 W 64-57 N (LR) 6 W 54-51 A 7 W 95-75 N (LR) 6 W 66-65 H 7 L 86-81 A 8 W 81-75 H 2 W 71-57 H 3 L 76-64 A   In as leads 3-0 10 10 10 10 10 11 11 11 11 11 11 11 11
1986-86   W 79-70 (OT) N (PB)   1976-7: 1978-86   1980-8*   1979-80   1980-8*   1980-9*   1980	0 W 86-65 H 1 W 76-70 H  oberts ss leads 6-2 3-0 -2 : 2-0 5 W 64-57 N (LR) 6 W 54-51 A 7 W 95-75 N (LR) 6 W 66-65 H 7 L 86-81 A 8 W 81-75 H 2 W 71-57 H 3 L 76-64 A  n St. eads 3-0 : 0-0 : 2-0
1986-86   W 79-70 (OT) N (PB)   1976-7:   1978-86   1986-87   W 97-94 N (Honolulu)   1978-86   1980-8*	0 W 86-65 H 1 W 76-70 H   oberts ss leads 6-2 3-0 1-2 12-0 5 W 64-57 N (LR) 6 W 54-51 A 7 W 95-75 N (LR) 6 W 66-65 H 7 L 86-81 A 8 W 81-75 H 9 L 76-64 A  n as leads 3-0 10 10 10 10 10 11 11 11 11 11 11 11 11
1986-86 W 79-70 (OT) N (PB) 1986-87 W 97-94 N (Honolulu)  Oklahoma Arkansas leads 12-9 Home: 5-5 Away: 3-4 Neutral: 4-0 1938-39 W 39-31 A 1939-40 L 49-36 H 1986-87 W 97-94 N (Okla. City) 1955-56 L 69-59 H 1955-56 L 69-59 H 1955-56 L 69-59 H 1957-58 L 64-52 A 1958-59 W 61-52 H 1969-70 L 85-69 A 1970-71 L 115-100 H 1975-76 W 64-55 A (Arkansa) 1977-78 W 64-53 A A 1977-79 W 80-74 H 1983-84 W 84-78 N 1977-79 W 80-74 H 1983-84 W 84-78 N 1990-91 W 110-88 H 1990-91 W 110-88 H 1990-91 W 110-88 H 1999-90 L 66-52 H 2000-01 L 88-79 (OT) A 2001-02 L 69-54 H  Oklahoma St. Oklahoma St. Oklahoma St. Oklahoma St. Oklahoma St. Okuati: 1-15 1924-25 W 21-17 H	0 W 86-65 H 1 W 76-70 H  oberts ss leads 6-2 3-0 -2 : 2-0 5 W 64-57 N (LR) 6 W 54-51 A 7 W 95-75 N (LR) 6 W 66-65 H 7 L 86-81 A 8 W 81-75 H 2 W 71-57 H 3 L 76-64 A  n St. leads 3-0 : 0-1 0 W 102-75 N (LR) 1 W 71-68 A  n St. leads 1-0 : 0-1 9 L 56-38 N (Kansas City) ita Baptist ss leads 1-0 : 1-0 3 W 44-29 N (Fort Smith, Ark.)
1986-86   W 79-70 (OT) N (PB)   1976-7:   1978-86   1986-87   W 97-94 N (Honolulu)   1980-8:   1980-8:   1980-8:   1980-8:   1980-8:   1980-8:   1980-8:   1980-8:   1980-8:   1980-8:   1980-8:   1983-39   W 39-31 A   1938-39   W 36-30 A   1939-40 L 49-36 H   1984-8:   1985-86   1985-86   1985-86 L 69-59 H   1995-9:   1955-56 L 69-59 H   1995-9:   1956-57 W 59-55 H   1997-9:   1956-57 W 59-55 H   1970-71 L 115-100 H   1976-70 L 85-69 A   1996-9:   1969-70 L 85-69 A   1970-71 L 115-100 H   1976-76 W 64-56 N (LR)   1977-78 W 64-56 N (LR)   1978-79 W 80-74 H   1983-84 W 84-78 N   (Anchorage, Alaska)   1990-9:   1990-9:   1990-9:   1875-7 A   Neutral 1990-9:   1875-7 A   Neutral 1998-99 L 87-57 A   1944-4:   1989-90:   1999-0:   1998-99 L 87-57 A   1944-4:   1989-90:   1998-99 L 87-57 A   1944-4:   1989-90:   1998-90:   1998-95 H   1994-95 W 86-84 N (Honolulu)   1998-99 L 87-57 A   1944-4:   1984	0 W 86-65 H 1 W 76-70 H  oberts ss leads 6-2 3-0 1-2 12-0 5 W 64-57 N (LR) 6 W 54-51 A 7 W 95-75 N (LR) 6 W 66-65 H 7 L 86-81 A 8 W 81-75 H 9 L 76-64 A  n as leads 3-0 10 10 10 10 11 10 11 11 11 11 11 11 11
1985-86 W 79-70 (OT) N (PB) 1986-87 W 97-94 N (Honolulu)  Oklahoma Arkansas leads 12-9 Home: 5-5 Away: 3-4 Neutral: 4-0 1938-39 W 39-31 A 1939-40 L 49-36 H 1944-45 W 54-51 N (Okla. City) 1955-56 L 69-59 H 1955-56 L 69-59 H 1955-57 W 59-55 H 1955-58 L 64-52 A 1958-89 W 61-52 H 1969-70 L 85-69 A 1970-71 L 115-100 H 1975-76 W 64-56 N (LR) 1977-78 W 64-56 N (LR) 1977-78 W 64-56 N (LR) 1978-79 W 80-74 H 1983-84 W 84-78 N (Anchorage, Alaska) 1994-95 W 86-84 N (Honolulu) 1998-99 L 87-57 A 1999-00 L 66-52 H 1999-90 1 L 88-79 (OT) A 1999-90 1 L 88-79 (OT) A 1999-90 1 C 18-65-2 H 1999-91 1999-95 1999-95 1999-95 1999-95 1999-96 1999-97 1999-97 1999-97 1999-97 1999-98 1999-98 1999-99 1 W 110-88 H 1999-99 1 W 110-88 H 1999-99 1 W 110-88 H 1999-99 1 W 110-88 H 1999-99 1 W 110-88 H 1999-99 1 W 110-88 H 1999-99 1 W 110-88 H 1999-99 1 W 110-88 H 1994-95 1 W 86-84 N (Honolulu) 1998-99 1 L 87-57 A 1999-90 L 66-52 H 1999-90 1 L 88-79 (OT) A 1999-90 1 L 88-79 (OT) A 1999-91 1 L 25-23 H 1942-42 1942-42 1942-42 1942-42 1942-42 1942-42 1942-43 1942-43 1942-44 1948-48	0 W 86-65 H 1 W 76-70 H  oberts ss leads 6-2 3-0 -2 :2-0 5 W 64-57 N (LR) 6 W 54-51 A 7 W 95-75 N (LR) 6 W 66-65 H 7 L 86-81 A 3 W 81-75 H 2 W 71-57 H 3s leads 3-0 -0 :2-0 5 W 79-76 N (Kansas City) 0 W 102-75 N (LR) 1 W 71-68 A  n St. St. leads 1-0 :1-0 :1-0 :1-0 :1-0 :1-0 :1-0 :1-0 :
1986-86	0 W 86-65 H 1 W 76-70 H  oberts ss leads 6-2 3-0 -2 :2-0 5 W 64-57 N (LR) 6 W 54-51 A 7 W 95-75 N (LR) 6 W 66-65 H 7 L 86-81 A 3 W 81-75 H 3 L 76-64 A  n as leads 3-0 -0 :2-0 5 W 79-76 N (Kansas City) W 71-68 A  n St. st. leads 1-0 :1-0 3 W 44-29 N (Fort Smith, Ark.)  St. ss leads 1-0 :1-0 6 W 86-80 N
1986-86 W 79-70 (OT) N (PB) 1986-87 W 97-94 N (Honolulu)  Oklahoma Arkansas leads 12-9 Home: 5-5 Away: 3-4 Neutral: 4-0 1938-39 W 39-31 A 1939-40 L 49-36 H 1944-45 W 54-51 N (Okla. City) 1955-56 L 69-59 H 1955-56 L 69-59 H 1955-57 W 59-55 H 1955-56 L 69-59 H 1956-57 W 59-55 H 1957-78 L 64-52 A 1938-39 W 61-52 H 1970-71 L 115-100 H 1975-76 W 64-56 N (LR) 1977-78 W 64-56 N (LR) 1977-78 W 64-56 N (LR) 1978-79 W 80-74 H 1983-84 W 84-78 N (Anchorage, Alaska) 1990-91 L 87-57 A 1990-91 L 88-79 (OT) A 1999-90 L 66-52 H 1999-95 W 86-84 N (Honolulu) 1999-95 W 86-84 N (Honolulu) 1999-96 W 86-84 N (Honolulu) 1999-97 W 80-74 H 1983-84 W 84-78 N (Anchorage, Alaska) 1990-91 L 88-77 A 1990-91 L 88-79 (OT) A 1990-91 L 88-79 (OT) A 1994-95 W 86-84 N (Honolulu) 1999-95 W 86-84 N (Honolulu) 1999-96 W 86-84 N (Honolulu) 1999-97 W 80-74 H 1994-95 W 86-84 N (Honolulu) 1994-95 W 86-84 N (Honolulu) 1994-95 W 86-84 N (Honolulu) 1994-95 W 86-84 N (Honolulu) 1994-95 W 86-84 N (Honolulu) 1994-95 W 86-84 N (Honolulu) 1994-95 W 86-84 N (Honolulu) 1994-95 W 80-74 H 1994-95 W 80-74 H 1994-95 W 80-74 H 1994-95 W 80-74 H 1994-95 W 80-74 H 1994-95 W 80-74 H 1994-95 W 80-74 H 1994-95 W 80-74 H 1994-95 W 80-74 H 1994-95 W 80-74 H 1994-95 W 80-74 H 1994-95 W 80-74 H 1994-95 W 80-74 H 1994-95 W 80-84 N (Honolulu) 1999-90 L 66-52 H 1990-91 L 88-79 (OT) A 1990-91 L 88-79 (OT)	0 W 86-65 H 1 W 76-70 H  oberts ss leads 6-2 3-0 -2 : 2-0 5 W 64-57 N (LR) 6 W 54-51 A 7 W 95-75 N (LR) 6 W 66-65 H 7 L 86-81 A 8 W 81-75 H 2 W 71-57 H 3 L 76-64 A  n St. leads 3-0 : 0-1
1986-86	0 W 86-65 H 1 W 76-70 H  oberts ss leads 6-2 3-0 -2 :2-0 5 W 64-57 N (LR) 5 W 95-75 N (LR) 6 W 66-65 H 7 L 86-81 A 8 W 81-75 H 2 W 71-57 H 3 L 76-64 A  n ss leads 3-0 -0 :2-0 N (Kansas City) W 71-68 A  n St. St. leads 1-0 :0-1 3 W 44-29 N (Fort Smith, Ark.) St. ss leads 1-0 :1-0 5 W 86-80 N (Providence, R.L.)
1986-86 W 79-70 (OT) N (PB) 1986-87 W 97-94 N (Honolulu)  Oklahoma Arkansas leads 12-9 Home: 5-5 Away: 3-4 Neutral: 4-0 1938-39 W 39-31 A 1939-40 L 49-36 H 1944-45 W 54-51 N (Okla. City) 1955-56 L 69-59 H 1955-56 L 69-59 H 1955-57 W 59-55 H 1956-57 W 59-55 H 1956-57 W 59-55 H 1969-70 L 85-69 A 1970-71 L 115-100 H 1977-78 W 64-56 N (LR) 1977-78 W 64-56 N (LR) 1978-79 W 80-74 H 1983-84 W 84-78 N (Anchorage, Alaska) 1990-91 W 110-88 H 1994-95 W 86-84 N (Honolulu) 1998-99 L 87-57 A 1999-90 L 88-69 C 1998-99 L 87-57 A 1999-90 L 88-79 (OT) A 1999-90 Reutral 1994-95 W 29-22 H 1933-34 W 46-22 H 1935-36 L 33-21 A  Peppe 1935-36 L 33-21 A  Peppe 1935-36 L 33-21 A  Preppe 1978-79 R 1978-79 R 1978-79 R 1978-79 R 1978-79 R 1978-79 R 1978-79 R 1978-79 R 1978-79 R 1978-79 R 1978-79 R 1978-79 R 1985-86 R 1986-87 R 198	0 W 86-65 H 1 W 76-70 H  oberts ss leads 6-2 ss leads 6-2 -2 :2-0 5 W 64-57 N (LR) 6 W 54-51 A 7 W 95-75 N (LR) 6 W 66-65 H 7 L 86-81 A 3 W 81-75 H 2 W 71-57 H 3s leads 3-0 -0 :2-0 5 W 79-76 N (Kansas City) 0 W 102-75 N (LR) 1 W 71-68 A  n St. st. leads 1-0 :1-0 :1-0 3 W 44-29 N (Fort Smith, Ark.)  St. as leads 1-0 :1-0 :1-0 :1-0 St. as leads 1-0 :1-0 :1-0 St. as leads 1-0 :1-0 :1-0 St. as leads 1-0 :1-0 St. as leads 1-0 :1-0 St. as leads 1-0 :1-0 St. as leads 1-0 :1-0 St. as leads 1-0 :1-0 St. as leads 1-0 :1-0 St. as leads 1-0 :1-0 St. as leads 1-0 :1-0 St. as leads 1-0 :1-0 St. as leads 1-0 :1-0 St. as leads 1-0 :1-0 St. as leads 1-0 :1-0 St. as leads 1-0 :1-0 St. as leads 1-0 :1-0 St. as leads 1-0 :1-0 St. as leads 1-0 :1-0 St. as leads 1-0
1986-86   W 79-70 (OT) N (PB)   1976-7: 1979-80   1980-8: 1980-8:   1980-9:   1980-9	0 W 86-65 H 1 W 76-70 H  oberts ss leads 6-2 3-0 -2 : 2-0 5 W 64-57 N (LR) 6 W 54-51 A 7 W 95-75 N (LR) 6 W 66-65 H 7 L 86-81 A 8 W 81-75 H 2 W 71-57 H 3 L 76-64 A  n ss leads 3-0 -0 : 2-0 0 W 102-75 N (LR) 1 W 71-68 A  n St. St. leads 1-0 : 0-1 9 L 56-38 N (Kansas City) itta Baptist ss leads 1-0 : 1-0 3 W 44-29 N (Fort Smith, Ark.)  St. ss leads 1-0 : 1-0 5 W 86-80 N (Providence, R.I.) rdine ss leads 1-0 : 1-0
1986-86 W 79-70 (OT) N (PB) 1986-87 W 97-94 N (Honolulu)  Oklahoma Arkansas leads 12-9 Home: 5-5 Away: 3-4 Neutral: 4-0 1938-39 W 39-31 A 1939-40 L 49-36 H 1944-45 W 59-55 H 1955-56 L 69-59 H 1955-57 W 59-55 H 1955-56 L 69-59 H 1956-57 W 59-55 H 1956-57 W 59-55 H 1969-70 L 85-69 A 1970-71 L 115-100 H 1978-79 W 64-56 N (LR) 1977-78 W 64-56 N (LR) 1977-78 W 64-56 N (LR) 1978-79 W 80-74 H 1983-84 W 84-78 N (Anchorage, Alaska) 1990-91 W 110-88 H 1994-95 W 86-84 N (Honolulu) 1998-99 L 87-57 A 1999-90 L 87-57 A 1999-90 L 86-52 H 1999-90 W 10-85 H 1994-95 W 86-84 N (Honolulu) 1998-99 U 88-74 H 1989-90 L 87-57 A 1999-91 L 88-79 (OT) A 2001-02 L 69-54 H  Oklahoma St. Oklahoma St. Oklahoma St. Oklahoma St. Oklahoma St. Oklahoma St. 1930-31 W 30-20 A 2001-02 L 69-54 H  Ouach Arkansa Neutral 1942-45 Neutral: 1-15 1924-25 W 21-17 H 125-23 H 1929-30 W 30-20 A 2003-30 A 2004-31 A 2005-91 A 2007-92 H 2008-91 A 2008-91 A 2009-91	0 W 86-65 H 1 W 76-70 H  oberts ss leads 6-2 3-0 -2 :2-0 5 W 64-57 N (LR) 6 W 54-51 A 7 W 95-75 N (LR) 6 W 66-65 H 7 L 86-81 A 3 W 81-75 H 2 W 71-57 H 3s leads 3-0 -0 :2-0 5 W 79-76 N (Kansas City) 0 W 102-75 N (LR) 1 W 71-68 A  n St. st. leads 1-0 :1-0 :1-0 :1-0 St. ss leads 1-0 :1-0 :1-0 :1-0 St. ss leads 1-0 :1-0 :1-0 St. ss leads 1-0 :1-0 :1-0 St. ss leads 1-0 :1-0 :1-0 St. ss leads 1-0 :1-0 :1-0 St. ss leads 1-0 :1-0 :1-0 St. ss leads 1-0 :1-0 :1-0 St. ss leads 1-0 :1-0 :1-0 St. ss leads 1-0 :1-0 :1-0 St. ss leads 1-0 :1-0 :1-0 St. ss leads 1-0 :1-0 :1-0 St. ss leads 1-0 :1-0 :1-0 St. ss leads 1-0 St. ss leads 1-0 St. ss lea
1986-86	0 W 86-65 H 1 W 76-70 H  oberts ss leads 6-2 3-0 -2 : 2-0 5 W 64-57 N (LR) 6 W 54-51 A 7 W 95-75 N (LR) 6 W 66-65 H 7 L 86-81 A 8 W 81-75 H 2 W 71-57 H 3 L 76-64 A  n ss leads 3-0 -0 : 2-0 0 W 102-75 N (LR) 1 W 71-68 A  n St. St. leads 1-0 : 0-1 9 L 56-38 N (Kansas City) itta Baptist ss leads 1-0 : 1-0 3 W 44-29 N (Fort Smith, Ark.)  St. ss leads 1-0 : 1-0 5 W 86-80 N (Providence, R.I.) rdine ss leads 1-0 : 1-0

1994-95	W 86-84 L 87-57	N (Honolulu)
1999-00		H
	L 88-79 (	
2000-01	L 69-54	H
2001-02	L 03-34	11
Oklahon	na St.	
	St. leads	35-14
Home: 9-	8	
Away: 4-1	12	
Neutral: 1	I-15	
1924-25	W 21-17	H
	L 25-23	H
1929-30	W 30-20	Α
	W 30-23	A
1930-31	W 37-22	Н
	W 29-22	Н
1933-34		Н
	W 28-23	Н
1935-36		A
	W 24-15	A
1939-40		N (Okla. City)
1943-44	L 66-41	Α
	L 17-15	N (Okla. City)
1944-45	L 43-34	N (Okla. City)
	W 41-38	N (LR)
	L 49-40	N (El Dorado, Ark.)
	L 68-41	N (Kansas City)
1945-46	L 53-29	Α
4040 47	L 46-31	N (Okla. City)
1946-47	L 42-38	N (LR)
4040.40		OT)N (Okla. City)
1948-49	L 53-28	A
	L 50-45	Н

Home: 12-3 Away: 2-5 Neural: 1-0 1929-30 L 36-23 L 51-20 1930-31 L 40-31 L 28-26 1931-32 L 36-20 W 32-21

Н

	1949-50	L 43-41 L 44-36	A N (LR)	
	1950-51	L 57-33 L 55-53	N (Okĺa. City) A	
		L 44-33 L 54-41	H N (Okla. City)	
	1955-56	L 70-66 (0	T)A`	
	1956-57 1957-58	L 59-50 L 65-40	H N (Lawrence, Kan	١
	1959-60	W 54-50	H (Lawrence, Rain	.,
	1960-61	L 59-50 (0	T)A	
	1961-62 1962-63	W 63-54 L 46-45 (0	Η T\Δ	
	1963-64	L 74-65	H	
	1964-65	L 66-52	H	
	1965-66 1966-67	W 55-52 W 51-46	H A	
	1000 01	L 50-43	N (Memphis)	
	1967-68	L 61-52	H	
	1968-69 1969-70	L 73-68 L 80-67	A H	
	1970-71	L 67-65	Α	
	1971-72	W 90-76	H (Tules)	
	2000-01 2001-02	L 74-73 L 85-76	N (Tulsa) N (NLR)	
	2002-03	L 71-45	A	
	Oklahom	a City		
	Arkansas	leads 8-4		
	Home: 5-1 Away: 2-3			
	1948-49	W 31-29	Н	
	1954-55	W 81-76	A	
	1967-68	W 55-52 L 92-90	H A	
Ė	1968-69	L 84-73	Ĥ	
	1969-70	L 73-70	A	
	1974-75 1975-76	L 79-77 W 84-63	A	
	1976-77	W 71-60	Ĥ	
	1979-80	W 86-65	H	
	1980-81	W 76-70	Н	
	Oral Rob		i /	
	Arkansas Home: 3-0			
	Away: 1-2 Neutral: 2	0		
	1984-85	W 64-57	N (LR)	
	1985-86	W 54-51	Α	
	1986-87 1995-96	W 95-75 W 66-65	N (LR) H	
	1996-97	L 86-81	A	
	1997-98	W 81-75	H	
	2001-02 2002-03	W 71-57 L 76-64	H A	
	2002 00	L 70 04	n	
	Oregon Arkansas	leade 3-N		
	Away: 1-0	icaus o o		
	Neutral: 2		N ((4 02) )	
	1944-45	W 79-76 W 102-75	N (Kansas City) N (LR)	
	1990-91		A	
	Oregon S			
		. leads 1-0		
	Neutral: 0	-1	N ((4	
	1948-49	L 56-38	N (Kansas City)	
	Ouachita			
	Arkansas Neutral: 1			
	1942-43	W 44-29	N	
		(Fort Smith	ı, Ark.)	
	Penn St.			
	Arkansas	leads 1-0		
	Neutral: 1 1995-96	-0 W 86-80	N	
		(Providence		
	Pepperd Arkansas			

	1939-40	L 62-50 W 49-42 W 44-33	H H N (Okla. City)
	1940-41 1942-43	W 48-45 W 71-45 W 57-46	A H H
	1942-43	W 43-38 W 42-37	H H
1.)	1944-45	L 50-42 W 45-3	A A
	10/6-//7	W 76-45	Ĥ A
	1947-48	W 75-42 W 79-53	H
	1949-50 1952-53	W 59-41 W 79-63	H H
	1970-71	W 107-82	Н
	Pittsburg	gh	
	Home: 1- Neutral: 1		
	1949-50	W 41-36 L 91-83	N (LR) N (LR)
	1986-87 1996-97	L 114-82 W 76-71	N (Honolulu) H
	Princeto		
		leads 1-0	
	1989-90		Н
	Provider Tied 1-1	nce	
	Home: 1- Away: 0-1		
		W 118-79	H A
	Purdue		
	Tied 1-1 Neutral: 1	I-1	
	1938-39 1982-83	L 57-51 W 78-68	N (New Orlean N (Tampa)
	Quincy (		
	Neutral: 1	leads 1-0	N (DD)
	Rice	W 123-60	N (PD)
			40
	Neutral: 5		A
	1924-25	W 29-22 W 37-19	A H
	1925-26	W 29-9 W 54-15	H A
	1926-27	W 25-17 W 36-18	A H
	1927-28	W 34-18 W 20-11	H A
	1928-29	W 28-23 W 51-18	A
	1929-30	W 44-13 W 30-26	H A
	1930-31	L 37-16 W 36-32	A H
	1931-32	W 31-25 W 25-23	H A
	1932-33	W 34-19 W 36-32	A H
	1933-34	W 33-23 W 31-29	H A
	1934-35	W 22-20 W 31-30	A H
	1935-36	W 37-19 W 33-26	H A
	1936-37	L 35-29 W 52-29	A H
	1937-38	W 52-34 W 38-31	H H
	1938-39	W 59-37 W 50-45	H A
	1939-40	W 40-35 L 60-43	A A
	1940-41	L 42-28 W 66-41	A H
	1941-42	W 48-43 L 51-38	H A
	1942-43	W 52-35 L 41-37	H
	1010		
	1943-44 1944-45	W 42-41 L 67-41 L 57-46	A A A



1945-46	W 62-45 W 68-25	H H
1946-47	W 52-51 W 66-53	H H
1947-48	L 61-49 W 66-65 (0	A OT) A
1948-49	L 49-48 L 54-48	H A
1949-50	W 50-34 W 60-56 W 61-38	A
1950-51	W 50-42	H A
1951-52		N (LR)
1952-53	L 59-55 W 87-68 L 70-45	A H
1953-54	L 80-55	A H
1954-55	L 76-62 W 73-66 W 83-61	A N (Houston
1955-56	W 86-75 W 84-70	A H H
1956-57	L 86-65	A N (Houston
1000 07	L 78-68 L 82-69	A H
1957-58	I 50-49	N (Houston H
1958-59	L 63-59 L 61-59 W 72-61	A H
1959-60	L 68-62 W 74-63	A H
1960-61	W 94-74 W 80-55	A H
1961-62	W 84-72	Α
1962-63	L 63-55 L 85-70	A A
1963-64	L 69-65 L 76-63 L 77-69	H H
1964-65	L 77-69 W 79-61	A H
1965-66	W 79-61 W 77-64 W 76-71	A A
1966-67	W 73-67 L 60-56	H A
1967-68	W 66-63 L 73-61	H A
1968-69	W 78-65 W 67-62	H A
1969-70	L 74-67 L 76-69	H
1970-71	L 85-78 L 85-82 L 97-93	A H
1971-72	W 103-95 W 113-108	A H A
1972-73	W 90-69 W 105-79	Н
1973-74		A H
1974-75	W 74-67 W 86-51	A H
1975-76	W 80-62 W 111-68	A H
1976-77	W 72-45 W 78-51	A N (LR)
1977-78	W 69-60 W 69-48	A H
1978-79	W 79-66 W 68-50	H A
1979-80	W 73-64 W 77-73	H A
1980-81	W 57-52 W 75-59	A H
1981-82	W 60-54 W 72-65 (0	
1982-83	W 70-43 W 82-55	H A
1983-84 1984-85	L 65-62 W 79-54 W 67-56	A H
	L 71-68	A A
1985-86	W 58-50 W 60-59	A H
1986-87 1987-88	W 62-54 W 88-68 W 80-61	H A A
1987-88	W 112-87 W 81-77	H H
1988-89	W 83-70 W 70-66	A A
1999-90	W 104-80 W 86-62	H A
.550 01	W 100-87 W 109-80	H N (Dallas)
	103-00	. (Danas)

Rider Arkansa Home: 1988-89	as lead 1-0	s 1-0	н	
Rockh Arkansa Home: Away: 1	<b>as lead</b> 3-0 1-0			
1971-72 1972-73 1974-73 1977-78	2 W 1 3 W 8 5 W 7	02-72 37-76 '8-61 99-63	H A H H	
St. Jol Tied 1- Neutral 1984-8	1 : 1-1	8-65	N (Salt Lak	e City)
1992-93	3 W 8	30-74	N Salem, N.C.)	
St. Per Arkansa Away: 1 Neutral	as lead I-0			
Neutral 1982-83 1983-84	3 W 5	52-48 32-49	A N (LR)	
Saint I Saint L Home: Away: ( Neutral	ouis le: 2-1 )-6 • 1-0			
1925-20 1929-30 1930-3	6 L 40 0 L 33 1 L 24 W 3	4-18 33-30	A A A	
1931-32 1942-43	2 L 2	5-23 33-19	A H A	
1942-43 1954-53 1955-56 1997-98	6 L 6	8-66	A H N (San Jua	ın, P.R.)
Samfo Arkansa Home: Neutral 1985-80 1989-90	as lead 1-0 : 1-0		H N (PB)	
Sam H Arkansa	lousto	n St.		
Home: Neutral 1988-89 2002-03	: 1-0	97-79 78-67	N (	LR)
San Di Arkansa	as Tead			
Neutral 1981-82 1985-86	2 W 8 6 W 7	35-68 '6-64	N (PB) N (LR)	
San Fr Arkansa Home: Away: 1	as lead 1-0			
1947-48 1996-9	8 W 7	'4-58 '7-63	A H	
San Fr San Fra Neutral	ncisco		ds 1-0	
1971-72 Santa	2 L 8	4-81	N (LR)	
Arkansa Neutral	as lead : 1-0		N (Denver)	
Siena Arkansa Neutral		s 1-0		
1998-99 South	9 W 9		N (Denver)	
Arkansa Home: Away: 2 Neutral	<b>as lead</b> 1-0 2-0			
1988-89 1989-90 1990-9	9 W 1 0 W 1	05-90	N (PB) A H A	
		52		

	圓
	2
South Carolina Arkansas leads 9-4	1
Since Arkansas joi	ned the SEC in '91-
<b>92</b> : Same <b>Home</b> : 4-2	
Away: 4-2	
Neutral: 1-0 1991-92 W 89-73	3 Н
1992-93 W 86-76 1993-94 W 79-53	
1994-95 W 88-73	3 A
1995-96 W 81-69 W 80-58	
1996-97 L 78-65	Α` ΄
1997-98 W 96-88 1998-99 W 72-66	
1999-00 L 76-65	Н
2000-01 W 69-67 2001-02 L 62-60	
2002-03 L 72-65	Α
South Dakota	
Arkansas leads 1-0 Home: 1-0	,
1932-33 W 33-27	7 Н
Southeast Misso	ouri St.
Arkansas leads 3-1 Home: 3-1	İ
1924-25 L 28-21	Н
1978-79 W 90-51 1982-83 W 74-57	I Н 7 Н
1983-84 W 98-69	
Southeastern Lo	ouisiana
Arkansas leads 2-0	
Home: 2-0 1984-85 W 65-62	2 H
1998-99 W 95-57	7 H
Southeastern Ol	dahoma St.
Arkansas leads 9-2 Home: 9-2	2
1929-30 W 32-29	) Н
W 24-22 1936-37 W 33-19	
W 39-28	3 H
1938-39 W 51-33 W 36-21	
1939-40 W 32-20	) H
L 26-25 1941-42 W 30-19	H ) H
W 38-36 1955-56 L 65-64	S H H
Southern Colora Arkansas leads 1-0	
Home: 1-0	
1976-77 W 91-43	3 H
Southern Califor	
Southern Cal leads Away: 0-1	S Z-U
Neutral: 0-1 1966-67 L 70-67	Α
1985-86 L 88-74	Ĥ
Southern Illinois	s = //A
Tied 2-2	10141
Home: 0-1 Away: 0-1	
Neutral: 2-0 1970-71 L 99-78	A
1971-72 L 93-92	Н
1972-73 W 97-96 1985-86 W 86-72	
Southern Metho Arkansas leads 94	
Home: 54-17 Away: 36-33	
Neutral: 4-8	
1923-24 L 17-11 W 21-15	H 5 H
1924-25 W 29-25	5 A
W 39-20 1925-26 W 29-27	) A 7 H
W 28-8	H
W 32-31	I A
1927-28 W 48-26 W 34-22	6 H
1928-29 W 32-26	6 A
W 39-17 1929-30 W 28-27	
W 44-29	Н
1930-31 W 32-27 L 40-27	7 A A

1931-32	W 46-20 W 29-20	H H
1932-33	W 40-23 W 26-25	A A
1933-34	W 39-35 L 44-37	H H
1934-35	L 30-22 L 41-27	A A
1935-36	W 34-23	Н
1936-37	W 40-28 L 29-25	H A
1937-38	W 37-28 W 32-23	A H
1938-39	W 34-26 L 47-31	H A
1939-40	L 32-19 W 75-40	A H
1940-41	W 36-26 W 40-23	H A
1941-42	W 40-32 W 52-22	A N (Okla. City)
1040.40	W 35-33 W 36-34	H
1942-43	W 39-35 W 36-29	A A
1943-44	W 68-58 W 74-49	H H
1944-45	W 59-52 W 65-49	A A
1945-46	W 81-53 W 74-46	H H
1946-47	L 64-62 L 47-44	A A
1947-48	W 47-40 W 58-57	H
1948-49	W 54-45 W 47-39	A H
1949-50	W 63-55 L 57-48	H A
1950-51	L 60-45 W 50-48	A H
1951-52	L 54-40 L 54-50	N (Dallas) H
1952-53	L 57-48 L 65-62	A N (Dallas)
	W 71-66 L 79-74	A H
1953-54	L 70-66 W 61-58	N (Houston) H
1954-55	L 92-68 W 85-74	A H
1955-56	L 83-69 L 67-62	A N (Houston)
	L 58-53 W 72-80	H A
1956-57	L 64-60 L 69-55	N (Houston) A
1957-58	L 87-59 L 49-46	H A
1007 00	W 65-63 W 61-55	H N (Shreveport)
1958-59	L 65-64 L 59-50	N (Houston)
1959-60	L 56-51	Α
1959-00	L 67-56 L 72-70	N (Houston) H
1960-61	L 93-82 W 76-74	A H
1961-62	W 88-82 (	H
1962-63	L 84-81 W 73-71	A A
1963-64	W 82-79 W 82-71	H
1964-65	L 86-71 L 84-76	A H
1965-66	L 88-75 L 75-74	A H
1966-67	L 67-66 L 69-59	A H
1967-68	L 69-66 W 70-68	A
1968-69	L 95-87 L 84-69	H A
1969-70	L 76-68 L 76-75	N (LR) A
1970-71	W 88-72 L 90-88	H A
1971-72	L 112-99 L 85-71	H A
1972-73	W 88-74 L 110-94	H A
1973-74	W 103-96 W 89-88	H H
1974-75	L 95-87 W 73-69	A A
1975-76	W 72-50 L 82-81	H H

		L 82-76	A
	1976-77	W 74-70 W 77-59 W 81-58	H A H
	1977-78		H H A
	1978-79	W 79-67 W 71-55	A H
	1979-80	W 84-69 L 62-58	H A
	1980-81	W 92-50 W 47-33	A H
	1981-82	W 68-48 W 54-53	H A
	1982-83	W 63-56 W 71-61	A H
	1983-84	W 70-69 W 80-71	H A
City	1984-85	L 63-60 (0 W 69-66	Ĥ
City)	1985-86	W 68-55 L 71-66 L 90-80	N (Dallas) H A
	1986-87	L 90-80 W 76-63 L 93-76	A H A
	1987-88	L 93-76 W 85-83 (0 L 73-63	
	1988-89	W 93-73 W 81-68	H A
	1989-90	W 80-61 W 77-46	A H
	1990-91	W 84-51 W 98-70	N (Dallas) H
	1992-93	W 79-70 W 72-53	A A
	1993-94 1994-95 1995-96	W 96-70 W 78-66	H A H
18	1995-96 Souther	W 73-46	
s)		leads 4-1	
	Neutral: 4	4-0	N (PB)
s)	1980-81 1981-82	W 93-79 W 76-68 W 63-54	N (PB N (PB)
ton)	1982-83 2000-01	W 64-62 L 63-54	N (PB) H
	Souther	n (La.) Un	
ton)		leads 1-0	
ton)	Souther	n Utah	N (PB)
ton)	Arkansas Home: 1-	<b>leads 2-0</b> 0	
	Neutral: 1 1988-89	1-0 W 109-76	
report)	1996-97	W 92-52	Н
ton)		est Kansas as leads 1-0 0-1	
ton)			N (Okla. City)
	Arkansas	est Texas S leads 2-0	St.
	Home: 2- 2001-02	0 W 90-68	Н
	2002-03	W 70-60	Н
	Arkansas	estern (Ter leads 1-0 0	utt.)
	Home: 1- 1940-41	0 W 58-35	Н
		est Missou leads 14-5	ıri St.
	Arkansas Home: 7- Away: 5-4	1	
	Away: 5-4 Neutral: 2 1923-24	2-0 L 38-31	Н
	1927-28	W 22-21 L 45-31	H A
	1927-28 1929-30 1931-32	L 40-21 W 41-38	A A
	1933-34	W 37-19 L 16-13	A A
	1942-43 1946-47	W 47-31 W 62-55	A N (Joplin, Mo.
	1975-76 1976-77	W 83-57 W 72-71	H A
	1977-78 1980-81	W 65-47 W 98-65	H H
	1982-83	W 87-66 W 56-41	N (LR) A
	1984-85	W 70-56	Ĥ







		CIL		
1	L	1 1000 04 1 00 00 11	L (0.00 to 10.00 to 10.00	1
1985-86 W 68-67 H	1935-36 W 38-37 H	1980-81 L 62-60 H	1948-49 W 62-47 H	Away: 46-21
1986-87 L 56-49 A	W 43-31 H	W 54-48 A	W 61-46 A	Neutral: 4-2
1987-88 W 53-47 H	W 27-16 N (Houston)	L 76-73 N (LR)	1949-50 L 43-35 A W 52-46 H	1923-24 L 31-30 H L 23-21 H
	1936-37 L 39-28 A	1981-82 L 87-73 A	W 52-46 H	L 23-21 H
	L 43-31 A	W 62-55 (OT) H	1950-51 L 34-33 A	1924-25 L 28-26 A
Stanford	1937-38 W 74-38 H	1982-83 W 83-64 H	W 45-38 H	W 21-20 A
Stanford leads 1-0	W 42-37 H	W 84-67 A	1951-52 L 49-46 N (Dallas)	1925-26 W 24-23 H
Away: 0-1	1938-39 L 41-37 A	1983-84 W 70-66 A	L 47-42 H	L 30-15 H
1947-48 L 60-53 A	W 65-41 A	W 59-41 H	W 49-40 A	1926-27 W 24-16 A
	1939-40 L 52-33 H	1984-85 W 64-58 H	1952-53 L 56-48 A	W 23-22 A
Stephen F. Austin	W 54-44 H	W 60-51 A	W 45-38 H	1927-28 W 23-18 H
Arkansas leads 1-0	1940-41 W 50-38 A	W 66-46 N (Dallas)	1953-54 W 80-55 H	W 28-24 H
Neutral: 1-0	W 44-34 A	1985-86 L 59-55 A	W 67-54 A	1928-29 W 41-24 A
1935-36 W 53-24 N (Houston)	1941-42 W 42-34 H	L 61-57 H	1954-55 W 74-70 N (Houston)	W 66-26 A
St. Joseph's (Pa.)	L 58-37 H	1986-87 W 79-62 H	L 62-59 A	1929-30 W 32-21 H
	1942-43 W 66-44 N (Okla. City)	L 78-73 A	W 73-63 H	W 22-18 H
Arkansas leads 1-0	L 45-31 A	1987-88 W 91-62 H	1955-56 W 80-49 N (Houston) W 98-66 H	1930-31 L 35-26 A
<b>Away:</b> 1-0	L 48-35 A	L 79-72 A	W 61-52 A	W 30-29 A
1946-47 W 46-36 A	1943-44 W 59-48 H	1988-89 W 99-92 A		1931-32 L 31-27 H
Syracuse	W 54-46 H	W 105-82 H	1956-57 W 73-65 A	W 37-24 H
	1944-45 L 49-40 A	W 100-76 N (Dallas)	W 63-46 H	1932-33 L 29-19 A
Arkansas leads 1-0	W 74-38 A	1989-90 W 109-100 H	1957-58 W 67-51 H	L 30-26 A
<b>Neutral:</b> 1-0	1945-46 W 55-47 H	W 103-96 (OT) A	L 66-57 A	1933-34 W 31-15 H
1994-95 W 96-94 (OT) N	W 90-63 H	1990-91 W 101-89 H	1958-59 L 63-62 H	L 28-21 H
(Austin, Texas)	1946-47 L 49-44 A	L 99-86 A	W 72-71 A	1934-35 W 41-20 A
Tennessee	L 66-46 A 1947-48 W 54-40 H	W 120-89 N (Dallas)	1959-60 L 77-68 H L 82-61 A	W 42-24 A 1935-36 W 47-15 H
Tied 9-9	L 54-43 H	Texas-Arlington	1960-61 L 81-62 A	W 40-29 H
Since UA Joined the SEC in '91-92: UT	1948-49 W 60-54 A	Arkansas leads 5-0	L 70-68 H	1936-37 W 38-35 A
leads 8-6	W 54-50 H	Home: 3-0	1961-62 W 64-59 H	W 43-21 A
Home: 4-2	1949-50 W 60-51 H	Away: 1-0	L 89-79 A	1937-38 W 53-26 H
Away: 1-5	W 51-37 A	Neutral: 1-0	1962-63 W 66-55 H	W 57-38 H
Neutral: 4-2	1950-51 L 50-42 H	1965-66 W 78-64 H	L 80-78 A	1938-39 W 44-32 A
1936-37 W 42-34 N (New Orleans)	W 40-38 A	1968-69 W 80-69 H	1963-64 L 72-64 A	W 51-38 A
1948-49 W 58-55 N (Memphis)	1951-52 L 62-51 A	W 87-78 N (LR)	L 60-57 H	1939-40 W 59-45 H
1960-61 W 89-76 N (LR)	W 45-44 H	1969-70 W 85-73 A	1964-65 L 82-79 H	W 52-36 H
1963-64 L 77-57 N (New Orleans)	1952-53 L 70-65 H	1999-00 W 102-95 (OT) H	L 91-77 A	1940-41 W 67-42 A
1991-92 L 83-81 A	L 62-57 A		1965-66 L 75-72 A	W 66-43 A
1992-93 L 101-91 H 1993-94 W 65-64 A	1953-54 L 66-65 N (Houston)	Texas-Pan American	W 94-71 H 1966-67 W 47-46 N (LR)	1941-42 W 41-33 H
1993-94 W 65-64 A	L 64-61 A	Arkansas leads 1-0	L 60-53 A ` ´	W 63-37 H
1994-95 W 97-79 H	L 67-57 H	Home: 1-0		1942-43 L 37-25 N (Okla. City)
1995-96 L 66-59 A	1954-55 L 75-74 A	1999-00 W 70-56 H	1967-68 W 75-70 H	W 33-23 A
1996-97 W 77-54 H	W 79-74 H		L 71-67 A	W 54-39 A
1997-98 L 74-71 A	1955-56 W 70-67 A	Texas-A&M	1968-69 L 73-68 H	1943-44 W 71-50 H
W 102-96 N (Atlanta)	W 79-69 H	Arkansas leads 96-50	L 79-66 A	W 60-29 H
1998-99 W 69-52 H	1956-57 W 89-76 N (Houston)	Home: 52-14	1969-70 L 64-59 H	1944-45 W 37-33 A
1999-00 L 73-66 A	W 67-66 H	Away: 37-33	L 72-60 A 1970-71 L 87-83 H	W 60-35 A
2000-01 W 82-77 (OT)H	W 70-54 A	<b>Neutral</b> : 7-3	L 92-89 A	1945-46 L 53-50 H
2001-02 L 64-53 A	1957-58 W 83-67 N (Houston)	1923-24 L 35-27 A		W 58-36 H
L 68-61 N (Atlanta)	W 57-55 A `	L 32-17 A	1971-72 W 100-89 H	1946-47 W 54-39 A
2002-03 L 70-62 H	W 74-60 H	1924-25 W 54-18 H	L 86-85 A	W 63-53 A
A STATE OF THE PARTY.	1958-59 W 77-74 A	W 38-17 H	1972-73 W 84-73 H	1947-48 W 37-30 H
Tennessee-Chattanooga	W 63-56 H	1925-26 W 37-27 A	L 108-82 A	W 47-38 H
Arkansas leads 1-0	1959-60 W 68-58 N (Houston)	W 35-27 A	1973-74 L 86-80 (OT) A	1948-49 W 41-36 A
Home: 1-0	L 72-66 A	1926-27 W 37-34 H	W 97-86 H	W 67-52 H
2001-02 W 98-84 H	L 71-57 H	W 25-16 H	1974-75 W 95-89 (20T) H	1949-50 W 52-43 H
	1960-61 L 68-58 A	1927-28 W 42-18 A	L 62-60 A	W 45-39 A
Tennessee-Martin	W 74-59 H	W 46-31 A	1975-76 W 93-91 (20T) H	1950-51 L 42-31 A
Arkansas leads 2-0	1961-62 L 73-59 A	1928-29 W 49-32 H	L 70-69 A	L 52-42 H
Home: 2-0	L 61-60 H	W 38-29 H	1976-77 W 72-58 H	1951-52 W 56-45 N (LR)
1973-74 W 80-68 H	1962-63 L 69-63 H	1929-30 W 28-24 A	W 63-62 A	L 68-56 A
1992-93 W 90-69 H	L 99-86 A	W 25-23 A	1977-78 W 84-68 H	1952-53 L 49-46 H
1.6	1963-64 W 58-53 H	1930-31 W 30-19 H	W 80-79 A 1978-79 L 74-69 (OT) A	L 65-63 A
Tennessee St.	L 80-67 A	L 37-34 H	W 60-56` H	1953-54 W 60-50 N (Houston)
Arkansas leads 2-0	1964-65 L 81-65 A	1931-32 L 28-23 A		W 66-59 A
Home: 2-0	L 74-72 N (LR)	W 33-27 A	1979-80 L 45-39 A	W 70-55 H
1995-96 W 86-67 H	1965-66 W 93-82 H	1932-33 L 25-21 H	W 45-44 H	1954-55 L 67-62 H
2000-01 W 90-68 H	L 74-70 A	L 25-23 H	L 52-50 N (San Antonio)	W 110-89 A
Texas	1966-67 L 71-62 A	1933-34 W 23-22 A	1980-81 W 52-47 H	1955-56 W 74-72 A
	L 67-61 H	L 35-23 A	W 65-61 A	W 90-71 H
Arkansas leads 84-64	1967-68 W 85-80 N (LR)	1934-35 W 45-41 H	1981-82 W 64-63 A W 92-75 H	1956-57 W 62-58 H
Home: 45-20	W 74-73 A	W 51-31 H	1982-83 W 66-64 A	L 64-57 A
Away: 27-41	1968-69 L 67-59 A	1935-36 W 22-18 A		1957-58 W 65-49 H
Neutral: 12-3	W 69-65 H	W 34-27 A	W 62-55 H	W 56-46 A
1923-24 L 30-26 H	1969-70 L 75-69 A	1936-37 W 45-19 H	1983-84 W 77-54 H	1958-59 L 52-45 A
L 32-21 H	W 78-61 H	W 36-32 H	W 59-58 A	L 76-71 H
1924-25 L 20-18 A	1970-71 L 88-79 H	1937-38 W 45-32 A	W 49-47 N (Dallas)	1959-60 W 74-60 H
L 21-12 A	W 88-87 (OT) A	W 33-22 A	1984-85 W 70-67 A	W 66-61 A
1925-26 W 35-12 H	1971-72 L 117-93` A	1938-39 W 61-42 H	W 58-53 H	1960-61 W 88-75 H
W 27-7 H	L 92-86 H	W 66-38 H	L 93-76 H	W 96-76 A
1926-27 L 32-29 A	1972-73 W 76-72 A	1939-40 W 37-25 A		1961-62 W 64-61 A
L 28-24 A	W 86-74 H	L 41-38 A	L 67-51 N (Dallas) 1986-87 W 87-69 H	W 90-80 H
1927-28 W 42-26 H	1973-74 L 96-81 H	1940-41 W 66-38 H	W 100-97 (20T) A	1962-63 W 81-59 A
W 59-29 H	L 99-82 A	W 58-36 H		W 104-94 H
1928-29 W 48-32 A	1974-75 W 56-52 H	1941-42 W 47-45 A	1987-88 L 74-67 A	1963-64 W 66-60 A
L 36-25 A	W 68-56 A	W 40-31 A	W 79-58 H	W 108-77 H
1929-30 W 22-19 H	1975-76 L 59-57 A	1942-43 W 79-49 H	W 76-64 N (Dallas)	1964-65 W 88-70 A
L 29-27 H	W 75-68 N (LR)	L 67-52 H	1988-89 W 75-60 H	W 96-72 H
1930-31 W 29-21 A	1976-77 W 86-58 A	1943-44 W 70-35 A	L 82-71 A	1965-66 L 88-85 A
L 27-25 A	W 73-61 H	W 60-38 A	W 94-84 N (Dallas)	W 91-73 H
1931-32 W 24-21 H	1977-78 L 75-69 A	1944-45 W 80-21 H	W 114-100 H	1966-67 L 78-61 A
L 27-25 A	W 75-71 H	W 87-36 H		W 83-78 H
1932-33 L 36-28 A	1978-79 L 66-63 H	1945-46 L 56-55 A	1990-91 W 113-88 H W 111-72 A	1967-68 W 68-67 H
L 31-28 A	W 68-58 A	W 53-43 A	W 108-61 N (Dallas)	L 77-75 A
1933-34 L 28-26 H	W 39-38 N (Houston)	1946-47 W 62-56 H		1968-69 L 85-79 A
W 32-29 H	1979-80 W 55-50 A	W 71-58 H	Texas Christian	W 63-47 H
1934-35 W 47-30 A	W 60-59 H	1947-48 W 62-47 A		1969-70 L 82-68 H
L 33-25 A	W 64-62 N (San Antonio)	W 57-46 A	Arkansas leads 104-38 Home: 54-15	L 97-95 A
			Hollie. 04-10	

1970-71	L 89-87 L 92-86	H A
1971-72	L 95-77 L 98-90	A H
1972-73	W 90-75	H
1973-74	W 96-95 W 86-74	A
1974-75	W 109-99 W 70-61	H A
1975-76	W 81-57 W 100-65	H
	W 83-66 W 81-65	A H
1976-77	W 62-45 W 79-64	H A
1977-78		N (LR) A
	W 84-42	Н
1978-79	W 90-51 W 108-65	A H
1979-80	W 70-58	Α
1980-81	W 74-47 W 85-51	H H
	W 63-48	A
1981-82	W 62-59 W 79-69	A H
	W 80-70	N (Dallas)
1982-83	W 69-55 W 64-56	H A
		N (Dallas)
1983-84	W 70-62	A
1984-85	W 55-48 W 67-59	H
	L 72-66 (0	
1985-86	L 71-62 L 73-71 (2	A OT) H
1986-87	L 80-77 L 73-66	H
1987-88	W 96-53	A H
1988-89	W 63-61 L 51-45	A A
1000.00	W 100-60	
1989-90	W 93-79 L 81-79	H A
1990-91	W 93-73	A
	W 97-61	Н
Texas-S	an Antonio	)

### Arkansas leads 3-0 Home: 1-0

Away: 1-0 1981-82 W 71-42 A 1982-83 W 78-59 H Н 1984-85 W 74-67 N (LR)

### **Texas Southern** Arkansas leads 3-0 Home: 1-0

Neutral: 2-0 1988-89 W 97-79 N (LR) 1993-94 W 129-63 H 1994-95 W 79-78 N (Austin, Texas)

### Texas Tech Arkansas leads 38-37 Home: 23-11

Away: 12-22 Neutral: 3-4 1942-43 W 43-38 1957-58 W 71-67 N (Okla. City) N (Houston) W 58-55 L 69-48 L 72-62 1958-59 N (Houston) W 61-57 W 69-80 1959-60 L 82-79 W 78-55 L 72-66 L 87-81 1960-61 1961-62 L 66-64 L 76-64 1962-63 L 80-75 W 83-78 1963-64 L 93-84 L 87-86 1964-65 1 93-78 L 87-80 W 74-65 L 79-74 W 70-65 1966-67 L 73-59 1967-68 W 61-56 L 74-72 1968-69 W 64-53

1 59-57

L 50-48

L 76-71

N (LR)

1969-70

1970-71	L 98-68	Α
107071	L 89-87	Ĥ
1971-72	L 76-73	Н
	L 86-85	Α
1972-73	L 73-64	Α
	L 64-63	Н
1973-74	L 80-77	Н
	L 89-83	A
1974-75		H
1975-76	L 63-55	A
19/5-/6	W 92-86 (2 L 86-78	201) H
	L 70-63	H
1976-77	W 41-38	A
1370 77	W 60-53	Ĥ
1977-78	W 54-49	A
	W 58-49	Н
1978-79	W 63-57	H
		Α
		N (Houston)
1979-80	W 71-69 (	
	W 84-60	
1980-81	W 60-55	H
1001 00	W 64-61	A
1981-82	L 79-74 W 67-61	A H
1982-83	W 62-59	A
1302 00	W 77-63	H
1983-84	W 67-57	H
	W 55-49	A
1984-85	L 64-48	A
	L 52-50	Н
	L 67-64	N (Dallas)
1985-86	L 48-46	Н
	W 79-72 (	
1986-87	L 95-73	A
	W 93-75 73-59	H N (Dallas)
1987-88	W 69-48	H (Dallas)
1907-00	W 75-65	A
1988-89	W 69-62	Ĥ
.000 00	L 84-73	A
1989-90	W 92-75	A
	W 100-77	Н
1990-91	W 113-86	Α
	W 87-69	Н
I PYAC M	leslevan	

### Texas Weslevan Arkansas leads 1-0 Neutral: 1-0

1942-43 W 52-46 N (Okla. City)

### Toledo Arkansas leads 1-0

**Neutral:** 1-0 1962-63 W 58-55 N (Okla. City)

### Troy St. Tied 1-1 Home: 1-1

1996-97 W 137-70 H 2002-03 L 74-66 H

### Tulane Arkansas leads 5-0 Home: 1-0

Away: 3-0 Neutral: 1-0 1949-50 W 42-41 1972-73 W 87-83 1973-74 W 89-73 1975-76 W 67-55 N (LR) 1976-77 W 76-73 A

iuisa		
Arkansas	leads 33-2	3
Home: 21	-8	
Away: 9-1	14	
Neutral: 3	3-1	
1931-32	W 33-28	Н
	W 37-29	Н
1932-33	W 35-25	A
	W 28-19	Н
1933-34	W 18-13	Н
	L 25-24	A
1934-35	L 25-21	A
	W 33-14	Н
1935-36	W 47-30	A
	W 42-28	Н
1941-42	W 59-30	Н
	W 69-27	Н
1946-47	W 56-21	Н
1950-51	W 59-46	Н
	L 48-46	A
	W 53-44	N (Okla. City)
1951-52	L 48-44	Α `
	L 66-48	Н

1952-53 L 69-50 L 61-50

		2
1953-54	L 51-50	Α
	W 55-49	Н
1954-55	L 63-47	A
	W 68-60	H
1955-56	L 53-45	H
	L 55-51	A
1956-57	W 77-70	A
	W 52-43	H
1957-58	W 79-61	A
4050.50	W 50-43	H
1958-59	L 54-52	H
1050.00	L 61-54	A
1959-60	W 65-51 L 78-65	H A
1960-61	L 64-59	A
1900-01	W 66-58	Н
1961-62	W 87-59	H
1301-02	W 99-77	A
1962-63	L 76-68	Н
1302-03	L 68-66	A
1963-64	L 95-86	A
1964-65	W 65-64	Ĥ
1969-70	L 74-66	N (Memphis)
1972-73	L 85-81	Н
1974-75	L 64-60	H
1976-77	W 81-66	A
1984-85	W 70-66	N (LR)
1987-88	L 68-47	A ` ´
1988-89	W 118-69	H
1991-92	W 74-64	A
1992-93	W 101-87	H
1993-94	W 93-91 (C	
	W 103-84	N (Dallas)
1994-95	W 82-63	H
2001-02	W 79-75	Α
2002-03	L 61-60	H

### U.C. Santa Barbara U.C. Santa Barbara leads 1-0

Away: 0-1 1973-74 L 109-80 A

# UCLA leads 2-1

Away: 0-1 Neutral: 1-1 1973-74 L 101-79 A 1977-78 W 74-70 N (Albuquerque, N.M.) 1994-95 L 89-78 N (Seattle)

### **U.S.** International Arkansas leads 1-0

Home: 1-0 1989-90 W 166-101 H

# Utah leads 1-0

Neutral: 0-1 1997-98 L 75-69 N (Boise, Idaho)

### Utah St. Arkansas leads 1-0

Away: 0-1 1971-72 L 95-94

### Vanderbilt Arkansas leads 9-6

Since UA joined the SEC in '91-92: UA leads 8-5 Home: 6-1

### Away: 2-5 Neutral: 1-0 1963-64 L 101-77 1990-91 W 107-70 H

1991-92 W 91-71 L 102-89 1992-93 1993-94 W 89-63 1994-95 W 97-94 (OT) A W 73-72 N (Atlanta)

1995-96 L 80-73 1996-97 L 87-83 (OT) A 1997-98 W 93-83

1998-99 L 73-69 W 78-63 1999-00 2000-01 L 81-64 2001-02 W 81-67 2002-03 W 60-50

### Villanova Villanova leads 3-0 Away: 0-1

Neutral: 0-3 1983-84 L 58-54 1987-88 L 82-74 N (Cincinnati) 1998-99 L 76-63 N (Fairbanks, Alaska)

### Virginia Virginia leads 4-3 Home: 1-0

Away: 0-2 Neutral: 2-2 1983-84 L 53-51 (OT) N (E. Rutherford, N.J.) 1984-85 L 54-52 A N (PB) L 78-66 1986-87 1987-88 W 66-52

1988-89 L 75-65 1994-95 W 68-61 N (Seattle) 1998-99 W 85-83 (Fairbanks, Alaska)

### Virginia Military Arkansas leads 2-1

Neutral: 2-1 1964-65 L 72-70 1973-74 W 96-86 N (Los Angeles) N (LR) 1989-90 W 92-61

Wabash Arkansas leads 1-0 Home: 1-0 1973-74 W 83-77 H

### **Wake Forest** Wale Forest leads 4-2

Away: 2-0 Neutral: 0-2 1976-77 L 86-80 N (Norman, Okla.) 1981-82 L 49-48 1982-83 W 68-65 N (LR) 1998-99 W 75-59 1999-00 L 70-64 2001-02 L 76-71

### Washburn Washburn leads 1-0 Home: 0-1 1970-71 L 80-75

Washington (Mo.) Arkansas leads 2-0 Away: 1-0 Neutral: 1-0 1953-54 W 69-55 W 68-50 N (LR)

### Washington St. Washington St. leads 1-0 Neutral: 0-1 1940-41 L 64-53 N (Kansas City)

Weher St. Arkansas leads 2-0 Neutral: 2-0 1977-78 W 73-52 N (Eugene, Ore.) 1978-79 W 74-63 N

(Lawrence, Kan.) Western Carolina Arkansas leads 1-0

### Home: 1-0 1998-99 W 90-54 H Western Illinois

Arkansas leads 2-0 Home: 1-0 Away: 1-0 1974-75 W 88-51 H 1975-76 W 75-72 (OT) A

### Westminister (Pa.) Westminister leads 1-0 Away: 0-1 1944-45 L 71-61 A

West Texas St. Arkansas leads 2-1 Home: 1-1 Neutral: 1-0 1939-40 W 48-43 N (Okla. City) 1941-42 L 54-41 H 1978-79 W 84-54

Western Kentucky Arkansas leads 4-2 Home: 0-1 Away: 0-1 Neutral: 4-0 1935-36 W 43-36 N (LR) W 39-30 1945-46 W 66-46 N (LR) W 67-38 N (LR) 1973-74 L 102-100

Wichita St. Tied 1-1 Home: 1-0 Away: 0-1 1956-57 L 64-47 W 80-67

1974-75 L 74-63

Wisconsin-Parkside Arkansas leads 1-0 Home: 1-0 1981-82 W 84-59

### Wyoming Arkansas leads 2-1 Neutral: 2-1

1940-41 W 52-40 N (Kansas City) 1948-49 W 61-48 N (Kansas City) 1950-51 L 40-26 N (Okla. City)

(LR) - Little Rock, Ark. (NLR) - North Little Rock, Ark. (PB) - Pine Bluff, Ark.



164

-	n Coach		Conference		Postseason
	4 Francis Schmidt		3-9	7th	_
	5 Francis Schmidt	21-5	10-4	3rd	_
1925-26	Francis Schmidt	23-2	11-1	1st	_
1926-27	Francis Schmidt	14-2	8-2	1st	_
1927-28	Francis Schmidt	19-1	12-0	1st	_
1928-29	Francis Schmidt	19-1	11-1	1st	_
1929-30	Charles Bassett	16-7	10-2	1st	_
1930-31	Charles Bassett	14-9	7-5	T-3rd	_
1931-32	Charles Bassett	18-6	8-4	3rd	_
1932-33	Charles Bassett	14-7	6-6	4th	_
1933-34	Glen Rose	16-8	6-6	T-3rd	_
1934-35	Glen Rose	14-5	9-3	T-1st	_
1935-36	Glen Rose	24-3	11-1	1st	_
1936-37	Glen Rose	12-6	8-4	2nd	_
1937-38	Glen Rose	19-3	11-1	1st	_
1938-39	Glen Rose	18-5	9-3	2nd	_
1939-40	Glen Rose	12-10	6-6	4th	_
1940-41	Glen Rose	20-3	12-0	1st	NCAA Final Four
1941-42	Glen Rose	19-4	10-2	T-1st	_
1942-43	Eugene Lambert	19-7	8-4	3rd	_
1943-44	Eugene Lambert	16-8	11-1	T-1st	NCAA Selection*
1944-45	Eugene Lambert	17-9	9-3	2nd	NCAA Final Four
1945-46	Eugene Lambert	16-7	9-3	2nd	_
1946-47	Eugene Lambert	14-10	8-4	T-2nd	_
1947-48	Eugene Lambert	16-8	8-4	3rd	_
1948-49	Eugene Lambert	15-11	9-3	T-1st	NCAA Regional
1949-50	Presley Askew	12-12	8-4	T-1st	_
1950-51	Presley Askew	13-11	7-5	4th	_
1951-52	Presley Askew	10-14	4-8	T-6th	_
1952-53	Glen Rose	10-11	4-8	T-5th	_
1953-54	Glen Rose	13-9	6-6	T-3rd	_
1954-55	Glen Rose	14-9	8-4	T-2nd	_
1955-56	Glen Rose	11-12	9-3	2nd	_
1956-57	Glen Rose	11-12	5-7	5th	_
1957-58	Glen Rose	17-10	9-5	T-1st	NCAA Regional
1958-59	Glen Rose	9-14	6-8	T-5th	_
1959-60	Glen Rose	12-11	7-7	T-4th	_
1960-61	Glen Rose	16-7	9-5	3rd	_
1961-62	Glen Rose	14-10	5-9	6th	_
1962-63	Glen Rose	13-11	8-6	4th	_
1963-64	Glen Rose	9-14	6-8	6th	_
1964-65	Glen Rose	9-14	5-9	5th	_
1965-66	Glen Rose	13-10	7-7	T-4th	_
1966-67	Duddy Waller	6-17	4-10	T-7th	_
1967-68	Duddy Waller	10-14	7-7	5th	_
1968-69	Duddy Waller	10-14	4-10	8th	_
1969-70	Duddy Waller	5-19	3-11	8th	_
1970-71	Lanny Van Eman	5-21	1-13	8th	_
1971-72	Lanny Van Eman	8-18	5-9	6th	_
1972-73	Lanny Van Eman	16-10	9-5	T-2nd	_
1973-74	Lanny Van Eman	10-16	6-8	5th	_
1974-75	Eddie Sutton	17-9	11-3	2nd	_
1975-76	Eddie Sutton	19-9	9-7	4th	
1976-77	Eddie Sutton	26-2	16-0	1st	NCAA First Round

Season	Coach	Record Co	nference	Finish	Postseason
1977-78	<b>Eddie Sutton</b>	32-4	14-2	T-1st	NCAA Final Four
1978-79	<b>Eddie Sutton</b>	25-5	13-3	T-1st	NCAA Regional Final
1979-80	Eddie Sutton	21-8	13-3	2nd	NCAA First Round
1980-81	<b>Eddie Sutton</b>	24-8	13-3	1st	NCAA Regional Semifinal
1981-82	<b>Eddie Sutton</b>	23-6	12-4	1st	NCAA Second Round
1982-83	Eddie Sutton	26-4	14-2	2nd	NCAA Regional Semifinal
1983-84	Eddie Sutton	25-7	14-2	2nd	NCAA First Round
1984-85	Eddie Sutton	22-13	10-6	2nd	NCAA Second Round
1985-86	Nolan Richardson	n 12-16	4-12	7th	_
1986-87	Nolan Richardson	n 19-14	8-8	5th	NIT Second Round
1987-88	Nolan Richardson	n 21-9	11-5	T-2nd	NCAA First Round
1988-89	Nolan Richardso	n 25-7	13-3	1st	NCAA Second Round
1989-90	Nolan Richardso	n 30-5	14-2	1st	NCAA Final Four
1990-91	Nolan Richardso	n 34-4	15-1	1st	NCAA Regional Final

Arkansas joins the Southeastern Conference

1991-92	Nolan Richardson		13-3	1st West	NCAA Second Round
1992-93	Nolan Richardson	22-9	10-6	1st West	ICAA Regional Semifinal
1993-94	Nolan Richardson	31-3	14-2	1st West	NCAA Champion
1994-95	Nolan Richardson	32-7	12-4	T-1st West	NCAA Runner-up
1995-96	Nolan Richardson	20-13	9-7	T-2nd West	NCAA Regional Semifinal
1996-97	Nolan Richardson	18-14	8-8	2nd West	NIT Final Four
1997-98	Nolan Richardson	24-9	11-5	2nd West	NCAA Second Round
1998-99	Nolan Richardson	23-11	9-7	2nd West	NCAA Second Round
1999-00	Nolan Richardson	19-15	7-9	3rd West	NCAA First Round
2000-01	Nolan Richardson	20-11	10-6	2nd West	NCAA First Round
2001-02	Nolan Richardson**	14-15	6-10	T-4th West	_
2002-03	Stan Heath	9-19	4-12	T-5th West	_
Totals	79 years	1377-7	42 (.6	50)	699-412 (.629)

 $<sup>^{\</sup>star}$  Southwest Conference champion Arkansas prevented from participating in NCAA Tournament due to an automobile accident.

<sup>\*\*</sup> Mike Anderson was 1-1 as interim head coach.



Glen Rose coached Arkansas to the 1941 Final Four.

UA	COACHING	RECORDS
	•••••	

Years	Coach	Years	W	L .	Pct.
1924-29	Francis Schmidt	6	113	22	.837
1930-33	Charles Bassett	4	62	29	.681
1934-42	Glen Rose	9	154	47	.766
1943-49	Eugene Lambert	7	113	60	.653
1950-52	Presley Askew	3	35	37	.486
1953-66	Glen Rose	14	171	154	.526
1967-70	Duddy Waller	4	31	64	.326
1971-74	Lanny Van Eman	4	39	65	.375
1975-85	Eddie Sutton	11	260	75	.776
1986-02	Nolan Richardson**	17	389	169	.697
2003-	Stan Heath	1	9	19	.321
Totals		80	1376	741	.650

<sup>\*\*</sup> Mike Anderson was 1-1 as interim head coach in 2002. Anderson's record not reflected in totals.



Presley Askew



**Charles Bassett** 



Stan Heath



**Eugene Lambert** 



Nolan Richardson



Glen Rose



Francis Schmidt



**Eddie Sutton** 



Lanny Van Eman



**Duddy Waller** 







### 1923-24 17-11, 3-9 (7th) Coach: Francis Schmidt

Opponent	Site	W/L	Score
@NE Oklahoma St.	Α	W	19-13
@NE Oklahoma St.	Α	W	33-12
Boynton Boys School	Н	W	46-18
Jonesboro YMCA	Н	L	38-25
Gay Oil Company	Н	W	34-19
North Little Rock High	Н	W	35-28
Fort Smith Faculty	Н	W	69-8
Ozark Athletic Club	Н	W	61-36
NE Oklahoma St.	Н	W	43-22
NE Oklahoma St.	Н	W	42-14
Arkansas Normal	Н	W	62-27
Arkansas Normal	Н	W	34-14
Southwest Missouri St.	Н	L	38-31
Southwest Missouri St.	Н	W	22-21
SMU*	Н	L	17-11
SMU*	Н	W	21-15
TCU*	Н	L	31-30
TCU*	Н	L	23-21
Hendrix College	Н	W	28-18
Hendrix College	Н	W	39-21
@Baylor*	Α	L	33-29
@Baylor*	Α	W	28-14
@Texas A&M*	Α	L	35-27
@Texas A&M*	Α	L	32-17
@Rice*	Α	L	22-19
@Rice*	Α	W	29-22
Texas*	Н	L	30-26
Texas*	Н	L	32-21
* Southwest Conference games			

### 1924-25 21-5, 9-3 (3rd) Coach: Francis Schmidt

Upponent	2116	W/L	Score
@College of the Ozarks	Α	W	27-18
Gay Oil Company @ LR	N	W	31-13
England National Bank @ LR	N	W	31-22
Stuttgart Athletic Club	Н	W	34-18
Jonesboro YMCA	Н	W	28-24
Southeast Missouri St.	Н	L	28-21
@Cairo (III.) Aces	Α	W	35-7
@Bemis (Tenn.) YMCA	Α	W	31-24
@Arkansas St.	Α	W	31-9
@England Athletic Club	Α	W	78-22
Hendrix College	Н	W	40-16
Hendrix College	Н	W	34-25
@SMU*	Α	W	29-25
@SMU*	Α	W	39-20
@TCU*	Α	L	28-26
@TCU*	Α	W	21-20
Baylor*	Н	W	39-14
Baylor*	Н	W	23-14
Rice*	Н	W	37-19
Rice*	Н	W	29-9
Texas A&M*	Н	W	54-18
Texas A&M*	Н	W	38-17
@Texas*	Α	L	20-18
@Texas*	Α	L	21-12
Oklahoma St.	Н	W	21-17
Oklahoma St.	Н	L	25-23
* Southwest Conference games			

### 1925-26 23-2, 11-1 (1st) SWC champion Coach: Francis Schmidt

Opponent	Site	W/L	Score
@Ozark Athletic Club	Α	W	81-7
@Fort Smith National Guard	Α	W	64-6
Union Trust Company @ LR	N	W	35-22
England Athletic Club	Н	W	64-18
@Jonesboro YMCA	Α	W	29-22
@Arkansas St.	Α	W	32-14
@Centralia (III.) Lions	Α	W	29-13
@New Coliseum (St. Louis) Ath. Club	Α	W	29-20
@St. Louis	Α	L	40-30
Hendrix College	Н	W	43-25
Hendrix College	Н	W	39-21
SMU*	Н	W	29-27
SMU*	Н	W	28-8
@Baylor*	Α	W	22-9
@Baylor*	Α	W	19-14
Centenary	Н	W	69-21

Centenary	Н	W	43-9
Texas*	Н	W	35-12
Texas*	Н	W	27-7
@Rice*	Α	W	54-15
@Rice*	Α	W	25-17
@Texas A&M*	Α	W	37-27
@Texas A&M*	Α	W	35-21
TCU*	Н	W	24-23
TCU*	Н	L	30-15
* Southwest Conference games			

### 1926-27 14-2, 8-2 (1st) SWC champion Coach: Francis Schmidt

Opponent	Site	W/L	Score
NE Oklahoma St.	Н	W	27-13
NE Oklahoma St.	Н	W	25-19
@Graham & Broening @ LR	Α	W	38-34
@Southwestern Bell @ LR	Α	W	42-26
@Jonesboro YMCA	Α	W	49-25
@Arkansas St.	Α	W	42-12
Rice*	Н	W	36-18
Rice*	Н	W	34-18
@TCU*	Α	W	24-16
@TCU*	Α	W	23-22
Texas A&M*	Н	W	37-34
Texas A&M*	Н	W	25-16
@Texas*	Α	L	32-29
@Texas*	Α	L	28-24
@SMU*	Α	W	32-30
@SMU*	Α	W	32-31
* Southwest Conference games			

### 1927-28 19-1, 12-0 (1st) SWC champion Coach: Francis Schmidt

Opponent	Site	W/L	Score
NE Oklahoma St.	Н	W	59-29
NE Oklahoma St.	Н	W	61-24
@Drury College	Α	W	39-20
@Southwest Missouri St.	Α	L	45-31
@College of the Ozarks	Α	W	53-27
@College of the Ozarks	Α	W	59-20
TCU*	Н	W	23-18
TCU*	Н	W	28-24
Texas*	Н	W	42-26
Texas*	Н	W	59-29
Hendrix College	Н	W	69-30
Hendrix College	Н	W	50-24
@Baylor*	Н	W	59-21
@Baylor*	Н	W	34-21
SMU*	Н	W	48-26
SMU*	Н	W	34-22
@Rice*	Α	W	20-11
@Rice*	Α	W	28-23
@Texas A&M*	Α	W	42-18
@Texas A&M*	Α	W	46-31
* Southwest Conference games			

### 1928-29 19-1, 11-1 (1st) SWC champion Coach: Francis Schmidt

Site	W/L	Score
Н	W	54-28
Н	W	54-34
Н	W	32-21
Α	W	45-22
Α	W	43-30
Α	W	47-25
Α	W	32-26
Α	W	39-17
Α	W	41-24
Α	W	66-26
Н	W	59-24
Н	W	71-23
Н	W	52-25
Н	W	42-22
Α	W	48-32
Α	L	36-25
Н	W	51-18
Н	W	44-13
Н	W	49-32
Н	W	38-29
	H H A A A A A A H H H H A A H H H	H W H W A W A W A W A W A W A W A W A W A W A

### 1929-30 16-7, 10-2 (1st) **SWC** champion Coach: Charles Bassett

Oppolient	OHE	WV/L	OLUIE
NE Oklahoma St.	Н	W	57-26
NE Oklahoma St.	Н	W	37-17
SE Oklahoma St.	Н	W	32-29
SE Oklahoma St.	Н	W	24-22
@Drury College	Α	L	28-25
@St. Louis	Α	L	32-13
@Southwest Missouri St.	Α	L	40-21
@Pittsburg (Kan.) St.	Α	L	36-23
@Pittsburg (Kan.) St.	Α	L	51-20
TCU*	Н	W	32-21
TCU*	Н	W	22-18
Texas*	Н	W	22-19
Texas*	Н	L	29-27
@Baylor*	Α	W	30-23
@Baylor*	Α	W	27-21
@0klahoma St.	Α	W	30-20
@0klahoma St.	Α	W	30-23
SMU*	Н	W	28-27
SMU*	Н	W	44-29
@Texas A&M*	Α	W	28-24
@Texas A&M*	Α	W	25-23
@Rice*	Α	W	30-26
@Rice*	Α	L	37-16
* Southwest Conference games			

### 1930-31 14-9, 7-5 (T3rd) Coach: Charles Bassett

<u>Opponent</u>	Site	W/L	Score
NE Oklahoma St.	Н	W	36-29
NE Oklahoma St.	Н	W	39-21
Pittsburg (Kan.) St.	Н	L	40-31
Pittsburg (Kan.) St.	Н	L	28-26
Colonial Baking AAU @ LR	N	W	30-27
Colonial Baking AAU @ LR	N	W	30-27
@Butler	Α	L	37-21
@St. Louis	Α	L	24-18
@Texas*	Α	W	29-21
@Texas*	Α	L	27-25
Rice*	Н	W	36-32
Rice*	Н	W	31-25
Texas A&M*	Н	W	30-19
Texas A&M*	Н	L	37-34
@TCU*	Α	L	35-26
@TCU*	Α	W	30-29
St. Louis	Н	W	33-30
Baylor*	Н	L	29-27
Baylor*	Н	W	29-25
Oklahoma St.	Н	W	37-22
Oklahoma St.	Н	W	29-22
@SMU*	Α	W	32-27
@SMU*	Α	L	40-27
* Southwest Conference games			

### 1931-32 18-6, 8-4 (3rd) Coach: Charles Bassett

Opponent	Site	W/L	Score
NE Oklahoma St.	Н	W	36-29
NE Oklahoma St.	Н	W	39-21
Tulsa	Н	W	33-28
Tulsa	Н	W	37-29
@Southwest Missouri St.	Α	W	41-38
@Pittsburg (Kan.) St.	Α	L	36-20
@Drury College	Α	W	45-26
@St. Louis	Α	L	25-23
Texas*	Н	W	24-21
Texas*	Н	L	27-25
Drury College	Н	W	35-14
Pittsburg (Kan.) St.	Н	W	32-21
SMU*	Н	W	46-20
SMU*	Н	W	29-20
@Baylor*	Α	L	34-28
@Baylor*	Α	W	42-31
TCU*	Н	L	31-27
TCU*	Н	W	37-24
St. Louis	Н	W	33-19
Southwest Missouri St.	Н	W	37-19
@Texas A&M*	Α	L	28-23
@Rice*	Α	W	25-23
@Rice*	Α	W	34-19
@Texas A&M*	Α	W	33-27
* Southwest Conference games			

### 1932-33 14-7, 6-6 (4th) Coach: Charles Bassett

Opponent	Site	W/L	Score
@NE Oklahoma St.	Α	W	31-16
NE Oklahoma St.	Н	W	33-20
@Nebraska	Α	W	41-24
@Creighton	Α	L	29-28
@South Dakota	Α	W	33-27
@Tulsa	Α	W	35-25
North Texas St.	Н	W	34-20
North Texas St.	Н	W	36-26
@Texas*	Α	L	36-28
@Texas*	Α	L	31-28
Rice*	Н	W	36-32
Rice*	Н	W	33-23
@TCU*	Α	L	29-19
@TCU*	Α	L	30-26
@SMU*	Α	W	40-23
@SMU*	Α	W	26-25
Tulsa	Н	W	28-19
Texas A&M*	Н	L	25-21
Texas A&M*	Н	L	25-23
Baylor*	Н	W	34-19
Baylor*	Н	W	39-30
* Southwest Conference games			

# **1933-34** 16-8, 6-6 (3rd) Coach: Glen Rose

Opponent	Site	W/L	Score
NE Oklahoma St.	Н	W	30-19
NE Oklahoma St.	Н	W	27-23
@Southwest Missouri St.	Α	L	16-13
@Diamond Oilers @ Fort Smith	Α	W	39-31
@Central Arkansas	Α	W	54-30
Colonial Baking AAU @ LR	N	W	54-37
Colonial Baking AAU @ LR	N	W	37-28
Southwest Missouri St.	Н	W	22-15
Tulsa	Н	W	18-13
TCU*	Н	W	31-15
TCU*	Н	L	28-21
Oklahoma St.	Н	W	46-22
Oklahoma St.	Н	W	28-23
@Tulsa	Α	L	25-24
@Baylor*	Α	W	31-29
@Baylor*	Α	L	31-20
Texas*	Н	L	28-26
Texas*	Н	W	32-29
@Rice*	Α	W	31-20
@Rice*	Α	L	25-22
@Texas A&M*	Α	W	23-22
@Texas A&M*	Α	L	35-23
SMU*	Н	W	39-35
SMU*	Н	L	44-37
* Southwest Conference games			

### 1934-35 14-5, 9-3 (T1st) Coach: Glen Rose

Opponent	Site	W/L	Score
NE Oklahoma St.	Н	W	38-21
NE Oklahoma St.	Н	W	53-14
@Tulsa	Α	L	25-21
Diamond Oilers @ Tulsa	N	L	28-26
@East Central (Okla.) St.	Α	W	50-21
Tulsa	Н	W	33-14
Rice*	Н	W	31-30
Rice*	Н	W	37-19
@TCU*	Α	W	41-20
@TCU*	Α	W	42-24
Fort Smith Vehicle Sports	Н	W	60-32
Baylor*	Н	W	37-27
Baylor*	Н	W	48-30
@Texas*	Α	W	47-30
@Texas*	Α	L	33-23
@SMU*	Α	L	30-22
@SMU*	Α	L	41-27
Texas A&M*	Н	W	45-41
Texas A&M*	Н	W	51-31
* Southwest Conference games			

AGO.

68-41

Opponent	Site	W/L	Score		
NE Oklahoma St.	Н	W	47-19		
NE Oklahoma St.	Н	W	50-19		
@Oklahoma St.	Α	L	33-21		
@0klahoma St.	Α	W	24-15		
@Tulsa	Α	W	47-30		
@Fort Smith Vehicle Sports	Α	W	52-24		
@Central Arkansas	Α	W	42-38		
@Central Arkansas	Α	W	66-27		
Oklahoma Tire AAU	Н	W	42-39		
@Texas A&M*	Α	W	22-18		
@Texas A&M*	Α	W	34-27		
@Rice*	Α	W	33-26		
@Rice*	Α	L	35-29		
Tulsa	Н	W	42-28		
SMU*	Н	W	34-23		
SMU*	Н	W	40-28		
@Baylor*	Α	W	44-26		
@Baylor*	Α	W	39-14		
TCU*	Н	W	47-15		
TCU*	Н	W	40-29		
Texas*	Н	W	38-37		
Texas*	Н	W	43-31		
U.S. Olympic Playoffs — Houston, Texas					
Texas	N	W	27-16		
Stephen F. Austin	N	W	53-24		
U.S. Olympic Playoffs —	Little Ro	ck, Ark.			
Western Kentucky	N	W	43-26		
Western Kentucky	N	W	39-30		

U.S. Olympic Playoffs — New York, N.Y.

Site W/L Score

### 1936-37 12-6, 8-4 (2nd) Coach: Glen Rose

Opponent

Hollywood Universal

\*Southwest Conference games

Drake	Н	W	31-22
SE Oklahoma St.	Н	W	33-19
SE Oklahoma St.	Н	W	39-28
Sugar Bowl Classic —	New Orlea	ns, La.	
Tennessee	N	W	42-34
Brown Paper Mill AAU	Н	L	31-29
Baylor*	Н	L	25-22
Baylor*	Н	W	42-24
@SMU*	Α	L	29-25
@SMU*	Α	W	37-28
@Texas*	Α	L	39-28
@Texas*	Α	L	43-31
Texas A&M*	Н	W	45-19
Texas A&M*	Н	W	36-32
Rice*	Н	W	52-29
Rice*	Н	W	52-34
Phillips 66ers	Н	L	39-33
@TCU*	Α	W	38-35
@TCU*	Α	W	43-21
*Southwest Conference games			

### **1937-38** 19-3, 11-1 (1st) SWC champion Coach: Glen Rose

Opponent

Staf-O-Life AAU	Н	W	52-26
@Murray St.	Α	L	43-40
Ole Miss @ Memphis	N	W	47-43
Ole Miss @ LR	N	W	48-46
All College Tournament -	— Oklahoma	City, O	kla.
NW Oklahoma St.	N	W	45-44
Central (Mo.) St.	N	W	43-36
SW Kansas St.	N	L	36-33
North Texas	N	W	32-21
@Texas A&M*	Α	W	45-32
@Texas A&M*	Α	W	33-22
Parks Clothiers AAU	Н	W	28-25
Rice*	Н	W	38-31
Rice*	Н	W	59-37
Marianne (Ark.) AAU	Н	W	57-25
TCU*	Н	W	53-26
TCU*	Н	W	57-38
Texas*	Н	W	74-38
Texas*	Н	W	42-37

@Baylor*	A	L	54-47
@Baylor*	Α	W	54-45
SMU*	Н	W	32-23
SMU*	Н	W	34-26
*Southwest Conference games			

W/L Score

W 51-33

W 32-20

26-25 -1

62-50

### 1938-39 18-5, 9-3 (2nd) Coach: Glen Rose

Opponent

SF Oklahoma St.

SE UKIAHUHIA SI.	п	VV	51-33
SE Oklahoma St.	Н	W	36-21
Phillipps 66ers	Н	W	32-31
Drury College	Н	W	44-21
Drury College	Н	W	27-19
@Oklahoma	Α	W	39-31
@Oklahoma	Α	W	36-30
Parks Clothiers AAU	Н	L	66-28
Sugar Bowl Classic —	New Orlea	ns, La.	
Purdue	N	L	57-51
@Fort Smith Buick AAU	Α	W	61-19
@SMU*	Α	L	47-31
@SMU*	Α	L	32-19
@Texas*	Α	L	41-37
@Texas*	Α	W	65-41
Baylor*	Н	W	46-38
Baylor*	Н	W	40-36
@TCU*	Α	W	44-32
@TCU*	Α	W	51-38
Parks Clothiers AAU	Н	W	48-45
Texas A&M*	Н	W	61-42
Texas A&M*	Н	W	66-38
@Rice*	Α	W	50-45
@Rice*	Α	W	40-35
*Southwest Conference games			

### 1939-40 12-10, 6-6 (4th) Coach: Glen Rose

SE Oklahoma St.

SE Oklahoma St.

Pittsburg (Kan.) St.

40-29

Pittsburg (Kan.) St.	Н	W	49-42
Oklahoma	Н	L	49-36
Oklahoma	Н	W	40-38
All-College Tournament — O	klahoma	City, O	kla.
West Texas St.	N	W	48-43
Pittsburg (Kan.) St.	N	W	44-33
Oklahoma St.	N	L	32-26
Central (Mo.) St.	N	W	60-46
Texas*	Н	L	52-33
Texas*	Н	W	54-44
@Baylor*	Α	L	40-24
@Baylor*	Α	L	47-39
SMU*	Н	W	75-40
SMU*	Н	W	36-26
@Texas A&M*	Α	W	37-25
@Texas A&M*	Α	L	41-38
@Rice*	Α	L	60-43
@Rice*	Α	L	42-28
TCU*	Н	W	59-45
TCU*	Н	W	52-36

1940-41
20-3, 12-0 (1st)
SWC champion
<b>NCAA Final Four</b>
Coach: Glen Rose

\*Southwest Conference games

Opponent	Site	W/L	Score
Drury College	Н	W	62-17
Drury College	Н	W	46-20
@Murray St.	Α	W	52-30
Southwestern (Tenn.)	Н	W	58-35
Phillips 66ers @ LR	N	W	38-24
@Phillips 66ers	Α	L	35-33
@Pittsburg (Kan.) St.	Α	W	48-45
@Texas*	Α	W	50-38
@Texas*	Α	W	44-34
Texas A&M*	Н	W	68-33
Texas A&M*	Н	W	58-36
Pittsburg (Kan.) St.	Н	W	71-45
Baylor*	Н	W	62-48
Baylor*	Н	W	36-31
Rice*	Н	W	66-4

11100	- 11	vv	40-40
Phillips 66ers @ Tulsa	N	L	31-26
@TCU*	Α	W	67-42
@TCU*	Α	W	66-43
@SMU*	Α	W	40-23
@SMU*	Α	W	40-32
NCAA Western Regional	— Kansas (	City, M	D.
Wyoming	N	W	52-40
NCAA Final Four —	Kansas City,	Mo.	
Washington St.	N	L	64-53
*Southwest Conference games			

### 1941-42 19-4, 10-2 (T1st) SWC champion Coach: Glen Rose

Opponent	Site	W/L	Score
SE Oklahoma St.	Н	W	30-19
SE Oklahoma St.	Н	W	38-36
Central (Okla.) St.	Н	W	43-23
Central (Okla.) St.	Н	W	42-25
All-College Tournament —	Oklahoma	City, O	da.
Central (Mo.) St.	N	W	44-36
West Texas St.	N	L	54-41
SMU	N	W	52-22
East Central (Okla).	N	W	54-28
@Phillips 66ers	Α	L	34-33
SMU*	Н	W	35-33
SMU*	Н	W	36-34
@Rice*	Α	L	51-38
@Rice	Α	W	55-47
Tulsa	Н	W	59-30
@Baylor*	Α	W	53-43
@Baylor*	Α	W	50-45
@Texas A&M*	Α	W	47-45
@Texas A&M*	Α	W	40-31
Texas*	Н	W	42-34
Texas*	Н	L	58-37
Tulsa	Н	W	69-27
TCU*	Н	W	41-33
TCU*	Н	W	63-37
*Southwest Conference games			

### 1942-43 19-7, 8-4 (3rd) Coach: Eugene Lambert

Camp Crowder (Mo.) East Central (Okla.)

Pillsburg (Kall.) St.	п	VV	37-40
@Camp Crowder (Mo.)	Α	W	40-29
@Drury College	Α	W	42-29
@Southwest Missouri St.	Α	W	47-31
Ouachita College @ Fort S	mith N	W	44-29
All-College Tourna	men — Oklahoma	City, O	da.
Texas Tech	N	W	43-38
Texas Wesleyan	N	W	52-46
Texas	N	W	66-44
TCU	N	L	37-25
@Phillips 66ers	Α	L	48-27
Pittsburg (Kan.) St.	Н	W	43-38
@St. Louis	Α	L	43-37
@SMU*	Α	W	39-35
@SMU*	Α	W	36-29
Rice*	Н	W	52-35
Rice*	Н	L	41-37
Baylor*	Н	W	68-35
Baylor*	Н	W	40-38
@Texas*	A	L	45-31
@Texas*	A	L	48-35
Texas A&M*	Н	W	74-49
Texas A&M*	Н	L	67-52
@TCU*	A	W	33-23
@TCU*	Α	W	54-39
*Southwest Conference g	ames		

### 1943-44 16-8, 11-1 (T1st) SWC champion Coach: Eugene Lambert

e W/L	. Score
W	60-33
W	42-37
W	65-40
W	58-52
W	39-37
	W W

@Albright College	Α	L	47-40
DePaul @ Buffalo, N.Y.	N	L	59-30
TCU*	Н	W	71-50
TCU*	Н	W	60-29
@Rice*	Α	W	42-41
@Rice*	Α	L	67-41
SMU*	Н	W	68-58
SMU*	Н	W	74-49
@Oklahoma St.	Α	L	66-41
Oklahoma St. @ Oklahoma City	N	L	17-15
@Phillips 66ers	Α	L	57-42
@Baylor*	Α	W	45-28
@Baylor*	Α	W	36-34
Texas*	Н	W	59-48
Texas*	Н	W	54-46
@Pittsburg (Kan.) St.	Α	L	50-42
@Texas A&M*	Α	W	70-35
@Texas A&M*	Α	W	60-38
Champ Chaffee (Fort Smith)	Н	L	58-42
*Southwest Conference games			

1944-45
17-9, 9-3 (2nd)
NCAA Final Four
Coach: Eugene Lambert

Opponent	Site	W/L	Score
@Pittsburg (Kan.) St.	Α	W	45-3
Blytheville AAB (Ark.)	Н	W	76-45
@City College of New York	Α	W	59-47
@Westminster College (Pa.)	Α	L	71-61
All-College Tournament —	Oklahoma	City, O	da.
Denver	N	W	50-36
Oklahoma	N	W	54-51
Oklahoma St.	N	L	43-34
Baylor*	Н	W	94-28
Baylor*	Н	W	90-30
Phillips 66ers	Н	L	60-40
Oklahoma St. @ LR	N	W	41-38
Oklahoma St. @ El Dorado	N	L	49-40
@Texas*	Α	L	49-40
@Texas*	Α	W	74-38
@Rice*	Α	L	57-46
@Rice*	Α	L	69-56
@TCU*	Α	W	37-33
@TCU*	Α	W	60-35
Pittsburg (Kan.) St.	Н	W	76-45
@SMU*	Α	W	59-52
@SMU*	Α	W	65-49
Texas A&M*	Н	W	80-21
Texas A&M*	Н	W	87-36
Phillips 66ers	Н	L	62-34
NCAA Western Regional	— Kansas	City, Mo	).
Oregon	N	W	79-76

NCAA Final Four — Kansas City, Mo.

N

### 1945-46 16-7, 9-3 (2nd) Coach: Eugene Lambert

\*Southwest Conference games

Oklahoma St.

43-31 50-35 W

Opponent	Site	W/L	Score
Camp Chaffee (Ark.)	Н	W	76-35
Sedalia AAB (Mo.)	Н	W	101-37
Western Kentucky @ LR	N	W	66-46
Western Kentucky @ LR	N	W	67-38
Memphis NATTC	Н	W	52-47
@New York University	Α	L	63-62
@Kentucky	Α	L	67-42
Texas*	Н	W	55-47
Texas*	Н	W	90-63
@Baylor*	Α	W	49-37
@Baylor*	Α	L	40-28
Camp Hood (Texas)	Н	W	62-53
SMU*	Н	W	81-53
SMU*	Н	W	74-56
Rice*	Н	W	62-45
Rice*	Н	W	68-25
TCU*	Н	L	53-50
TCU*	Н	W	58-36
@0klahoma St.	Α	L	53-29
Oklahoma St. @ Oklahoma City	N	L	46-31
Camp Robinson (Ark.)	Н	W	64-53
@Texas A&M*	Α	L	56-55
@Texas A&M*	Α	W	53-43
*Southwest Conference games			



Score

59-41

43-41

168



1

Opponent	Site	W/L	Score
Tulsa	Н	W	56-21
Southwest Missouri St. @ Joplin	N	W	62-55
Big Six Tournament — I	Kansas Ci	ty, Mo.	
Nebraska	N	W	57-46
Kansas	N	L	53-52
Kansas St.	N	L	56-41
@New York University	Α	L	67-46
@St. Joseph's (Pa.)	Α	W	46-36
@Pittsburg (Kan.) St.	Α	L	53-52
Rice*	Н	W	52-51
Rice*	Н	W	66-53
@TCU*	Α	W	54-39
@TCU*	Α	W	63-53
University of Mexico	Н	W	55-37
Oklahoma St. @ LR	N	L	42-38
Oklahoma St. @ Oklahoma City	N	L 49	-44 (OT)
Central Arkansas	Н	W	59-39
Baylor*	Н	W	55-50
Baylor*	Н	W	68-57
@SMU*	Α	L	64-62
@SMU*	Α	L	47-44
Texas A&M*	Н	W	62-56
Texas A&M*	Н	W	71-58
@Texas*	Α	L	49-44
@Texas*	Α	L	66-46
*Southwest Conference games			

### 1947-48 16-8, 8-4 (3rd) Coach: Eugene Lambert

Site	W/L	Score
Н	W	75-42
Н	W	68-36
Α	L	85-62
Α	L	69-58
Н	W	62-49
Los Ang	eles, Ca	lif.
N	L	68-58
N	W	60-47
	H H A A H Los Ang	H W H W A L A L H W Los Angeles, Ca

Pepperdine	N	W	70-44
San Francisco Tournament —	- San Frai	ncisco,	Calif.
@San Francisco	Α	W	74-58
@Stanford	Α	L	60-53
@Texas A&M*	Α	W	58-51
@Texas A&M*	Α	W	57-46
SMU*	Н	W	47-40
SMU*	Н	W	58-57
Alabama @ Memphis	N	W	42-35
@Arkansas St.	Α	W	76-59
@Baylor*	Α	L	42-38
@Baylor*	Α	L	55-47
TCU*	Н	W	37-30
TCU*	Н	W	47-38
Texas*	Н	W	54-40
Texas*	Н	L	54-43
@Rice*	Α	L	61-49
@Rice*	Α	W 66	-63 (OT)
*Southwest Conference games			

1948-49 15-11, 9-3 (T-1st) SWC champion NCAA Regional Semifinal (Sweet 16) Coach: Eugene Lambert

Opponent	Site	W/L	Score
@Phillips 66ers	Α	L	58-40
Oklahoma City	H	W	31-29
@Oklahoma St.	Α	L	53-28
@Long Island University	Α	L	56-42
@Canisius	Α	L	60-51
@Kentucky	Α	L	76-39
Pittsburg (Kan.) St.	H	W	79-53
Oklahoma St.	H	L	50-45
Tennessee @ Memphis	N	W	58-55
Baylor*	H	L	41-37
Phillips 66ers @ LR	N	L	58-32
@SMU*	Α	W	54-45
@TCU*	Α	W	41-36
Rice*	H	L	49-48
Texas A&M*	H	W	62-47
@Baylor*	Α	W	52-46
@Texas*	Α	W	60-54
Texas*	H	W	54-50

SMU*	H	W	47-39
TCU*	Н	W	67-52
@Rice*	A	L	54-48
@Texas A&M*	Α	W	61-46
District	VI Playoffs		
Rice	N	W	50-34
Arizona	N	W	65-44
NCAA Western Regio	nal — Kansas	City, M	0.
Oregon St.	N	L	56-38
Wyoming	N	W	61-48
*Southwest Conference game	S		

### 1949-50 12-12, 8-4 (T-1st) Coach: Presley Askew

Pittsburg (Kan.) St.

@Oklahoma St.

@LSU	Α	L	62-46
@Tulane	Α	W	42-41
@Illinois	Α	L	65-53
@Indiana	Α	L	75-50
Oklahoma St. @ LR	N	L	44-36
All-College Tournament —	- Oklahoma	City, O	kla.
Alabama	N	W	41-33
Wyoming	N	L	40-26
Oklahoma St.	N	L	57-33
Kentucky @ LR	N	L	57-53
Texas*	Н	W	60-51
@Texas A&M*	Α	L	43-35
@Rice*	Α	W	60-56
SMU*	Н	W	63-55
Baylor @ LR*	N	L	60-49
@Texas*	Α	W	51-37
@Baylor*	Α	L	52-42
Pittsburg (Kan.) St. @ LR	N	W	41-36
Texas A&M*	Н	W	52-46
TCU*	Н	W	52-43
Rice*	Н	W	61-38
@SMU*	Α	L	57-48
@TCU*	Α	W	45-39
*Southwest Conference games			

### 1950-51 13-11, 7-5 (4th) Coach: Presley Askew

Opponent	Site	W/L	Score
Arkansas Tech	Н	W	50-45
Tulsa	Н	W	59-46
@Oklahoma St.	A	L	55-53
@Tulsa	A	L	48-46
Oklahoma St.	Н	L	44-33
@Missouri	A	L	54-32
Ole Miss @ Memphis	N	W	45-35
Ole Miss @ LR	N	L	45-41
All-College Tournament — Oklahoma City, Okla.			

All-College Tournament — 0	klahoma	City, O	kla.
Tulsa	N	W	53-4
Alabama	N	W	46-3
Oklahoma St.	N	L	54-4
@TCU*	Α	L	42-3
@SMU*	Α	L	60-4
Texas*	Н	L	50-4
Baylor*	Н	W	69-5
@Texas A&M*	Α	L	34-3
@Rice*	Α	W	50-4
SMU*	Н	W	50-4
Texas A&M*	Н	W	45-3
LSU @ LR	N	W	64-5
@Baylor*	Α	W	55-4
@Texas*	Α	W	40-3
TCU*	Н	L	52-4
Rice @ LR*	N	W	57-4
*Southwest Conference games			

### 1951-52 10-14, 4-8 (T-6th) Coach: Presley Askew

Opponent	Site	W/L	Score
Central (Mo.) College	Н	W	52-42
Phillips 66ers	Н	L	74-39
Ole Miss @ LR	N	W	66-58
Ole Miss @ Memphis	N	W	68-66
@Tulsa	Α	L	48-44
@Mississippi St.	Α	L	79-39
Missouri	Н	W	49-43
Tulsa	Н	L	66-48

SWC Tournament — Dallas, Texas			
Texas A&M	N	L	49-46
SMU	N	L	54-40
Baylor	N	W	58-44
Texas A&M*	Н	L	47-42
@Texas*	Α	L	62-51
@Baylor*	Α	W	54-38
Rice*	Н	L	48-46
Pittsburg (Kan.) St.	Н	W	53-37
TCU @ LR*	N	W	56-54
SMU*	Н	L	54-50
@Rice*	Α	L	59-55
@Texas A&M*	Α	W	49-40
Baylor*	Н	L	44-39
@SMU*	Α	L	57-48
@TCU*	Α	L	68-56
Texas*	Н	W	45-44
*Southwest Conference games			

### 1952-53 10-11, 4-8 (T-5th) Coach: Glen Rose

Opponent	Site	W/L	Score
@Tulsa	А	L	69-50
Mississippi St.	Н	W	102-71
@Missouri	Α	W	65-64
Ole Miss @ LR	N	W	104-72
SWC Tournament —	Dallas, To	exas	
Arizona	N	W	68-51
SMU	N	L	65-62
Baylor	N	W	59-54
Tulsa	Н	L	61-50
@Texas A&M*	Α	L	56-48
@Texas*	Α	L	62-57
Rice*	Н	W	87-68
Baylor*	Н	W	49-47
Pittsburg (Kan.) St.	Н	W	79-63
TCU*	Н	L	49-46
@SMU*	Α	W	71-66
@Rice*	Α	L	70-45
Texas*	Н	L	70-65
Texas A&M*	Н	W	66-46
@Baylor*	Α	L	74-68
@TCU*	Α	L	65-63
SMU*	Н	L	79-74
*Southwest Conference games			

### 1953-54 13-9, 6-6 (T-3rd) Coach: Glen Rose

Opponent

@Tulsa	Α	L	51-50
Northwestern (La.) St.	Н	W	71-62
@Washington (Mo.)	Α	W	69-55
Missouri	Н	W	64-63
Washington (Mo.) @ LR	N	W	68-50
SWC Tournament -	– Houston, 1	Texas	
TCU	N	W	60-50
Texas	N	L	66-65
SMU	N	L	70-66
Tulsa	Н	W	55-49
Ole Miss @ Memphis	N	W	89-76
@Texas*	Α	L	64-61
@Baylor*	Α	L	63-59
SMU*	H	W	61-58
Rice*	Н	L	80-55
Texas A&M*	Н	W	80-55
@TCU*	Α	W	66-59
@SMU*	Α	L	92-68
TCU*	Н	W	70-55
Baylor*	Н	W	73-51
@Rice*	Α	L	76-62
@Texas A&M*	Α	W	67-54
Texas*	Н	L	67-57
*Southwest Conference games			

### 1954-55 14-9, 8-4 (T-2nd) Coach: Glen Rose

Opponent	Site	W/L	Score
Northwestern (La.) St.	Н	L	74-68
@Oklahoma City	Α	W	81-76
@Tulsa	Α	L	63-47
@Missouri	Α	L	77-58
Ole Miss @ LR	N	W	74-64

Rice	N	W	73-66
Alabama	N	L	84-67
Texas A&M	N	W	74-70
Tulsa	Н	W	68-60
TCU*	Н	W	67-62
@Texas A&M*	Α	L	62-59
@Rice*	Α	W	83-61
Baylor*	H	W	73-63
Oklahoma City	Н	W	55-52
SMU*	Н	W	85-74
@Texas*	Α	L	75-74
@Baylor*	Α	W	75-72
Rice*	Н	W	86-75
@Saint Louis	Α	L	99-72
Texas*	Н	W	79-74
@SMU*	Α	L	83-69
Texas A&M*	Н	L	73-63
@TCU*	Α	w	110-89

### 1955-56 11-12, 9-3 (2nd) Coach: Glen Rose

Opponent	Site	W/L	Score	
SE Oklahoma St.	Н	L	65-64	
Tulsa	Н	L	53-45	
@Oklahoma St.	Α	L 70	-66 (OT)	
@Oklahoma	Α	L	69-59	
SWC Tournament — Houston, Texas				
SMU	N	L	67-62	
Baylor	N	L	67-63	
Texas A&M	N	W	80-49	
Missouri	Н	L	51-50	
@Baylor*	Α	W	85-64	
@Texas*	Α	W	70-67	
Rice*	Н	W	84-70	
Texas A&M*	Н	W	98-66	
Ole Miss @ Memphis	N	W	85-69	
@TCU*	Α	W	74-72	
SMU*	Н	L	58-53	
Baylor*	Н	W	36-31	
@Rice*	Α	L	86-65	
@Texas A&M*	Α	W	61-52	
Texas*	Н	W	79-69	
@SMU*	Α	L	80-72	
TCU*	Н	W	90-71	
@Tulsa	Α	L	55-51	
Saint Louis	Н	L	68-66	
*Southwest Conference games				

### 1956-57 11-12, 5-7 (5th) Coach: Glen Rose

Opponent	Site	W/L	Score
Oklahoma	Н	W	59-55
@Wichita St.	Α	L	64-47
@Tulsa	Α	W	77-70
Oklahoma St.	Н	L	59-50
@Missouri	Α	L	72-52
Wichita St.	Н	W	80-67
SWC Tournament — H	ouston, 1	Texas	
Texas	N	W	89-76
Rice	N	W	81-70
SMU	N	L	64-60
@Texas A&M*	Α	W	73-65
@Rice*	Α	L	78-68
Baylor*	Н	L	52-51
Texas*	Н	W	67-66
@Kansas St.	Α	L	70-56
TCU*	Н	W	62-58
@SMU*	Α	L	69-55
Texas A&M*	Н	W	63-46
Tulsa	Н	W	52-43
@TCU*	Α	L	64-57
Rice*	Н	L	82-69
@Baylor*	Α	L	67-61
@Texas*	Α	W	70-54
SMU*	Н	L	87-59
*Southwest Conference games			

Opponent	Site	W/L	Score			
@Oklahoma	A	L	64-52			
New Mexico St.	Н	W	59-50			
@Tulsa	A	W	79-61			
Ole Miss @ LR	N	W	61-58			
Kansas St.	Н	L	63-48			
Missouri	Н	W	55-45			
SWC Tourname	ent — Houston, 1	Texas				
Texas	N	W	83-67			
Rice	N	L	50-49			
Texas Tech	N	W	71-67			
@Texas*	A	W	57-55			
@Baylor*	A	W	68-53			
TCU*	Н	W	65-49			
Texas Tech*	Н	W	58-55			
Tulsa	Н	W	50-43			
Texas A&M*	Н	W	67-51			
@SMU*	A	L	49-46			
@TCU*	A	W	56-46			
Rice*	Н	L	63-59			
SMU*	Н	W	65-63			
@Texas Tech*	A	L	69-48			
@Texas A&M*	A	L	66-57			
@Rice*	A	L	61-59			
Baylor*	Н	W	79-55			
Texas*	Н	W	74-60			
District VI Playoff — Shreveport, La.						
SMU	N	W	61-55			
NCAA Midwest Re	gional — Lawrer	ice, Kan				
Oklahoma St.	N	L	65-40			
Cincinnati	N	L	97-62			

### **1958-59** 9-14, 6-8 (T-5th) Coach: Glen Rose

Opponent	Site	W/L	Score
@Missouri	Α	L	74-71
Oklahoma	Н	W	61-52
LSU @ Shreveport	N	L	67-58
Tulsa	Н	L	54-52
SWC Tournament — I	Houston, 1	Texas	
SMU	N	L	65-64
Baylor	N	W	60-57
Texas Tech	N	L	72-62
Texas Tech*	Н	W	61-57
@TCU*	Α	L	52-45
Rice*	Н	W	72-61
Texas A&M*	Н	L	63-62
@Tulsa	Α	L	61-54
@Baylor*	Α	L	64-58
SMU*	Н	L	59-50
@Texas*	Α	W	77-74
@Rice*	Α	L	68-62
TCU*	Н	L	76-71
Baylor*	Н	W	59-53
@Texas A&M*	Α	W	72-71
@SMU*	Α	L	56-51
Texas*	Н	W	63-56
@Texas Tech*	Α	L	80-69
*Southwest Conference games			

### **1959-60** 12-11, 7-7 (T-4th) Coach: Glen Rose

Date	Opponent L	IA/Opp Rank	Site	W/L	Score
12/4	Missouri		Н	L	75-71
12/5	Oklahoma St.		Н	W	54-50
12/7	Tulsa		Н	W	65-51
12/12	Ole Miss @ LR		N	L	78-63
12/21	Centenary		Н	W	75-55
	SWC Tourn	ament — Ho	uston, 1	Texas	
12/28	Baylor		N	W	71-66
12/29	SMU		N	L	67-56
12/30	Texas		N	W	68-58
1/5	TCU*		Н	W	74-60
1/9	@Baylor*		Α	W90-	83 (2 OT)
1/11	@Texas*		Α	L	72-66
1/16	Rice*		Н	W	74-63
1/28	@Tulsa		Α	L	78-65
2/2	@Texas Tech*		Α	L	82-79
2/6	SMU*		Н	L	72-70

2/9	Texas A&M*	nr/12	Н	L	77-68
2/13	@TCU*		Α	W	66-61
2/16	Texas Tech*		Н	W	78-55
2/20	@Texas A&M*	nr/11	Α	L	82-61
2/22	@Rice*		Α	W	94-74
2/26	Texas*		Н	L	71-57
2/29	Baylor*		Н	W	83-74
3/2	@SMU*		Α	L	93-82
*Souti	hwest Conference	games			

### **1960-61** 16-7, 9-5 (3rd) Coach: Glen Rose

Date	Opponent U	A/Opp Rank	Site	W/L	Score
12/3	@Missouri		Α	W	84-75
12/6	@Oklahoma St.		Α	L 59	-50 (OT)
12/8	North Texas		Н	W	94-80
12/10	Ole Miss @ Bly	theville	N	W	77-71
12/13	@Tulsa		Α	L	64-59
12/17	Centenary		Н	W	71-61
12/21	Alabama @ LR		N	W	83-76
12/22	Tennessee @ LI	3	N	W	89-76
1/4	@Texas*		Α	L	68-58
1/7	SMU*		Н	W	76-74
1/10	@Texas A&M*		Α	L	81-62
1/14	Rice*		Н	W	80-55
1/26	Tulsa		Н	W	66-58
1/31	@Baylor*		Α	W	74-58
2/4	TCU*		Н	W	88-75
2/7	Texas Tech*		Н	L	72-66
2/11	@Rice*		Α	W	84-72
2/14	Texas*		Н	W	74-59
2/18	@Texas Tech*		Α	L	87-81
2/22	@TCU*		Α	W	96-76
2/24	Baylor*		Н	W	70-48
2/27	@SMU*		Α	W 88	-82 (OT)
3/2	Texas A&M*		Н	L	70-68
*South	west Conference	games			

### **1961-62** 14-10, 5-9 (6th) Coach: Glen Rose

Date	Opponent L	JA/Opp Rank	Site	W/L	Score
12/1	@Kansas		Α	Ĺ	85-74
12/4	Missouri		Н	W	72-68
12/8	@North Texas		Α	W	68-61
12/12	Oklahoma St.		Н	W	63-54
12/14	Tulsa		Н	W	87-59
12/16	Ole Miss @ LR		N	W	59-54
12/21	LSU @ Shreve	oort	N	W 84	-81 (OT)
	Poinsetta C	lassic — Gre	enville.	S.C.	
12/29	Clemson		N	W	62-60
12/30	Georgia Tech		N	W	72-42
1/3	Texas A&M*		Н	W	64-59
1/6	@Texas*		Α	L	73-59
1/9	SMU*		Н	L	77-70
1/12	@TCU*		Α	W	64-61
1/24	@Tulsa		Α	W	99-77
1/30	Rice*		Н	W	104-84
2/3	Texas Tech*		Н	L	66-64
2/6	@Baylor*		Α	L	76-60
2/10	TCU*		Н	W	90-80
2/13	@Rice*		Α	L	63-55
2/17	@Texas Tech*		Α	L	76-64
2/20	Baylor*		Н	W	76-75
2/23	@Texas A&M*		Α	L	89-79
2/27	Texas*		Н	L	61-60
3/6	@SMU*		Α	L	84-81
*Southwest Conference games					

### 1962-63 13-11, 8-6 (4th) Coach: Glen Rose

Date	Opponent U	A/Opp Rank	Site	W/L	Score
12/3	Kansas		Н	W 64	-62 (OT)
12/8	@Missouri		Α	W	70-61
12/11	@0klahoma St.		Α	L 46	-45 (OT)
12/13	Tulsa		Н	L	76-68
12/15	Ole Miss @ Bly	theville	N	W	90-60
12/19	LSU @ LR		N	L	72-70
A	III-College Tourn	ament — Ok	ahoma	City, O	da.
12/27	Loyola (Chicago	0)	N	L	81-62
12/28	Toledo		N	W	58-55
12/29	Creighton		N	W	73-61
1/3	@SMU*		Α	W	73-71
1/5	Texas*		Н	L	69-63

1/8	@TCU*	Α	W	81-59
1/12	@Rice*	Α	L	85-70
1/31	@Tulsa	Α	L	68-66
2/2	Texas A&M*	Н	W	66-55
2/5	@Texas Tech*	Α	L	80-75
2/9	Baylor*	Н	W	75-65
2/12	Rice*	Н	L	69-65
2/16	@Texas A&M*	Α	L	80-78
2/19	Texas Tech*	Н	W	83-78
2/23	@Baylor*	Α	W	67-61
2/26	SMU*	Н	W	82-79
3/1	@Texas*	Α	L	99-86
3/5	TCU*	Н	W	104-94
*Souti	nwest Conference games			

### **1963-64** 9-14, 6-8 (6th) Coach: Glen Rose

Date	Opponent L	JA/Opp Rank	Site	W/L	Score
11/30	Southwestern I	Louisiana	Н	W	71-65
12/2	Missouri		Н	L	76-74
12/4	@Kansas		Α	L	73-60
12/9	Oklahoma St.		Н	L	74-65
12/14	@Vanderbilt		Α	L	101-77
12/20	Lamar Tech		Н	W	86-80
	<b>Gulf States</b>	Classic — Sh	revepo	rt, La.	
12/27	Tennessee		N	L	77-57
12/28	Ole Miss		N	W	76-68
1/4	@Texas Tech*		Α	L	93-84
1/7	Texas*		Н	W	58-53
1/11	@TCU*		Α	W	66-60
1/25	@Tulsa		Α	L	95-86
1/27	@Baylor*		Α	W	74-70
2/4	Rice*		Н	L	76-63
2/8	@Texas A&M*		Α	L	72-64
2/11	SMU*		Н	W	83-71
2/15	Baylor*		Н	W	73-61
2/18	@Rice*		Α	L	77-69
2/22	Texas A&M*		Н	L	60-57
2/25	@SMU*		Α	L	86-71
2/29	Texas Tech*		Н	L	87-86
3/3	@Texas*		Α	L	80-67
3/5	TCU*		Н	W	108-88
*South	west Conference	games			

### **1964-65** 9-14, 5-9 (5th) Coach: Glen Rose

Date	Opponent	UA/Opp Rank	Site	W/L	Score
12/1	Kansas	nr/18	Н	L	65-60
12/5	@Missouri		Α	L	81-71
12/9	Oklahoma St.		Н	L	66-52
12/12	Hardin-Simm	ons	Н	W	68-63
12/15	Tulsa		Н	W	65-64
	Great Sout	h Classic — Sh	revepo	rt, La.	
12/29	Ole Miss		N	W	82-48
12/30	VMI		N	L	72-70
1/5	@TCU*		Α	W	88-70
1/9	@Texas Tech*		Α	L	93-78
1/12	Rice*		Н	W	79-61
1/16	@Baylor*		Α	L	84-75
1/28	@Mississippi	St.	Α	W	84-69
1/29	@Georgia Tec	h	Α	L	93-83
2/3	Texas A&M*		Н	L	82-79
2/6	SMU*		Н	L	84-76
2/9	@Texas*		Α	L	81-65
2/13	TCU*		Н	W	96-72
2/16	Baylor*		Н	W	78-73
2/20	@Texas A&M	*	Α	L	91-77
2/23	Texas @ LR*		N	L	74-72
2/27	@Rice*		Α	W	77-64
3/2	Texas Tech*		Н	L	87-80
3/4	@SMU*		Α	L	88-75
*South	west Conferenc	ce games			

### **1965-66** 13-10, 7-7 (4th) Coach: Glen Rose

Date	Opponent	UA/Opp Rank	Site	W/L	Score			
12/1	@Kansas	nr/8	Α	L	81-52			
12/4	Missouri		Н	W	75-62			
12/7	Oklahoma St.		Н	W	55-52			
12/13	@Centenary		Α	W	90-61			
12/18	Texas-Arlingto	n	Н	W	78-64			
	Sun Bowl Classic — El Paso, Texas							
12/29	Iowa	nr/4	N	L	77-75			

12/30	Loyola (La.)	N	W	67-57
1/4	@TCU*	Α	L	88-85
1/8	Texas Tech*	Н	W	74-65
1/11	@Texas A&M*	Α	L	75-72
1/15	Texas*	Н	W	93-82
1/27	Mississippi St. @ LR	N	W	69-61
1/28	@Georgia Tech	Α	L	88-75
2/2	SMU*	Н	L	75-74
2/5	Baylor*	Н	W	78-59
2/8	@Rice*	Α	W	76-71
2/12	@Baylor*	Α	L	82-71
2/15	Rice*	Н	W	73-67
2/19	@SMU*	Α	L	67-66
2/22	TCU*	Н	W	91-73
2/25	@Texas Tech*	Α	L	79-74
3/1	@Texas*	Α	L	74-70
3/3	Texas A&M*	Н	W	94-71
*South	west Conference games			

### **1966-67** 6-17, 4-10 (T-7th) Coach: Duddy Waller

Date	Opponent	UA/Opp Rank	Site	W/L	Score	
12/1	Kansas		Н	L	73-57	
12/3	@Missouri		Α	L	73-66	
12/7	@Oklahoma S	St.	Α	W	51-46	
12/12	Centenary		Н	L	81-80	
	Memphis To	urnament — M	lemphi	s, Tenn.		
12/16	Memphis		Α	L	43-36	
12/17	Oklahoma St.		N	L	50-43	
Lo	s Angeles Holi	day Classic —	Los An	geles, C	alif.	
12/28	Southern Cal		Α	L	70-67	
12/29	Arizona		N	W	65-61	
12/30	Michigan		N	L	82-72	
1/3	@Texas*		Α	L	71-62	
1/7	Texas Tech*		Н	W	70-65	
1/10	@Baylor*		Α	L	65-53	
1/14	Texas A&M @	R*	N	W	47-46	
1/17	SMU*		Н	L	69-59	
1/28	@TCU*		Α	L	78-61	
1/31	@Rice*		Α	L	60-56	
2/11	Texas*		Н	L	67-61	
2/14	@Texas A&M	*	Α	L	60-53	
2/18	Rice*		Н	W	66-63	
2/21	@SMU*		Α	L	69-66	
2/25	TCU*		Н	W	83-78	
2/28	@Texas Tech		Α	L	73-59	
3/2	Baylor*		Н	L	68-55	
*Southwest Conference games						

### **1967-68** 10-14, 7-7 (5th) Coach: Duddy Waller

Date	Opponent I	JA/Opp Rank	Site	W/L	Score
12/2	Missouri		Н	L	74-52
12/5	Oklahoma St.		Н	L	61-52
12/9	Ole Miss @ LR		N	W	64-62
12/11	@Centenary		Α	W	85-65
12/19	Centenary @ L	R	N	W	90-82
12/21	@Alabama		Α	L	82-65
A	III-College Touri	nament — Okl	ahoma	City, O	da.
12/28	Auburn		N	L	65-58
12/29	Fordham		N	L	80-73
12/30	Idaho St.		N	L	77-75
1/3	Texas A&M*		Н	W	75-70
1/6	@Rice*		Α	L	73-61
1/9	@Baylor*		Α	L	80-69
1/13	Texas @ LR*		Н	W	85-80
1/25	@Oklahoma Ci	ty	Α	L	92-90
1/30	TCU*		Н	W	68-67
2/3	@SMU*		Α	W	70-68
2/6	Texas Tech*		Н	W	61-56
2/10	@TCU*		Α	L	77-75
2/13	@Texas Tech*		Α	L	74-72
2/17	SMU*		Н	L	95-87
2/20	@Texas A&M*		Α	L	71-67
2/24	Rice*		Н	W	78-65
2/27	Baylor*		Н	L	71-64
3/2	@Texas*		Α	W	74-73
*South	west Conference	e games			



**1968-69** 10-14, 4-10 (8th) Coach: Duddy Waller

Date	Opponent L	JA/Opp Rank	Site	W/L	Score
11/30	Missouri		Н	L	60-59
12/3	@Oklahoma St		Α	L	73-68
12/7	@Ole Miss		Α	L 65	-61 (OT)
12/9	@Centenary		Α	W	79-50
12/14	Texas-Arlingtor	1	Н	W	80-69
12/17	Centenary		Н	W	79-50
12/21	Alabama @ LR		N	W	52-48
	Little Rock (	Classic — Litt	le Roc	k, Ark.	
12/27	Texas-Arlingtor	1	N	W	87-78
12/28	Centenary		N	W	56-48
1/7	@Rice*		Α	W	67-62
1/11	Texas A&M*		Н	L	73-68
1/13	@Texas*		Α	L	67-59
1/24	Oklahoma City		Н	L	84-73
1/28	Baylor*		Н	L	74-72
2/1	@TCU*		Α	L	85-79
2/4	Texas Tech*		Н	W	64-53
2/8	@SMU*		Α	L	84-69
2/11	TCU*		Н	W	63-47
2/15	SMU @ LR*		N	L	76-68
2/18	@Texas Tech*		Α	L	59-57
2/22	Rice*		Н	L	74-67
2/25	@Texas A&M*		Α	L	79-66
3/1	@Baylor*		Α	L	66-54
3/4	Texas*		Н	W	69-65
*South	west Conference	games			

Lineu	p		
Name		Pts.	Rebs.
5-11	Sr. G Benton Cone	9.8	2.7
6-3	Jr. G Robert McKenzie	13.5	5.0
6-4	Jr. G/F Ricky Tanneberger	9.8	5.4
6-5	Jr. F James Eldridge	13.7	7.1
6-5	Sr. F Gary Stephens	9.6	6.7

**1969-70** 5-19, 3-11 (8th) Coach: Duddy Waller

RECORDS // SEASON-BY-SEASON RESULTS

Date	Opponent U	A/Opp Rank	Site	W/L	Score	
12/1	@Missouri		Α	L	58-51	
12/5	Oklahoma St.		Н	L	80-67	
	Liberty Bowl (	lassic — Me	emphis	, Tenn.		
12/10	Tulsa		N	L	74-66	
12/11	Mississippi St.		N	L	76-74	
12/13	@Texas-Arlingto	n	Α	W	85-73	
	Bayou Cla	ssic — Lafa	yette, l	La.		
12/19	Kentucky Wesley	/an	N	L	76-75	
12/20	@Southwestern	Louisiana	Α	L	94-85	
12/22	@Oklahoma		Α	L	85-69	
1/2	Northwestern St	. (La.) @ LR	N	W	81-74	
1/6	Texas A&M*		Н	L	64-59	
1/10	@Texas*		Α	L	75-69	
1/21	@Oklahoma City		Α	L	73-70	
1/24	@Baylor*		Α	L	110-76	
1/27	TCU*		Н	L	82-68	
1/31	@Texas Tech*		Α	L	50-48	
2/3	Rice*		Н	L	76-69	
2/7	@SMU*		Α	L	76-75	
2/10	Baylor*		Н	W	76-75	
2/14	SMU*		Н	W	88-72	
2/17	@Rice*		Α	L	85-78	
2/21	Texas Tech @ LF	₹*	N	L	76-71	
2/24	@Texas A&M*		Α	L	72-60	
2/28	Texas*		Н	W	78-61	
3/3	@TCU*		Α	L	97-95	
*Southwest Conference games						

Lilleup			
Name		Pts.	Rebs.
6-0	So. G Almer Lee	17.0	3.2
6-3	Sr. G Robert McKenzie	15.2	7.6
6-4	Sr. G/F Ricky Tanneberger	8.0	3.7
6-7	Jr. C Bobby Vint	4.3	4.5
6-5	Sr. F James Eldridge	15.2	7.3

**1970-71** 5-21, 1-13 (8th) Coach: Lanny Van Eman

Date	Opponent UA	/Opp Rank	Site	W/L	Score
12/1	Missouri		Н	L	80-78
12/5	@Hardin-Simmo	ns	Α	L	112-96
12/7	@0klahoma St.		Α	L	67-65
12/10	Pittsburg (Kan.)	St.	Н	W	107-82

12/12	@Southern Illinois	Α	L	99-78
12/14	@lowa St.	Α	L	86-77
12/17	Mississippi St.	Н	L	69-67
12/19	@Centenary	Α	W	71-61
12/21	Missouri-St. Louis	Н	W	91-84
1/5	Oklahoma	Н	L	115-100
1/7	Hardin-Simmons	Н	W	110-101
1/9	Texas*	Н	L	88-79
1/12	@Texas Tech*	Α	L	98-68
1/16	Rice*	Н	L	85-82
1/28	Washburn (Kan.)	Н	L	80-75
1/30	@SMU*	Α	L	90-88
2/2	TCU*	Н	L	89-87
2/6	Texas A&M*	Н	L	87-83
2/9	SMU*	Н	L	112-99
2/13	@Baylor*	Α	L	92-91
2/16	@TCU*	Α	L	92-86
2/20	@Texas*	Α	W 8	8-87 (OT)
2/23	Texas Tech*	Н	L	89-87
2/27	@Rice*	Α	L	97-93
3/2	Baylor*	Н	L11	1-110 (OT)
3/5	@Texas A&M*	Α	L	92-89
*South	west Conference games			

Lineup			
Name		Pts.	Rebs.
6-2	Jr. G Joel Heider	3.4	2.1
6-0	Jr. G Almer Lee	19.2	3.0
6-7	Sr. C Bobby Vint	11.2	6.0
6-6	Jr. F Vernon Murphy17.6	8.9	
6-5	Jr. F Donnie Watts	14.4	5.4

**1971-72** 8-18, 5-9 (6th) Coach: Lanny Van Eman

Date	Opponent U	IA/Opp Rank	Site	W/L	Score
12/1	Georgia Southe	rn	Н	W	93-91
12/4	@Missouri		Α	L	74-73
12/6	@Missouri-St.	Louis	Α	L	85-79
12/9	Rockhurst		Н	W	102-72
12/11	Southern Illinoi	s	Н	L	93-92
12/13	Oklahoma St.		Н	W	90-76
12/22	San Francisco S	St. @ LR	N	L	84-81
12/23	Iowa St. @ LR		N	L	96-93
	Golden Beehive	e Tournament	— Log	jan, Ut	ah
12/27	@Utah St.		Α	L	95-94
12/28	Idaho St.		N	L	88-73
12/31	@Memphis		Α	L	92-77
1/4	@Mississippi S	t.	Α	L	79-75
1/15	@TCU*		Α	L	95-77
1/22	Texas A&M*		Н	W	100-89
1/25	@SMU*		Α	L	85-71
1/29	@Texas*		Α	L	117-93
2/1	Texas Tech*		Н	L	76-73
2/5	Rice*		Н	W	103-95
2/8	@Baylor*		Α	L	93-84
2/12	TCU*		Н	L	98-90
2/15	@Texas A&M*		Α	L	86-85
2/19	SMU*		Н	W	88-74
2/22	Texas*		Н	L	92-86
2/26	@Texas Tech*		Α	L	86-85
2/29	Baylor*		Н	W	131-109
3/4	@Rice*		Α	W	113-108
*South	west Conference	games			

Lineu	р		
Name		Pts.	Rebs.
6-2	Sr. G Joel Heider	4.7	2.3
6-4	Jr. G Martin Terry	24.3	5.4
6-8	So. C Dean Tolson	15.5	9.9
6-6	Sr. F Vernon Murphy	11.8	5.3
6-7	Jr. F Doug Campbell	6.6	5.5

**1972-73** 16-10, 9-5 (T-2nd) Coach: Lanny Van Eman

Date	Opponent UA/Opp R	ank Site	W/L	Score
12/2	@Rockhurst	Α	W	87-76
12/4	Missouri Western	Н	W	85-81
12/6	Illinois St.	Н	L	81-67
12/9	@Tulane	Α	W	87-83
12/11	Indiana St.	Н	W	80-75
12/13	Georgia St.	Н	W	70-39
12/23	Memphis @ LR	N	L	87-86
	Razorback Classic —	- Little Rocl	k, Ark.	
12/29	Cornell	N	L	78-77
12/30	Southern Illinois	N	W	97-96
1/4	Centenary	Н	L	80-72

1/6	Missouri-St. Louis	Н	W	104-78
1/9	Tulsa	Н	L	85-81
1/13	Texas A&M*	Н	W	84-73
1/20	@Texas*	Α	W	76-72
1/23	Baylor*	Н	L	76-70
1/27	TCU*	Н	W	90-75
1/30	@SMU*	Α	L	110-94
2/3	Rice*	Н	W	90-69
2/6	@Texas Tech*	Α	L	73-64
2/10	@Texas A&M*	Α	L	108-82
2/13	Texas*	Н	W	86-74
2/17	@Baylor*	Α	W	76-74
2/20	@TCU*	Α	W	96-94
2/24	SMU*	Н	W	103-96
2/27	Texas Tech*	Н	L	64-63
3/3	@Rice*	Α	W	105-79
*South	west Conference games			

Lineup				
Name		Pts.	Rebs.	
6-2	Sr. G Jody Bass	8.5	2.4	
6-2	So. G Rickey Medlock	5.6	2.0	
6-4	Sr. G Martin Terry	28.3	3.7	
6-8	Jr. C Dean Tolson	17.6	12.4	
6-7	Sr. F Doug Campbell	10.2	7.2	

1973-74 10-16, 6-8 (5th) Coach: Lanny Van Eman

Date	Opponent	UA/Opp Rank	Site	W/L	Score
11/30	@UCLA	nr/1	Α	L	101-79
12/1	@CalS. Ba	rbara	Α	L	109-80
12/3	Western Ker	ntucky	Н	L	102-100
12/5	Tennessee-M	Margin	Н	W	80-68
12/8	Wabash		Н	W	83-77
12/10	@Ole Miss		Α	L	117-66
12/22	@Tulsa		Α	L	95-72
	Razorbac	k Classic — Litt	le Rock	, Ark.	
12/28	VMI		N	W	96-86
12/29	Pittsburgh		N	L	91-83
1/3	Centenary		Н	L	98-96
1/5	@Indiana St		Α	L	92-82
1/8	Tulane		Н	W	89-73
1/12	Texas Tech*		Н	L	80-77
1/19	@Rice*		Α	L	77-69
1/22	SMU*		Н	W	89-88
1/26	@TCU*		Α	W	86-74
1/29	@Baylor*		Α	L	94-68
2/2	Texas*		Н	L	96-81
2/5	@Texas A&I	И*	Α	L 8	6-80 (OT)
2/9	Rice*		Н	W	106-81
2/12	@Texas Tech	1*	Α	L	89-83
2/16	@SMU*		Α	L	95-87
2/19	TCU*		Н	W	109-99
2/23	Baylor*		Н	W	92-62
2/26	@Texas*		Α	L	99-82
3/2	Texas A&M*		Н	W	97-86
*South	west Confere	nce games			

Lineu	Lineup			
Name	1	Pts.	Rebs.	
6-1	So. G Robert Birden	7.7	2.2	
6-3	Jr. G Rickey Medlock	16.2	6.2	
6-8	Sr. C Dean Tolson	22.5	13.2	
6-7	So. F Jack Schulte	11.3	6.5	
6-7	Sr. F Dennis White	13.6	8.7	

**1974-75** 17-9, 11-3 (2nd) Coach: Eddie Sutton

Date	Opponent L	JA/Opp Rank	Site	W/L	Score
11/30	Rockhurst		Н	W	78-61
12/4	@Mississippi S	it.	Α	W	75-72
12/7	@Western Kent	tucky	Α	L	74-63
12/9	Ole Miss		Н	L	84-73
12/12	Hofstra		Н	W	63-58
12/21	Tulsa		Н	L	64-60
12/23	@Oklahoma Cit	ty	Α	L	79-77
1/4	MacMurry (III.)		Н	W	100-66
1/11	@Centenary		Α	L	74-72
1/13	Oklahoma City		Н	W	84-75
1/15	Western Illinois	3	Н	W	88-51
1/18	@Kansas St.		Α	L 73	-71 (2 OT)
1/21	Texas Tech*		Н	W	65-62
1/25	@SMU*		Α	W	73-69
1/28	@Rice*		Α	W	74-67
2/1	@Baylor*		Α	L	73-69
2/4	Texas*		Н	W	56-52

Ì	2/8	Texas A&M*	Н	W 95	i-89 (2 OT)
	2/11	@TCU*	Α	W	70-61
	2/15	@Texas A&M*	Α	L	62-60
	2/18	TCU*	Н	W	81-57
	2/22	@Texas Tech*	Α	L	63-55
	2/25	Rice*	Н	W	86-51
	3/1	SMU*	Н	W	72-50
	3/4	@Texas*	Α	W	68-56
	3/8	Baylor*	Н	W	83-64
	*Sout	hwest Conference games			

RENA

Lineu	p		
Name		Pts.	Rebs.
6-1	Jr. G Robert Birden	10.7	1.9
6-3	Sr. G Rickey Medlock	12.9	2.9
6-4	Jr. G Charles Terry	10.6	5.6
6-5	Sr. F Kent Allison	15.1	8.2
6-8	Jr. C Daryll Saulsberry	5.8	3.7

**1975-76** 19-9, 9-7 (4th) Coach: Eddie Sutton

Date	Opponent	UA/Opp Rank	Site	W/L	Score	
12/3	Southwest M	Missouri St.	Н	W	83-57	
12/6	Tulane @ LP	l	N	W	67-55	
12/8	@Air Force		Α	L	59-58	
12/12	Boise St.		Н	W	72-56	
12/13	Oklahoma @	LR	N	W	64-56	
12/20	@Oklahoma	City	Α	W	84-63	
12/30	Eastern New	Mexico	Н	W	102-55	
1/3	Indiana St.		Н	W	91-71	
1/5	Houston*		Н	W	92-47	
1/8	SMU*		Н	L	82-81	
1/12	@Houston*		Α	L	72-71	
1/14	@Rice*		Α	W	80-62	
1/17	TCU*		Н	W	100-65	
1/20	@Texas*		Α	L	59-57	
1/24	Texas A&M*		Н	W 93	I-91 (2 OT)	
1/26	@Baylor*		Α	L	84-81	
1/28	Texas Tech*		Н	W 92	W 92-86 (2 OT)	
1/31	@SMU*		Α	L	82-76	
2/3	@Texas Tech	1*	Α	L	86-78	
2/7	@Western II	linois	Α	W 75	-72 (OT)	
2/11	Rice*		Н	W	111-68	
2/14	@TCU*		Α	W	83-66	
2/18	Texas @ LR		N	W	75-68	
2/21	@Texas A&N	Л*	Α	L	70-69	
2/24	Baylor*		Н	W	86-64	
	SWC Tou	rnament — Faye	etteville	, Ark.		
2/28	TCU		Н	W	81-65	
	SWC To	ournament — Da	illas, To	exas		
3/4	SMU		Н	W	74-70	

3/5 Texas A&M
\*Southwest Conference games

	Pts.	Rebs.
Sr. G Robert Birden	7.4	2.1
So. G Ron Brewer	11.9	3.8
Fr. G Sidney Moncrief	12.6	7.6
Sr. C Daryll Saulsberry	14.7	5.6
So. F Marvin Delph	16.3	7.0
	So. G Ron Brewer Fr. G Sidney Moncrief Sr. C Daryll Saulsberry	Sr. G Robert Birden         7.4           So. G Ron Brewer         11.9           Fr. G Sidney Moncrief         12.6           Sr. C Daryll Saulsberry         14.7

H L 70-63

1976-77 26-2, 16-0 (1st) SWC champion SWC Tournament champion NCAA First Round Final Ranking: No. 18 (AP) Coach: Eddie Sutton

Date	Opponent	UA/Opp Rank	Site	W/L	Score
11/27	Air Force @ L	3	N	W	72-54
11/29	CalHayward		Н	W	89-59
12/1	@Southwest !	Ло. St.	Α	W	72-71
12/4	So. Colorado		Н	W	91-43
12/11	Oklahoma City	,	Н	W	71-60
12/18	@Kansas	19/nr	Α	W	67-63
12/20	Kansas St.	19/nr	Н	W	80-65
12/23	@Tulsa	18/nr	Α	W	81-66
12/30	Memphis @ L	R 17/nr	N	L	69-62
1/4	@Texas Tech*	18/nr	Α	W	41-38
1/8	Houston*	18/nr	Н	W	81-70
1/10	Texas Tech*	18/nr	Н	W	60-53
1/15	@Rice*	16/nr	Α	W	72-45
1/18	TCU*	17/nr	Н	W	62-45
1/22	@Texas*	17/nr	Α	W	86-58
1/24	Texas A&M*	17/nr	Н	W	72-58
1/27	@SMU*	15/nr	Α	W	77-59

*Sout	hwest Conference	names			
3/12	Wake Forest	8/nr	N	L	86-80
	NCAA Midwest	Regional -	— Norma	n, Okla	
3/5	Houston	6/nr	Α	W	80-74
	SWC Tourna	ıment — H	ouston, 1	Texas	
2/22	@Texas A&M*	6/nr	Α	W	63-62
2/19	Texas*	11/nr	Н	W	73-61
2/15	@TCU*	11/nr	Α	W	79-64
2/12	Rice @ LR*	11/nr	N	W	78-51
2/10	Baylor*	13/nr	Н	W	77-57
2/7	@Tulane	14/nr	Α	W	76-73
2/5	@Houston*	14/nr	Α	W	82-80
2/2	SMU*	14/nr	Н	W	81-58
1/29	@Baylor*	15/nr	Α	W	68-59

Lineup	ı		
Name		Pts.	Rebs.
6-4	Jr. G Ron Brewer	17.0	3.1
6-4	So. G Sidney Moncrief	15.4	8.4
6-10	Sr. C Steve Stroud	4.5	4.7
6-7	Jr. F Jim Counce	5.1	4.4
6-4	Jr. F Marvin Delph	19.7	5.5

### 1977-78 32-4, 14-2 (T-1st) SWC champion NCAA Final Four Final Ranking: No. 5 (AP)/No. 6 (UPI) Coach: Eddie Sutton

Date	Opponent U		Site	W/L	Score
11/26	Southwest Mo.	St. 7/nr	Н	W	65-47
11/28	Miss. St. @ LR	7/nr	N	W	94-61
12/1	@Hawaii	7/nr	Α	W	79-60
12/2	@Hawaii	7/nr	Α	W	78-53
12/8	Rockhurst	6/nr	Н	W	99-63
12/10	@Oklahoma	6/nr	Α	W	64-53
12/19	Hardin-Simmon	s 4/nr	Н	W	86-55
12/22	Kansas @ LR	4/nr	N	W	78-72
12/29	@LSU	3/nr	Α	W	67-62
12/31	@Memphis	3/nr	Α	W	95-70
1/4	Hofstra @ PB	3/nr	N	W	95-70
1/8	Houston*	3/nr	Н	W	84-65
1/9	Missouri-St. Lo	uis 3/nr	Н	W	87-65
1/12	@Rice*	3/nr	Α	W	69-60
1/14	@Texas*	3/nr	Α	L	75-69
1/17	Texas A&M*	6/nr	Н	W	84-68
1/21	TCU @ LR*	6/nr	N	W	43-35
1/23	@Baylor*	6/nr	Α	W 56	-55 (OT
1/25	SMU*	4/nr	Н	W	72-65
1/28	@Texas Tech*	4/nr	Α	W	54-49
2/1	Texas*	2/12	Н	W	75-71
2/4	Rice*	2/nr	Н	W	69-48
2/7	@Texas A&M*	2/nr	Α	W	80-79
2/11	@TCU*	2/nr	Α	W	77-57
2/13	Baylor*	2/nr	Н	W	82-56
2/16	@SMU*	1/nr	Α	W	86-75
2/18	@Houston*	1/nr	Α	L	84-75
2/21	Texas Tech*	4/nr	Н	W	58-49
	SWC Tourna	ment — Fay	etteville	, Ark.	
2/25	TCU	4/nr	Н	W	84-42
	SWC Tourna	ament — Ho	uston, 1	exas	
3/2	SMU	4/nr	N	W	94-73
3/4	Houston	4/nr	Α	L	70-69
	NCAA Western	Regional –	– Eugen	e, Ore.	
3/11	Weber St.	7/nr	N	W	73-52
	NCAA Western R	-			
3/16	UCLA	5/2	N	W	74-70
3/18	CalFullerton	5/nr	N	W	61-58
		ıl Four – St.			
3/25	Kentucky	5/1	N	L	64-59
3/27	Notre Dame	5/6	N	W	71-69

Lineup	)			
Name		Pts.	Rebs.	Assts.
6-4	Sr. G Ron Brewer	18.0	3.1	
6-4	Jr. G Sidney Moncrief	17.3	7.7	
6-11	Jr. C Steve Schall	9.7	5.4	
6-7	Sr. F Jim Counce	4.2	4.2	3.3
6-4	Sr. F Marvin Delph	16.8	5.7	

# 1978-79 25-5, 13-3 (T-1st) SWC champion SWC Tournament champion NCAA Regional Final (Elite Eight) Final Ranking: No. 5 (AP)/No. 6 (UPI) Coach: Eddie Sutton

12/2 Oklahom 12/6 West Tex 12/11 Southeas 12/16 Centenan 12/19 Ole Miss	as St. st Mo. S	t.	H H H	W W	80-74 84-54
12/11 Southeas 12/16 Centena	st Mo. S	t.	Н		84-54
12/16 Centena	y	t.		W	
	,			44	90-51
12/19 Ole Miss	@ Mem		Н	W	77-57
		phis	N	W	67-66
12/23 So. Miss	. @ PB		N	W	93-79
12/30 Memphi:	s @ LR	20/nr	N	W	82-69
1/4 N. Texas	@ LR	14/nr	N	W	96-71
1/6 @Housto	n*	14/nr	Α	W	62-61
1/10 Rice*		10/nr	Н	W	79-66
1/12 Texas*		10/nr	Н	L	66-63
1/14 North Ca	rolina+	10/3	N	L	63-57
1/17 @Texas	A&M*	11/15	Α	L 74	I-69 (OT)
1/20 @TCU*		11/nr	Α	W	90-51
1/22 Baylor*		11/nr	Н	L	70-67
1/24 @SMU*		15/nr	Α	W	79-67
1/27 Texas Te	ch*	15/nr	Н	W	63-57
2/1 @Texas*		14/11	Α	W	68-58
2/3 @Rice*		14/nr	Α	W	68-50
2/6 Texas A8	kM*	14/nr	Н	W	60-56
2/10 TCU*		14/nr	Н	W	108-65
2/12 @Baylor	*	14/nr	Α	W	71-62
2/14 SMU*		11/nr	Н	W	71-55
2/17 Houston	*	11/nr	Н	W	78-58
2/20 @Texas	Tech*	10/nr	Α	W	66-65
SWC	Tourna	ment — Ho	uston, 1	Texas	
3/2 Texas Te	ch	9/nr	N	W	93-77
3/3 Texas		9/14	N	W	39-38
NCAA M	idwest F	Regional —	Lawren	ice, Kai	1.
3/11 Weber S	t.	7/nr	N	W	74-63
NCAA M	idwest F	tegional —	Cincinn	ati, Oh	io
3/15 Louisville	е	5/13	N	W	73-62
3/17 Indiana 9	St.	5/1	N	L	73-71
+at Greensboro,	N.C.				
*Southwest Conf	ference g	games			

Lineu	р			
Name		Pts.	Rebs.	Assts.
6-4	Sr. G Sidney Moncrief	22.0	9.6	2.7
6-2	So. G. U.S. Reed	11.8	3.2	
6-11	Sr. C Steve Schall	10.8	5.9	
6-9	Fr. F Scott Hastings	8.3	4.6	
6-7	Jr. F Alan Zahn	6.6	4.7	

### 1979-80 21-8, 13-3 (2nd) NCAA First Round Coach: Eddie Sutton

Date	Opponent UA	/Opp Rank	Site	W/L	Score	
12/1	Loyola-California		Н	W	76-66	
12/3	Centenary		Н	W	65-53	
12/5	MoSt. Louis		Н	W	79-50	
12/8	@Centenary		Α	W	70-62	
12/15	Ole Miss @ LR	20/nr	N	W	67-59	
12/17	Oklahoma City	20/nr	Н	W	86-68	
12/20	LSU @ LR	20/nr	N	L	56-55	
12/28	@Memphis	19/nr	Α	L	74-67	
12/30	Kansas St. @ PB	19/nr	N	L	66-57	
1/3	SMU*		Н	W	84-69	
1/5	Northeast La. @ I	PB	N	W	74-51	
1/8	@TCU*		Α	W	70-58	
1/12	@Texas*		Α	W	55-50	
1/15	Baylor*		Н	W	71-57	
1/19	Houston*		Н	W	60-57	
1/22	@Texas A&M*		Α	L	45-39	
1/26	Rice*		Н	W	73-64	
1/28	@Texas Tech*		Α	W 71-69 (OT)		
2/2	Texas*		Н	W	60-59	
2/4	TCU*		Н	W	74-47	
2/7	@Baylor*		Α	W	70-51	
2/9	@Houston		Α	L 90	L 90-84 (3 OT)	
2/12	Texas A&M*		Н	W	45-44	
2/16	@Rice*		Α	W	77-73	
2/18	@SMU*		Α	L	62-58	
2/22	Texas Tech*		Н	W	84-60	
	SWC Tourname	nt — San <i>F</i>	Intonio	, Texas		
2/28	Texas		N	W	64-62	
2/29	Texas A&M		N	L	52-50	
	NCAA Midwest	Regional —	- Lincol	n, Neb.		
3/6	Kansas St.		N	L	71-53	

\*Southwest Conference games

Lineup				
Name		Pts.	Rebs.	Assts.
6-2	Jr. G Keith Hilliard	4.1	1.7	
6-2	Jr. G U.S. Reed	14.0	3.7	
6-5	So. G/F Brad Friess	4.9	2.1	
6-10	So. F Scott Hastings	16.2	6.7	
6-7	Sr. F/C Alan Zahn	9.6	5.7	2.6

### 1980-81 24-8, 13-3 (1st) SWC champion NCAA Regional Semifinal (Sweet 16) Final Ranking: No. 20 (AP) Coach: Eddie Sutton

Date	Opponent U/	A/Opp Rank	Site	W/L	Score		
Great Alaska Shootout — Anchorage, Alaska							
11/29	Missouri	20/11	N	W	81-73		
11/30	LSU	20/12	N	W	86-76		
12/1	North Carolina	20/13	N	L	64-58		
12/3	Southwest Mo. S	St.11/nr	Н	W	98-65		
12/6	@Michigan	11/nr	Α	L	78-65		
12/13	Oklahoma City	17/nr	Н	W	76-70		
12/16	Centenary	19/nr	Н	W	78-64		
12/20	Eastern Ky. @ Ll	R 19/nr	N	W	80-74		
12/22	So. Miss. @ PB	19/nr	N	W	76-68		
12/27	Kansas St. @ KO	17/nr	N	L 47-	46 (OT)		
12/30	Nebraska @ LR		N	W	64-52		
1/3	@SMU*		Α	W	92-50		
1/7	Alaska-Anchorag	ge @ PB	N	W	92-58		
1/10	TCU*		Н	W	85-51		
1/12	Texas*		Н	L	62-60		
1/17	@Baylor*		Α	L	67-58		
1/19	@Houston*		Α	L	57-54		
1/24	Texas A&M*		Н	W	52-47		
1/26	@Rice*		Α	W	57-52		
1/28	Texas Tech*		Н	W	60-35		
2/3	@Texas*		Α	W	54-48		
2/7	@TCU*		Α	W	63-48		
2/10	Baylor*		Н	W	67-50		
2/14	Houston*		Н	W	70-55		
2/17	@Texas A&M*		Α	W	65-61		
2/21	Rice*		Н	W	75-59		
2/24	SMU*	18/nr	Н	W	47-33		
2/28	@Texas Tech*	18/nr	Α	W	64-61		
	SWC Tournam	ent — San <i>i</i>	Antonio	, Texas			
3/2	Texas	15/nr	N	L	76-73		
	NCAA Midwest	Regional –	- Austir	ı, Texas			

*Southwest Conference games						
Lineu	p					
Name		Pts.	Rebs.	Assts.		
6-2	Sr. G U.S. Reed	13.0	4.1			
6-4	So. G Darrell Walker	11.3	4.5	3.3		
6-10	Jr. C Scott Hastings	16.3	5.4			

20/nr

20/12

20/4

NCAA Midwest Regional — New Orleans, La.

3/12 Mercer

3/20 LSU

Louisville

3/14

W

W 74-73

73-67

72-56

N

N

4.8

2.8

### 1981-82 23-6, 12-4 (1st) SWC champion SWC Tournament champion NCAA First Round Final Ranking: No. 12 (AP)/No. 13 (UPI) Coach: Eddie Sutton

Jr. F Tony Brown

Jr. F Keith Peterson

Date	Opponent	UA/Opp Rank	Site	W/L	Score
11/28	Michigan	18/nr	Н	W	83-72
11/30	@UT-San Anto	onio 18/nr	Α	W	71-42
12/3	San Diego St.	@ PB13/nr	N	W	85-68
12/10	Wisconsin-Pa	rkside11/nr	Н	W	84-59
12/12	Centenary	11/nr	Н	W	87-60
12/19	Biscayne @ LI	R 9/nr	N	W	91-61
12/22	So. Miss. @ P	B 6/nr	N	W	63-54
12/30	Kent St. @ LR	5/nr	N	W	91-49
1/2	@Texas Tech*	5/nr	Α	L	79-74
1/6	SMU*	11/nr	Н	W	68-48
1/9	@Nebraska	11/nr	Α	W	51-50
1/13	@TCU*	9/nr	Α	W	62-59
1/16	@Texas*	9/19	Α	L	87-73
1/19	Baylor*	15/nr	Н	W	70-58
1/23	Houston*	15/19	Н	W	67-66
1/26	@Texas A&M*	12/nr	Α	W	64-63
1/29	Rice*	12/nr	Н	W	60-54
1/31	Wake Forest @	2 LR12/18	N	L	49-48
2/6	Texas*	14/12	Н	W 62	-55 (OT)

2/8	TCU*	14/nr	Н	W	79-69			
2/11	@Baylor*	8/nr	Α	L	56-55 (OT)	8		
2/13	@Houston*	8/nr	Α	L	55-53	7		
2/15	Texas A&M*	8/nr	Н	W	92-75	S		
2/10	@Rice*	17/nr	Α	W	72-65 (OT)			
2/24	@SMU*	15/nr	Α	W	54-53			
2/27	Texas Tech*	15/nr	Н	W	67-61			
	SWC Tour	nament —	Dalla	as, Te	exas			
3/5	TCU	14/nr	N	W	80-70			
3/6	Houston	14/nr	N	W	84-69			
NCAA Midwest Regional — Dallas, Texas								
3/14	Kansas St.	12/nr	N	L	65-64			

^Southwest	Conterence	games

Lineup	)			
Name		Pts.	Rebs.	Assts.
6-3	Jr. G Darrell Walker	14.8	5.2	3.5
6-10	Sr. C Scott Hastings	18.6	6.0	
6-6	Sr. F Keith Peterson	7.3	3.8	
6-6	Sr. F Tony Brown	10.0	3.2	
6-5	Sr. F Brad Friess	4.1	2.3	

### 1982-83 26-4, 14-2 (2nd) NCAA Regional Semifinal (Sweet 16) Final Ranking: No. 9 (AP & UPI)/No. 10 (ESPN/USA Today) Coach: Eddie Sutton

Date	Opponent U	A/Opp Rank	Site	W/L	Score
11/27	Southeast Mo. S	Southeast Mo. St. 17/nr			74-57
12/1	Texas-San Anto	nio16/nr	Н	W	78-59
12/4	@Centenary	16/nr	Α	W	79-51
12/6	SW Mo. St. @ L	R 16/nr	N	W	87-66
12/15	Alabama St.	13/nr	Н	W	108-65
12/18	Northeast Louis	iana13/nr	Н	W	89-76
12/21	So. Miss. @ PB	12/nr	N	W	64-62
12/28	@St. Peter's	11/nr	Α	W	52-48
1/3	Nebraska @ LR	11/nr	N	W	64-58
1/5	Mercer @ PB	10/nr	N	W	83-62
1/8	Baylor*	10/nr	Н	W	65-60
1/13	@Texas A&M*	7/nr	Α	W	66-64
1/15	@SMU*	7/nr	Α	W	63-56
1/19	TCU* 4/nr	Н	W	69-55	
1/22	@Houston*	4/14	Α	L	75-60
1/24	Texas*	4/nr	Н	W	83-64
1/26	@Texas Tech*	12/nr	Α	W	62-59
1/30	Wake Forest+	12/19	N	W	68-65
2/2	Rice*	9/nr	Н	W	70-43
2/7	@Baylor*	9/nr	Α	W	81-66
2/12	Texas A&M*	8/nr	Н	W	62-55
2/14	SMU*	8/nr	Н	W	71-61
2/19	@TCU*	7/nr	Α	W	64-56
2/23	@Texas*	6/nr	Α	W	84-67
2/26	Texas Tech*	6/nr	Н	W	77-63
3/3	Houston*	5/nr	Н	L	74-66
3/5	@Rice*	5/nr	Α	W	82-55
	SWC Tourn	ament — Da	illas, T	exas	
3/10	TCU	6/nr	N	L	61-59
	NCAA Midwes	t Regional -	– Tamp	a, Fla.	

3/19	ruiuue	3/111	14	VV	10-00
	NCAA Midwes	t Regional —	- Knoxvil	le, Tenn.	
3/24	Louisville	9/2	N	L	65-63
ant Co	nanchara M.C				

<sup>\*</sup>Southwest Conference games

	Pts.	Rebs.	Assts.
Jr. G Alvin Robertson	14.2	4.9	3.6
Sr. G John Snively	5.9	0.9	
Sr. G Darrell Walker	18.2	5.7	
So. C Joe Kleine	13.3	7.3	
Jr. F Leroy Sutton	6.4	3.9	
	Sr. G John Snively Sr. G Darrell Walker So. C Joe Kleine	Jr. G Alvin Robertson         14.2           Sr. G John Snively         5.9           Sr. G Darrell Walker         18.2           So. C Joe Kleine         13.3	Jr. G Alvin Robertson     14.2     4.9       Sr. G John Snively     5.9     0.9       Sr. G Darrell Walker     18.2     5.7       So. C Joe Kleine     13.3     7.3

### 1983-84 25-7, 14-2 (2nd) NCAA First Round Final Ranking: No. 7 (UPI)/No. 8 (AP)/No. 13 (ESPN/USA Today) Coach: Eddie Sutton

Date	Opponent	UA/Opp Rank	Site	W/L	Score
		Shootout — An			
11/25	Fordham	14/nr	N	W	62-61
11/26	Oklahoma	14/20	N	W	84-68
11/27	North Carolin	a St. 14/nr	N	L	65-60
12/1	Southeast Mo	. St. 14/nr	Н	W	98-69
12/5	East Tenness	ee St.14/nr	Н	W	79-50
12/8	@SW Mo. St.	15/nr	Α	W	56-41
12/10	@Nebraska	15/nr	Α	L	67-54





172

3/14 Iowa

3/16 St. John's

\*Southwest Conference games

B N H N R N A	W	86-80 82-49
N R N A	W	82-49
R N	W	
A		
		68-63
н	W	57-50
	W	77-54
Н	W	70-69
A	W	70-62
A	W	70-66
Н	W	67-57
nr A	L	65-62
nr A	L	58-54
Н	W	63-44
A	W	59-58
A	W	80-71
B nr/1 N	W	65-64
nr H	W	55-48
nr H	W	59-41
/nr A	W	55-49
'3 A	L	64-61
nr H	W	79-54
2 H	W	73-68
— Houston	n, Texas	
nr N	W	49-47
5 N	L	57-56
– East Ruti	ierford,	N.J.
r N	L	53-51 (OT)
	nr H //nr A /3 A nr H /2 H — Houstor nr N 5 N — East Ruth	nr H W /nr A W /3 A L nr H W /2 H W

Lineup				
Name		Pts.	Rebs.	Assts.
6-2	Sr. G Ricky Norton	8.6	1.5	
6-3	Sr. G Alvin Robertson	15.5	5.5	6.0
6-11	Jr. C Joe Kleine	18.2	9.2	
6-6	Jr. F Charles Balentine	7.7	4.2	
6-6	Sr. F Leroy Sutton	8.4	4.3	

### 1984-85 22-13, 10-6 (2nd) NCAA Second Round Final Ranking: No. 25 (ESPN/USA Today) Coach: Eddie Sutton

11/24 Southeastern La. 16/nr H

Date Opponent UA/Opp Rank Site W/L Score

W 65-62

C	Central Fla. @	PB 17/nr	N	W	59-45
0	@Ohio St.	17/nr	Α	L	85-84
S	Southwest Mo	. St.	Н	W	70-56
В	Baptist College	е	Н	W	74-55
T	Tulsa @ LR		Α	W	70-66
ι	UT-San Anton	io @ LR	N	W	74-67
Λ	Minnesota @	PB	N	W	56-46
C	Oral Roberts @	⊕ LR	N	W	64-57
	Rainbow C	lassic — Ho	nolulu, Ha	awaii	
e	Georgia Tech		N	L	72-52
l	lowa St.		N	W 84	4-79 (OT)
- 10	lowa		N	L	71-52
(	@Texas A&M*		Α	W	70-67
0	@SMU*	nr/4	Α	L 63	3-60 (OT)
T	TCU*		Н	W	67-59
T	Texas*		Н	W	64-58
0	@Texas Tech*		Α	L	64-48
0	@Houston*		Α	L	78-73
F	Rice*		Н	W	67-56
0	@Virginia		Α	L	54-52
0	@Baylor*		Α	W 64	4-57 (OT)
T	Texas A&M*		Н	W	58-53
0	@Georgetown	nr/2	Α	L	56-39
S	SMU*	nr/4	Н	W	69-66
0	@TCU*		Α	L 72	2-66 (OT)
0	@Texas*		Α	W	60-51
T	Texas Tech*		Н	L	52-50
Н	Houston*		Н	W	73-59
0	@Rice*		Α	L	71-68
В	Baylor*		Н	W	106-71
	SWC Tou	rnament —	Dallas, Te	xas	
T	Texas		N	W	66-46
S	SMU	nr/13	N	W	68-55
T	Texas Tech		N	L	67-64
T			N	it	Ĺ

Lineup				
Name		Pts.	Rebs.	Assts.
6-2	Fr. G Allie Freeman	4.5	1.5	
6-3	Fr. G Kenny Hutchinson	3.3	1.5	
6-7	So. G/F William Mills	9.4	3.5	4.5
6-11	Sr. C Joe Kleine	22.1	8.4	
6-6	Sr. F Charles Balentine	12.7	5.6	

nr/3

W 63-54

68-65

3/17 Nebraska

+at Birmingham, Ala. \*Southwest Conference games

### 1985-86 12-16, 4-12 (7th) Coach: Nolan Richardson

Date	Opponent UA/Opp Rank	Site	W/L	Score	
11/24	Southern III. @ LR	N	W	86-72	
11/29	Southern Univ. @ PB	N	W	76-75	
12/1	Southwest Mo. St.	Н	W	68-67	
12/3	San Diego St. @ LR	N	W	76-64	
12/5	Samford	Н	W	72-51	
12/7	@Minnesota	Α	L	71-64	
12/14	Ohio St. @ PB nr/20	N	W 79	-70 (OT)	
12/18	Alabama St. @ LR	N	W	87-69	
12/21	@Kansas nr/6	Α	L	89-78	
12/28	@Oral Roberts	Α	W	54-51	
1/2	SMU*	Н	L	71-66	
1/4	@TCU*	Α	L	71-62	
1/8	@Texas*	Α	L	59-55	
1/11	Texas Tech*	Н	L	48-46	
1/15	Houston*	Н	L 87	L 87-85 (OT)	
1/18	@Rice*	Α	W	58-50	
1/25	Southern California	Н	L	88-74	
1/27	Baylor*	Н	W 81	-76 (OT)	
1/29	@Texas A&M*	Α	L	81-67	
2/1	@SMU*	Α	L	90-80	
2/5	TCU*	Н	L 73	-71 (2 OT)	
2/8	Texas*	Н	L	61-57	
2/12	@Texas Tech*	Α	W 79	-72 (OT)	
2/15	@Houston*	Α	L	93-83	
2/19	Rice*	Н	W	60-59	
2/26	@Baylor*	Α	L	65-64	
3/1	Texas A&M*	Н	L	93-76	
	SWC Tournament — Da	illas, T	exas		
3/7	Texas A&M	N	L	67-51	

Lineup (most starts)						
Name		Pts.	Rebs.	Assts.		
6-2	So. G Allie Freeman	5.5	1.4			
6-4	Jr. G Mike Ratliff	13.1	4.4			
6-4	So. G Byron Irvin	9.9	2.8			
6-7	Jr. G/F William Mills	13.8	5.7	2.2		
6-11	So. C Andrew Lang	8.2	6.5			

### 1986-87 19-14, 8-8 (5th) NIT Second Round Coach: Nolan Richardson

\*Southwest Conference games

Date	Opponent	UA/Opp Rank	Site	W/L	Score			
11/28	Grambling @	PB	N	W	84-65			
11/29	Louisiana Te	ch @ LR	N	W	90-64			
12/3	Ole Miss @	Memphis	N	W	70-56			
12/6	Kansas	nr/6	Н	W	103-86			
12/10	@Alabama+	20/18	N	L	87-76			
12/13	Morgan St.	20/nr	Н	W	106-57			
12/18	Miss. Valley	St.	Н	W	98-79			
12/20	Virginia @ P	В	N	L	78-66			
12/22	@Southwest	Mo. St.	Α	L	56-49			
	Rainbow	Classic — Hono	lulu, H	lawaii				
12/28	Ohio St.		N	W	97-94			
12/29	Pittsburgh	nr/14	N	L	114-82			
12/30	California		N	W	74-58			
1/3	TCU*		Н	L	80-77			
1/5	North Texas	@ LR	N	W 99	9-96 (OT)			
1/8	Texas*		Н	W	79-62			
1/10	@Texas Tech	1*	Α	L	95-73			
1/14	Rice*		Н	W	62-54			
1/17	@Houston*		Α	L	60-55			
1/22	@Baylor*		Α	L	63-62			
1/25	Texas A&M*		Н	W	87-69			
1/27	SMU*		Н	W	76-63			
1/31	@TCU*	nr/16	Α	L	73-66			
2/4	@Texas*		Α	L	78-73			
2/7	Texas Tech*		Н	W	93-75			
2/11	Houston*		Н	L	57-54			
2/14	@Rice*		Α	W	88-68			
2/18	Oral Roberts	@ LR	N	W	95-75			
2/21	Baylor*		Н	W	71-67			
2/24	@Texas A&N	Л*	Α	W10	0-97 (2 OT)			
3/1	@SMU*		Α	L	93-76			
	SWC To	urnament — Da	llas, Te	exas				
3/6	Texas Tech		N	L	73-59			
Nat	ional Invitatio	nal Tournament	— Fay	ettevill	e, Ark.			
3/13	Arkansas St.		Н	W 67	7-64 (OT)			
N	ational Invitat	National Invitational Tournament — Lincoln, Neb.						

L 78-71

Lineup	(most starts)			
Name		Pts.	Rebs.	Assts.
6-3	So. G Keith Wilson	4.8	2.1	2.6
6-3	Jr. G/F Tim Scott	11.9	2.7	
6-6	Fr. G/F Ron Huery	11.7	3.5	2.7
6-10	Jr. F/C Shawn Baker	6.5	4.2	
6-11	Jr. C Andrew Lang	8.1	7.5	
	•			

### 1987-88 21-9, 11-5 (T-2nd) NCAA First Round Coach: Nolan Richardson

Date	Opponent	UA/Opp Rank	Site	W/L	Score
11/27	Chicago St. @	⊋ PB	N	W	78-68
11/29	@Tulsa		Α	L	68-47
12/3	N'western (La	a.) St. @ LR	N	W	77-55
12/5	Southwest M	o. St.	Н	W	53-47
12/9	Ole Miss @ P	В	N	W	79-40
12/12	Virginia		Н	W	66-52
12/15	Alcorn St.		Н	W	101-55
12/19	Miss. Valley S	St.	Н	W	91-71
12/23	Alabama @ L	R	N	W	80-55
12/30	@Maryland		Α	L	88-61
1/2	Coastal Carol	ina @ LR	N	W	81-59
1/6	Texas*		Н	W	91-62
1/9	TCU*		Н	W	96-53
1/13	@SMU*		Α	W 85	-83 (OT)
1/16	@Texas A&M	*	Α	L	74-67
1/20	Baylor*		Н	W	70-62
1/27	@Rice*		Α	W	80-61
1/30	Houston*		Н	W	71-62
2/3	Texas Tech*		Н	W	69-48
2/6	@Texas*		Α	L	79-72
2/10	@TCU*		Α	W	63-61
2/13	SMU*		Н	L	73-63
2/17	Texas A&M*		Н	W	79-58
2/20	@Baylor*		Α	L	58-57
2/27	Rice*		Н	W	112-87
3/3	@Houston*		Α	L	82-77
3/6	@Texas Tech	*	Α	W	75-65
	SWC To	urnament — Da	llas, T	exas	
3/11	Texas A&M		N	W	76-64
3/12	Baylor		N	L	74-73

Lineup (most starts)						
Name		Pts.	Rebs.	Assts.		
6-2	Sr. G Allie Freeman	6.2	1.9			
6-3	Sr. G Tim Scott	11.8	3.1			
6-6	So. G/F Ron Huery	13.4	4.0	2.4		
6-9	So. F/C Mario Credit	9.8	4.7			
6-11	Sr. C Andrew Lang	9.3	7.3			

NCAA Southeast Regional — Cincinnati, Ohio

N

82-74

3/18 Villanova

\*Southwest Conference games

### 1988-89 25-7, 13-3 (1st) SWC champion **SWC Tournament champion** NCAA Second Round

Final Ranking: No. 17 (AP)/No. 20 (ESPN/USA Today) Coach: Nolan Richardson

Date	Opponent UA/Opp Rank	Site	W/L	Score
11/27	Rider	Н	W	98-69
11/30	@Virginia	Α	L	75-65
12/10	Maryland	Н	W	73-68
12/13	Ole Miss @ Memphis	N	W	74-68
12/21	Texas So. @ LR	N	W	97-79
12/23	Sam Houston St. @ LR	N	W	97-79
12/28	@Missouri nr/11	Α	L	83-78
1/2	South Ala. @ PB	N	W	103-71
1/4	Texas Tech*	Н	W	69-62
1/7	@Texas*	Α	W	99-92
1/11	@TCU*	Α	L	51-45
1/14	SMU*	Н	W	93-73
1/16	Texas A&M*	Н	W	75-60
1/18	Florida St. @ LR nr/14	N	L 11	2-105 (OT)
1/21	@Baylor*	Α	W	88-58
1/24	Southern Utah @ PB	N	W	109-76
1/28	Rice*	Н	W	81-77
2/1	@Houston*	Α	W	88-87
2/4	@Texas Tech*	Α	L	84-73
2/8	Texas*	Н	W	105-82
2/11	TCU*	Н	W	100-60
2/15	@SMU*	Α	W	81-68
2/18	@Texas A&M*	Α	L	82-71
2/22	Baylor*	Н	W	89-54
2/25	Tulsa	Н	W	118-69

3/1	@Rice*		Α	W	83-70	
3/5	Houston*		Н	W	107-79	
SWC Tournament — Dallas, Texas						
3/10	Rice		N	W	108-72	
3/11	Texas A&M		N	W	94-84	
3/12	Texas		N	W	100-76	
	NCAA Midwest	Regional —	Indianap	olis, I	nd.	
3/16	Loyola-Maryn	nount	N	W	120-101	
3/18	Louisville	nr/12	N	L	93-84	
*Southwest Conference games						

Lineup (most starts)							
Name		Pts.	Rebs.	Assts.			
6-3	Sr. G Keith Wilson	13.1	4.6	4.3			
6-2	Fr. G Lee Mayberry	12.9	3.2	4.2			
6-4	Jr. G/F Lenzie Howell	14.6	7.0				
6-7	So Flarry Marks	6.2	4.8				

30-5,	9-90 14-2 (1st) champion			
6-9	Jr. C Mario Credit	11.4	4.6	
6-7	So. F Larry Marks	6.2	4.8	
6-4	Jr. G/F Lenzie Howell	14.6	7.0	

	Tournament cha	ampion			
	Final Four Ranking: No. 4	(ESPN/II	SA Tod	lav)/N	n 7
	No. 8 (UPI)	(201 14/0	UA 100	iay	0. 7
	n: Nolan Richar	dson			
D-4-	0	(O DI-	014-		0
Date 11/24	Opponent UA Samford @ PB	/Opp Rank 9/nr	Site	W/L W	97-67
11/24	Oregon @ LR	9/nr	N	W	102-75
11/29	@South Alabama		A	W	105-90
12/5	Ole Miss @ PB	10/nr	N	W	90-76
12/9	U.S. International		Н	W	166-101
12/13	Missouri	7/4	H	L	89-88
12/13	Bethune-Cookma		н.	W	91-61
12/23	VMI @ LR	10/nr	N	W	92-61
12/26	Delaware St. @ L		N	W	117-75
12/20	@NevLas Vegas		A	L	101-93
1/3	@Houston*	14/nr	A	W	82-78
1/6	@Texas Tech*	14/nr	A	W	92-75
1/10	Baylor*	12/nr	Н	w	99-84
1/13	TCU*	12/nr	н	w	93-79
1/17	@SMU*	12/nr	Α	w	80-61
1/20	@Texas A&M*	12/nr	A	w	100-84
1/22	Houston*	12/nr	Н	w	100-89
1/25	Texas*	6/nr	н	w	109-100
1/27	@AlaBirmingha		Α	W	109-95
1/31	@Rice*	3/nr	A	w	70-66
2/4	@Texas*	3/nr	A		03-96 (OT)
2/7	Texas Tech*	3/nr	Н	w	100-77
2/10	@Baylor*	3/nr	Α	i.	82-77
2/14	@TCU*	8/nr	Α	Ĺ	81-79
2/17	SMU*	8/nr	Н	w	77-46
2/21	Texas A&M*	13/nr	Н	W	114-100
3/3	Rice*	12/nr	Н	W	104-80
	SWC Tourna		illas, Te	exas	
3/9	SMU	9/nr	N	W	84-51
3/10	Baylor	9/nr	N	W	115-75
3/11	Houston	9/nr	N	W	96-84
			- Austin	, Texa	
3/15	Princeton	7/nr	N	W	68-64
3/17	Dayton	7/nr	N	W	86-84
	NCAA Midwest	Regional –	- Dallas	, Texa	s
3/22	North Carolina	7/nr	N	W	96-73
3/24	Texas	7/nr	N	W	88-85
	NCAA Final	Four — De	nver, C	olo.	
3/31	Duke	7/15	N	L	97-83
3/15 3/17 3/22 3/24 3/31	NCAA Midwest Princeton Dayton NCAA Midwest North Carolina Texas	Regional — 7/nr 7/nr Regional — 7/nr 7/nr Four — De 7/15	N N - Dallas N N N N N N N N N N N N N N N N N N N	W W S, Texa W W	68- 86- s 96- 88-

Lineup (most starts)							
Name		Pts.	Rebs.	Assts.			
5-10	Jr. G Arlyn Bowers	5.5	1.8				
6-2	So. G Lee Mayberry	14.5	2.9	5.2			
6-7	So. G/F Todd Day	19.5	5.4				
6-9	Sr. C Mario Credit	9.4	3.9				
6-5	Sr. F Lenzie Howell	13.9	5.4				

### 1990-91

34-4, 15-1 (1st) Preseason NIT Finalist SWC champion SWC Tournament champion NCAA Regional Final (Elite Eight) Final Ranking: No. 2 (AP & UPI)/No. 5 (ESPN/USA Today) Coach: Nolan Richardson

Date	Opponent	UA/Opp Rank	Site	W/L	Score	
		Dodge Preseason	NIT			
11/14	Vanderbilt	2/nr	Н	W	107-70	

4440	Oldshama	0.45		147	440.00			
11/16	Oklahoma Dodge Preseas	2/15	H New Yest	W	110-88			
11/21	Duke	2/6	— New Turk	, N.T	98-88			
11/21	Arizona	2/6	N N	L	98-88 89-77			
11/27			N N	w	96-57			
	Miss. College @ I Kansas St.		N H	W				
12/1 12/5	La. Tech @ LR	3/nr 3/nr	H N	W	112-88			
		-,		w	114-97			
12/8	@Missouri	3/nr	A H	w	95-82			
12/11	South Alabama	2/nr		•••	101-91			
12/22	@Oregon	2/nr	A	W	71-68			
12/29	Jackson St. @ LF		N	W	126-88			
12/31	Northeast La. @ I		N	W	114-92			
1/2	@Rice*	2/nr	Α	W	86-62			
1/6	Houston*	2/nr	Н	W	95-79			
1/10	Texas*	2/nr	Н	W	101-89			
1/12	@Texas Tech*	2/nr	Α	W	113-86			
1/15	@TCU*	2/nr	Α	W	93-73			
1/19	SMU*	2/nr	Н	W	98-70			
1/21	@Florida St.	2/nr	Α	W	109-92			
1/23	Texas A&M*	2/nr	Н	W	113-88			
1/26	@Baylor*	2/nr	Α	W	73-68			
1/30	AlaBirmingham	2/nr	Н	W	104-72			
2/2	Rice*	2/nr	Н	W	100-87			
2/7	@Houston*	2/nr	Α	W	81-74			
2/10	UNLV	2/1	Н	L	112-105			
2/13	Texas Tech*	3/nr	Н	W	87-69			
2/16	TCU*	3/nr	Н	W	97-61			
2/20	@SMU*	3/nr	Α	W	79-70			
2/23	@Texas A&M*	3/nr	Α	W	111-72			
2/26	Baylor*	3/nr	Н	W	106-74			
3/3	@Texas*	3/23	Α	L	99-86			
	SWC Tourna	ment —	- Dallas, Tex	as				
3/8	Texas A&M	5/nr	N	W	108-61			
3/9	Rice	5/nr	N	W	109-80			
3/10	Texas	5/23	N	W	120-89			
	NCAA Southeas	Region	ıal — Atlant	a, Ga	١.			
3/15	Georgia St.	2/nr	N	W	117-76			
3/17	Arizona St.	2/nr	N	W	97-90			
	NCAA Southeast I	Regiona	ıl — Charlot	te, N	.C.			
3/21	Alabama	2/19	N	W	93-70			
3/23	Kansas	2/12	N	L	93-81			
*South	*Southwest Conference games							

(most starts)			
	Pts.	Rebs.	Assts.
Sr. G Arlyn Bowers	11.1	1.9	
Jr. G Lee Mayberry	13.2	3.4	5.5
Jr. G/F Todd Day	20.7	5.3	
Jr. F/C Isaiah Morris	7.5	4.1	
Jr. C Oliver Miller	15.5	7.7	
	Sr. G Arlyn Bowers Jr. G Lee Mayberry Jr. G/F Todd Day Jr. F/C Isaiah Morris	Pts.           Sr. G Arlyn Bowers         11.1           Jr. G Lee Mayberry         13.2           Jr. G/F Todd Day         20.7           Jr. F/C Isaiah Morris         7.5	Pts.         Rebs.           Sr. G Arlyn Bowers         11.1         1.9           Jr. G Lee Mayberry         13.2         3.4           Jr. G/F Todd Day         20.7         5.3           Jr. F/C Isaiah Morris         7.5         4.1

1991-92 26-8, 13-3 (1st) SEC champion NCAA Second Round Final Ranking: No. 8 (UPI)/No. 9 (AP)/No. 10 (ESPN/USA Today) Coach: Nolan Richardson

Date	Opponent U	A/Opp Rank	Site	W/L	Score
	Maui Cla	ssic — Mau	i, Hawa	aii	
11/25	Minnesota	2/nr	N	W	92-83
11/26	Chaminade	2/nr	N	W	99-84
11/27	Michigan St.	2/nr	N	L	86-71
12/2	Alabama St. @ F	PB11/nr	N	W	96-80
12/4	Bethune-Cookma	an11/nr	Н	W	128-46
12/7	Missouri	11/nr	Н	L	87-76
12/10	@Kansas St.	19/nr	Α	W	70-59
12/19	Montevallo @ LF	R 19/nr	N	W	91-70
12/21	Arizona	19/2	Н	W	65-59
12/23	@Tulsa	15/nr	Α	W	74-64
12/28	Jackson St. @ L	R 15/nr	N	W	89-66
12/30	@South Alabam	a 16/nr	Α	W	101-82
1/2	Quincy Coll. @ F	B16/nr	N	W	123-60
1/4	Auburn*	16/nr	Н	W	110-92
1/8	@Alabama*	13/16	Α	L	65-63
1/11	@LSU*	13/nr	Α	W	101-90
1/15	Mississippi St.*	12/nr	Н	W	99-78
1/18	@Ole Miss*	12/nr	Α	W	114-93
1/22	Florida*	9/nr	Н	W	75-62
1/25	@Kentucky*	9/8	Α	W	105-88
2/5	@Tennessee*	5/nr	Α	L	83-81
2/8	@Memphis	5/nr	Α	L	92-88
2/12	Vanderbilt*	11/nr	Н	W	91-71
2/15	South Carolina*	11/nr	Н	W	89-73
2/18	@Georgia*	10/nr	Α	L	87-78
2/22	Alabama*	10/14	Н	W	90-87
2/26	@Auburn*	9/nr	Α	W	82-74
2/29	@Mississippi St	.* 9/nr	Α	W	84-76
3/3	LSU*	7/23	Н	W 10	6-92 (OT)
3/7	Ole Miss*	7/nr	Н	w	100-83

3/14         Alabama         6/17         N         L         90           NCAA Midwest Regional — Milwaukee, Wis-           3/19         Murray St.         9/nr         N         W         80           3/21         Memphis         9/nr         N         L         82	-60 -89
3/14         Alabama         6/17         N         L         90           NCAA Midwest Regional — Milwaukee, Wis.           3/19         Murray St.         9/nr         N         W         80           3/21         Memphis         9/nr         N         L         82	-89
NCAA Midwest Regional — Milwaukee, Wis.           3/19         Murray St.         9/nr         N         W         80           3/21         Memphis         9/nr         N         L         82	
3/19 Murray St. 9/nr N W 80 3/21 Memphis 9/nr N L 82	-69
3/21 Memphis 9/nr N L 82	-69
*Couthagatara Conference gomes	-80
*Southeastern Conference games	
Lineup (most starts)	
Name Pts. Rebs. Ass	sts.
6-2 Sr. G Lee Mayberry 15.2 2.3	5.9
6-1 Jr. G Robert Shepherd 6.7 2.5	
6-9 Sr. G/F Todd Day 22.7 7.0	
6-9 Sr. C Oliver Miller 13.5 7.7	
6-8 Sr. F Isaiah Morris 10.2 5.0	

1992-93 22-9, 10-6 (3rd) NCAA Regional Semifinal (Sweet 16) Final Ranking: No. 10 (ESPN/USA Today)/No. 12 Coach: Nolan Richardson

Date	Opponent	UA/Opp Rank	Site	W/L	Score
12/2	Memphis	nr/8	Н	W	81-76
12/3	Tennessee-Ma	rtin	Н	W	90-72
12/6	@Arizona	nr/9	Α	W	86-80
12/17	SE Mo. St. @	PB 12/nr	N	W	96-72
12/19	@Missouri	12/nr	Α	W	73-68
12/21	Jackson St. @	PB 10/nr	N	W	123-76
12/23	Tulsa	10/nr	Н	W	101-87
12/28	Coastal Carolii	na@LR 9/nr	N	W	93-74
12/30	Northeast La.	@ LR9/nr	N	L	87-78
1/4	@SMU	13/nr	Α	W	72-53
1/6	Ole Miss*	13/nr	Н	W	90-78
1/9	@South Caroli	na* 13/nr	Α	W	86-76
1/12	Alabama*	9/nr	Н	W	74-66
1/20	@Vanderbilt*	8/19	Α	L	102-89
1/23	Auburn*	8/nr	Н	L	100-89
1/27	@Mississippi	St.* 16/nr	Α	L 80	0-76 (OT)
1/30	Georgia*	16/nr	Н	W	97-79
2/2	@LSU*	17/nr	Α	W	91-79
2/6	@Florida*	17/nr	Α	W	74-66
2/10	Kentucky*	14/2	Н	W	101-94
2/13	@Alabama*	14/nr	Α	L	93-82
2/16	Tennessee*	13/nr	Н	L	101-91
2/20	Mississippi St	.* 13/nr	Н	W	115-58
2/27	@Ole Miss*	15/nr	Α	W	85-63
3/3	LSU*	13/nr	Н	W	88-75
3/6	@Auburn*	13/nr	Α	L	81-80
	SEC Tour	nament — Lex	ington	Ky.	
3/12	Georgia	14/nr	N	W	65-60
3/13	Kentucky	14/4	Α	L	92-81
	NCAA East Reg	jional — Wins	ton-Sa	lem, N.	C.
3/18	Holy Cross	14/nr	N	W	94-64
3/20	St. John's	14/nr	N	W	80-74
	NCAA East Reg	gional — East	Ruther	ford, N.	J.
3/26	North Carolina	14/4	N	L	80-74

Lineup (most starts)							
Name		Pts.	Rebs.	Assts.			
6-2	So. G Corey Beck	7.0	3.8	3.6			
6-1	Sr. G Robert Shepherd	11.3	3.5				
6-9	So. C Dwight Stewart	6.9	3.6				
6-5	Sr. F Darrell Hawkins	13.3	4.5				
6-5	Fr. F Scotty Thurman	17.4	4.4				

1993-94 31-3, 14-2 (1st) SEC champion NCAA Final Four NCAA National Champion Final Ranking: No. 1 (ESPN/USA Today & UPI)/No. 2 (AP) Coach: Nolan Richardson

Date	Opponent	UA/Opp Rank	Site	W/L	Score
11/29	Murray St.	2/nr	Н	W	93-67
12/2	Missouri	2/nr	Н	W	120-68
12/4	Northwestern (L	.a.) St.2/nr	Н	W	111-76
12/8	@Memphis	1/nr	Α	W	96-78
12/11	Delaware St.	1/nr	Н	W	123-66
12/18	Jackson St.	1/nr	Н	W	96-80
12/23	@Tulsa	1/nr	Α	W 93	-91 (OT)
12/28	Texas Souther	n 1/nr	Н	W	129-63
1/3	SMU	1/nr	Н	W	96-70
1/5	Ole Miss*	1/nr	Н	W	87-61
1/8	@Alabama*	1/nr	Α	L	66-64
1/11	LSU*	4/nr	Н	W	84-83

1	1/15	@Auburn*	4/nr	Α	W	117-105		
1	1/19	@Mississippi St.*	3/nr	Α	L	72-71		
1	1/22	South Carolina*	3/nr	Н	W	79-53		
1	1/29	@Tennessee*	5/nr	Α	W	65-64		
1	2/1	Vanderbilt*	6/nr	Н	W	89-76		
1	2/5	Montevallo	6/nr	Н	W	131-63		
1	2/9	@Kentucky*	3/4	Α	W	90-82		
.	2/12	Florida*	3/20	Н	W	99-87		
I	2/16	Alabama*	1/nr	Н	W	102-81		
I	2/19	@Ole Miss*	1/nr	Α	W	90-73		
I	2/22	@Georgia*	1/nr	Α	W	74-65		
I	2/26	Auburn*	1/nr	Н	W	91-81		
I	3/2	@LSU*	1/nr	Α	W	108-105 (OT)		
I	3/5	Mississippi St.*	1/nr	Н	W	80-62		
Ш		SEC Tourname	ent — I	Memphis, Ter	ın.			
1	3/11	Georgia	1/nr	N	W	95-83		
1	3/12	Kentucky	1/10	N	L	90-78		
1	N	CAA Midwest Regi	onal —	- Oklahoma C	ity	, Okla.		
1	3/18	No. Carolina A&T	2/nr	N	W	94-79		
1	3/20	Georgetown	2/nr	N	W	85-73		
1	NCAA Midwest Regional — Dallas, Texas							
1	3/25	Tulsa	2/nr	N	W	103-84		
1	3/27	Michigan	2/11	N	W	76-68		
1		NCAA Final F	our —	Charlotte, N.	C.			
1	4/2	Arizona	2/9	N	W	91-82		
1	4/4	Duke	2/6	N	W	76-72		
1	*South	eastern Conference	games					

Lineu	p (most starts)			
Name		Pts.	Rebs.	Assts.
6-2	Jr. G Corey Beck	8.8	3.9	5.0
6-4	Jr. G Clint McDaniel	8.1	2.8	
6-9	Jr. C Dwight Stewart	8.0	5.0	
6-6	So. F Scotty Thurman	15.9	4.5	
6-7	So. F Corliss Williamson	20.4	7.7	

1994-95 32-7, 12-4 (T-1st West) SEC Western Division champion NCAA Final Four NCAA National Runner-up Final Ranking: No. 2 (ESPN/USA Today)/No. 6 (AP & UPI) Coach: Nolan Richardson

Date	Opponent	UA/Opp Rank	Site	W/L	Score
	Tipoff Clas	sic — Spring	field, N	lass.	
11/25	Massachusetts	1/3	N	L	104-80
	BCA Clas	ssic — Memp	his, Te	nn.	
11/27	Georgetown	1/14	N	W	97-79
11/30	Jackson St.	4/nr	Н	W	103-87
12/3	@Missouri	4/nr	Α	W	94-71
12/6	Centenary	3/nr	Н	W	121-94
12/8	@SMU	3/nr	Α	W	78-66
12/10	Murray St.	3/nr	Н	W	94-69
12/21	Florida A&M	3/nr	Н	W	97-57
12/23	Tulsa	3/nr	Н	W	82-63
	Rainbow Cl	assic — Hono	olulu, F	lawaii	
12/28	Oklahoma	3/nr	N	W	86-84
12/29	Cincinnati	3/20	N	W	84-75
12/30	Iowa	3/nr	N	W	101-92
1/4	@0le Miss*	3/nr	Α	L	76-71
1/7	Tennessee*	3/nr	Н	W	97-79
1/11	Mississippi St.	* 5/nr	Н	W	79-74
1/14	@Auburn*	5/nr	Α	L	104-90
1/18	Georgia*	9/nr	Н	W	84-82
1/21	@South Caroli	na* 9/nr	Α	W	88-73
1/24	Alabama*	9/nr	Н	L	88-70
1/29	Kentucky*	9/5	Н	W	94-92
1/31	LSU*	8/nr	Н	W	105-81
2/4	@Mississippi S	St.* 8/nr	Α	L	83-62
2/9	Memphis	12/nr	Н	W	88-87
2/11	@Vanderbilt*	12/nr	Α	W 97	-94 (OT)
2/15	@Alabama*	10/18	Α	W	86-80
2/18	Ole Miss*	10/nr	Н	W	85-70
2/22	@LSU*	8/nr	Α	W	92-90
2/25	Montevallo	8/nr	Н	W	122-64
2/28	@Florida*	7/nr	Α	W	94-85
3/4	Auburn*	7/nr	Н	W	68-66
	SEC Tour	rnament — At	lanta,	Ga.	
3/10	Vanderbilt	5/nr	N	W	73-72
3/11	Alabama	5/20	N	W	69-58

NCAA Midwest Regional — Kansas City, Mo. 3/24 Memphis 6/nr N W 96-91 (OT) 3/26 Virginia 6/13 N W 68-61 NCAA Final Four — Seattle, Wash. 4/1 North Carolina 6/4 N W 75-68

89-78

4/3 UCLA 6/1
\*Southeastern Conference games

Lineup	(most starts)				6.
Name		Pts.	Rebs.	Assts.	
6-2	Sr. G Corey Beck	7.9	4.8	5.3	9
6-4	Sr. G Clint McDaniel	11.5	3.1		ь,
6-9	Sr. C Dwight Stewart	7.3	4.7		
6-6	Jr. F Scotty Thurman	15.4	3.9		
6-7	Jr. F Corliss Williamson	19.7	7.5		
(6-8 Sr.	F Elmer Martin, 1.8 ppg,	1.9 rpg,	tied for	fifth with	15
starts)					

1995-96 20-13, 9-7 (T-2nd West) NCAA Regional Semifinal (Sweet 16) Final Ranking: No. 18 (ESPN/USA Today) Coach: Nolan Richardson

Date	Opponent	UA/Opp Rank	Site	W/L	Score
		Preseason NI	T		
11/15	Northeast Lou	isiana16/nr	Н	W	75-67
11/17	Arizona	16/19	Н	L	83-73
	Great Eight Tou	rnament — Au	ıburn H	ills, Mi	ch.
11/28	Michigan St.	25/nr	N	L	75-72
11/30	No. Carolina A	ι&T	Н	W	103-49
12/2	Alcorn St.		Н	W	116-75
12/5	Missouri	nr/11	Н	W	104-93
12/9	Cincinnati	nr/17	Н	L	82-67
12/21	SMU		Н	W	73-46
12/23	Tennessee St.		Н	W	86-67
12/30	Jackson St.		Н	W	86-77
1/3	Florida*		Н	W	75-60
1/6	@Auburn*		Α	L	101-76
1/10	@Ole Miss*		Α	W	63-62
1/13	Vanderbilt*		Н	L	80-73
1/18	@Memphis	nr/9	Α	L	94-72
1/20	Mississippi St	.* nr/21	Н	W	80-68
1/23	@Alabama*		Α	W	71-63
1/27	Oral Roberts		Н	W	66-65
1/30	LSU*		Н	W	76-68
2/3	South Carolina	a*	Н	W	81-69
2/6	@Mississippi	St.*	Α	L	78-63
2/11	@Kentucky*	nr/2	Α	L	88-73
2/14	Ole Miss*		Н	W	79-73
2/17	Auburn*		Н	W	87-77
2/21	@Tennessee*		Α	L	66-59
2/25	@Georgia*		Α	L	71-59
2/28	Alabama*		Н	L	98-89
3/2	@LSU*		Α	W	94-79
	SEC Tourn	ament — New	Orlean	s, La.	
3/8	South Carolina	a	N	W	80-58
3/9	Kentucky	nr/1	N	L	95-75
	NCAA East I	Regional — Pr	oviden	e, R.I.	
3/14	Penn St.	nr/18	N	W	86-80
3/16	Marquette	nr/20	N	W	65-56
	NCAA Eas	t Regional —	Atlanta	, Ga.	
3/21	Massachusett	s nr/1	N	L	79-63
*South	eastern Confere	ence games			

Lineup (most starts)						
Name		Pts.	Rebs.	Assts.		
6-2	Fr. G Pat Bradley	10.2	2.0			
5-11	Fr. G Kareem Reid	12.9	3.1	6.6		
6-11	Jr. C Darnell Robinson	12.7	7.0			
6-11	Jr. C Lee Wilson	6.3	4.4			
6-8	Fr. F Derek Hood	7.5	6.1			

1996-97 18-14, 8-8 (2nd West) **NIT Final Four** Coach: Nolan Richardson

Date	Opponent	UA/Opp Rank	Site	W/L	Score
11/22	Jackson St.	16/nr	Н	W	124-74
11/27	@Oral Roberts	16/nr	Α	L	86-81
11/30	San Francisco	16/nr	Н	W	77-63
12/7	@Missouri	22/nr	Α	W	80-76
12/10	Troy St.	20/nr	Н	W	137-70
12/19	McNeese St.	19/nr	Н	W	95-68
12/21	Louisville	19/18	Н	L 91	-88 (OT)
12/28	Southern Utah	22/nr	Н	W	92-52
1/2	Ole Miss*		Н	L	91-74
1/5	@Florida*		Α	L	75-62
1/8	@Auburn*		Α	W	56-55
1/11	LSU*		Н	W	82-57
1/15	@Alabama*		Α	W	72-68
1/18	@Cincinnati	nr/4	Α	L	92-57
1/21	Mississippi St	.*	Н	W	98-64
1/26	Kentucky*	nr/3	Н	L	83-73
1/29	@Ole Miss*		Α	L	71-52
2/1	Memphis		Н	W	79-63
2/5	Tennessee*		Н	W	77-54





Name

6-5

2	/8 /11 /15	@Vanderbilt* Auburn* Georgia*		A H H	L 87 W W	-83 (OT) 75-42 79-74
2	/18	@South Carolina*	nr/9	Α	L	78-65
2/23	@N	Aississippi St.*		Α	L	93-77
2/26	Ala	bama*		Н	W	73-53
3/1	@L	SU*		Α	L	66-64
		SEC Tournament	— Mem	phis,	Tenn.	
3/7	Geo	orgia nr/2	24	N	L	65-63
		Chase NIT — F	ayettev	ille, A	rk.	
3/12	No	rthern Arizona		Н	W	101-75
		Chase NIT — F	ayettev	ille, A	rk.	
3/17	Pitt	sburgh		Н	W	76-71
		Chase NIT — F	ayettev	ille, A	rk.	
3/19	UN	LV		Н	W	86-73
	C	hase NIT Final Fo	ur — No	ew Yo	rk, N.Y.	
3/25	Mic	chigan		N	L	77-62
3/27	Cor	necticut		N	L	74-64
*Sout	heast	ern Conference gar	nes			
Lineu	p (mo	st starts)				

1997-98
24-9, 11-5 (2nd West)
NCAA Tournament Second Round
Final Ranking: No. 17 (AP)/No. 22 (ESPN/USA Today)
Coach: Nolan Richardson

Fr. G Glendon Alexander

So. G Pat Bradley

So. G Kareem Reid

So. F Derek Hood

6-11 Sr. C Lee Wilson

Pts. Rebs.

7.2 4.2

9.8 2.7

2.6

2.3

8.0

Assts.

5.7

Date	Opponent	UA/Opp Rank	Site	W/L	Score
11/16	Northeastern I	llinois	Н	W	114-56
11/21	Jackson St.		Н	W	97-71
11/25	Oral Roberts		Н	W	81-75
	Premier (	Classic — Pho	oenix, <i>F</i>	Ariz.	
11/29	Fresno St.	nr/12	N	W	70-69
12/2	Bethune-Cooki	man18/nr	Н	W	108-42
12/6	Missouri	18/nr	Н	W	75-46
12/9	@Louisville	15/nr	Α	W	100-83
12/18	Centenary	13/nr	Н	W	61-48
	Puerto Rico	Classic — S	an Juar	, P.R.	
12/24	American Univ	PR12/nr	Α	L	64-59
12/25	Murray St.	12/nr	N	L	94-83
12/26	Saint Louis	12/nr	N	W	78-70
12/31	Alabama St.	23/nr	Н	W	103-48
1/4	LSU*	23/nr	Н	W	62-59
1/7	Mississippi St.	* 22/nr	Н	W	83-70
1/10	@Memphis	22/nr	Α	W	75-72
1/14	Florida*	22/nr	Н	W	89-84
1/17	@Kentucky*	22/6	Α	L 80	)-77 (OT)
1/21	@Auburn*	18/nr	Α	W	79-65
1/24	Alabama*	18/nr	Н	W	77-70
1/28	@LSU*	15/nr	Α	W	85-68
1/31	@Mississippi 8	St.* 15/nr	Α	W	76-73
2/5	Ole Miss*	14/17	Н	W	100-87
2/7	Vanderbilt*	14/nr	Н	W	93-83
2/10	@Georgia*	12/nr	Α	L	86-70
2/14	@Tennessee*	12/nr	Α	L	74-71
2/18	South Carolina	* 16/13	Н	W	96-88
2/21	Auburn*	16/nr	Н	W	107-83
2/25	@Ole Miss*	12/13	Α	L	81-65
2/28	@Alabama*	12/nr	Α	L	65-63

3/7	Kentucky	16/7	N	L	99-74	
	NCAA Wes	t Regional —	- Boise,	ldaho		
3/12	Nebraska	17/nr	N	W	74-65	
3/14	Utah	17/7	N	L	75-69	
*Southeastern Conference games						

102-96

3/12 Auburn

Southeastern contenence games

Lineup (most starts)					
Name		Pts.	Rebs.	Assts.	
6-2	Jr. G Pat Bradley	14.8	2.7		
5-10	Jr. G Kareem Reid	11.9	2.1	5.2	
6-9	Sr. F Nick Davis	10.4	9.8		
6-8	Jr. F Derek Hood	8.4	6.1		
6-7	Sr. F Landis Williams	7.4	3.3		

### 1998-99 23-11, 9-7 (2nd West) NCAA Tournament Second Round Final Ranking: No. 17 (AP)/No. 25 (ESPN/USA Today) Coach: Nolan Richardson

Date	Opponent	UA/Opp Rank	Site	W/L	Score
11/15	Jackson St.	19/nr	Н	W	83-72

11/17	Alabama St.	19/nr	Н	W	73-43	
	Top of the World C	lassic –	– Fairbank	s, Alas	ska	
11/20	Virginia	19/nr	N	W	85-83	
11/21	New Mexico St.	19/nr	N	W	66-60	
11/22	Villanova	19/nr	N	L	76-63	
11/28	Northeast Louisia	na21/nr	Н	W	92-70	
12/5	@Oklahoma	19/nr	Α	L	87-57	
12/7	Western Carolina	19/nr	Н	W	90-54	
12/16	Southeastern La.	20/nr	Н	W	95-57	
12/19	Memphis	20/nr	Н	W	99-74	
12/23	@Wake Forest	19/nr	Α	W	75-59	
12/30	North Texas	20/nr	Н	W	100-77	
1/2	@LSU*	20/nr	Α	W	80-75	
1/6	@Auburn*	18/14	Α	L	83-66	
1/9	Ole Miss*	18/nr	Н	L	76-65	
1/13	@Mississippi St.*	24/nr	Α	W	61-59	
1/16	Georgia*	24/nr	Н	W	82-79	
1/20	Alabama*	22/nr	Н	L	67-60	
1/23	Providence	22/nr	Н	W	118-79	
1/27	LSU*	21/nr	Н	W	86-64	
1/30	@Ole Miss*	21/nr	Α	L	89-81	
2/2	Tennessee*	23/nr	Н	W	69-52	
2/6	@Vanderbilt*	23/nr	Α	L	73-69	
2/10	@South Carolina <sup>3</sup>	•	Α	W	72-66	
2/13	Mississippi St.*		Н	W	82-62	
2/16	@Florida*	nr/23	Α	L	74-61	
2/20	Kentucky*	nr/6	Н	W	74-70	
2/24	Auburn*	nr/2	Н	W	104-88	
2/27	@Alabama*		Α	L	84-79	
	SEC Tourna	ment —	Atlanta, G	a.		
3/5	Florida	22/21	N	W	75-74	
3/6	Mississippi St.	22/nr	N	W 8	4-79 (OT)	
3/7	Kentucky	22/14	N	L	76-63	
	NCAA West Regional — Denver, Colo.					
3/11	Siena	17/nr	N	W	94-80	
3/13	Iowa	17/21	N	L	82-72	
*South	neastern Conference	games				

Lineup (most starts)						
Name		Pts.	Rebs.	Assts.		
6-2	Sr. G Pat Bradley	14.1	2.5			
5-11	Sr. G Kareem Reid	10.4	2.5			
6-5	Jr. G Chris Walker	7.1	3.9			
6-8	Sr. F Derek Hood	12.4	10.3			
6-8	Fr. F Chris Jefferies	7.7	3.9			
(7-0 So. C Jason Jennings, 4.3 ppg, 2.7 rpg, tied for fifth with						
17 starts)						

### 1999-00 19-15, 7-9 (3rd West) SEC Tournament champion NCAA Tournament First Round Coach: Nolan Richardson

Date	Opponent	UA/Opp Rank	Site	W/L	Score
11/22	Texas-Arling	ton	Н	W 10	02-95 (OT)
	Big Island	i Invitational —	- Hilo, F	lawaii	
11/26	Mercer		N	W	71-54
11/27	Iowa		N	L	77-71
11/28	Santa Clara		N	W	79-60
12/4	Jackson St.		Н	W	98-60
12/7	Oklahoma		Н	L	66-52
12/15	UT-Pan Ame	rican @ NLR	N	W	70-56
12/18	Mercer		Н	W	85-60
12/20	Wake Forest	nr/25	Н	L	70-64
12/23	@Providence	9	Α	L	87-81
12/28	Alcorn St.		Н	W	102-59
12/30	Centenary @	NLR	N	W	73-55
1/3	@Memphis		Α	L	76-71
1/5	Ole Miss*		Н	W	71-64
1/8	South Caroli	na*	Н	L	76-65
1/12	@Georgia*		Α	W	74-54
1/19	@Alabama*		Α	L	73-64
1/22	Mississippi S	St.*	Н	W	83-73
1/26	@LSU*		Α	L	96-75
2/2	@Ole Miss*		Α	L	87-82
2/5	@Auburn*	nr/10	Α	L	73-55
2/9	Alabama*		Н	W	81-66
2/12	@Mississipp	i St.*	Α	W	87-81
2/15	Florida*	nr/11	Н	L	80-71
2/19	LSU*	nr/16	Н	L	78-67
2/23	Vanderbilt*	nr/24	Н	W	78-63
2/26	@Kentucky*	nr/18	Α	L	60-55
3/1	@Tennessee	* nr/11	Α	L	73-66
3/5	Auburn*	nr/19	Н	W	64-55
	SEC To	ournament — A	tlanta,	Ga.	
3/9	Georgia		N	W	71-64
3/10	Kentucky	nr/16	N	W	86-72
3/11	LSU	nr/10	N	W	69-67

	NOAA South Hegional —	IVasiiviii	c, iciiii.	
3/17	Miami (Fla.) nr/23	N	L	75-71
*South	neastern Conference games			
	(			
rinenb	(most starts)			
Name		Pts.	Rebs.	Assts.
6-1	So. G Brandon Dean	8.5	2.0	
6-4	So. G Teddy Gipson	8.7	2.5	
6-5	Sr. G Chris Walker	10.8	4.5	
6-8	Fr. G/F Joe Johnson	16.0	5.7	2.2

(6-8 Fr. F Carl Baker, 4.4 ppg, 4.2 rpg, tied for fifth with 14

### 2000-01 20-11, 10-6 (2nd West) NCAA Tournament First Round Coach: Nolan Richardson

Fr. F Alonzo Lane

Date		A/Opp Rank		W/L	Score
	John Thompson I			ge Clas	sic
		yetteville, <i>i</i>	Ark.		
11/17	Tennessee St.	15/nr	Н	W	90-68
11/18	Southern Miss.	15/nr	Н	L	63-54
11/22	Jackson St.	24/nr	Н	W	107-78
11/25	Louisiana-Monre	oe24/nr	Н	W	99-59
11/28	Centenary	25/nr	Н	W	88-57
12/2	Memphis	25/nr	Н	W	74-68
12/5	North Texas	21/nr	Н	W	97-77
12/9	Oklahoma St.+	21/nr	N	L	74-73
12/20	Northwestern (La.	) St.25/nr	Н	W	115-47
12/23	@Oklahoma	25/18	Α	L 88	3-79 (OT)
12/30	Grambling St.		Н	W	121-66
1/2	MdEastern Sho	ore	Н	W	100-40
1/6	@Mississippi St	.*	Α	L	87-73
1/10	Ole Miss*	nr/20	Н	L	53-48
1/13	@Vanderbilt*		Α	L	81-64
1/17	Auburn*		Н	W	82-72
1/20	Alabama*	nr/15	Н	W	87-58
1/27	@LSU*		Α	W	59-52
1/31	@Ole Miss*		Α	L	84-73
2/3	Mississippi St.*		Н	W	83-72
2/7	Tennessee*	nr/10	Н	W 82	2-77 (OT)
2/10	@Florida*	nr/8	Α	L	73-63
2/14	@Auburn*		Α	L	71-63
2/17	LSU*		Н	W	87-70
2/20	@South Carolina	a*	Α	W	69-67
2/25	Kentucky*	nr/13	Н	W	82-78
2/28	@Alabama*	nr/20	Α	W	66-63
3/3	Georgia*		Н	W	82-67
	SEC Tournar	nent — Na	shville,	Tenn.	
3/9	LSU		N	W	77-72
3/10	Kentucky	nr/15	N	L	87-78

Lineup (most starts)				
Name	1	Pts.	Rebs.	Assts.
6-4	Jr. G Teddy Gipson	8.1	2.1	
6-2	Jr. G Jannero Pargo	12.3	2.1	
6-8	So. G/F Joe Johnson	14.2	6.4	2.6
6-8	So. F Carl Baker	5.2	4.0	
0.0	Co. F. Lower Cotoball	2.7	2.5	

nr/21

### **2001-02** 14-15, 6-10 (4th West) Coach: Nolan Richardson

75-67

Georgetown

\*Southeastern Conference games

+at Tulsa, Okla.

Date	Opponent U	JA/Opp Rank	Site	W/L	Score
		Preseason Ni	T		
11/12	Maine		Н	W	64-47
11/16	Wake Forest		Н	L	76-71
11/18	Oral Roberts		Н	W	71-57
11/28	@Tulsa		Α	W	79-75
11/30	Oklahoma		Н	L	69-54
12/4	Southwest Texa	is St.	Н	W	90-68
12/8	Illinois @ Chica	go nr/5	N	L	94-91
12/10	UNC-Greensbor	ro	Н	W	89-74
12/20	TennChattano	oga	Н	W	98-84
12/22	Oklahoma St. @	NLR nr/6	N	L	85-76
12/29	Elon		Н	W	96-52
1/2	@Memphis		Α	W	90-73
1/5	@Auburn*		Α	W	83-77
1/8	Mississippi St. <sup>3</sup>	nr/22	Н	W	75-64
1/13	@LSU*		Α	L	75-69
1/16	South Carolina'		Н	L	62-60
1/19	Ole Miss*		Н	L	70-64
1/23	@Georgia*	nr/15	Α	L	81-67

Ì	1/26	Florida*	nr/5	Н	W 9	4-92 (OT)
	1/30	@Alabama*	nr/7	Α	L	109-94
	2/2	Auburn*		Н	W	62-60
	2/9	@Ole Miss*		Α	L	79-67
	2/13	@Tennessee*		Α	L	64-53
	2/16	LSU*		Н	L	67-63
	2/20	Alabama*	nr/5	Н	W	67-59
	2/23	@Kentucky*	nr/12	Α	L	71-58
	2/27	@Mississippi S	St.*	Α	L	89-83
	3/2	Vanderbilt*#		Н	W	81-67
		SEC Tour	nament — I	Atlanta, (	Ga.	
	3/7	Tennessee#		N	L	68-61

\*Southeastern Conference games

#Mike Anderson went 1-1 as interim head coach

Lineup	(most starts)			
Name		Pts.	Rebs.	Assts.
6-1	Sr. G Brandon Dean	12.2	2.9	
6-2	Sr. G Jannero Pargo	16.6	2.4	3.3
6-4	Sr. G Teddy Gipson	7.6	1.8	
6-5	Fr. G J.J. Sullinger	9.4	3.0	
6-8	Jr. F Dionisio Gomez	5.1	5.0	
(6-9 Jr	F Larry Satchell, 2.8 ppg,	2.8 rpg, tie	d for fift	h with
12 star	rts)			

### 2002-03 9-19, 4-12 (T5th West) Coach: Stan Heath

Date	Opponent l	JA/Opp Rank	Site	W/L	Score
11/22	Jackson St.		Н	W	81-44
11/26	@Oral Roberts		Α	L	76-64
11/30	Tulsa	nr/22	Н	L	61-60
12/3	Troy St.		Н	L	74-66
12/7	Illinois @ NLR	nr/25	N	L	62-58
12/10	Louisiana Tech		Н	W	72-60
12/18	Sam Houston S	St.	Н	W	78-67
12/21	Southwest Tex	as St.	Н	W	70-60
12/28	Centenary		Н	W	75-51
12/30	@Oklahoma St		Α	L	71-45
1/2	Memphis		Н	L	72-67
1/8	@Alabama*	nr/4	Α	L	61-51
1/11	Auburn*		Н	L	52-37
1/18	Georgia*	nr/20	Н	L	81-64
1/22	LSU*		Н	W	73-65
1/25	@Ole Miss		Α	L	73-54
2/1	@Florida*	nr/4	Α	L	77-66
2/5	Alabama*	nr/22	Н	W	81-70
2/8	@Mississippi S	St. nr/23	Α	L	84-54
2/12	Tennessee*		Н	L	70-62
2/15	@South Carolin	na*	Α	L	72-65
2/19	Kentucky*	nr/2	Н	L	66-50
2/22	@LSU*		Α	L	75-56
2/26	@Vanderbilt*		Α	W	60-50
3/1	Mississippi St.	* nr/20	Н	W	53-51
3/5	@Auburn*		Α	L	69-54
3/8	Ole Miss*		Н	L	64-54

\*Southeastern Conference games


3/13 LSU

Lineup (most starts)				
Name		Pts.	Rebs.	Assts.
6-1	Fr. G Eric Ferguson	10.9	3.1	3.3
6-4	Fr. G/F Jonathon Modica	11.5	4.5	
6-8	Sr. F Carl Baker	3.3	4.1	
6-7	Sr. F Alonzo Lane	4.0	2.9	
6-8	Sr. F Dionisio Gomez	8.3	6.6	

85-56

Legend
AP - Associated Press
KC - Kansas City, Mo.
LR - Little Rock, Ark.
M - Memphis, Tenn.
NLR - North Little Rock, Ark.
NR - not ranked
PB - Pine Bluff, Ark.
UPI - United Press International (poll discontinued following
the 1996 season)
Note: Rankings reflected are from the Associated Press.





MEDIA INFORMATION 176

**UA DIRECTORY 178** 

UA QUICK FACTS 179

**ARSN 180** 

PRIMARY UA MEDIA OUTLETS 181

NORTHWEST ARKANSAS DIRECTORY 182

FAYETTEVILLE, ARK., INFORMATION 183







# **Media Information**

The University of Arkansas Men's Sports Information Office appreciates your interest in Razorback basketball and strives to assist you in your coverage. Our office is located on the top floor of the Broyles Athletic Center, which is just north of Donald W. Reynolds Razorback Stadium. A list of our staff members, our address, telephone and fax numbers follows:

### Mailing address:

UA Men's Sports Information P.O. Box 7777 Fayetteville, AR 72702-7777

Office: 479-575-2751 Fax: 479-575-7481 Press Row: 479-575-6622 Ticket Office: 479-575-5151 or

### Overnight Address:

UA Men's Sports Information Broyles Athletic Center Maple and Razorback Roads Fayetteville, AR 72701



Kevin Trainor Assistant Athletic Director/Sports Information



Robby Edwards Associate SID (basketball contact)



**Bob Grant**Assistant SID/Printing
Coordinator



Stephanie Wetzel Assistant SID



Mary Lynn Gibson Secretary



Meredith Adams Student Assistant



Adam Fite Student Assistant



Noelle Floyd Graduate Student Assistant



Jordan Owens Student Assistant



Chad Stanley Student Assistant



Julie Wray
Student Assistant



### **Game Credentials**

will try to accommodate special needs.

All requests for media and/or photo credentials must be made on letterhead by sports editors or sports directors of accredited media outlets only. Requests should be made as early as possible and no later than two days prior to the game. Requests should be mailed or faxed (479-575-7481) to Robby Edwards at the address listed at the beginning of this section.

The following policies have been prepared in consideration of your needs, as well as the needs of our student-athletes, coaches and staff, in hopes of creating a positive working environment for us all. As always, we welcome your suggestions and

Credentials will be granted to working media only and granted on a game-by-game basis. No multi-game or full season credentials will be issued. Media and photo credentials will be issued according to the following priority:

- 1. Daily newspapers for production the following day
- 2. Sports editors only of other Arkansas daily newspapers
- 3. Originating broadcast of the visiting team
- 4. Accredited photographers (same priority as writers)
- School publications (home and visiting campus publications are limited to a total of two media and two photo passes)
- 6. Accredited television sports directors and photographers
- 7. Approved special coverage
- 8. Professional scouts (one per team and limited to the first six requests)

Space limitations prevent accommodation of weekly media representatives and non-broadcasting radio personnel.

Also due to a lack of space, credentials will not be issued to web sites. The only possible exception is one credential may be issued to the official web site of the opposing team and/or the web site directly affiliated with the television network granted live broadcast rights for the game, space permitting.

Only fully accredited personnel directly involved in the coverage of the game will be admitted. Credentials are non-transferable. The Sports Information Office reserves the right to revoke any credential: (1) used by an individual other than the one to whom it was granted; (2) any individual who refused to comply with press row and/or photographic guidelines; (3) any individual who is not an accredited member of the media; and (4) any individual under the age of 16.

The Sports Information Office reserves the right to issue or deny any credential request. No credentials will be mailed. All credentials are left at media will call.

### **Southeastern Conference Internet Policy and Guidelines**

By acceptance of a credential, the holder agrees to the following conditions for any and all basketball games hosted by the SEC and its member institutions:

- 1. The SEC and its member institutions grant a media organization a limited license to use certain gathered information on the media organization's own Internet or on-line site beginning at the start of an athletic event and up to the conclusion of such event, all subject to the following limitations and conditions:
  - **A.** No more than 10 still photographs may be used for news coverage of the game and other editorial purposes. Such still photographs must be used on a time-delayed basis, that is at least five minutes after the photographed happening of the event depicted by the still photo.





- **B.** It is agreed that video tape is NOT to be used on an Internet or on-line site (except that video tape may be shown as part of a single, non-archived, on-line "simulcast" of a television station's regularly-scheduled news program.
- C. While a game is in progress, the use of textual statistical information is time-delayed and limited in amount (e.g., updates pertaining to score {detail only given in halftime updates}, injuries and national, conference or institutional record-breaking performances, a condensed halftime story) so that an organization's Internet or on-line game coverage does not undercut the authorized and rights-paying fee organization's right to play-by-play accounts of the game and/or exclusivity as to such rights.
- 2. Any proposed media use on an Internet or on-line site of the game information that is more detailed and/or more than described above will require separate written authorization by the SEC and/or its member institutions. However, such written authorization will not permit the use of game information in entertainment contexts and will not authorize game coverage that, due to immediacy or detail, constitutes a play-by-play account of the game.
- 3. Should any of these conditions be breached, the SEC and/or its member institutions will issue a written warning for the first violation. If this violation occurs during the last game of the institutions' regularly-scheduled season, the media organization may not be credentialed for the SEC Tournament. A second violation of this policy will result in the revocation of credentials to cover future basketball games hosted by the SEC and/or its member institutions.

### Media Will Call

Located on the south side of Bud Walton Arena, just right of the main ticket window. All passes are left at media will call - no credentials are mailed.

### **Gameday Parking**

A limited number of spaces are available in the lots south of Bud Walton Arena, located at the corner of Sixth Street and Razorback Road. All requests should be made to Associate SID Robby Edwards.

### **Media Work Room**

BWA's work room is one of the most spacious and well-equipped in the nation. It is located on the arena floor level, next to and adjoining the interview room. Weekly press briefings and Stan Heath's post-game press conferences are held in the interview room. Media members are encouraged to work from and file from the work room rather than press row. A minimum of 12 telephones are available in the work room.

### **Photographers**

BWA features two photo "wells," which are located to the right of each goal as you are facing the court. Tripods are not allowed on the floor at any time during play. Photographers are not allowed to shoot from either sideline due to space limitations. Anyone wishing to hang strobe lights must first receive permission from the UA Sports Information Office. Sports information reserves the right to limit the number of strobe units used.

### **Radio Broadcasts**

Visiting teams may utilize the four courtesy phone lines available in BWA. ISDN is available. Broadcasters needing more than four lines should contact the UA Sports Information Office. No banners are allowed to hang in front of any broadcast position.

### **Media Services**

The University of Arkansas has one of the top statistical crews in college basketball. Our crew has worked NCAA Tournament regional championships and conference tournaments. Media will be provided play-by-play, halftime and final box scores, and shot charts for each half, in addition to coach and player quotes following the game.

### **Interview Policy**

Arkansas players are available for interviews only on days of Stan Heath's press briefings, which are generally two days prior to each game, and following each game in Arkansas' locker room. Following all home games, after the 10-minute coolingoff period, Heath sits in on Arkansas' postgame radio show and then proceeds to the media room.

### Stan Heath's Weekly Teleconferences

Each Monday and Thursday from Jan. 5 through March 8. The SEC teleconference features each league head coach for seven minutes on a broadcast quality hookup. The teleconference runs from 10 a.m. to 11:38 a.m. (central). Stan Heath's time slot is from 10:49 to 10:56. Media members can get the teleconference access numbers from either the SEC Media Relations Office (205-458-3010) or the UA Sports Information Office.

### **Razorback Satellite Services**

At press time, no details were available on the uplink of highlights and interviews. The UA Sports Information Office will attempt to schedule highlight feeds following all non-televised games and possibly interviews once a week during the conference portion of the schedule. For details, contact the Sports Information Office.

### Hogwired.com

The latest information on all Razorback men's athletics is just a click away on the web at Hogwired.com - the official web site of UA men's athletics. Game notes, quotes from Stan Heath's press conferences and game stories are a few of the items included. The site also offers biographical information on UA coaches and student-athletes, statistics and schedules. Fans can also access radio broadcasts of UA football, basketball and baseball games via links provided on Hogwired.com.

### Media TeamLink (www.mediateamlink.com)

The UA Men's Sports Information Office provides members of the media a 24-hour-a-day document retrieval system known as Media TeamLink.

Releases, game notes, box scores and other information may be obtained in PDF (portable document format) at www.mediateamlink.com. This service is restricted to media members only and must be accessed with a user name and passcode obtained following the first visit to the site. A unique feature allows users to subscribe to specific documents and have them automatically e-mailed each time they are updated. The Adobe Reader is required to view the documents and can be downloaded free of charge at www.adobe.com.





# BUD

# **UA Athletic Department Directory**

(Area Code – 479) UA Switchboard – 575-2000

ADMINISTRATION	OFFICE
Frank Broyles, Athletic Director	E7E 27EE
Derrick Gragg, Senior Associate AD/Director of Complian	
<b>Bill Gray</b> , Executive Associate AD/Game Management	575-2666
Tom Dorre, Associate AD	575-3755
Jerry Pufall, Associate AD/Facilities	
	373-4034
Paul Kirkpatrick, Assistant AD/Director of Student	
Life/Academic Support	575-5705
Matt Shanklin, Assistant AD/	
Director of Marketing/Licensing	575-7404
<b>Kevin Trainor</b> , Assistant AD/Sports Information Director	E7E 97E1
Howard Brill, Faculty Athletics Representative	
Bart Byrd, Academic Counselor	575-5654
Tim Cheney, Equipment Manager	
Andy Commer, Video Coordinator	
<b>Robby Edwards</b> , Associate Sports Information Director.	
Candy Erbe, Career Development Director	
<b>Bob Grant</b> , Assistant Sports Information Director	575-2751
Rodger Hunter, Student Life Coordinator	575-4056
Justin Maland, Facility Operations Manager	
Jean Nail, Spirit Coordinator	
<b>Donita Ritchie</b> , Associate for Administration	
Felecia Saine, Academic Coordinator	575-4047
Mark Scobey, Ticket Manager/Customer Relations	575-5152
Kerry Shepard, Guest Services Director	
Rob Taylor, Academic Counselor	
Fred Vorsanger, Walton Arena Manager	
Stephanie Wetzel, Assistant Sports Information Directo	r 575-2751
FOOTBALL STAFF	OFFICE
Houston Nutt, Head Coach	
<b>Bobby Allen</b> , Cornerbacks/Free Safeties	
Clifton Ealy, Tight Ends	575-3704
Mike Markuson, Offensive Line/Running Game Coordina	tor 575-3801
Danny Nutt, Running Backs	
Tracy Rocker, Defensive Line	
James Shibest, Wide Receivers/Specialists	575-4006
Chris Vaughn, Outside Linebackers/Strong Safeties/	
Recruiting Coordinator	575-4309
<b>Roy Wittke</b> , Quarterbacks/Passing Game Coordinator	575-5837
Dave Wommack, Defensive Coordinator/	070 0007
	F7F 40F7
Inside Linebackers	
Louis Campbell, Director of Football Operations	575-5551
TRAINING STAFF	OFFICE
<b>Dean Weber</b> , Director of Athletic Training	575-3756
<b>Dave England</b> , Head Trainer for Basketball & Baseball	575-3756
	575-3756 575-4018
Dave England, Head Trainer for Basketball & Baseball Eric Linson, Assistant Trainer	575-3756 575-4018
Dave England, Head Trainer for Basketball & Baseball Eric Linson, Assistant Trainer	575-3756 575-4018 575-6395
Dave England, Head Trainer for Basketball & Baseball Eric Linson, Assistant Trainer	575-3756 575-4018 575-6395
Dave England, Head Trainer for Basketball & Baseball Eric Linson, Assistant Trainer STRENGTH AND CONDITIONING STAFF Don Decker, Strength & Conditioning Coach	575-3756 575-4018 575-6395 <b>OFFICE</b> 575-3123
Dave England, Head Trainer for Basketball & Baseball Eric Linson, Assistant Trainer STRENGTH AND CONDITIONING STAFF Don Decker, Strength & Conditioning Coach Brent Lale, Assistant Strength & Conditioning Coach	575-3756 575-4018 575-6395 <b>OFFICE</b> 575-3123 575-3650
Dave England, Head Trainer for Basketball & Baseball Eric Linson, Assistant Trainer STRENGTH AND CONDITIONING STAFF Don Decker, Strength & Conditioning Coach	575-3756 575-4018 575-6395 <b>OFFICE</b> 575-3123 575-3650

BASEBALL STAFF	OFFICE
Dave Van Horn, Head Coach	
Matt Deggs, Assistant Coach	
Dave Jorn, Assistant Coach	
Tom Pagnozzi, Volunteer Assistant Coach.	
BASKETBALL STAFF	
Stan Heath, Head Coach	OFFICE E7E 4EEE
Rob Flaska, Assistant Coach	
Oronde Taliaferro, Assistant Coach	
Ronny Thompson, Assistant Coach	
Darren Sorenson, Director of Basketball	
Terry Mercer, Office Manager	
Amanda Creamer, Assistant Office Man	
GOLF STAFF	OFFICE
Mike Ketcham, Head Coach	VV-
Grant Oswalt, Assistant Coach	
diano oswate, Assistant obden	
TENNIS STAFF	OFFICE
Robert Cox, Head Coach	
Darin Phelan, Assistant Coach	575-4949
TRACK & FIELD/	
CROSS COUNTRY STAFF	OFFICE
John McDonnell, Head Coach	
Dick Booth, Assistant Coach	575-4948
Lance Brauman, Assistant Coach	
<b>Danny Green</b> , Administrative Assistant	575-2757
BUD WALTON ARENA NUMBER	RS
Press Row	575-6622
Arena Manager	575-8618
SOUTHEASTERN CONFERENCE	E OFFICE
Media Relations Office	
Media Relations Fax	
WEB SITES	
Arkansas	www.Hoowired.com
SEC	
Notes IIA has congrete man and warmer's description	rtmonto thorofore columba
<b>Note:</b> UA has separate men and women's departmen's staff is represented in this publication.	runents, therefore only the



# RAZORBACK QUICK FACTS

### **UNIVERSITY OF ARKANSAS INFORMATION**

Location: Fayetteville, Ark. Enrollment: 16,449 Founded: 1871

Colors: Cardinal (PMS 200) and White

Nickname: Razorbacks

Conference: Southeastern (Western Division)
Arena (Capacity): Bud Walton Arena (19,200)

### **UA ADMINISTRATION**

**UA Chancellor:** Dr. John A. White (Arkansas, 1961) **System President:** Dr. B. Alan Sugg (Arkansas, 1960) **Athletic Director:** Frank Broyles (Georgia Tech, 1961) **Faculty Representative:** Howard Brill (Duke, 1965)

### **UA BASKETBALL STAFF**

Head Coach: Stan Heath (Eastern Michigan, 1988)
Career Record: 39-25 (.609), 2 years
Record at Arkansas: 9-19 (.321), 1 year
NCAA Tournament Record: 3-1 (.750)
Assistant Coach: Rob Flaska (Michigan Tech, 1982)
Assistant Coach: Oronde Taliaferro (Wayne State, 1994)
Assistant Coach: Ronny Thompson (Georgetown, 1992)
Director of Basketball Operations: Darren Sorenson

(Mount Senario College, 1995)

**Head Trainer:** Dave England

Strength & Conditioning Coach/Basketball: Kelly Lambert

Academic Coordinator: Felecia Saine
Office Manager: Terry Mercer
Basketball Office Phone: 479-575-6389
Basketball Office Fax: 479-575-6525

### **UA MEDIA INFORMATION**

Associate SID/Basketball: Robby Edwards (Southern Miss., 1986)

Edward's E-mail: robbye@uark.edu Office Phone: 479-575-2751 Office Fax: 479-575-7481

Office Address: Sports Information

University of Arkansas Broyles Athletic Center P.O. Box 7777 Fayetteville, AR 72702

Athletic Web Site: www.hogwired.com

Assistant AD/Sports Information Director: Kevin Trainor

(Arkansas, 1994)

Assistant SID: Bob Grant (Auburn, 1998)
Assistant SID: Stephanie Wetzel
Secretary: Mary Lynn Gibson

**Bud Walton Arena Press Row: 479-575-6622** 

**Arkansas Ticket Office:** 479-575-5151; 800-982-H0GS (4647)

### **2002-03 REVIEW**

Record: 9-19

SEC Record (Finish): 4-12 (T5th, West) SEC Tournament Record: 0-1

NCAA Tournament: NA

Final Associated Press Ranking: NA Final ESPN/*USA Today* Ranking: NA Highest Ranking During Year: NA

### 2003-04 PREVIEW Starters Returning: 2

So. PG Eric Ferguson (10.9 ppg, 3.1 rpg, 3.3 apg) So. G/F Jonathon Modica (11.5 ppg, 4.5 rpg)

### Starters Lost: 3

Sr. F Dionisio Gomez (8.3 ppg, 6.6 rpg) Sr. F Alonzo Lane (4.0 ppg, 2.9 rpg) Sr. F Carl Baker (3.3 ppg, 4.1 rpg)

### Other Returning Lettermen: 6

So. G Kendrick Davis (10.3 ppg, 2.0 rpg, 1.4 apg) Jr. F Michael Jones (5.3 ppg, 2.5 rpg)

So. F Rashard Sullivan (2.4 ppg, 3.2 rpg) So. F Wen Mukubu (2.3 ppg, 2.0 rpg)

Sr. G Jamar Blackmon (0.7 ppg, 0.4 rpg, 0.3 apg)

Sr. G Charles Tatum (3.4 ppg, 0.4 rpg)\*

### Other Lettermen Lost: 3

Sr. F Larry Satchell (3.2 ppg, 3.8 rpg, 1.2 bpg) Sr. G/F Blake Eddins (1.3 ppg, 1.2 rpg) Sr. G Brandan Hudspeth (0.0 ppg, 1.0 rpg)

### Newcomers: 5

Fr. G Ronnie Brewer (6-7, 190)
Fr. G Preston Cranford (6-6, 200)
Fr. G/F Olu Famutimi (6-5, 207)
Fr. F Vincent Hunter (6-10, 195)
Sr. F/C Billy Pharis (6-8, 230)\*\*

\* Tatum's statistics from 2002 season. He was a medical redshirt in 2003.

\*\* Pharis is a transfer from SMU who sat out the 2003 season but practiced with the team.

### **UA ALL-TIME RECORDS**

**Overall:** 1,377-742 (.650), 80 years

**Overall Conference:** 694-409 (.629), 80 years

Overall Conference Championships: 24 (2 SEC, 22 Southwest Conference)

Southeastern Conference Record: 113-79 (.589), 12 years SEC Overall Championships: 2 (1992, 1994)

**SEC Divisional Championships:** 4 (1992, 1993, 1994, 1995)

Southwest Conference: 581-330 (.638), 68 years

**SWC Championships:** 22 (1926, 1927, 1928, 1929, 1930, 1935, 1936, 1938, 1941, 1942, 1944, 1949, 1950, 1958, 1977, 1978, 1979, 1981, 1982, 1989, 1990, 1991)

**Overall Conference Tournament:** 37-21 (.638)

Overall Conference Tournament Championships: 7 (1 SEC, 6

SWC)

SEC Tournament: 14-11 (.560)

**SEC Tournament Championships:** 1 (2000)

SWC Tournament: 23-10 (.697)

**SWC Tournament Championships:** 6 (1977, 1979, 1982, 1989, 1990, 1991)

NCAA Tournament Bids: 27\*

NCAA Tournament Record: 39-26 (.600) National Championships: 1 (1994) National Runner-up Finishes: 1 (1995)

NCAA Final Fours: 6 (1941, 1945, 1978, 1990, 1994, 1995)

NCAA Regional Finals (Elite Eight): 9 (1941, 1945, 1949, 1978,

1979, 1990, 1991, 1994, 1995)

NCAA Regional Semifinals (Sweet 16): 14 (1941, 1945, 1949, 1958,

1978, 1979, 1981, 1983, 1990, 1991, 1993, 1994, 1995, 1996)

\* UA also received a bid in 1944 but was unable to participate due to a car accident. Total number of NCAA Tournament appearances is 26.

**NIT Appearances:** 5 (2 postseason, 3 preseason)

NIT Record: 9-6

NIT Final Fours: 2 (1 postseason, 1 preseason)

### **UA HONORS**

All-America Selections: 26 (12 different players)

Overall All-Conference (first-team selections): 92

All-SEC (first team): 8 (five different players)
All-SWC (first team): 84 (55 different players)
All-Conference Tournament Selections: 34
All-SEC Tournament: 9 (7 different players)
All-SWC Tournament: 25 (15 different players)

**2002** Home Attendance Average (national rank): 14,790

(14th)

**Bud Walton Arena Record (1994-2003):** 132-30 (.815) **Barnhill Arena Record (1958-93):** 304-94 (.764)

**Consecutive Home Sellouts (tickets sold):** 334 (last non-sellout, Dec. 4, 1976, when UA beat Southern Colorado, 91-43, in front of a crowd only 100

short of Barnhill Arena's then-capacity of 6,200)





# 94 04

### ARKANSAS RAZORBACK SPORTS NETWORK

he Arkansas Razorback Sports Network, a division of Little Rock-based KATV Channel 7, is in its 10th year of producing and delivering



every moment of Razorback basketball to thousands of Hog fans worldwide.

ARSN, as the exclusive provider of all Razorback sports programming, produces and distributes all football, baseball and men's basketball radio broadcasts, and televises at least six live basketball games each season. Each weekday during the football and basketball seasons, Hog fans can get all the latest news on the Razorbacks by listening to the daily "Razorback Report" on any of the ARSN affiliate stations.

In addition to radio, ARSN produces all pay-per-view events of the university and coordinates special projects, such as home video production and marketing.

### GETTING THE HOGS ON THE AIR



### **Mike Nail** Play-by-Play Announcer

**Mike Nail**, who is in his 23rd year as the radio "Voice of the Razorbacks" broadcast his 700th Arkansas game last year. Nail's postseason experience includes one national championship, two trips to the Final Four, 15 NCAA tournaments, two NIT appearances and eight conference championships, is the sports director at KPOM/KFAA in Fayetteville. Nail is shown with **Joe Kleine** (left), who is in his fourth year as the analyst following a 15-year NBA career. Kleine, a 1985 UA graduate, was the sixth overall draft pick by the Sacramento Kings in 1985 and won an NBA championship with the Chicago Bulls in 1998. **James Dokes**, ARSN's director of field operations, is on the right.



### Paul Eells Television Play-by-Play Announcer

Eells serves as the "Voice of the Razorbacks" for football radio and basketball television. He is also the sports director for KATV-TV in Little Rock. This year marks his 26th season calling the Hogs' action. He has been named Arkansas Sportscaster of the Year nine times.



### Jimmy Dykes Television Analyst

Dykes is in his 10th year on the ARSN television broadcast team. He serves as a college basketball analyst for ESPN, ABC and Raycom Sports. A 1985 graduate of Arkansas, he was a three-year letterman at UA and a member of two Southwest Conference championship teams.

### **Contacting ARSN**

Arkansas Razorback Sports Network P.O. Box 77

Little Rock, AR 72203 Phone: 501-324-7562 or

800-324-7479 Fax: 501-324-7509 Director of Sales & Marketing: Mark Rose

Mark Rose
Sales Manager:

Todd Curtis

**Director of Affiliate Relations:** Tiffany Yarbrough

Director of Field Operations: James Dokes

Director of Studio Operations: Neal Tate

### 2003-04 ARSN BASKETBALL NETWORK

Barling	KOLX-FM	94.5
Batesville/Mt.View	KWOZ-FM	103.3
Bentonville	KFAY-FM	98.3
Blytheville	KHLS-FM	96.3
Cabot	KARN-FM	102.5
Camden	KAMD-FM	97.1
Clarksville	KXIO-FM	106.9
Crossett	KAGH-AM/FM	800/104.9
Dardanelle	KCAB-AM	980
DeQueen	KDQN-FM	92.1
El Dorado	KAGL-FM	93.3
Farmington/Fayetteville	KFAY-AM	1030
Fayetteville	KEZA-FM	107.9
Forrest City/Marianna	KBFC-FM	93.5
Fort Smith	KFPW-AM	1230
Fort Smith/Van Buren	KHGG-AM/KRBK-FM	1580/104.7
Harrison	KHOZ-AM/FM	900/102.9
Helena	KFFA-AM/FM	1360/103.1
Hope	KHPA-FM	104.9
Hot Springs	KXOW-AM/KLAZ-FM	1420/105.9
Humnoke	KKRN-FM	101.7
Jonesboro	KBTM-AM	1230
Little Rock	KABZ-FM	103.7
Little Rock	KARN-AM	920
Magnolia	KVMA-AM/FM	630/107.9
Magnolia	KZHE-FM	100.5
Mena	KENA-FM	102.1
Mena	KTTG-FM	96.3
Monticello/Dermott/Lake Village	KHBM-FM	93.7
Morrilton	KVOM-FM	101.7
Mountain Home	KPFM-FM	105.5
Murfreesboro/Nashville, Tenn.	KMTB-FM	99.5
Newport	KOKR-FM	96.7
Ozark	KDYN-AM/FM	1540/96.7
Paragould	KDRS-FM	107.1
Pine Bluff	KOTN-AM/KPBQ-FM	1490/101.3
Pocahontas	KPOC-AM/FM	1420/103.9
Russellville	KARV-AM/FM	610/101.3
Russellville	KCJC-FM	102.3
Salem	KSAR-FM	92.3
Searcy/Pangburn	KSMD-FM	99.1
Stuttgart	KWAK-AM/FM	1240/105.5
Texarkana, Ark./Texas	KFYX-FM	107.1
Tulsa, Okla.	KCFO-AM	970
Warren	KWRF-AM/FM	860/105.5
Wynne	KWYN-AM/FM	1400/92.5
Yellville/Mountain Home	KCTT-FM	101.7

### 2003-04 ARSN TV Schedule

Nov. 21	Nicholls State	Fayetteville, Ark.	7:05 p.m.
Dec. 6	Illinois	Chicago, III.	11:05 a.m.
Dec. 9	Southeast Missouri St.	Fayetteville, Ark.	7:05 p.m.
Dec. 17	Louisiana Tech	Fayetteville, Ark.	7:05 p.m.
Dec. 20	Oklahoma St.	Fayetteville, Ark.	4:05 p.m.
Dec. 30	Tulsa	Tulsa, Okla.	7:05 p.m.
Jan. 3	North Texas	Fayetteville, Ark.	12:30 p.m.

### 2003-04 Basketball Television Network

KATV (Ch. 7) Little Rock, Ark.
KAIT (Ch. 8) Jonesboro, Ark.
KPBI (Fox 46) Ft. Smith/Fayetteville, Ark.



# **Primary Media Outlets**

### **Northwest Arkansas**

### **Northwest Arkansas Times**

P.O. Box 1607 Fayetteville, AR 72702-1607 479-571-6419 FAX 479-442-1714 Terry Wood - sports editor Dudley Dawson

### Arkansas Democrat-Gazette Northwest Arkansas Bureau

P.O. Box 5105 Springdale, AR 72765 479-927-5269 or 888-223-9846 FAX 479-927-5284

### **Bob Holt - Basketball Beat**

629 E. Lafayette Fayetteville, AR 72701 479-582-2412 FAX 479-528-2412

### Scott Cain - Football Beat

3291 Silver Bell Trace Springdale, AR 72762 479-927-5269 FAX 501-927-5284

# The Morning News of Northwest Arkansas

P.O. Box 7 Springdale, AR 72765 479-751-6200 FAX 479-872-5055 Dana Caldwell – sports editor Jerry Reed – asst. sports editor Izzy Gould - beat

### **Nate Allen Sports Services**

Nate Allen P.O. Box 3105 Fayetteville, AR 72702 479-442-5536

### KFSM-TV (CBS)

4201 N. Shiloh Drive, Ste 169 Fayetteville, AR 72703 479-521-1378 FAX 479-521-6579 Mike Irwin – sports director Eric Sullivan – anchor

### KHOG-TV (ABC)

15 N. Church Street Fayetteville, AR 72701 479-521-1010 FAX 479-521-1430 Aaron Peters – sports director Derek Burleson, Rusty Jackson

### **KPOM/KFAA (NBC)**

15 S. Block Fayetteville, AR 72701 479-442-0051 FAX 479-571-8900 Mike Nail – sports director Matt Turner, Mitch Lilly

# Hawgs Illustrated (Specialty Publication)

17-1/2 E. Center, Ste 211 Fayetteville, AR 72702 479-582-2332 FAX 479-587-9219 Clay Henry – editor

# Arkansas Traveler (University)

119 Kimpel Hall Fayetteville, AR 72701 479-575-3406 FAX 479-575-3306

### **Southwest Times Record**

P.O. Box 1359
Fort Smith, AR 72902
479-785-7753
FAX 479-784-0413
Chip Souza – sports editor
Grant Tolley
Scott Faldon

### KFSM-TV (CBS)

P.O. BOX 369 Fort Smith, AR 72901 479-783-1191 FAX 479-783-3295

### KHBS-TV (ABC)

2415 N. Albert Pike Fort Smith, AR 72904 479-783-8133 FAX 479-783-0550

### **UATV-TV** (University)

University of Arkansas 116 Kimpel Hall Fayetteville, AR 72701 479-575-3601 FAX 479-575-4314 Larry Foley – faculty manager

### **Central Arkansas**

### **Arkansas Democrat-Gazette**

P.O. Box 2221 Little Rock, AR 72203 501-378-3411 FAX 501-375-4521 Wally Hall – sports editor/columnist

### **Arkansas News Bureau**

401 S. Victory Little Rock, AR 72201 501-374-0699 FAX 501-374-0860 Harry King

### **Associated Press**

AL

Suite 100, Benton Bldg. 10802 Executive Center Drive Little Rock, AR 72211 800-715-7291 / 501-225-3668 FAX 501-225-3249 Doug Pils

### KATV-TV (ABC)

P.O. Box 77 Little Rock, AR 72203 800-756-7267 501-324-7544 FAX 501-324-7852 Paul Eells – sports director Steve Sullivan

### KARK-TV (NBC)

1401 W. Capitol #104 Little Rock, AR 72201 501-340-4528 FAX 501-375-1961 Mark Rushing – sports director Joe Pequeno, Jake Hatley

### KTHV-TV (CBS)

P.O. Box 269 Little Rock, AR 72203 501-244-4572 501-244-4561 FAX 501-376-1645 Craig O'Neill – sports director Chris Shaw, Wes Moore

### **Arkansas Razorback**

Sports Network P.O. Box 77 Little Rock, AR 72203 501-324-7562 FAX 501-324-7509 Todd Curtis, Tiffany Yarbrough

### **Pine Bluff Commercial**

P.O. Box 6469 Pine Bluff, AR 71611 870-534-3400 FAX 870-534-0113 Tim Munn – sports editor

### Tulsa Oklahoma

### **Tulsa World**

P.O. Box 1770 Tulsa, OK 74102 918-581-8355 FAX 918-581-8352 John Klein – sports editor

### **KJRH-TV (NBC)**

P.O. Box 2 Tulsa, OK 74101 918-742-6397 FAX 918-748-1566 Al Jerkins – sports director Jason Shackelford

### KOTV-TV (CBS)

P.O. Box 6 Tulsa, OK 74101 918-582-6666 FAX 918-732-6185 John Holcomb – sports director Mike Wolfe, Dari Nowkhah

### KTUL-TV (ABC)

P.O. Box 8 Tulsa, OK 74101 918-445-9363 FAX 918-445-9359 Mike Ziegenhorn Dave Harrington, Ruben Diaz

### **Memphis Tennessee**

### The Commercial Appeal

495 Union Ave. Memphis, TN 38103 901-529-2360 FAX 901-529-2362 Gary Robinson – exec. sports editor Geoff Calkins – columnist Zack McMillin, Ron Higgins – SEC beat

### WMC-TV (NBC)

1960 Union Ave. Memphis, TN 38103 901-726-0408 FAX 901-278-7633 Jarvis Greer – sports director Nick Paranjape, Dave Cera, Carrie Anderson

### WHBQ-TV (FOX)

485 S. Highland Memphis, TN 38111 901-320-1340 FAX 901-320-1366 David Lee – sports director Matt Stark, Kevin Barbee

# WPTY-TV (ABC) / WLMT (UPN-30)

2701 Union Extended Memphis, TN 38112 901-321-7617 FAX 901-452-1820 Greg Gaston – sports director Derek Venckus, Jessica Taff, Erik Ashel

### WREG-TV (CBS)

803 Channel 3 Drive Memphis, TN 38103 901-543-2117 FAX 901-543-2167 George Lapides, Glenn Carver, Mike Ceide, Tara Pachmayer





# BUD

# **Northwest Arkansas Directory**

(For more information, visit the following web sites: www.fayettevilletourism.com, www.springdale.com and www.rogerslowell.com)

### HOTELS/MOTELS

### **Fayetteville**

Best Western Windsor Suites 1122 S. Futrall

479-587-1400 800-528-1234

**Chief Motel** 1818 N. College

479-442-7326 Clarion

1255 S. Shiloh 479-521-1166 800-223-7275

**Country Inn & Suites** 1234 Steamboat Dr. 479-571-5177 800-456-4000

**Days Inn** 2402 N. College 479-443-4323 800-329-7466

**Fairfield Inn** 720 Milsap 479-587-8600 800-338-2800

MEDIA INFORMATION // NWA DIRECTORY

Hampton Inn 735 S. Shiloh 479-587-8300 800-HAMPTON

**Hi-Way Inn Motel** 1140 N. College 479-442-9916

**Holiday Inn Express** 1251 N. Shiloh 479-444-6006

800-HOLIDAY

Motel 6

2980 N. College 479-443-4351

Quality Inn 523 S. Shiloh 479-444-9800 800-4CHOICE

**Radisson Hotel** 70 N. East 479-442-5555 800-333-3333

**Ramada Inn** 3901 N. College 479-443-3431

479-443-3431 888-443-4866

**Red Roof Inn** 1000 Futrell 479-442-3041

**Regency 7**675 S. Shiloh
479-575-0777
800-437-PARK

Sleep Inn 728 Milsap

479-587-8700 800-221-2222

**Stay Inn Style** 117 W. Rock 479-582-3590

**Super 8** 1075 S. Shiloh 479-521-8866 800-800-8000

**Twin Arch Motel** 521 N. College 479-521-9452

### **Springdale**

**Baymont Inn** 1300 S. 48th St. 479-751-2626

**Best Western Heritage** 1394 W. Sunset Ave. 479-751-3100

**Comfort Inn** 4540 W. Sunset Ave. 479-751-6700

**Double Tree** 4677 W. Sunset Ave. 479-751-7200

**Executive Inn** 2005 S. Thompson St. 479-756-6101

**Hampton Inn & Suites** 1700 S. 48th St. 479-756-3500

Hartland Lodge 1042 48th Place 479-756-0040

**Hartland Motel** 3500 W. Sunset Ave. 479-756-8300

Holiday Inn of NW Ark 1500 S. 48th St. 479-751-8300

Inn At The Mill 3910 Great House Springs Rd. (Johnson) 479-443-1800

**Magnolia Gardens** 500 N. Main St. 479-756-5744

Motel 8 1206 S. Thompson St.

479-751-9221 Residence Inn by

**Marriott** 1740 S. 48th St. 479-872-9100

**Scottish Inns** 1219 S. Thompson St. 479-751-4874 **Shiloh Inn** 310 S. Shiloh

310 S. Shiloh 479-306-4488

**Springdale Motel** 660 S. Thompson St. 479-751-4878

**Sunrise Inn** 2001 S. Thompson St. 479-756-1900

**The Yellow Rose** 106 Poplar St. 479-750-1225

### Rogers, Bentonville & Surrounding Areas

AmeriSuites Hotel 4610 W. Walnut Rogers 479-633-8555

**Best Western** 2307 SE Walton Blvd. Bentonville 479-273-9727 800-528-1234

### Candlewood Suites Hotel

4601 W. Rozell Rogers 479-636-2783

**Clarion Hotel** 211 SE Walton Blvd. Bentonville 479-464-4600 800-505-6924

**Comfort Inn** 3609 Moberly Lane Bentonville 479-271-9400

Courtyard By Marriott 1001 McClain Rd. Bentonville

Bentonville 479-273-3333 800-321-2211

Days Inn 3408 S. Moberly Lane Bentonville 479-271-7900 Embassy Suites of NW Arkansas

3303 Pinnacle Hills Parkway Rogers 479-254-8400

Fairfield Inn & Suites 4611 Rozell Rogers

479-936-5900 **Hampton Inn** 4501 W. Walnut Rogers

479-986-0500

800-HAMPTON

Hartland Lodge 2931 W. Walnut

Rogers 479-631-6000

**Hilton Garden Inn** 2204 SE Walton Blvd. Bentonville

479-464-7300

Holiday Inn Express 2205 SE Walton Blvd. Bentonville 479-271-2222 800-HOLIDAY

**Rogers Inn** 1919 S. 8th St. Rogers 479-636-5850

Regency 7 3714 West Walnut Rogers 479-631-7000

**Sleep Inn** 215 SE Walton Blvd. Bentonville 479-464-4400

**Springhill Suites** 2304 SE Walton Blvd. Bentonville 479-464-4777

**Super 8 Motel** 915 S. 8th St. Rogers 479-636-9600

**Super 8 Motel** 2301 SE Walton Blvd. Bentonville 479-273-1818

**Vacation Rentals** 430 Town Center Bella Vista 479-855-1111 800-386-4628

### Fayetteville Restaurants

**AQ Chicken House** 1925 N. College 479-443-7555

Acropolis 1618 N. College

479-443-2261 Applebee's

4078 N. College 479-442-8841

Arby's Roast Beef 1263 W. Sixth 571-2056

**Atlanta Bread Co.** 3196 N. College 479-442-2900

Bistro V

300 W. Dickson 479-442-9682

Bordino's

324 W. Dickson 479-527-6795

**Cafe Santa Fe** 1860 N. Crossover 479-582-4200

**Catfish Hole #3** 4127 W. Wedington 479-521-7008

Charlie's Chicken 1542 W. Sixth 479-571-2600

**Chili's** 772 E. Millsap 479-521-9921

Colton's Steak House 642 E. Milsap 479-973-0876

**Denny's** 2589 W. Sixth 479-571-1433

**Dixie Cafe** 3875 N. Shiloh 479-444-6660

**Doe's Eat Place** 316 W. Dickson 479-443-3637

**Elenita's Cafe** 1120 Lindell 479-442-9978

**Herman's Rib House** 2807 N. College 479-442-9671

Hoffbrau Steaks 31 E. Center 479-442-4444

Hog's Breath Eatery 1214 N. Garland 479-443-7783

**Hugo's** 25-1/2 N. Block 479-521-7585

**JD China Restaurant** 1740 W. 6th Street 479-442-5875

**Jose's** 324 W. Dickson 479-521-0194

**Loafin' Joe's** 201 W. Mountain 479-443-9944

Mr. Burger North & Garland 479-521-2680 Mong Dynasty

3101 N. College 479-443-7666

Noodles

3155 N. College 479-443-7100

**Olive Garden** 3616 Mall Ave. 479-443-4438

Ozark Brewing Company 430 W. Dickson 479-521-2739

Ozark Mtn. Smokehouse 215 W. Dickson 479-442-2152

**Panda** 2890 N. College 479-582-3838

**Panera Bread** 3638 N. Front 479-587-1188

Penguin Ed's B&B BBQ 230 S. East 479-521-3663

**Powerhouse Seafood** 112 N. University 479-442-8300

**Quizno's** 1680 N. College 479-442-0515

**Razorback Pizza** 2620 W. 6th Street 479-443-2265

**Red Lobster** 3885 N. Shiloh 479-442-2317

**Ryan's Steakhouse** 3825 N. Shiloh 479-521-7926

**Schlotzsky's** 2548 N. College 479-587-8373

**Shanghai Chinese** 1998 N. College 479-442-8188

**Shogun** 637 W. Joyce 479-582-5714

**Shorty Small's** 3722 Front St. 479-582-4782

**Tim's Pizza** 2730 N. College 479-521-4151

**Uncle Gaylord's** 311 W. Mountain 479-444-0605





# Fayetteville, Ark.

### **DIRECTIONS TO BUD WALTON ARENA**

From Northwest Arkansas Regional Airport: From main entrance turn left onto Hwy. 264. At Cave Springs, Hwy. 264 will turn right (east) for two blocks and then turn left (south). Continue on Hwy. 264 to I-540. Turn right (south) on I-540 to Fayetteville. Take Exit 62 (Hwy. 62 and Sixth Street) and go left (east) to Razorback Road (about two miles). Turn left (north) onto Razorback Road. Bud Walton Arena is on your right.

From Little Rock (or anywhere south of Fayetteville): Take I-40 west to I-540 north. Continue on I-540 to Fayetteville. Take Exit 62 (Hwy. 62 and Sixth Street) and go right (east) to Razorback Road (about two miles). Turn left (north) onto Razorback Road. Bud Walton Arena is on your right.

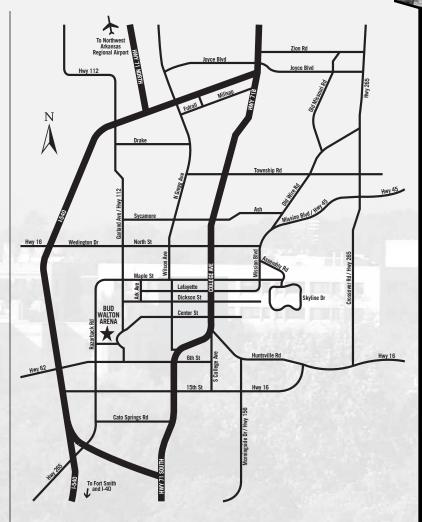
From Tulsa, Okla.: From airport go south on US-169. Follow signs for the Cherokee Turnpike and US 412 East. Take US 412 east from Tulsa approximately 15 miles to the Cherokee Turnpike entrance. The turnpike will bypass US 412 to the Arkansas State line. Exit turnpike and continue on US 412 to I-540. Go on I-540 south to Fayetteville. Take Exit 62 (Hwy. 62 and Sixth Street) and go left (east) to Razorback Road (about two miles). Turn left (north) onto Razorback Road. Bud Walton Arena is on your right.

### **MILEAGE TO FAYETTEVILLE FROM:**

Bella Vista	34
Bentonville	26
Eureka Springs	54
Fort Smith	63
Harrison	79
Kansas City, Mo.	213
Little Rock	192
Rogers	19
Springdale	9
Memphis, Tenn.	320
Springfield, Mo.	115
St. Louis, Mo.	365
Tulsa, Okla.	117

# MILEAGE TO FAYETTEVILLE FROM SEC SCHOOLS:

School (Town)	Major Roads	Shortest
Alabama (Tuscaloosa)	581	521
Auburn (Auburn)	896	642
Florida (Gainesville)	1031	969
Georgia (Athens)	839	728
Kentucky (Lexington)	688	613
LSU (Baton Rouge)	664	527
Ole Miss (Oxford)	406	357
Mississippi St. (Starkville)	499	455
South Carolina (Columbia	) 1007	880
Tennessee (Knoxville)	704	662
Vanderbilt (Nashville)	534	491









# "The Basketball Palace of Mid-America"

**132-30** all-time record (.815)

Every ticket sold for every game, every year

Ranked in the top 15 in national average attendance each year

Second in the SEC in average attendance

**61-19 all-time SEC record (.763)** 

Total attendance of 2,902,417 for an average of 17,916 per game





# SHEW BUD HERE SHOW B











